Green Chemistry

Accepted Manuscript



This is an *Accepted Manuscript*, which has been through the Royal Society of Chemistry peer review process and has been accepted for publication.

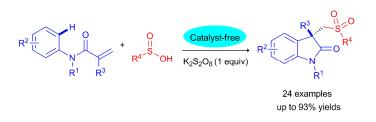
Accepted Manuscripts are published online shortly after acceptance, before technical editing, formatting and proof reading. Using this free service, authors can make their results available to the community, in citable form, before we publish the edited article. We will replace this Accepted Manuscript with the edited and formatted Advance Article as soon as it is available.

You can find more information about *Accepted Manuscripts* in the **Information for Authors**.

Please note that technical editing may introduce minor changes to the text and/or graphics, which may alter content. The journal's standard <u>Terms & Conditions</u> and the <u>Ethical guidelines</u> still apply. In no event shall the Royal Society of Chemistry be held responsible for any errors or omissions in this *Accepted Manuscript* or any consequences arising from the use of any information it contains.



www.rsc.org/greenchem



A catalyst-free procedure has been developed for the construction of sulfonated oxindoles via direct arylsulfonylation of activated alkenes with sulfinic acids.

Cite this: DOI: 10.1039/c0xx00000x

www.rsc.org/xxxxxx

ARTICLE TYPE

Catalyst-free direct arylsulfonylation of N-arylacrylamides with sulfinic acids: a convenient and efficient route to sulfonated oxindoles[†]

Wei Wei^a, Jiangwei Wen^a, Daoshan Yang^a, Juan Du^a, Jinmao You^a, Hua Wang^{*a}

Received (in XXX, XXX) Xth XXXXXXXX 20XX, Accepted Xth XXXXXXXX 20XX 5 DOI: 10.1039/b000000x

A simple, efficient and catalyst-free procedure has been developed for the construction of sulfonated oxindoles via the direct arylsulfonylation of N-arylacrylamides with sulfinic acids. The present protocol, which simply utilizes cheap

- 10 oxidants, readily-available starting materials, and catalystfree conditions, provides an alternative and highly attractive approach to a series of sulfonated oxindoles with high atom efficiency and excellent functional group tolerance.
- Oxindoles are an important class of heterocycles with unique 15 biological activity that frequently found in many natural products and biologically active compounds.¹ In particular, the functionalized oxindoles have elicited considerable synthetic interest because of their important applications in asymmetric synthesis, library design and drug discovery.² So far, a number of
- 20 effective synthetic methods have been established, among them the recent developed transition-metal catalyzed or metal-free oxidative difunctionalization of activated alkenes offer particularly appealing approaches to various functional oxindoles.³⁻⁹ Through this methodology, many functional groups
- 25 such as cyano,³ carbonyl,⁴ hydroxyl,⁵ phosphoryl,⁶ trifluoromethyl,⁷ azidyl,⁸ and nitro⁹ groups have been successfully incorporated into the oxindole framework. Gracefully successive as these recent difunctionalization of activated alkenes works could be, there is still a great demand for
- 30 the development of a simple, convenient, efficient and highly atom-economic oxidative difunctionalization system to offer other important functionalized oxindoles.

The sulfone functionality, as the key structural motif is widely existed in a variety of natural products, clinical pharmaceuticals,

- 35 and synthetic intermediates.¹⁰ The incorporation of sulfone groups into organic molecules has drawn increasing attentions of chemists in view of their important biological properties and widespread synthetic applications for various organic transformations.¹¹ So far, various sulfonylating agents such as
- 40 sulfonyl chlorides, sulfinates, sulfonyl selenides, sulfonyl cyanides, sulfonylazides and sulfonyl hydrazides have been used for the construction of organic sulfone compounds.¹²

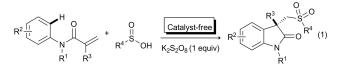
^a The Key Laboratory of Life-Organic Analysis and Key Laboratory of Pharmaceutical Intermediates and Analysis of Natural Medicine, School

45 of Chemistry and Chemical Engineering, Qufu Normal University, Qufu 273165, Shandong, China. E-mail: <u>huawang_afnu@126.com</u> † Electronic Supplementary Information (ESI) available: Experimental details. See DOI: 10.1039/b000000x/

Nevertheless, most sulfonylation reactions usually suffer from 50 low atom-efficiency and relatively harsh or complex reaction conditions. Recently, sulfinic acids as stable and readily available sulfonylating agents have been alternatively emerged for constructing sulfone compounds with high atom-efficiency.¹³ For example, Lei and co-workers described pyridine mediated aerobic

55 oxysulfonylation of alkenes with arylsulfinic acids leading to β-hydroxysulfones.^{13a} In 2013, Li et al. reported KI/18-crown-6 (20 mol%) catalyzed oxidative arylsulfonylation of activated alkenes with *p*-toluenesulfonylhydrazide (TsNHNH₂) in the presence of 3 equiv TBHP.¹⁴ To the best of our knowledge, there are no

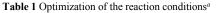
50 examples describing the direct the arylsulfonylation of alkenes to access sulfonated oxindoles using sulfinic acids as sulfonylating reagents. As our continued interest in the construction of sulfone-containing organic compounds,^{13c,15} herein, we wish to report a new and efficient catalyst-free direct arylsulfonylation of 55 arylacrylamides with sulfinic acids towards sulfonated oxindoles by simply using of the cheap K₂S₂O₈ (1 equiv) as the oxidant (eqn 1). The present methodology provides a convenient and highly attractive approach to a diverse range of sulfonated oxindoles in moderate to high yields with high-atom efficiency 70 and excellent functional group tolerance.

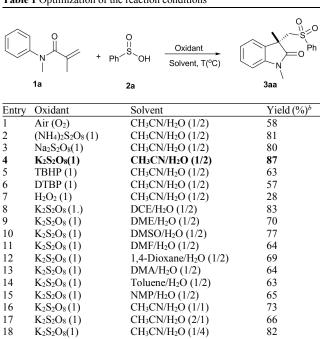


Initially, the model reaction of N-aryl acrylamide 1a with benzenesulfinic acid 2a was conducted in CH₃CN/H₂O (1:2) at 80°C under air (Table 1, entry 1). To our delight, the desired 75 sulfonated oxindoles 3aa was obtained in 58% yield. Then, the effects of other oxidants (1 equiv) such as (NH₄)₂S₂O₈, Na₂S₂O₈, K₂S₂O₈, TBHP, DTBP and H₂O₂ were investigated. The results showed that this arylsulfonylation reaction could also occur in the presence of the above oxidants, while the reactivity of K₂S₂O₈
30 was better than others to form the desired product in 87% yield (Table 1, entries 2-7). Further optimization of solvents showed that the reaction performed in CH₃CN/H₂O (1:2) was found to be superior for the formation of 3aa (Table 1, entries 8-18). Notably, this arylsulfonylation reaction was also conducted effectively in 85 water (Table 1, entry 19). In contrast, product 3aa was obtained in relatively low yield when the reaction was performed in sole

CH₃CN (Table 1, entry 20). Increasing the amount of K₂S₂O₈ did

not improve this reaction yield (Table 1, entries 21 and 22). Only





14	$K_{2}S_{2}O_{8}(1)$	$1010cnc/11_{2}O(1/2)$	03
15	$K_2S_2O_8(1)$	NMP/H ₂ O (1/2)	65
16	$K_2S_2O_8(1)$	CH ₃ CN/H ₂ O (1/1)	73
17	$K_2S_2O_8(1)$	CH ₃ CN/H ₂ O (2/1)	66
18	$K_2S_2O_8(1)$	CH ₃ CN/H ₂ O (1/4)	82
19	$K_2S_2O_8(1)$	H_2O	66
20	$K_2S_2O_8(1)$	CH ₃ CN	42
21	$K_2S_2O_8(1.5)$	CH ₃ CN/H ₂ O (1/2)	81
22	$K_2S_2O_8(2)$	CH ₃ CN/H ₂ O (1/2)	80
23	$K_2S_2O_8(1)$	CH ₃ CN/H ₂ O (1/2)	tracec
24	$K_2S_2O_8(1)$	CH ₃ CN/H ₂ O (1/2)	76 ^d

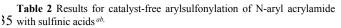
^a Reaction conditions: 1a (0.25 mmol), 2a (0.75 mmol), oxidant (1-2 equiv), solvent (3 mL), 80°C, 12 h, under air. TBHP: tert-Butyl 5 hydroperoxide, 70% solution in water; DTBP: Di-tert-butyl peroxide; DCE: 1,2-dichloroethane; DME: 1,2-Dimethoxyethane; DMA: N,N-Dimethylacetamide; NMP: N-methyl-2-pyrrolidone. ^b Isolated yields

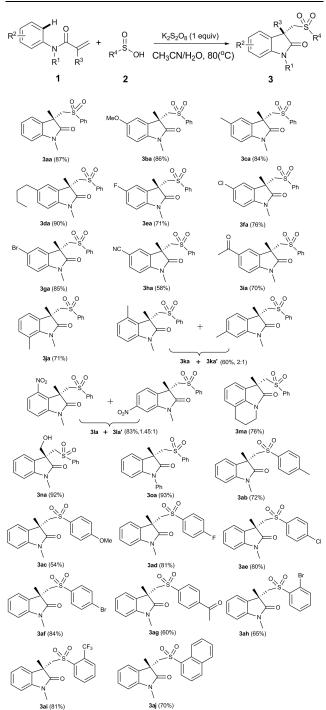
a trace amount of **3aa** were detected at room temperature, and the 10 best yield was isolated when the reaction was conducted at 80 °C (Table 1, entries 4, 23-24).

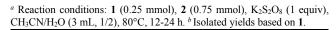
based on 1a. c 25°C d 60°C.

Under the optimized conditions, the scope and limitations of the reaction of various N-arylacrylamides with sulfinic acids were investigated and the results are shown in Table 2. In general, N-

- 15 arylacrylamides containing electron-donating or withdrawing groups on the aryl rings were suitable for this protocol, and the corresponding products were obtained in moderate to good yields (3aa-3la). A wide range of functionalities such as halogen, carbonyl, and cyano groups were all tolerated in this reaction,
- 20 thereby facilitating possible further modifications (**3ea-3ia**). Ortho-substituted arylacrylamide, which could not be effectively used in previous reported system,¹⁴ was compatible with this reaction, affording the desired product **3ja** in good yield. With substituent group at the meta-position of the phenyl ring afforded
- 25 a mixture of two regioselective products (3ka/3ka' and (3la/3la') and 4-substituted indolinones were obtained as the major products (3ka and 3la). It is noteworthy that the cyclization of tetrahydroquinoline could afford tricyclic oxindole 3ma in 76% yield. N-arylacrylamides with different functional group such as
- 30 alcohol could also be used in the reaction to give the expected product **3na** in 92% yield. Investigations of different N-protection groups showed that substrates bearing both alkyl and aryl protecting groups on the nitrogen are suitable for this



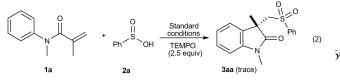




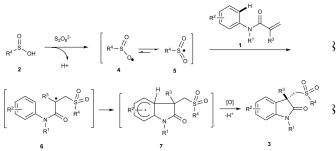
- 40 reaction (**3aa-3oa**), whereas N-free and acetyl N-arylacrylamides failed to afford the desired products. In addition to benzenesulfinic acid, various substituted benzenesulfinic acids bearing either electron-rich or electron- deficient groups were all suitable for this reaction to give the corresponding products in
- 45 good yields (3ab-3ag). The sterically- hindered substituted arylsulfinic acids such as 2-bromobenzenesulfinic acid and 2-

(trifluoromethyl)benzenesulfinic acid were also tolerated in this process, leading to the desired products in good yields (**3ah** and **3ai**). Naphthalene-1-sulfinic acid could also be used in the reaction to give the desired product **3aj** in 70% yield.

- 5 A radical pathway was proposed in the oxidative addition reaction of sulfinic acids to alkenes leading to β-hydroxysulfones by Lei,^{13a} the corresponding mechanism was proved by radical trapping experiments with TEMPO (2,2,6,6-tetramethyl-1-piperidinyloxy, a well-known radical scavenger). As shown in
- 10 eqn 2, when TEMPO was added in this reaction system, the arylsulfonylation reaction was extremely inhibited, which suggested a radical process might be involved in the present reaction.



- 15 On the basis of the above results and referring to related literatures,¹³⁻¹⁶ a possible reaction pathway was thus proposed as depicted in Scheme 1. Initially, arylsulfinic acid 2 was converted into an oxygen-centered radical 4 resonating with sulfonyl radical 5 via the single electron transfer (SET) and deprotonation process
- 20 in the presence of K₂S₂O₈.¹⁶ Subsequently, the addition of sulfonyl radical 5 to N-arylacrylamide 1 generated the alkyl radical 6. Intramolecular cyclization of intermediate 6 with an aryl ring would lead to the formation of radical intermediate 7. Finally, the oxidation of 7 afforded the corresponding carbocation,
- 25 which lost H^+ to produce the sulfonated oxindole 3.



Scheme 1. Postulated reaction pathway.

In summary, a convenient and efficient method has been developed for the construction of sulfonated oxindoles via a 30 catalyst-free direct arylsulfonylation reaction of arylacrylamides with sulfinic acids by using of the simple and cheap K₂S₂O₈ as the oxidant. Taking into account the combination of desirable features, such as operation simplicity, product diversity, catalyst-free conditions, and high atom efficiency, this reaction system is

35 expected to provide an alternative and attractive approach to a series of biologically important sulfonated oxindoles from sulfinic acids. The detailed scope, mechanism, and synthetic application of this reaction are under investigation.

This work was supported by the National Natural Science 40 Foundation of China (No. 21302109, 21375075, and 21302110), the Taishan Scholar Foundation of Shandong Province, the

Excellent Middle-Aged and Young Scientist Award Foundation of Shandong Province (BS2013YY019), and the Scientific Research Foundation of Qufu Normal University (BSQD 15 2012020).

References

- For some selected reviews, see: (a) H. Lin and S. J. Danishefsky, *Angew. Chem., Int. Ed.*, 2003, 42, 36; (b) C. Marti and E. M. Carreira, *Eur. J. Org. Chem.* 2003, 2209; (c) C. V. Galliford and K. A. Scheidt, *Angew. Chem., Int. Ed.*, 2007, 46, 8748; (d) R. Dalpozzo, G. Bartoli
- Angew. Chem., Int. Ed., 2007, 46, 8748; (d) R. Dalpozzo, G. Bartoli and G. Bencivenni, Chem. Soc. Rev., 2012, 41, 7247; (e) G. S. Singh and Z. Y. Desta, Chem. Rev., 2012, 112, 6104; (f) K. Shen, X. Liu, L. Lin and X. Feng, Chem. Sci., 2012, 3, 327; (g) N. R. Ball-Jones, J. J. Badillo and A. K. Franz, Org. Biomol. Chem., 2012, 10, 5165; (h) L. Hong and R.Wang, Adv. Synth. Catal., 2013, 355, 1023.
- For some selected examples, see: (a) J. E. M. N. Klein and R. J. K. Taylor, *Eur. J. Org. Chem.* 2011, 6821; (b) A. Millemaggi, R. J. K. Taylor, *Eur. J. Org. Chem.* 2010, 4527; (c) F. Zhou, Y.-L. Liu and J. Zhou, *Adv. Synth. Catal.* 2010, **352**, 1381; (d) B. M. Trost and M. K.
 Brennan, *Synthesis* 2009, 3003; (e) C. V. Galliford and K. A. Scheidt, *Angew. Chem. Int. Ed.* 2007, **46**, 8748; (f) E. J. Hennessy and S. L. Buchwald, *J. Am. Chem. Soc.*, 2003, **125**, 12084; (g) Y.-X. Jia and E. P. Kündig, *Angew. Chem., Int. Ed.*, 2009, **48**, 1636; (h) S. Ueda, T. Okada and H. Nagasawa, *Chem. Commun.*, 2010, **46**, 2462; (i) A.
- 55 Beyer, J. Buendia and C. Bolm, Org. Lett., 2012, 14, 3948; (j) T. Piou, L. Neuville and J. Zhu, Angew. Chem., Int. Ed., 2012, 51, 11561.
 - 3 T. Wu, X. Mu and G. Liu, Angew. Chem., Int. Ed., 2011, 50, 12578.
- 70 4 (a) M.-B. Zhou, R.-J. Song. X.-H. Ouyang, Y. Liu, W.-T. Wei, G.-B. Deng and J.-H. Li, *Chem. Sci.*, 2013, 4, 2690; (b) H. Wang, L-N. Guo and X-H. Duan, *Adv. Synth. Catal.* 2013, 355, 2222.
 - 5 L.-N. Guo, H.Wang and X.-H. Duan, Chem. Commun., 2013, 49, 7540.
- 75 6 Y.-M. Li, M. Sun, H.-L. Wang, Q.-P. Tia and S.-D. Yang, Angew. Chem., Int. Ed., 2013, 52, 3972.
 - 7 (a) X. Mu, T. Wu, H. Y. Wang, Y. L. Guo and G. S. Liu, J. Am. Chem. Soc., 2012, 134, 878; (b) H. Egami, R. Shimizu, S. Kawamura and M. Sodeoka, Angew. Chem., Int. Ed., 2013, 52,
- 30 4000; (c) P. Xu, J. Xie, Q. C. Xue, C. D. Pan, Y. X. Cheng and C. J. Zhu, Chem. Eur. J., 2013, 19, 14039; (d) W. Kong, M. Casimiro, E. Merino and C. Nevado, J. Am. Chem. Soc., 2013, 135, 14480; (e) W. Kong, M. Casimiro, N. Fuentes, E. Merino and C. Nevado, Angew. Chem., Int. Ed. 2013, 52, 13086.
- 35 8 X. H. Wei, Y. M. Li, A. X. Zhou, T. T. Yang and S. D. Yang, Org. Lett., 2013, 15, 4158.
 - 9 (a) Y-M. Li, X.-H. Wei, X-A. Li and S-D. Yang, Chem. Commun., 2013, 49, 11701; (b) T. Shen, Y. Z. Yuan and N. Jiao, Chem. Commun., 2014, 50, 554.
- 10 For selected examples, see: (a) W. M. Wolf, J. Mol. Struct. 1999, 474, 113; (b) K. G. Petrov, Y. Zhang, M. Carter, G. S. Cockerill, S. Dickerson, C. A. Gauthier, Y. Guo, R. A. Mook, D. W. Rusnak, A. L. Walker, E. R. Wood and K. E. Lackey, *Bioorg. Med. Chem.* Lett. 2006, 16, 4686; (c) R. Ettari, E. Nizi, M. E. Di Francesco,
- 35 M.-A. Dude, G. Pradel, R. Vicik, T. Schirmeister, N. Micale, S. Grasso and M. Zappala, J. Med. Chem. 2008, 51, 988; (d) S. Kotha and A. S. Chavan, J. Org. Chem., 2010, 75, 4319; (e) N. S. Simpkins, Sulfones in Organic Synthesis Pergamon Press, Oxford, 1993.
- 10 11 For selected examples, see: (a) C. Cassani, L. Bernardi, F. Fini and A. Ricci, Angew. Chem., Int. Ed. 2009, 48, 5694; (b) V. Sikervar, J. C. Fleet and P. L. Fuchs, Chem. Commun. 2012, 48, 9077; (c) V. Sikervar, J. C. Fleet and P. L.Fuchs, J. Org. Chem. 2012, 77, 5132; (d) E. A. Rodkey, D. C. McLeod, C. R. Bethel, K.
-)5 M. Smith, Y. Xu, W. Chai, T. Che, P. R. Carey, R. A. Bonomo, F, Akker and J. D. Buynak, *J. Am. Chem. Soc.*, 2013, **135**, 18358; (e) E. J. Emmett, B. R. Hayter and M. C. Willis, *Angew. Chem., Int. Ed.*, 2013, **52**, 12679.

- 12 For selected examples, see: (a) R. P. Nair, T. H. Kim and B. J. Frost, Organometallics, 2009, 28, 4681; (b) V. Nair, A. Augustine, T. G. George and L. G. Nair, Tetrahedron Lett. 2001, 42, 6763; (c) V. Nair, A. Augustine amd T. D. Suja, Synthesis 2002, 2259; (d) V. Nair, A.
- Augustine, S. B. Panicker, T. D. Suja and S. Mathai, *Res. Chem. Intermed.* 2003, 29, 213; (e) H. Qian and X. Huang, *Synlett* 2001, 1913; (f) N. Taniguchi, *Synlett* 2012, 23, 1245; (g) R-J. Song, Y. Liu, Y-Y. Liu and J-H. Li, *J. Org. Chem.* 2011, 76, 1001; (h) L. R. Reddy, B. Hu, M. Prashad and K. Prasad, *Angew. Chem., Int. Ed.*, 2009, 48,
- 10 172; (i) H.-H. Li, D.-J. Dong, Y.-H. Jin and S.-K. Tian, J. Org. Chem., 2009, 74, 9501; (j) M. Yoshimatsu, M. Hayashi,G. Tanabe and O.Muraoka, *Tetrahedron Lett.*, 1996, 37, 4161; (k) J.-M. Fang and M.-Y. Chen, *Tetrahedron Lett.*, 1987, 28, 2853; (l) N. Mantrand and P. Renaud, *Tetrahedron*, 2008, 64, 11860; (m) X. Li, X. Xu and 15.
- 15 Y. Tang Org. Biomol. Chem., 2013, 11, 1739.
- 13 (a) Q. Lu, J. Zhang, G. Zhao, Y. Qi, H. Wang and A. W. Lei, J. Am. Chem. Soc. 2013, 135, 11481; (b) Q. Lu, J. Zhang, F. Wei, Y. Qi, H. Wang, Z. Liu and A. W. Lei, Angew. Chem., Int. Ed., 2013, 52, 7156; (c) W. Wei, J. Li, D. Yang, J. Wen, Y. Jiao, J. You and H. Wang, Org. Biomol. Chem., 2014, 12, 1861.
- 14 X. Li, X. Xu, P. Hu, X. Xiao and C. Zhou, J. Org. Chem., 2013, 78, 7343.
- 15 W. Wei, C. Liu, D. Yang, J. Wen, J. You, Y. Suo, H. Wang, *Chem. Commun.*, 2013, **49**, 10239.
- (a) I. B. Seiple, S. Su, R. A. Rodriguez, R. Gianatassio, Y. Fujiwara, A. L. Sobel and P. S. Baran, J. Am. Chem. Soc., 2010, 132, 13194; (b) Y. Wei, J. Tang, X. Cong and X. Zeng, Green Chem., 2013, 15, 3165.

30