PCCP

Accepted Manuscript



This is an *Accepted Manuscript*, which has been through the Royal Society of Chemistry peer review process and has been accepted for publication.

Accepted Manuscripts are published online shortly after acceptance, before technical editing, formatting and proof reading. Using this free service, authors can make their results available to the community, in citable form, before we publish the edited article. We will replace this Accepted Manuscript with the edited and formatted Advance Article as soon as it is available.

You can find more information about *Accepted Manuscripts* in the **Information for Authors**.

Please note that technical editing may introduce minor changes to the text and/or graphics, which may alter content. The journal's standard <u>Terms & Conditions</u> and the <u>Ethical guidelines</u> still apply. In no event shall the Royal Society of Chemistry be held responsible for any errors or omissions in this *Accepted Manuscript* or any consequences arising from the use of any information it contains.



www.rsc.org/pccp

Density Functional Theory Based Study of the Electron Transfer Reaction at the Cathode-Electrolyte Interface in Lithium-Air Battery

Saeed Kazemiabnavi, Prashanta Dutta, and Soumik Banerjee*

School of Mechanical and Materials Engineering, Washington State University

Pullman, WA, 99164-2920, U.S.A

ABSTRACT. The unique properties of ionic liquids such as relatively wide electrochemical stability window and very low vapor pressure have made them promising candidates as electrolytes for improving the cyclic performance of lithium-air batteries. The local current density, which is an important parameter in determining the performance of lithium-air batteries, is directly proportional to the rate constant of the electron transfer reactions at the surface of the cathode. In this study, a novel method, based on Marcus's theory is presented to investigate the effect of varying length of alkyl side chain of model imidazolium based cations and the operating temperature on the rates of electron transfer reaction at the cathode. The necessary free energies for all the species involving in the multi-step reduction of oxygen into peroxide ion were calculated using density functional theory (DFT). Our results indicate that the magnitude of the Gibbs free energy for the reduction of oxygen into superoxide ion and also the reduction of superoxide into peroxide ion, increases with increase in the static dielectric constant of the ionic liquid. This trend in turn corresponds with decrease in the length of alkyl side chain of the ionic liquid cation. Furthermore, the change in Gibbs free energy decreases with increase in the operating temperature. The inner-sphere reorganization energies were evaluated using the

^{*} Corresponding Author, Tel: +1 509 3350294, E-mail: soumik.banerjee@wsu.edu

Nelsen's four point method. The total reorganization energies of all reduction reactions increase with decrease in the length of the alkyl side chain and increase in the operating temperature. Finally, the rate constants for the electron transfer reaction involved in the reduction of oxygen were calculated. The logarithm of the reaction rate constants decreases with increase in the static dielectric constant and increases with increase in the operating temperature. Our results provide fundamental insight into the kinetics and thermodynamics of the electron transfer reactions at the cathode that will help in the identification of appropriate electrolytes for enhanced performance of lithium-air batteries.

KEYWORDS. Lithium-air battery, cathode, reaction rate constant, ionic liquid, density functional theory, Marcus theory, electron transfer

INTRODUCTION

The energy density of state-of-the-art Li-ion cells falls short of the target of 1700 Wh/kg.¹ Therefore, the scientific community has shown increasing interest in exploring coupled electrochemical reactions with significantly higher theoretical gravimetric energy densities compared to Li-ion cells that comprise two intercalation electrodes.² Li-air batteries, where lithium metal anode is electrochemically coupled with oxygen, exhibit extremely high theoretical energy density.³ These batteries have potential applications in long-range electric vehicles, where gravimetric energy density, volumetric energy density and safety are key factors that define performance.^{1, 4} Additionally, Li–air batteries can be very beneficial in powering myriad consumer electronics devices as well as remote sensors.²

Due to the high chemical reactivity of metallic lithium⁵, safety is one of the primary concerns in all the above-mentioned applications of lithium batteries.^{6,7} Lithium metal is highly reactive in the presence of polar protic and aprotic organic solvents, commonly used as electrolytes in lithium batteries, and can lead to electrode-electrolyte side reactions.⁸ Furthermore, the typically high vapor pressure of organic solvents leads to increased flammability of the battery. Therefore, the use of Li-air batteries with organic liquid electrolytes in aerospace and automobile industry is contingent upon finding novel electrolytes that lead to increased safety standards.⁹ In addition to reduced flammability, the properties of an ideal electrolyte need to be tailored to enhance the performance when used in Li-air battery. In particular, the electrochemical stability and other physicochemical properties of the electrolyte such as static and optical dielectric constant, ionic conductivity, and ability to dissolve various chemical species generated during the electrochemical reactions, can significantly impact the cyclic performance of Li-air batteries.⁴ Room temperature ionic liquids (RTILs), which have high electrical conductivity, wide electrochemical stability window as well as low vapor pressure, are safer alternatives to conventional liquid electrolytes used in lithium batteries. ¹⁰⁻¹² A qualitative comparison of ionic liquids with organic solvents shows that ionic liquids also have higher thermal stability and tunable solvating ability¹³.

Room temperature ionic liquids are salts comprising cations that are typically based on cyclic amines, both aromatic (pyridinium, imidazolium) and saturated (piperidinium, pyrrolidinium). Combining these cations with both inorganic and organic anions such as $[BF_4]^-$, $[PF_6]^-$, $[N(CF_3SO_2)_2]^-$ and $[CF_3CONCF_3SO_2]^-$, results in various ionic liquids with a wide variety of tunable physicochemical and electrochemical properties.¹¹ It is also possible to tune these properties by changing the chemical structure of these ions. The tunability of ionic liquids provides the opportunity to synthesize specific cations with desired properties such as to use them as electrolytes for lithium batteries with enhanced performance.

The local current density is one of the crucial factors governing the performance of lithiumair batteries. Using the framework of Butler-Volmer equation, the current density at the cathode is expressed as a function of the electron transfer rate constant for the electrochemical reaction at the electrode-electrolyte interface^{14, 15}. During the discharge cycle of Li-air batteries, solvated oxygen gets reduced at the cathode producing peroxide ion, which forms lithium peroxide as the final discharge product¹⁶. The overall reaction comprises the following steps:

- $O_{2(g)} + e^- \to O_2^-_{(solv)} \tag{1}$
- $0_{2}^{-}{}_{(solv)} + e^{-} \rightarrow 0_{2}^{2}{}_{(solv)}$ (2)

$$2Li^{+}_{(solv)} + O_{2}^{2^{-}}_{(solv)} \to Li_{2}O_{2(s)}$$
(3)

The reverse reactions happen during the charge cycle and peroxide ion gets oxidized to oxygen. Each electrochemical reduction reaction occurs in a single step ^{1, 16}. The oxygen reduction reaction (ORR) mechanism in aprotic organic electrolytes on glassy carbon electrode was recently studied by Laoire *et al.*^{17, 18} using cyclic voltammetry and rotating disc electrode technique. The results indicated that lithium superoxide (LiO₂) is formed initially and then converted to lithium peroxide (Li₂O₂) either by disproportionation reaction or by further reduction. However, computational studies have indicated that lithium superoxide is very unstable at room temperature at less than 1 atm oxygen pressure ^{19, 20}. Although other reaction products such as Li₂O and Li₂CO₃ have been observed in the experiment, *ex situ* examination of the cathode products from discharged Li/O₂ cells using Raman spectroscopy ²¹ as well as oxygen consumption stoichiometry in the discharge process ²², have confirmed that Li₂O₂ is the major ORR product.

In previous studies, we presented a method for calculating the electron transfer rate constant of the oxidation of lithium metal at the anode of a lithium-air battery and investigated the effect of static dielectric constant of the electrolyte on the reaction rate constants.^{23, 24} However, the literature lacks detailed studies that describe the influence of the molecular structure of liquid electrolytes on the kinetics of the electrochemical reactions at the cathode, which has crucial impact on the performance of batteries. In an effort to investigate the effect of specific molecular structure of ionic liquid based electrolytes on the thermodynamics and kinetics of the cathodic reactions, in the present study we obtained a trend for the variation of the Gibbs free energy change and the electron transfer rate constant of the electrolyte. We calculated the electron transfer rate constant for the multi-step reduction of oxygen on the porous carbon cathode in the presence of ionic liquids with varying structures of the cation and various operating temperatures.

Physical Chemistry Chemical Physics Accepted Manuscript

In particular, in this study, 1-alkyl-3-methylimidazolium bis(trifluoromethanesulphonyl)amide (C_nMIM^+ TFSF) ionic liquids with varying number of carbon atoms in the side alkyl chain, *n*, were chosen as the model electrolyte. This ionic liquid was selected due to the relative low viscosity, wide electrochemical stability window and higher ionic conductivity of imidazolium based cations compared to other ionic liquids.^{11, 25-28} Additionally, the desired physical properties of these ionic liquids that are required as input to the *ab initio* calculations, such as static and optical dielectric constant have been characterized in several studies ^{25, 29} and are readily available. The commonly used TFSI⁻ anion was chosen due to its wide electrochemical stability window and low viscosity when coupled with imidazolium based cations compared to other anions such as BF₄⁻ and PF₆^{- 26, 30-38}. Figure 1 shows the chemical structures of a sample imidazolium cation for *n* = 3 and the TFSI⁻ anion.

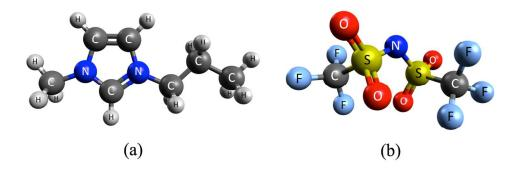


Figure 1. The chemical structures of the model ionic liquid a) 1-propyl-3-methylimidazolium (C₃MIM⁺) cation and b) bis(trifluoromethanesulphonyl)amide (TFSI⁻) anion are shown.

Transition State Theory (TST)³⁹ and other theories, based in whole or in part on the fundamental assumptions of TST, as well as some quantum mechanical generalization of these assumptions are typically used to calculate the chemical reaction rates ⁴⁰⁻⁴². However, these theories cannot be applied to electron transfer reactions since describing the transition state in this type of reactions is not practically possible. The Marcus theory has been widely used to

evaluate the reactions rate constants for several electron transfer reactions between separated donor and acceptor species and show excellent agreement with experimental results.⁴³ In the present study, the Marcus theory⁴³ formulation was employed to calculate the electron transfer reaction rate constants using relevant thermodynamic parameters. The Gibbs free energy, inner and outer-sphere reorganization energies and the electronic coupling energy were calculated to evaluate the rate constant based on Marcus theory. The solvation energy for separated ions and atoms was calculated to determine the effect of solvent on the thermodynamic driving force and the reaction rate. Finally, the aforementioned thermodynamic parameters were calculated for a range of temperature that is typically encountered during the operation of Li-air batteries in order to investigate the effect of temperature on the reaction rates at the cathode.

METHODOLOGY

The main goal of the present study is to investigate the effect of the structure of ionic liquid's cation as well as the operating temperature on the electron transfer reaction rates at the cathode. The reduction reaction of solvated oxygen at the cathode, due to electron transfer, can be represented as:

$$O_{2(solv)} + 2e^{-} \rightarrow O_{2}^{2-}{}_{(solv)}$$
 (4)

In the framework of Marcus's theory, the reaction rate is a function of the Gibbs free energy for the reaction and a kinetic pre-factor:

$$k_{et} = \frac{2\pi}{\hbar} |V_{RP}|^2 \frac{1}{\sqrt{4\pi\lambda k_B T}} \exp\left(-\frac{(\lambda + \Delta G^{\circ})^2}{4\lambda k_B T}\right)$$
(5)

In this equation k_{et} is the rate constant for electron transfer, $|V_{RP}|$ is the electronic coupling energy between the initial and final states, \hbar is the reduced Planck's constant $h/2\pi$, λ is the total reorganization energy, ΔG° is the total Gibbs free energy change for the electron transfer reaction, k_B is the Boltzmann constant and T is the absolute temperature. In order to calculate the Gibbs free energy of this reaction, the overall reduction process of oxygen in cathode is assumed to happen in two consecutive steps as shown in Eqs. (1) and (2). The first reaction is the reduction of neutral oxygen to superoxide followed by the reduction of superoxide ion into peroxide. All these species are solvated in the electrolyte. The Gibbs free energy of the complete reaction can be calculated by adding the corresponding free energies of the constituent reactions:

$$\Delta G^{\circ} = \Delta G^{\circ}{}_{1} + \Delta G^{\circ}{}_{2} \tag{6}$$

where, ΔG° is the Gibbs free energy of the overall reaction, ΔG°_{1} and ΔG°_{2} are the Gibbs free energy of the reduction of oxygen into superoxide and the reduction of superoxide into peroxide respectively. In order to calculate the Gibbs free energy of the first and second reduction reactions in the solvated phase, the optimized structures of each species was determined using density functional theory followed by a frequency analysis and single point energy calculation in solution phase. These calculations obtained the Gibbs free energy of individual reactants and products. The difference between the free energies of reactant and products was then used to evaluate the Gibbs free energy of each reduction reaction:

> $\Delta G^{\circ}_{1} = G^{\circ}(O_{2}^{-}) - G^{\circ}(O_{2})$ (7) $\Delta G^{\circ}_{2} = G^{\circ}(O_{2}^{2-}) - G^{\circ}(O_{2}^{-})$ (8)

where, $G^{\circ}(O_2)$, $G^{\circ}(O_2^{-})$ and $G^{\circ}(O_2^{2-})$ are the Gibbs free energies of neutral oxygen molecule, superoxide and peroxide ions respectively. In addition to its dependence on the Gibbs free energy, the electron transfer rate constant is also a function of the inner and outer-sphere reorganization energies in the framework of Marcus theory, as shown in Eq. (5). The total reorganization energy is given by the summation of the inner-sphere and outer-sphere reorganization energies, $\lambda = \lambda_{in} + \lambda_{out}$, which are independent parameters.

Physical Chemistry Chemical Physics

The Nelsen's four point method⁴⁴, which is one of the most prevalent methods used to calculate the inner-sphere reorganization energy by separating oxidants and reductants, is expressed as⁴⁵:

$$\lambda_{in} = [E(D^+|D) - E(D^+|D^+)] + [E(A^-|A) - E(A^-|A^-)]$$
(9)

where, E(a|b) is the energy of state "a" calculated at the equilibrium structure of state "b", *D* designates donor species, *A* designates acceptor species and +/- superscript designate the charge on the species. The model system that was used to calculate the inner-sphere reorganization energy is shown in Figure 2. The system consists of 36 carbon atoms in the form of two parallel graphite layers each with 18 carbon atoms. On the top of these two layers one oxygen molecule is placed 3.36 Å above the surface. Theoretical study of oxygen adsorption on graphite by Sorescu *et al.* ⁴⁶ showed that the physisorbed oxygen molecule that is constrained to lie parallel to the graphite surface is located 3.36 Å above the surface and retains its spin triplet character. Moreover, chemisorbed triplet oxygen molecules that are chemically bound to the underlying C-C bond were also characterized. Chemisorbed oxygen molecules, however, have a much longer O-O distance (2.03 Å) and are in fact two weakly interacting oxygen atoms that are strongly bound to the carbon atoms on the surface.

The oxygen molecules on top of the graphite layer acts as the acceptor and the carbon atoms in the graphitic cathode, which have an extra negative charge, act as the donor. The porous carbon cathode is modeled as a graphitic layer. The lattice structure of the parallel graphitic layers and the corresponding lattice parameters in the cathode side were assumed to remain constant during the electron transfer reaction and only the oxygen or superoxide molecules above the layer are reduced during the reactions resulting in a change in their structure. Accordingly, since D^+ and D have the same lattice structures, $E(D^+|D)$ is assumed to be equal to $E(D^+|D^+)$. Therefore the contribution of the change in the energy states of donor species to inner-sphere

Physical Chemistry Chemical Physics Accepted Manuscript

reorganization energy is negligible. Hence, the abridged expressions for inner-sphere reorganization energies for the reduction of oxygen and superoxide at the cathode, $\lambda_{in,1}$ and $\lambda_{in,2}$, and their corresponding backward reactions, $\lambda_{in,\overline{1}}$ and $\lambda_{in,\overline{2}}$, are given as:

$$\lambda_{in,1} = [E(O_2^-|O_2) - E(O_2^-|O_2^-)]$$
(10a)

$$\lambda_{in,\overline{1}} = [E(O_2|O_2^-) - E(O_2|O_2)]$$
(10b)

$$\lambda_{in,2} = \left[E(O_2^{2^-} | O_2^{-}) - E(O_2^{2^-} | O_2^{2^-}) \right] \quad (11a)$$

$$\lambda_{in,\overline{2}} = \left[E(O_2^{-}|O_2^{2-}) - E(O_2^{-}|O_2^{-}) \right]$$
(11b)

In these equations, the terms $E(O_2^{-}|O_2^{-})$ and $E(O_2^{2-}|O_2^{2-})$ represent the energies of superoxide and peroxide ions in the solvated phase respectively. Based on the physical meaning of reorganization energy, the above equations provide the value of the energy which is needed to "reorganize" the system from its initial to final coordinates after the charge is transferred for the two-step reduction of oxygen into peroxide ion.

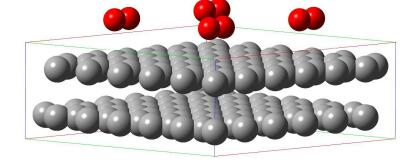


Figure 2. The configuration of the model system used in DFT calculation for inner-sphere reorganization energy is shown. While the actual modeled system comprises 36 carbon atoms as the donor species, a larger periodic domain has been shown for the purpose of illustration. Red: Oxygen or superoxide molecule. Gray: Carbon atom.

The classical electrostatics model based on Marcus theory⁴³ was implemented to calculate the outer-sphere reorganization energy:

$$\lambda_{out} = \frac{\Delta e^2 N_A}{8\pi\varepsilon_o} \left(\frac{1}{r} - \frac{1}{R_e}\right) \left(\frac{1}{\varepsilon_{op}} - \frac{1}{\varepsilon_s}\right)$$
(12)

where, *r* is the ionic radius, R_e is twice the distance from the surface of the electrode at which the electron transfer reaction takes place, ε_s and ε_{op} are the static and high frequency optical dielectric constants of the solvent, Δe is the amount of charge transferred, N_A is the Avogadro's number and ε_o is the permittivity of vacuum. We assumed that the electron transfer reactions take place when the acceptor molecules (oxygen or superoxide) are located at 3.36 Å above the surface of the graphite layers⁴⁶. Therefore, R_e will be equal to 6.72 Å.

The electronic coupling energy was calculated using the method of Corresponding Orbital Transformation after obtaining the initial and final wave functions, Ψ_a and $\Psi_b^{47, 48}$:

$$V_{a,b} = \left(1 - S_{a,b}^{2}\right)^{-1} \left| H_{a,b} - \frac{1}{2} S_{a,b} \left(H_{a,a} + H_{b,b} \right) \right|$$
(13)

where, $S_{a,b} = \langle \Psi_a | \Psi_b \rangle$ is the reactant-product overlap, *H* is the total electronic Hamiltonian, excluding nuclear kinetic energy and nuclear repulsion terms of the system, $H_{a,b} = \langle \Psi_a | H | \Psi_b \rangle$ is the total interaction energy also referred to as "electronic coupling matrix element" and $H_{a,a} =$ $\langle \Psi_a | H | \Psi_a \rangle$ is the electronic energy of reactants or products. Usually $V_{a,b}$ is very weak in electron transfer reactions. Based on the required parameters including electronic coupling energy, reorganization energies and the Gibbs free energies of the reactions, Marcus's theory was employed to calculate the electron transfer rate constants of both reduction reactions, in the forward and backward directions.

Finally, in order to investigate the effect of temperature on the reaction rates, the Gibbs free energy of each species was calculated at temperatures ranging from -15° C to 100° C in $[C_2MIM]^+[TFSI]^-$ as the solvent and the corresponding rate constant of each reduction reaction in

both forward and backward directions were calculated. The Gibbs free energy of a molecule can be calculated using Eq. (14):

$$G = H - TS \tag{14}$$

where T is the absolute temperature, G is the Gibbs free energy, H is the enthalpy and S is the total entropy of a molecule. The enthalpy of a molecule, H, at each temperature is sum of the total internal energy of the molecule, E and a thermal correction to the enthalpy, $H_{correction}$:

$$G = (E + H_{correction}) - TS$$
(15)

The thermal correction to the enthalpy as well as the total entropy of each species can be obtained from a frequency calculation. The solvation energy and the electronic coupling energy are invariant with the temperature. Using the calculated Gibbs free energies, the required thermodynamics parameters for the Marcus's theory including the Gibbs free energy change and the reorganization energy of each reduction reaction were calculated and utilized to evaluate the rate constant of each reaction in both forward and backward directions.

In this study, all optimization, energy and frequency calculations were done using Density Functional Theory (DFT) with Becke, three-parameter, Lee-Yang-Parr^{49, 50} (B3LYP) exchangecorrelation functional and 6-311++G**⁵¹ as the basis set, which is a Valence Triple Zeta basis set with polarization and diffuse functions on all atoms (VTZPD). The zero-point energies of the species involved in the oxygen reduction reaction are provided in Table 1s of the supplementary material. To further support the results, a cross checking calculation with MP2 level of theory was performed (Table 2s) which shows only 0.2% difference in the total energy of the oxygen molecules. All calculations were done using the NWChem 6.1 computational chemistry software package⁵². In order to account for the dielectric screening in solvents, the Conductor-like Screening $Model^{53}$ (also known as COSMO solvation model) was implemented to study the effect of solvent on reaction rates. The key inputs to this model are the dielectric constant of the solvent as well as the radii of solvated species and solvent molecules. For all calculations, the oxygen, superoxide and peroxide species are only surrounded by the C_nMIM^+ cations, with varying radii as the number of carbon atoms in the alkyl side chain changes. Therefore, the dielectric constant is not the only parameter that determines the solvation energy since the solvent radius varies for different ionic liquids. Figure 3 shows the variation of static dielectric constant²⁵ and radius of the imidazolium based cation⁵⁴ that were chosen for this study. Increasing the number of carbon atoms in the side alkyl chain of the imidazolium cation causes an expected increase in the solvent radius and decrease in the static dielectric constant of the imidazolium cation based ionic liquid.

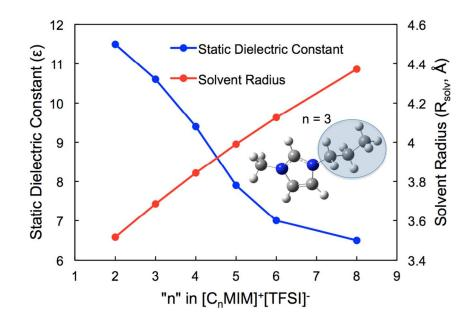


Figure 3. Static dielectric constant, ε , and solvent radius, R_{solv} (Å), of some imidazolium based ionic liquids with TFSI⁻ anion are shown.^{25, 54} The difference in the number of carbons in the side alkyl chain results in different values of the static dielectric constant. The static dielectric constant decreases as the length of side chain, and therefore the solvent radius, increases.

RESULTS AND DISCUSSION

In order to calculate the Gibbs free energy change for each reaction and their corresponding reorganization energies based on Eq. (7) to Eq. (11), it is necessary to determine the Gibbs free energy of each species first. Using Nelson's four-point method, described in Eqs. (9) – (11), further requires the evaluation of Gibbs free energy of the oxygen molecule, superoxide ion and peroxide ion in the optimized structure of a different molecule or ion. Figures 4-6 present these Gibbs free energies for oxygen molecule, superoxide ion and peroxide ion respectively. The energies were calculated for the specific electronic charge on the optimized structure of the respective chemical species as well as for excess or diminished charges on identical optimized structure, as required for applying the Nelson's four-point method.

Figure 4 shows the variation of the Gibbs free energy of an oxygen molecule in both neutral and negatively charged states, for optimized structure that corresponds to neutral oxygen, with the dielectric constant of the solvent. The solvation energies of both neutral and negatively charged oxygen are negative. Therefore, increasing the dielectric constant, which results in an increase in the magnitude of the solvation energy, causes the Gibbs free energy of neutral and negatively charged oxygen in the solvated phase to be more negative. However, the effect of increase in the magnitude of the solvation energy of neutral oxygen cannot be seen in this plot since the maximum difference in the Gibbs free energy of neutral oxygen in different ionic liquids is 6.5 J.mol^{-1} which is only 1.6×10^{-6} % of its average value.

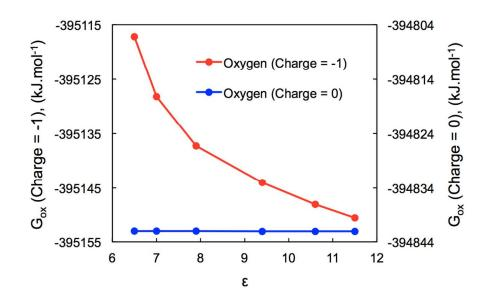


Figure 4. The variation of the Gibbs free energy of neutral and negatively charged oxygen, G_{ox} , with the dielectric constant of the solvent, ε , is shown. The optimized structure corresponds to that of neutral oxygen molecule. The Gibbs free energy of neutral oxygen remains almost constant with varying the dielectric constant.

The Gibbs free energy of a superoxide molecule with 0, -1 and -2 electronic charges is shown in Figure 5. The optimized structures for all charges correspond to a superoxide ion with -1 charge. As can be seen from the graph, the Gibbs free energy of a superoxide ion with a charge of -1 and -2 e is more negative in solvents with higher dielectric constant. This trend is expected since the solvation energies of these species are negative. Figure 5 indicates that the rate of decrease in the solvation energy of superoxide ion with a charge of -2 e with dielectric constant is greater than that for a superoxide ion with charge -1 e. This trend is caused by the greater electrostatic charge on -2 charged species compared to that of -1 and is expected from the COSMO solvation model.⁵³ These results also agree with the study conducted by Tjong and Zhou on the dependence of electrostatic solvation energy of charged species on the dielectric constant of solvent.⁵⁵ The maximum difference in the Gibbs free energy of neutral superoxide in

anuscri

Physical Chemistry Chemical Physics Accepted M

different ionic liquids is 180.5 J.mol^{-1} which is only 4.6×10^{-5} % of its average value and therefore remains almost constant.

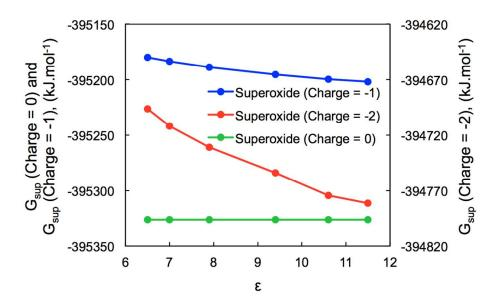


Figure 5. The Gibbs free energy of neutral, -1 e and -2 e charged superoxide structure, G_{sup}, are shown as a function of the static dielectric constant of the solvent. The optimized structure corresponds to that of superoxide ion with a negative charge of -1 e. The Gibbs free energy of neutral superoxide is almost independent of the dielectric constant.

The Gibbs free energies of peroxide with charges of -1 and -2 e are presented in Figure 6. The solvation energies of both -1 and -2 charged peroxide species are negative. Therefore, the Gibbs free energy of these species should be more negative in solvents with greater static dielectric constant. Moreover, the rate of reduction in the Gibbs free energy of -2 charged peroxide is greater than that of the -1 charged peroxide ion due to its higher electrostatic charge.

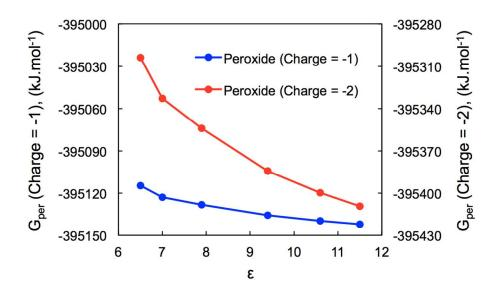


Figure 6. The variation of the Gibbs free energy of -1 e and -2 e charged peroxide ion, G_{per} , with the static dielectric constant of the solvent is presented. The optimized structure corresponds to that of peroxide ion with a negative charge of -2 e charge.

The change in Gibbs free energy, which is the driving force for the multi-step reduction of oxygen into peroxide ion, is obtained by adding the corresponding changes in free energies for the constituent reactions. Once the Gibbs free energies of all chemical species involved in each step were obtained from the DFT calculations, the change in Gibbs free energy of each reduction reaction was calculated in various ionic liquid electrolytes using Eq. (7) and Eq. (8). These energies are shown in Figure 7 as a function of the dielectric constant of the medium. The results presented in Figure 7 show that the reduction of neutral oxygen into superoxide and superoxide into peroxide ion in the vicinity of the carbon cathode are exothermic reactions. Furthermore, the change in Gibbs free energies of the reactions is more negative in ionic liquids with greater dielectric constant. In other words, the magnitude of the driving force for these reductions increases with increase in the static dielectric constant of the solvent medium.



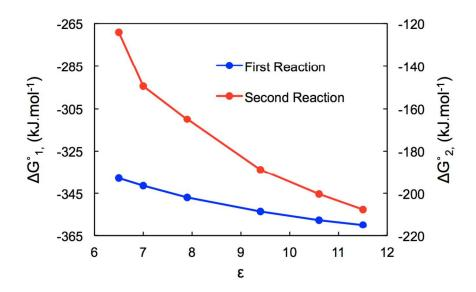


Figure 7. The variation of the Gibbs free energy of both reduction reactions as functions of the static dielectric constant of the ionic liquids with varying side alkyl chain is shown.

The first reaction, which involves the reduction of oxygen into superoxide ion, is exothermic. This is due in part to the positive electron affinity (*EA*) of oxygen, which results from its high electronegativity, as well as due to the negative solvation energy of oxygen and superoxide ion. The theoretical electron affinity of a molecule, denotes the difference between the total energies of the neutral molecule and the anion at their respective optimized structures⁵⁶:

$$EA = E(A|A) - E(A^{-}|A^{-})$$
(16)

Therefore, the electron affinity is positive for molecules in which the negatively charged anion lies energetically below the neutral molecule. Using the gas phase free energy of oxygen molecule and superoxide ion in their optimized structures, the electron affinity of oxygen molecule was found to be 0.62 eV, which agrees closely with values reported in literature⁵⁶. While the addition of an extra electron to the negatively charged superoxide ion seems to be more difficult than the first reduction reaction, which is indeed true in the gas phase, the reduction of superoxide into peroxide ion is still an exothermic reaction due to the large negative solvation free energy of peroxide ion. The difference between the lowest and highest free

energies of the first reaction in different ionic liquids is 22 kJ.mol⁻¹ while that for the second reaction is 83 kJ.mol⁻¹. Therefore, the solvent medium has a stronger effect on the Gibbs free energy of the second reaction compared to that of the first reaction. This trend is expected since both the reactant and product species are charged particles in the second reaction unlike the first reaction, where neutral oxygen is the reactant species and is almost completely insensitive to the dielectric properties of the solvent medium.

The total reorganization energy, which is a required input to the Marcus's theory for calculating the electron transfer rate constant, was calculated for the reduction reactions described in Eqs. (1) and (2). The reorganization energies were calculated as the sum of inner-sphere reorganization energies, calculated using Eq. (10) through Eq. (11), and the outer-sphere reorganization energies calculated using Eq. (12). Figure 8 shows the total reorganization energy for both reduction reactions in the forward and backward directions in ionic liquids with varying dielectric constants. The results presented in this figure indicate that the reorganization energy of both reduction reactions in both directions increases with increase in the dielectric constant.

Physical Chemistry Chemical Physics Accepted Manuscri

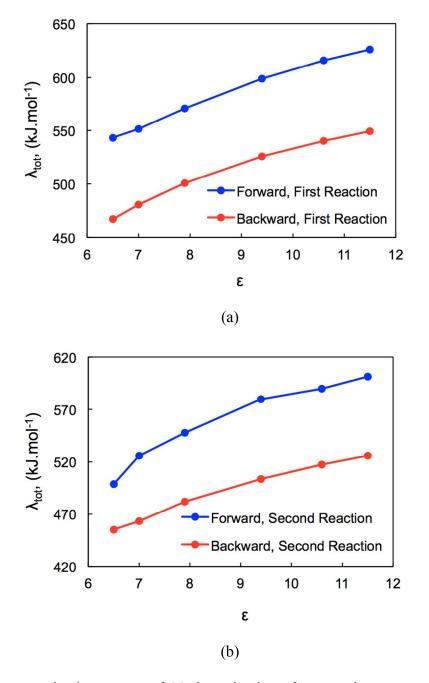


Figure 8. The reorganization energy of (a) the reduction of oxygen into superoxide and (b) the reduction of superoxide into peroxide ion in both forward and backward directions are shown as functions of the static dielectric constant of the solvent. The backward reactions correspond to the oxidation of superoxide and peroxide ions respectively.

The electronic coupling energy is an important parameter that is required for calculating the reaction rate for electron transfer in the framework of Marcus' theory. The electronic coupling energies of the reduction reactions in each direction were calculated by employing the Corresponding Orbital Transformation method^{47, 48} and are presented in Table 1. Based on this model, the electronic energies of reactant and products, the reactant-product overlap and the total interaction energy are calculated in the absence of external potential energy field such as the one created by the electrostatic field of solvent molecules. Therefore, the presence of solvent does not affect the electronic coupling energy.

Table 1. The electronic coupling energies for the reduction reactions in both forward and backward directions are presented.

Reaction	V _{RP} of forward direction (J.mol ⁻¹)	V _{RP} of backward direction (J.mol ⁻¹)
$O_2 + e^- \rightleftharpoons O_2^-$	0.329	0.00551
$0_2^- + e^- \rightleftharpoons 0_2^{2-}$	0.00394	0.000525

Presented in Figure 9 are the electron transfer rate constants for both reduction reactions in the forward and backward directions, in ionic liquids with varying static dielectric constants, which were evaluated in the framework of Marcus's theory. Each data point corresponds to the reaction rate constant in the imidazolium based ionic liquids with a specific size of the side alkyl chain as shown in Figure 3. The presented results show that the rate constants for the first reduction reaction in both directions and that for the second reaction in the backward direction decrease with increase in the static dielectric constant of the imidazolium bases ionic liquid. The electron transfer rate constant for the second reduction reaction in the forward direction, however, remains almost constant with varying static dielectric constant. In this case, the maximum variation in the logarithm of the electron transfer rate constant in different ionic

Page 22 of 36

liquids is 0.98, which is only 7.4 % of its average value. The very small values of the rate constants for the reverse reactions along with their positive Gibbs free energy change $(-\Delta G^{\circ}_{1}$ and $-\Delta G^{\circ}_{2})$ imply that these reactions are kinetically and thermodynamically unfavorable during the discharge cycle of the battery.

Since the electron transfer reaction in each reduction step is considered as an elementary reaction, the equilibrium constant of each step can be calculated using the ratio of the corresponding forward and backward rate constant:

$$K_{eq,1} = \frac{k_1}{k_{-1}}$$
(17)
$$K_{eq,2} = \frac{k_2}{k_{-2}}$$
(18)

where, $K_{eq,1}$ and $K_{eq,2}$ are the equilibrium constant for the reduction of oxygen and superoxide respectively. k_1 , k_{-1} and k_2 , k_{-2} are the forward and backward rate constants of the first and second reduction reactions respectively. Given the Gibbs free energy of each reduction reaction, the electron transfer rate constant of the backward reactions can be calculated using the following set of equations:

$$k_{-1} = k_1 \exp\left(\frac{\Delta G^\circ_1}{RT}\right)$$
(19)
$$k_{-2} = k_2 \exp\left(\frac{\Delta G^\circ_2}{RT}\right)$$
(20)

The calculated electron transfer rate constants for the backward reactions, using this indirect method, are slightly different from those calculated by the Marcus's theory. The average relative errors in calculating the backward electron transfer rate constants using the indirect method are 4.3% and 4.9% for the first and second reduction reactions respectively. These errors result from the accumulated errors in calculating the reorganization and electronic coupling energies that are used in Marcus's theory.

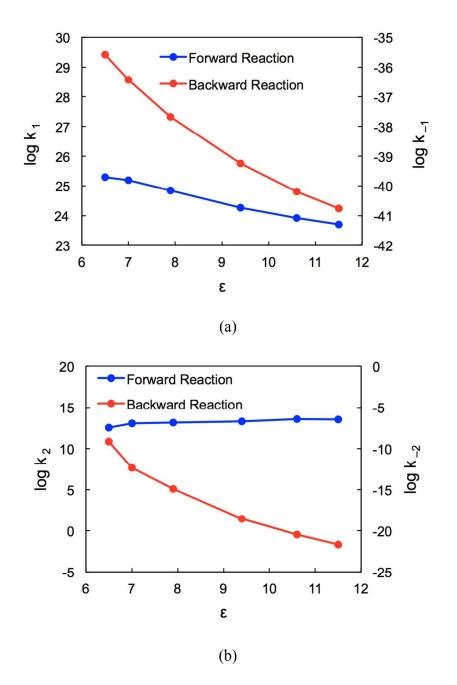


Figure 9. The electron transfer rate constant of (a) the reduction of oxygen into superoxide and (b) the reduction of superoxide into peroxide ion in both forward and backward directions in imidazolium based ionic liquids with varying static dielectric constant is shown. The backward reactions correspond to the oxidation of superoxide and peroxide ions respectively.

The overall rate constant of the reduction of oxygen into peroxide ion was calculated using a method that is described in the supplementary material. The overall rate constant, presented in

Figure 10, shows the same trend as the forward rate constant of the first reduction step. This figure shows that the electron transfer rate constant, in logarithmic scale, is nearly proportional to the inverse of the static dielectric constant of the solvent. Consequently, decreasing the static dielectric constant of the solvent increases the electron transfer reaction rate. Therefore, in imidazolium based ionic liquids with TFSI⁻ as the anion, the electron transfer reaction at the cathode happens faster for cations with longer alkyl side chains. As shown in Figure 10, the fitted expression for the variation of the rate constant is the most important solvent parameter affecting the rate constant for electron transfer. The fitted expression can be further beneficial in determining an approximate value of the rate constant for the reduction of oxygen in other ionic liquids that comprise TFSI⁻ anion and have dielectric constant that vary within the studied range.

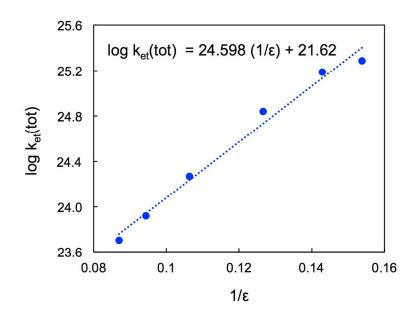
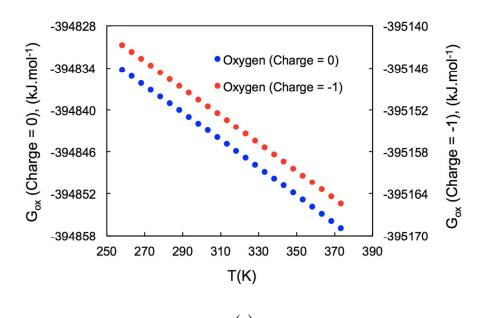
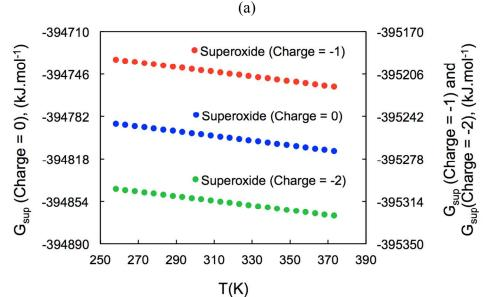


Figure 10. Variation of the overall rate constant for the reduction of oxygen into peroxide ion due to electron transfer is shown as function of the static dielectric constant of the solvent.

Realistic operating temperatures in lithium batteries range from -15°C to 100°C. In order to investigate the effect of temperature on the electron transfer reaction rate constants, all the above

mentioned thermodynamic parameters were calculated in a temperature range from -15° C to 100° C in $[C_2MIM]^+[TFSI]^-$ as the solvent and the corresponding rate constants for each reduction reaction in both forward and backward directions were calculated. The results presented in Figure 11 show that with increase in the temperature, the Gibbs free energies of all species have negative values of increasingly greater magnitude.





(b)

Physical Chemistry Chemical Physics Accepted Manusc

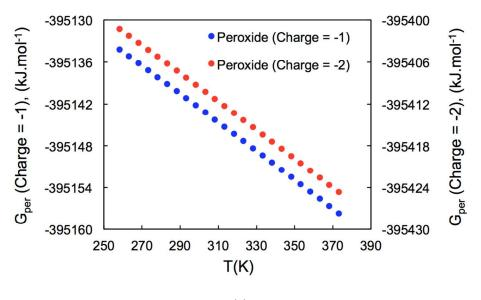




Figure 11. The variations of the Gibbs free energy of (a) neutral and -1 e charged oxygen molecule, (b) neutral, -1 and -2 charged superoxide structure and (c) -1 and -2 charged peroxide structure at various operating temperatures are presented. The nomenclature G_{ox} , G_{sup} and G_{per} indicate that the optimized structures used in calculating the Gibbs free energies correspond to that of standard oxygen molecule, superoxide ion and peroxide ion respectively.

Using the calculated Gibbs free energies of optimized oxygen molecule, superoxide and peroxide structures with varying charges, the change in Gibbs free energies for the reduction of oxygen into superoxide and the reduction of superoxide to peroxide ion were calculated in the studied temperature range. Figure 12 shows the variation of the Gibbs free energies of these two reduction reactions with temperature. The Gibbs free energy for both reactions increases in magnitude with increasing temperature. However, the change in the Gibbs free energy for the reduction of superoxide into peroxide ion is more significant than that of the reduction of oxygen. This effect is due to the higher entropy change for the second reduction reaction. At constant pressure, the negative of the first derivative of Gibbs free energy with respect to

Physical Chemistry Chemical Physics

temperature, $-\left(\frac{\partial \Delta G^{\circ}}{\partial T}\right)_{p}$, which is the slope of the change in the Gibbs free energy of the reaction with temperature, is equal to the entropy change of the reaction at each temperature, ΔS_{T} :

$$\Delta S_T = -\left(\frac{\partial \Delta G^\circ}{\partial T}\right)_P \tag{21}$$

Therefore, the magnitude of the slope of the fitted linear expressions is equal to the average entropy change of each reduction reaction. The average entropy change of the first and second reduction reactions are 0.002 and 0.0039 kJ.mol⁻¹.K⁻¹ respectively, which are equal to the magnitude of the slope of the corresponding fitted lines shown in Figure 12.

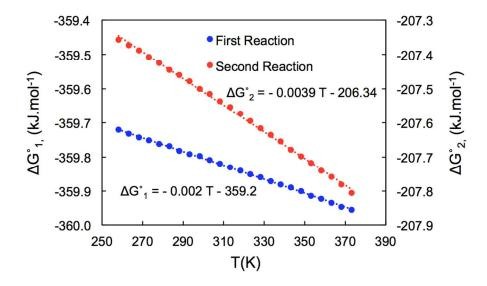


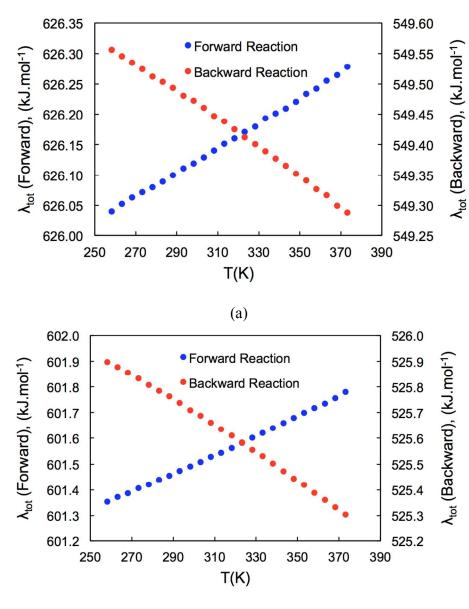
Figure 12. The variation of the Gibbs free energies of reduction of oxygen and superoxide ion at various temperatures is shown. The effect of temperature is more prominent for the second step involving the reduction of superoxide ion to peroxide, based on the fitted slopes.

Furthermore, the Gibbs free energy of each species provided in Figure 11 was used to evaluate the reorganization energies of both reactions in forward and backward directions as a function of temperature. We assumed that the outer-sphere reorganization energy is independent of temperature. The results presented in Figure 13 show that with increase in the temperature, the

hemical Physics Accepted Manuscri

Physical Chemistry

reorganization energy of forward reactions increases. For the backward reactions, however, the reorganization energy decreases with increasing temperature.



(b)

Figure 13. The variation of the total reorganization energies of (a) the reduction of oxygen and (b) superoxide in both forward and backward directions are shown at various temperatures.

The electron transfer rate constant of the reduction reactions in forward and backward directions were evaluated using the calculated thermodynamic parameters at varying temperature. The results, presented in Figure 14, show that the electron transfer rate constants for

both reduction reactions in both directions increase with increasing temperature. However, as shown in Figure 14(a), for the reduction of oxygen into superoxide, the rate of increase for the backward rate constant is greater than that of the forward rate constant. According to Eq. (19):

$$\ln K_{eq,1} = -\frac{\Delta G^{\circ}_1}{RT} \tag{22}$$

By taking the derivative of both sides with respect to temperature at constant pressure we get:

$$\frac{d\ln K_{eq,1}}{dT} = \frac{\Delta G^{\circ}{}_{1}}{RT^{2}} - \frac{1}{RT} \left(\frac{\partial \Delta G^{\circ}{}_{1}}{\partial T}\right)_{P}$$
(23)

Moreover, we know that $\left(\frac{\partial \Delta G^{\circ}_{1}}{\partial T}\right)_{P} = -\Delta S^{\circ}_{1}$. Hence:

$$\frac{d\ln K_{eq,1}}{dT} = \frac{\Delta G^{\circ}{}_{1}}{RT^{2}} + \frac{\Delta S^{\circ}{}_{1}}{RT} = \frac{\Delta G^{\circ}{}_{1} + T\Delta S^{\circ}{}_{1}}{RT^{2}} = \frac{\Delta H^{\circ}{}_{1}}{RT^{2}}$$
(24)

The maximum difference in ΔH°_{1} in the studied temperature range is 0.09714 kJ.mol⁻¹, which is merely 0.027% of the average value. Therefore, we can assume that ΔH°_{1} is constant in this temperature range. Hence if we integrate both sides:

$$\ln \frac{K_{eq,1}(T_2)}{K_{eq,1}(T_1)} = -\frac{\Delta H^{\circ}_1}{R} \left(\frac{1}{T_2} - \frac{1}{T_1}\right)$$
(25)

Since ΔH° for the first reduction reaction is negative, with an average value of -359.196 kJ.mol⁻¹, the equilibrium constant for the reaction decreases with increasing temperature. Moreover, based on Eq. (17), the equilibrium constant for this reaction is the ratio of the forward to the backward rate constant for the reaction. Therefore, since both forward and backward rate constants of the reaction increase with increasing temperature, the rate of increase for the backward rate constant should be greater than that of the forward rate constant in order to maintain the decrease in the equilibrium constant. The change in enthalpy, ΔH° , for the reduction of superoxide into peroxide is also negative with an average value of -206.328 kJ.mol⁻¹ and a maximum difference of only 0.153% of the average. So, the above equations and assumptions will be valid for the second reaction as well. Therefore, as shown in Figure 14(b), for the

reduction of superoxide into peroxide ion, the rate of increase for the forward rate constant is smaller than that of the backward rate constant.

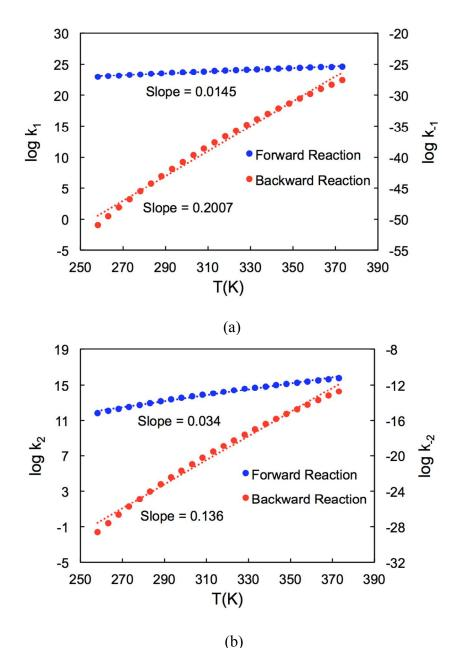


Figure 14. The variation of the rate constant of (a) reduction of oxygen into superoxide and (b) reduction of superoxide into peroxide with temperature is shown. In both reduction reactions the rate of increase for the forward rate constant is smaller than that of the backward rate constant.

Ultimately, the overall rate constant of the reduction of oxygen into peroxide ion is calculated in the studied temperature range from -15°C to 100°C. The results are presented in Figure 15 and indicate that the electron transfer rate constant in logarithmic scale is directly proportional to the inverse of the operating temperature. Therefore, it is concluded that in imidazolium based ionic liquids with TFSI⁻ as the anion, the electron transfer reaction at the cathode happens faster at higher operating temperatures.

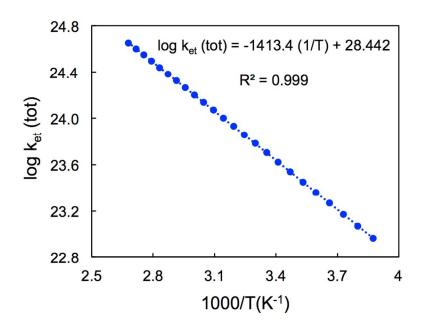


Figure 15. The variation of the overall rate constant of the reduction of oxygen into peroxide ion with inverse of operating temperature is shown.

CONCLUSIONS

In this study, the kinetics of the multi-step electrochemical reduction of oxygen at the carbon based cathode side of the Li-air battery was investigated. The reaction rate constants for electron transfer from graphite cathode to oxygen molecule and superoxide ion as well as the reverse reactions were calculated in ionic liquid electrolytes with varying dielectric constants and various operating temperatures using density functional theory (DFT). Marcus theory formulation was applied to evaluate the rate constant and the effect of solvent on these reaction rates was investigated using the COSMO solvation model. We calculated the Gibbs free energy for the individual steps involved in the reduction of oxygen into peroxide ion. Our calculations indicate that by decreasing the dielectric constant of the solvent, which is a consequence of increasing the number of carbon atoms in the alkyl side chain of the cation, the magnitude of the Gibbs free energy of the reduction of oxygen into superoxide ion as well as that for the reduction of superoxide into peroxide ion, decreases. Moreover, the Gibbs free energy of these two reduction reactions increases in magnitude with increase in the operating temperature of the Li-air battery. We also evaluated the inner-sphere and outer-sphere reorganization energies associated with the electron transfer reactions at the cathode in presence of various ionic liquid solvents. Our results indicate that the total reorganization energies associated with the electron transfer reduction of oxygen molecule and superoxide ion increase with increase in the static dielectric constant of the solvent as well as with increase in the operating temperature. The calculated Gibbs free energy, total reorganization energy and coupling energy values were used to calculate the reaction rate constant in the framework of Marcus's theory. The results demonstrate that decrease in the static dielectric constant of the ionic liquid electrolyte, due to increase in the length of the alkyl side chain of the imidazolium cation, results in increase in the reaction rate constant for reduction of oxygen molecule into peroxide ion involving electron transfer at the cathode. The increase in the logarithm of the electron transfer rate constant shows a linear trend with respect to the inverse of the static dielectric constant of the ionic liquid medium. Moreover, the overall reaction rate constant for the reduction of oxygen into peroxide ion increases with increase in the operating temperature. The fitted mathematical relation can be extended to evaluate the rate constant of the reduction of oxygen in ionic liquids with TFSI anion if the dielectric constant and the solvent radius of the ionic liquid and the operating temperature vary within the studied range.

AUTHOR INFORMATION

Author Contributions

The manuscript was written through contributions of all authors. All authors have approved the final version of the manuscript. *The authors contributed equally.*

Funding Sources

This project was funded by the Joint Center for Aerospace Technology Innovation (JCATI)

sponsored by the State of Washington.

ACKNOWLEDGMENT

The authors acknowledge the use of Washington State University's high performance computing

cluster for carrying out the simulations. The authors acknowledge funding from the Joint Center

for Aerospace Technology Innovation (JCATI) sponsored by the State of Washington.

REFERENCES

- 1. Girishkumar, G.; McCloskey, B.; Luntz, A. C.; Swanson, S.; Wilcke, W., Lithium Air Battery: Promise and Challenges. *Journal of Physical Chemistry Letters* **2010**, 1, 2193-2203.
- Christensen, J.; Albertus, P.; Sanchez-Carrera, R. S.; Lohmann, T.; Kozinsky, B.; Liedtke, R.; Ahmed, J.; Kojic, A., A Critical Review of Li/Air Batteries. *Journal of the Electrochemical Society* 2012, 159, R1-R30.
- 3. Rahman, M. A.; Wang, X.; Wen, C., A Review of High Energy Density Lithium-Air Battery Technology. *Journal of Applied Electrochemistry* **2014**, 44, 5-22.
- 4. Imanishi, N.; Yamamoto, O., Rechargeable Lithium-Air Batteries: Characteristics and Prospects. *Materials Today* **2014**, 17, 24-30.
- 5. Kamienski, C. W.; McDonald, D. P.; Stark, M. W.; Papcun, J. R., *Lithium and Lithium Compounds*. John Wiley & Sons, Inc.: 2004.
- 6. Furr, A. K., CRC Handbook of Laboratory Safety. Boca Raton: CRC Press: 2000.
- 7. Roth, E. P.; Orendorff, C. J., How Electrolytes Influence Battery Safety. *The Electrochemical Society Interface* **2012**, 21, 45-49.
- 8. Nazri, G.-A.; Pistoia, G., *Lithium Batteries: Science and Technology*. Springer: Boston, 2003; p 610-611.
- 9. Marsh, R. A.; Vukson, S.; Surampudi, S.; Ratnakumar, B. V.; Smart, M. C.; Manzo, M.; Dalton, P. J., Li Ion Batteries for Aerospace Applications. *Journal of Power Sources* **2001**, 97, 25-27.
- 10. Lewandowski, A.; Swiderska-Mocek, A., Ionic Liquids As Electrolytes for Li-Ion Batteries-An Overview of Electrochemical Studies. *Journal of Power Sources* **2009**, 194, 601-609.

- 11. Galinski, M.; Lewandowski, A.; Stepniak, I., Ionic Liquids As Electrolytes. *Electrochimica Acta* 2006, 51, 5567-5580.
- 12. Deshpande, A.; Kariyawasam, L.; Dutta, P.; Banerjee, S., Enhancement of Lithium Ion Mobility in Ionic Liquid Electrolytes in Presence of Additives. *Journal of Physical Chemistry C* 2013, 117, 25343-25351.
- 13. Plechkova, N. V.; Seddon, K. R., Applications of Ionic Liquids in the Chemical Industry. *Chemical Society Reviews* **2008**, 37, 123-150.
- 14. Newman, J. S., *Electrochemical Systems*. Third ed.; Englewood Cliffs: N.J., 1972.
- 15. Yoo, K.; Banerjee, S.; Dutta, P., Modeling of Volume Change Phenomena in a Li-Air Battery. *Journal of Power Sources* **2014**, 258, 340-350.
- Hummelshoj, J. S.; Blomqvist, J.; Datta, S.; Vegge, T.; Rossmeisl, J.; Thygesen, K. S.; Luntz, A. C.; Jacobsen, K. W.; Norskov, J. K., Communications: Elementary Oxygen Electrode Reactions in the Aprotic Li-Air Battery. *Journal of Chemical Physics* 2010, 132.
- 17. Ren, X.; Zhang, S. S.; Tran, D. T.; Read, J., Oxygen Reduction Reaction Catalyst on Lithium/Air Battery Discharge Performance. *Journal of Materials Chemistry* **2011**, 21, 10118-10125.
- 18. Laoire, C. O.; Mukerjee, S.; Abraham, K. M.; Plichta, E. J.; Hendrickson, M. A., Elucidating the Mechanism of Oxygen Reduction for Lithium-Air Battery Applications. *Journal of Physical Chemistry C* **2009**, 113, 20127-20134.
- 19. Seriani, N., Ab Initio Thermodynamics of Lithium Oxides: From Bulk Phases to Nanoparticles. *Nanotechnology* **2009**, 20.
- 20. Bryantsev, V. S.; Blanco, M.; Faglioni, F., Stability of Lithium Superoxide LiO2 in the Gas Phase: Computational Study of Dimerization and Disproportionation Reactions. *Journal of Physical Chemistry A* **2010**, 114, 8165-8169.
- 21. Abraham, K. M.; Jiang, Z., A Polymer Electrolyte-Based Rechargeable Lithium/Oxygen Battery. *Journal of the Electrochemical Society* **1996**, 143, 1-5.
- 22. Read, J., Characterization of the Lithium/Oxygen Organic Electrolyte Battery. *Journal of the Electrochemical Society* **2002**, 149, A1190-A1195.
- 23. Kazemiabnavi, S.; Dutta, P.; Banerjee, S., Density Functional Theory Based Study of the Electron Transfer Reaction at the Lithium Metal Anode in a Lithium–Air Battery with Ionic Liquid Electrolytes. *The Journal of Physical Chemistry C* **2014**, 118, 27183–27192.
- 24. Kazemiabnavi, S.; Dutta, P.; Banerjee, S. Ab Initio Modeling of the Electron Transfer Reaction Rate at the Electrode-Electrolyte Interface in Lithium-Air Batteries. In ASME 2014 IMECE, Montreal, Canada, 2014; American Society of Mechanical Engineers: Montreal, Canada, 2014; Vol. 6A: Energy. doi: 10.1115/IMECE2014-40239
- 25. Singh, T.; Kumar, A., Static Dielectric Constant of Room Temperature Ionic Liquids: Internal Pressure and Cohesive Energy Density Approach. *Journal of Physical Chemistry B* **2008**, 112, 12968-12972.
- Ong, S. P.; Andreussi, O.; Wu, Y.; Marzari, N.; Ceder, G., Electrochemical Windows of Room-Temperature Ionic Liquids from Molecular Dynamics and Density Functional Theory Calculations. *Chemistry of Materials* 2011, 23, 2979-2986.
- Sowmiah, S.; Srinivasadesikan, V.; Tseng, M.-C.; Chu, Y.-H., On the Chemical Stabilities of Ionic Liquids. *Molecules* 2009, 14, 3780-3813.
- 28. Zhang, S.; Sun, N.; He, X.; Lu, X.; Zhang, X., Physical Properties of Ionic Liquids: Database and Evaluation. *Journal of Physical and Chemical Reference Data* **2006**, 35, 1475-1517.

- 29. Huang, M.-M.; Jiang, Y.; Sasisanker, P.; Driver, G. W.; Weingartner, H., Static Relative Dielectric Permittivities of Ionic Liquids at 25 degrees C. *Journal of Chemical and Engineering Data* **2011**, 56, 1494-1499.
- Bonhote, P.; Dias, A. P.; Papageorgiou, N.; Kalyanasundaram, K.; Gratzel, M., Hydrophobic, Highly Conductive Ambient-Temperature Molten Salts. *Inorganic Chemistry* 1996, 35, 1168-1178.
- 31. Gomez, E.; Calvar, N.; Macedo, E. A.; Dominguez, A., Effect of the Temperature on the Physical Properties of Pure 1-Propyl 3-Methylimidazolium Bis(trifluoromethylsulfonyl)imide and Characterization of its Binary Mixtures with Alcohols. *Journal of Chemical Thermodynamics* 2012, 45, 9-15.
- 32. Olivier-Bourbigou, H.; Magna, L., Ionic Liquids: Perspectives for Organic and Catalytic Reactions. *Journal of Molecular Catalysis a-Chemical* **2002**, 182, 419-437.
- Harris, K. R.; Kanakubo, M.; Woolf, L. A., Temperature and Pressure Dependence of the Viscosity of the Ionic Liquid 1-Butyl-3-Methylimidazolium Tetrafluoroborate: Viscosity and Density Relationships in Ionic Liquids. *Journal of Chemical and Engineering Data* 2007, 52, 2425-2430.
- Harris, K. R.; Kanakubo, M.; Woolf, L. A., Temperature and Pressure Dependence of the Viscosity of the Ionic Liquids 1-Hexyl-3-Methylimidazolium Hexafluorophosphate and 1-Butyl-3-Methylimidazolium Bis(trifluoromethylsulfonyl)imide. *Journal of Chemical and Engineering Data* 2007, 52, 1080-1085.
- 35. de Azevedo, R. G.; Esperanca, J.; Szydlowski, J.; Visak, Z. P.; Pires, P. F.; Guedes, H. J. R.; Rebelo, L. P. N., Thermophysical and Thermodynamic Properties of Ionic Liquids Over an Extended Pressure Range: BMIM NTf2 and HMIM NTf2. *Journal of Chemical Thermodynamics* 2005, 37, 888-899.
- 36. Carda-Broch, S.; Berthod, A.; Armstrong, D. W., Solvent Properties of the 1-Butyl-3-Methylimidazolium Hexafluorophosphate Ionic Liquid. *Analytical and Bioanalytical Chemistry* **2003**, 375, 191-199.
- 37. Schreiner, C.; Zugmann, S.; Hartl, R.; Gores, H. J., Fractional Walden Rule for Ionic Liquids: Examples from Recent Measurements and a Critique of the So-Called Ideal KCl Line for the Walden Plot. *Journal of Chemical and Engineering Data* **2010**, 55, 1784-1788.
- Schreiner, C.; Zugmann, S.; Hartl, R.; Gores, H. J., Temperature Dependence of Viscosity and Specific Conductivity of Fluoroborate-Based Ionic Liquids in Light or the Fractional Walden Rule and Angell's Fragility Concept. *Journal of Chemical and Engineering Data* 2010, 55, 4372-4377.
- 39. Truhlar, D. G.; Garrett, B. C.; Klippenstein, S. J., Current Status of Transition-State Theory. *Journal of Physical Chemistry* **1996**, 100, 12771-12800.
- 40. Truhlar, D. G.; Garrett, B. C., Variational Transition-State Theory. *Annual Review of Physical Chemistry* **1984**, 35, 159-189.
- 41. Wang, Y.; Qian, Y.; Feng, W. L.; Liu, R. Z., Implementation of a Microcanonical Variational Transition State Theory for Direct Dynamics Calculations of Rate Constants. *Science in China Series B-Chemistry* **2003**, 46, 225-233.
- 42. Garrett, B. C.; Truhlar, D. G., Generalized Transition State Theory. Canonical Variational Calculations Using the Bond Energy-Bond Order Method for Bimolecular Reactions of Combustion Products. *Journal of American Chemical Society* **1979**, 101, 5207-5217.
- 43. Marcus, R. A., Electron Transfer Reactions in Chemistry. Theory and Experiment. *Pure and Applied Chemistry* **1997**, 69, 13-29.

- 44. Nelsen, S. F.; Blackstock, S. C.; Kim, Y., Estimation of Inner Shell Marcus Terms for Amino Nitrogen Compounds by Molecular Orbital Calculations. *Journal of the American Chemical Society* **1987**, 109, 677-682.
- 45. Wu, Q.; Van Voorhis, T., Direct Calculation of Electron Transfer Parameters Through Constrained Density Functional Theory. *Journal of Physical Chemistry A* **2006**, 110, 9212-9218.
- 46. Sorescu, D. C.; Jordan, K. D.; Avouris, P., Theoretical Study of Oxygen Adsorption on Graphite and The (8,0) Single-Walled Carbon Nanotube. *Journal of Physical Chemistry B* **2001**, 105, 11227-11232.
- Farazdel, A.; Dupuis, M.; Clementi, E.; Aviram, A., Electric-Field Induced Intramolecular Electron-transfer in Spiro Pi-Electron Systems and Their Suitability as Molecular Electronic Devices - A Theoretical-Study. *Journal of the American Chemical Society* 1990, 112, 4206-4214.
- 48. Koga, N.; Sameshima, K.; Morokuma, K., Ab-initio MO Calculations of Electronic Coupling Matrix-Element on Model Systems for Intramolecular Electron-Transfer, Hole Transfer and Triplet Energy-Transfer - Distance Dependence and Pathway in Electron-Transfer and Relationship of Triplet Energy-Transfer with Electron and Hole Transfer. *Journal of Physical Chemistry* 1993, 97, 13117-13125.
- 49. Becke, A. D., Density-Functional Thermochemistry .3. The Role of Exact Exchange. *Journal of Chemical Physics* **1993**, 98, 5648-5652.
- 50. Lee, C. T.; Yang, W. T.; Parr, R. G., Development of the Colle-Salvetti Correlation-Energy Formula into a Functional of the Electron-Density. *Physical Review B* **1988**, 37, 785-789.
- Krishnan, R.; Binkley, J. S.; Seeger, R.; Pople, J. A., Self-Consistent Molecular-Orbital Methods .20. Basis Set for Correlated Wave-Functions. *Journal of Chemical Physics* 1980, 72, 650-654.
- 52. Valiev, M.; Bylaska, E. J.; Govind, N.; Kowalski, K.; Straatsma, T. P.; Van Dam, H. J. J.; Wang, D.; Nieplocha, J.; Apra, E.; Windus, T. L.; de Jong, W., NWChem: A Comprehensive and Scalable Open-Source Solution for Large Scale Molecular Simulations. *Computer Physics Communications* **2010**, 181, 1477-1489.
- 53. Klamt, A.; Schuurmann, G., COSMO A New Approach to Dielectric Screening in Solvents with Explicit Expressions for the Screening Energy and its Gradient. *Journal of the Chemical Society-Perkin Transactions 2* 1993, 799-805.
- 54. Kobrak, M. N., The Relationship Between Solvent Polarity and Molar Volume in Room-Temperature Ionic Liquids. *Green Chemistry* **2008**, 10, 80-86.
- 55. Tjong, H.; Zhou, H.-X., GBr(6): A Parameterization-Free, Accurate, Analytical Generalized Born Method. *Journal of Physical Chemistry B* **2007**, 111, 3055-3061.
- 56. Rienstra-Kiracofe, J. C.; Tschumper, G. S.; Schaefer, H. F.; Nandi, S.; Ellison, G. B., Atomic and Molecular Electron Affinities: Photoelectron Experiments and Theoretical Computations. *Chemical Reviews* **2002**, 102, 231-282.