PCCP

Accepted Manuscript



This is an *Accepted Manuscript*, which has been through the Royal Society of Chemistry peer review process and has been accepted for publication.

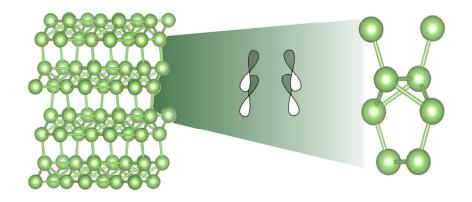
Accepted Manuscripts are published online shortly after acceptance, before technical editing, formatting and proof reading. Using this free service, authors can make their results available to the community, in citable form, before we publish the edited article. We will replace this Accepted Manuscript with the edited and formatted Advance Article as soon as it is available.

You can find more information about *Accepted Manuscripts* in the **Information for Authors**.

Please note that technical editing may introduce minor changes to the text and/or graphics, which may alter content. The journal's standard <u>Terms & Conditions</u> and the <u>Ethical guidelines</u> still apply. In no event shall the Royal Society of Chemistry be held responsible for any errors or omissions in this *Accepted Manuscript* or any consequences arising from the use of any information it contains.



www.rsc.org/pccp



Analysis of the bonding between pairs of atoms in small gallium clusters gives insight into the structure of bulk alpha gallium, a 'molecular metal'.

# The dimeric nature of bonding in gallium: from small clusters to the $\alpha$ -gallium phase

**Ralf Tonner**<sup>\**a*</sup> and Nicola Gaston<sup>*b*\*</sup>

Received Xth XXXXXXXXXX 20XX, Accepted Xth XXXXXXXX 20XX First published on the web Xth XXXXXXXX 200X DOI: 10.1039/b000000x

We consider the structural similarity of small gallium clusters to the bulk structure of  $\alpha$ -gallium, which has been described as a molecular metal via density functional theory-based computations. Previous calculations have shown that the structures of the tetramer, hexamer, and octamer of gallium are all structurally similar to the  $\alpha$ -phase. We perform an analysis of the bonding in these clusters in terms of the molecular orbitals and Atoms in Molecules description in order to assess whether we can see similarities at these sizes to the bonding pattern which is ascribed to the co-existence of covalent and metallic bonding in the bulk. The singlet Ga<sub>4</sub> and Ga<sub>8</sub> clusters can be constructed in a singlet ground state from the Ga-dimers in the first excited triplet state of the Ga<sub>2</sub>-molecule, the  ${}^{3}\Sigma_{g}^{-}$  state. Molecular orbital (MO) analysis confirms that the dimer is an essential building block in these small clusters. Comparison of the AIM characteristics of the bonds within the clusters to the bonds in the bulk  $\alpha$ -phase supports the identification of the covalent bond in the bulk as related to the  ${}^{3}\Sigma_{g}^{-}$  state of the dimer.

## 1 Introduction

Gallium is an unusual metal, exhibiting a rich phase diagram<sup>1</sup>, in consideration of size effects,<sup>2–5</sup> temperature<sup>6</sup> and pressure dependent<sup>7,8</sup> modifications. Under standard conditions, it adopts the  $\alpha$ -phase,<sup>9,10</sup> a rhombohedral lattice based on an 8atom unit cell in which the atoms are arranged in pairs, sometimes referred to as a dimeric structure.<sup>11–13</sup> This description of the metal as a molecular solid gives some explanation of the low melting temperature, if the dimeric character remains in the liquid. However the evidence for this remains mixed; the liquid has been claimed to be more like the high-pressure phases Ga-II and Ga-III than dimeric,<sup>14</sup> or like the  $\beta$ -phase.<sup>15</sup> The presence of small clusters has been seen in other theoretical studies.<sup>16,17</sup> Some indirect experimental evidence of local solid-like structure, possibly attributable to clustering, is provided by the scattering behaviour of liquid Ga.<sup>18</sup>

It should be emphasised that the theoretical description of molecular solids is a known problem; in a system where there is apparent competition between molecular and metallic character, it is a basic requirement that an appropriate theoretical description must be able to describe both types of bonding on an equal footing. However, it is by no means clear how to best describe a coexistence of metallic and covalent bonding. That the electron density is high between pairs of atoms may be seen in any DFT calculation of the electronic structure of  $\alpha$ gallium; in the density of states there is a marked dip around the Fermi level<sup>11</sup> which has been associated with the participation of electrons in covalent bonds.

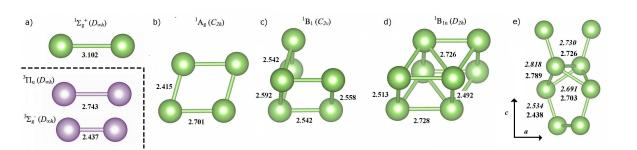
The experimental observation of the higher-than-bulk melting temperatures of gallium clusters <sup>19–21</sup> has provided dramatic evidence of the implications of the odd structure of gallium for a range of properties. Any explanation of this phenomenon seems to rely on the nature of bonding in these small clusters being significantly different to that of the bulk, and indeed, the dimeric character of the very small clusters is lost at sizes around 10 atoms, where the first internal atom is introduced. <sup>22–26</sup> Previous work has interpreted the electron localisation function (ELF) as quantification of covalent and metallic bonding in larger Ga clusters<sup>27</sup>, though this interpretation is not unique<sup>28</sup> when considering the original interpretation of the ELF<sup>29</sup> and keeping in mind that chemical bonding is not an observable.

The varied nature of bonding in gallium has been further demonstrated by the synthesis of metalloid clusters which exhibit structural motifs familiar from the bulk modifications. These are obtained through the use of different ligands which can be said to fine-tune the gallium-gallium interactions through a combination of changes in density and effective charge.<sup>31–33</sup> Also in its cluster chemistry, gallium adopts structures which range from icosahedral, dimeric, fcc-like and other compact structures related to the high-pressure phases.<sup>34</sup> There has been a demonstrated correlation between volume constraints due to the ligand shell and the structural phase rep-

This journal is © The Royal Society of Chemistry [year]

<sup>&</sup>lt;sup>a</sup>Fachbereich Chemie and Material Sciences Center, Hans-Meerwein-Strasse, Philipps-Universität Marburg, 35032 Marburg, Germany; E-mail: tonner@chemie.uni-marburg.de

<sup>&</sup>lt;sup>b</sup>MacDiarmid Institute for Advanced Materials and Nanotechnology, School of Chemical and Physical Sciences, Victoria University of Wellington, PO Box 600, 6140 New Zealand; Email: nicola.gaston@vuw.ac.nz



**Fig. 1** a) The structures of the three lowest lying states of Ga<sub>2</sub>, the lowest lying singlet states of b) Ga<sub>4</sub>, c) Ga<sub>6</sub>, and d) Ga<sub>8</sub>, and e) unit cell of the  $\alpha$ -gallium phase are presented. For the clusters, the bond lengths given (in Å) are those calculated with BP86/TZ2P in this study; for  $\alpha$ -gallium, both calculated <sup>30</sup> and experimental <sup>10</sup> (in italics) values are given.

resented by the cluster; however, the subtleties of changes in electronic structure have been less well studied. The flexibility of the nature of the gallium-gallium bond is therefore a matter of real current interest, with fascinating synthetic implications.

Our goal in this study is to examine the electronic structure of the series of clusters Ga<sub>4</sub>, Ga<sub>6</sub>, and Ga<sub>8</sub>, with respect to the gallium dimer, as they exhibit the most striking structural similarity to the  $\alpha$ -gallium phase. While the triplet and singlet states are very close in energy for each of these small clusters, they show clear structural differences, with the triplet states of notably higher symmetry. The singlet isomers exhibit a symmetry breaking leading to an alternation of bond lengths which will be discussed in detail below. We restrict our analysis to the lowest energy singlet state of each cluster, for comparability with the bulk. This restriction also removes the need to deal with degeneracies present in the more symmetric structures found for the triplet states. We first discuss the structural progression of these small clusters, then consider the nature of the frontier molecular orbitals as the clusters increase in size. Finally, we consider an Atoms in Molecules (AIM) analysis of the evolution of the nature of the bonds in the clusters with size, and compare directly to a model of the  $\alpha$ -phase.

## 2 Method

Density functional theory was used as implemented in the ADF code.<sup>35</sup> Structural optimizations were carried out applying the BP86 functional<sup>36,37</sup> together with a TZ2P basis set.<sup>38</sup> Relativistic effects were considered within the zeroth order relativistic approximation (ZORA).<sup>39</sup> The wavefunction data for AIM calculations were computed with the same functional and the def2-TZVPP basis set<sup>40</sup> using Gaussian09 C.01<sup>41</sup> and analysed with the AIMAII<sup>42</sup> package.

## **3** Results

#### 3.1 Structures

The structures are summarised in Fig. 1. Here, the structures of Ga<sub>4</sub>, Ga<sub>6</sub>, and Ga<sub>8</sub> clusters in the lowest lying singlet states calculated at BP86/TZ2P are given. These are in good agreement with previous calculations.<sup>22,23</sup> Additionally, the three lowest lying electronic states of Ga<sub>2</sub> (Fig. 1a) are given and the unit cell of the  $\alpha$ -Ga phase with computed <sup>30</sup> and experimental <sup>10</sup> values (Fig 1e).

For the gallium dimer (Fig. 1a), we confirm  ${}^{3}\Pi_{u}$  being the electronic ground state, with a bond length of 2.743 Å, which agrees reasonably with the experimental value of 2.75 Å<sup>43</sup>. Experimental data on the structures of the larger clusters is, to the best of our knowledge, not available. In addition, we present the first excited  ${}^{3}\Sigma_{g}^{-}$  triplet state (+4.9 kJ mol<sup>-1</sup>) and the  ${}^{1}\Sigma_{g}^{+}$ singlet state (+49.1 kJ mol<sup>-1</sup>). Notably, the bond lengths found for the triplet states (2.437 Å and 2.743 Å) are rediscovered not only in the solid-state phase (Fig. 1e) as stated previously<sup>22,23</sup> but can also be found in the clusters investigated here.

For Ga<sub>4</sub> (Fig. 1b), we show the structure of the  ${}^{1}A_{g}$  state which is 37.1 kJ mol<sup>-1</sup> higher in energy compared to the D<sub>4h</sub> symmetric triplet ground state at the computational level applied here. The cluster exhibits a rhomboid structure with bond lengths of 2.415 and 2.701 Å, very close to the first and second nearest neighbour distances in the bulk. For Ga<sub>6</sub> (Fig. 1c), the picture is less clear. The  ${}^{1}B_{1}$  state shown here is only very slightly higher in energy (0.2 kJ mol<sup>-1</sup>) compared to the D<sub>3h</sub> symmetric triplet ground state. <sup>44</sup> The bond lengths in the cluster do not enable a clear identification of closer and distant pairs with 2.542, 2.558 and 2.592 Å bond distances. Consequently, the bond lengths observed are between the values for the two triplet states of the gallium dimer. The largest cluster investigated here (Ga<sub>8</sub>, Fig. 1d) already exhibits a singlet ( ${}^{1}B_{1u}$ ) ground state. The structure shown allows a clear identification.

Physical Chemistry Chemical Physics Accepted Manuscr

tification of close (2.492 Å and 2.513 Å) and distant (2.726 Å and 2.728 Å) pairs.

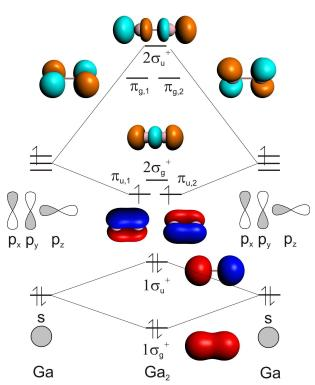


Fig. 2 Molecular orbital diagram for Ga<sub>2</sub> from BP86/TZ2P. Energy ordering and occupation numbers given for the  ${}^{3}\Sigma_{g}^{-}$  state.

## 3.2 Molecular orbitals

Starting from the insights gained by investigating the molecular structures, we begin our analysis of the electronic structure of the clusters by recalling the molecular orbital (MO) diagram of the gallium dimer.<sup>45</sup> Figure 2 presents the ordering of the MOs observed in the ground state, where the valence *p*-orbitals combine to form one  $\sigma$  orbital  $(2\sigma_{\rho}^{+})$ , and two  $\pi$ orbitals  $(\pi_u)$  from the combination of  $p_v$  or  $p_x$  orbitals. In the  ${}^{3}\Pi_{u}$  ground state, one of the  $\pi_{u}$ -orbitals is singly occupied, as is the  $2\sigma_g^+$ -orbital. As it is well-known,<sup>45</sup> the exact energy ordering of the  $2\sigma_{g}^{+}$  and the  $\pi_{u}$ -orbitals is the result of a delicate balance of orbital overlap and electron correlation. The other possibility for arriving at a triplet state is that both  $\pi_u$ -orbitals are singly occupied and the  $2\sigma_g^+$  is empty: This indeed corresponds to the  ${}^{3}\Sigma_{g}^{-}$  state, which is essential for understanding the cluster structures as we will show later on. The orbital energies and occupations found in the current study are compared to literature results in Tab. 1. We confirm the previously found good agreement between DFT results and high-level coupled cluster calculations.

We turn to examine the bonding of Ga<sub>4</sub>, Ga<sub>6</sub>, and Ga<sub>8</sub> in light of the results for Ga<sub>2</sub>. The occupied orbitals are presented in Fig. 3. At left we see the two singly occupied orbitals of the  ${}^{3}\Sigma_{g}^{-}$  triplet state, which has the short bond length characteristic of the dimeric bond in the  $\alpha$ -phase.

To the right of the Ga<sub>2</sub> orbitals in Fig. 3 are presented the relevant occupied and unoccupied MOs for the singlet state of Ga<sub>4</sub>. The two occupied MOs are, on inspection, constructed from side on combinations of the occupied MOs of the ground state of the gallium dimer. The interpretation of each MO in terms of the overlap of the MOs of the dimer  ${}^{3}\Sigma_{g}^{-}$  state is sketched at right. The HOMO-1 is equally clearly built from the orbitals of the dimers, aligned end on. The bond length alternation is consistent with the orientation of the dimer MOs. The LUMO is a combination of the unoccupied  $2\sigma_{g}^{+}$  orbitals of the Ga<sub>2</sub> dimers.

For Ga<sub>6</sub>, we know from the structural parameters that we do not have significant bond alternation, and we see the basis for this in the MO diagram. Only the HOMO can be interpreted as due to the overlap of dimer MOs on each pair of atoms. The two lower MOs are constructed in a centrosymmetric fashion from the atomic p-orbitals. Thus only one of the three occupied orbitals in the six-atom cluster corresponds to a bonding picture built from the dimers. An alternative view of the HOMO-2 in Ga<sub>6</sub> leads to the hypothesis, that this MO is constructed from overlapping  $2\sigma_{\rho}^{+}$  orbitals of the constituent dimers which have a more favorable spatial arrangement for overlap compared to the second set of  $\pi_u$  orbitals. Similarly to Ga<sub>2</sub>, the (partial) occupation of the  $2\sigma_{\rho}^{+}$  orbitals leads to a lengthening of the intra-pair bonds (2.558 and 2.592 Å, in comparison to 2.415 Å in  $Ga_4$ ). This leads to all bonds being comparable in length, close to intra-pair bonds which is also reflected in the similar AIM values (as discussed below).<sup>46</sup>

In contrast, Ga<sub>8</sub> has an MO diagram strongly reminiscent of that which we saw for Ga<sub>4</sub>. The *p*-electrons are split between four MOs, the lowest energy of which looks much like the overlap of two Ga<sub>4</sub> HOMOs; due to the  $\pi$ -overlap of the four MOs of the constituent dimers. The next MO in Ga<sub>8</sub> provides overlap of the *p*-orbitals oriented along the edges of the rhombohedron, while the third explains the distortion of the cluster away from cubic symmetry, by overlapping the MOs on the two central dimers of the cluster (the atoms which have four nearest neighbours). However, the HOMO also helps to understand the alternation in bond lengths: the four pair bonds are again short in the direction perpendicular to the end on overlap of the dimer MOs.

In summary, the description of the bonding of the clusters in terms of the orbitals of the  ${}^{3}\Sigma_{g}^{-}$  dimer provides an intuitive understanding of the bond length alternation observed in the singlet states of the Ga<sub>4</sub> and Ga<sub>8</sub> clusters. In contrast, the higher symmetries found for the triplet states of these clusters<sup>23</sup> may be expected to result from the occupation of AO-based MOs

State	Orbital energy and Occupation			BP86/TZ2P	B3LYP	BP86	CCSD(T)/QZVPP	CCSD(T)/aug-
	$\pi_{u,1}$	$\pi_{u,2}$	$2\sigma_g^+$	(this work)	/DZP++ <sup>25</sup>	/DZP++ <sup>25</sup>	//PBE/SVP <sup>23</sup>	PP-cc-pVTZ <sup>22</sup>
$^{3}\Pi_{u}$	-3.770 (1)	-3.583 (0)	-3.917 (1)	0.0	0.0	0.0	0.0	0.0
$^{3}\Sigma_{g}^{-}$	-4.092 (1)	-4.092 (1)	-3.914 (0)	4.9	15.2	5.9	5.0	9.6
${}^{1}\Sigma_{g}^{+}$	-3.018 (0)	-3.018 (0)	-3.075 (2)	49.1	35.1	43.9	-	52.1

**Table 1** Orbital energies (eV) and occupation numbers according to figure 2 and relative energies for different electronic states (in kJ mol<sup>-1</sup>) of Ga<sub>2</sub> in comparison to reference data.

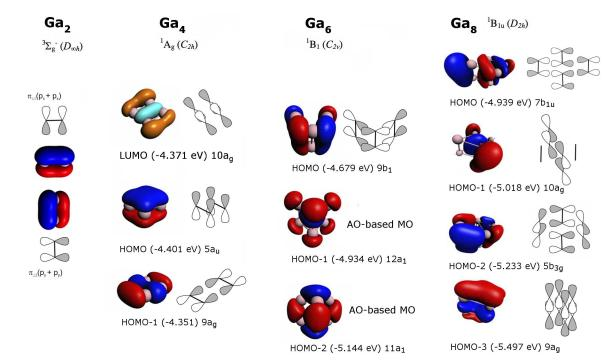


Fig. 3 The MOs of the Ga<sub>4</sub>, Ga<sub>6</sub>, and Ga<sub>8</sub> clusters in the singlet state are related to the orbitals of the dimer, demonstrating the oligomeric nature of the clusters where the Ga<sub>2</sub> dimer in the  ${}^{3}\Sigma_{g}^{-}$  triplet state is the basic building block.

and/or occupation of the  $2\sigma_g^+$  orbitals, as discussed above for Ga<sub>6</sub>.

## 3.3 Electron densities and bonding

In addition to the analysis of orbitals, we also analyzed the electron densities of the compounds investigated. To this end we carried out AIM analyses on the BP86/def2-TZVPP level of approximation based on the BP86/TZ2P structures for the Ga clusters as well as a cluster model of the  $\alpha$ -Ga phase (conventional unit cell of 8 atoms, with the bond lengths labelled in Fig. 1e, computed as a singlet state). The trends of the electron densities and the ellipticities at the bond critical points between close and distant pairs of Ga atoms are summarized in Fig. 4. It becomes clear that the electron density is con-

siderably higher for the Ga atoms forming close dimers (pair bonds) compared to distant dimers (inter-pair bond) indicating a stronger interaction. At the same time, the ellipticity of the respective bonds is clearly smaller for the pair bonds. This is in line with the MO picture showing orbitals between close pairs often exhibiting stronger overlap. We can compare the cluster data to the values found for the  ${}^{3}\Sigma_{g}^{-}$  state of the dimer and the cluster model of the solid-state phase which point toward the conclusion that the bonding between dimers in the clusters indeed provides a model for the dimer interactions in the bulk based on these indicators. Noteably, the Ga<sub>6</sub> cluster exhibits only a small difference in electron density between pair and inter-pair bonds, in line with the very similar bond lengths and atomic orbital (AO) based MO picture discussed above. In Fig. 4b, a correlation is found between the distance

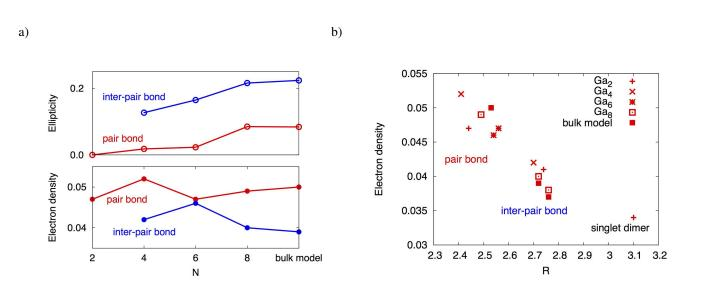


Fig. 4 a) The AIM electron densities and ellipticities of the pair and inter-pair bonds are plotted as a function of cluster size. b) The correlation between bond length and electron density at the bond critical point is shown.

of Ga atoms in the dimer, the clusters and the bulk model and the electron density value at the bond critical point. Three clusters of data are found: The pair bonds with high values for  $\rho$ , the inter-pair bonds with significantly smaller values and a much smaller value for the singlet state of the Ga-dimer. Thus, the AIM analysis supports the structural and orbital picture of dimeric features in the cluster and bulk structure.

## 4 Conclusions

In summary, the small gallium clusters Ga<sub>4</sub> and Ga<sub>8</sub> in their lowest lying singlet states can be understood as being composed of Ga-dimers in the first excited triplet state  ${}^{3}\Sigma_{g}^{-}$  while Ga<sub>6</sub> exhibits less dimeric character. Molecular structure and bond lengths comparison give a first indication for this finding. Molecular orbital analysis confirms that the dimer orbitals make up the orbitals of the clusters, molecular orbitals being composed of atomic orbitals (as in Ga<sub>6</sub>) can clearly be distinguished from dimer-derived orbitals. Comparison of the atoms-in-molecules characteristics of the bonds within the clusters to the bonds in the  $\alpha$ -gallium bulk phase and the dimer support the identification of the covalent bond in the bulk as also being related to the  ${}^{3}\Sigma_{g}^{-}$  state of the dimer.

### **5** Acknowledgements

RT thanks the Alexander von Humboldt Foundation for support via an Alumni fellowship. NG acknowledges the support of the Marsden Fund of the Royal Society of New Zealand under contract IRL0801.

## Notes and references

- 1 M. Bernasconi, G. L. Chiarotti and E. Tosatti, *Phys. Rev. B*, 1995, **52**, 9988–9998.
- 2 H. He, G. Fei, P. Cui, K. Zheng, L. Liang, Y. Li and L. De Zhang, *Phys. Rev. B*, 2005, **72**, 073310.
- 3 A. Petitmangin, C. Hébert, J. Perrière, B. Gallas, L. Binet, P. Barboux and P. Vermaut, *J. Appl. Phys.*, 2011, **109**, 013711.
- 4 B. F. Soares, K. F. MacDonald, V. A. Fedotov and N. I. Zheludev, *Nano Lett.*, 2005, 5, 2104–2107.
- 5 B. Soares, F. Jonsson and N. Zheludev, Phys. Rev. Lett., 2007, 98, 153905.
- 6 S. Cajahuaringa, M. de Koning and A. Antonelli, J. Chem. Phys., 2012, 136, 064513.
- 7 K. Takemura, K. Kobayashi and M. Arai, Phys. Rev. B, 1998, 58, 2482.
- 8 A. S. Mikhaylushkin, S. I. Simak, B. Johansson and U. Häussermann, J. Phys. Chem. of Solids, 2006, 67, 2132–2135.
- 9 M. Olsen-Bar and R. W. Powell, Proc. Royal Soc. A: Mathematical, Physical and Engineering Sciences, 1951, 209, 542–550.
- 10 V. Heine, J. Phys. C: Solid State Physics, 1968, 1, 222.
- 11 E. Voloshina, K. Rosciszewski and B. Paulus, *Phys. Rev. B*, 2009, **79**, 045113.
- 12 X. G. Gong, G. L. Chiarotti, M. Parrinello and E. Tosatti, *Phys. Rev. B*, 1991, **43**, 14277.
- 13 X. G. Gong, G. L. Chiarotti, M. Parrinello and E. Tosatti, *Euro. Phys. Lett.*, 1993, 21, 469.
- 14 J. Yang, J. S. Tse and T. Iitaka, J. Chem. Phys., 2011, 135, 044507.
- 15 R. K. Schulze, D. C. Wallace and J. C. Lashley, J. Phys.: Cond. Mat., 2013, 25, 465107.
- 16 K. H. Tsai, T.-M. Wu and S.-F. Tsay, J. Chem. Phys., 2010, 132, 034502.
- 17 L. González and D. González, Phys. Rev. B, 2008, 77, 064202.
- 18 M. Patty, K. Schoen, W. Montfrooij and Z. Yamani, J. Non-Crystalline Solids, 2011, 357, 1000–1003.
- 19 G. A. Breaux, B. Cao and M. F. Jarrold, J. Phys. Chem. B, 2005, 109, 16575–16578.
- 20 G. Breaux, R. Benirschke, T. Sugai, B. Kinnear and M. Jarrold, *Phys. Rev. Lett.*, 2003, **91**, 215508.

- 21 K. L. Pyfer, J. O. Kafader, A. Yalamanchali and M. F. Jarrold, J. Phys. Chem. A, 2014, 118, 4900–4906.
- 22 N. Gaston and A. J. Parker, Chem. Phys. Lett., 2011, 501, 375-378.
- 23 N. Drebov, F. Weigend and R. Ahlrichs, J. Chem. Phys., 2011, 135, 044314.
- 24 B. Song and P.-l. Cao, J. Chem. Phys., 2005, 123, 144312.
- 25 Y. Zhao, W. Xu, Q. Li, Y. Xie and H. F. Schaefer, J. Phys. Chem. A, 2004, 108, 7448–7459.
- 26 K. G. Steenbergen and N. Gaston, Phys. Chem. Chem. Phys., 2013, 15, 15325.
- 27 V. Kaware and K. Joshi, J. Chem. Phys., 2014, 141, 054308
- 28 K. G. Steenbergen, D. Schebarchov, and N. Gaston, J. Chem. Phys. 2012, 137, 144307
- 29 B. Silvi and A. Savin, Nature (London) 1994 371, 683
- 30 D. Schebarchov and N. Gaston, *Phys. Chem. Chem. Phys.*, 2012, **14**, 9912.
- 31 A. Schnepf, G. Stösser and R. Köppe, Angew. Chem. Int. Ed., 2000, 1637– 1639.
- 32 J. Hartig, A. Stößer, P. Hauser and H. Schnöckel, Angew. Chem. Int. Ed., 2007, 46, 1658–1662.
- 33 D. Schebarchov and N. Gaston, *Phys. Chem. Chem. Phys.*, 2011, **13**, 21109–21115.
- 34 H. Schnöckel and A. Schnepf, in Chapter 7: The Group 13 Metals Aluminium, Gallium, Indium and Thallium: Chemical Patterns and Peculiarities, ed. A. J. D. Simon Aldridge, Wiley, Weinheim, 2011.
- 35 E. J. Baerends, T. Ziegler, J. Autschbach, D. Bashford, A. Borces, F. M. Bickelhaupt, C. Bo, P. M. Boerrigter, L. Cavallo, D. P. Chong, L. Deng, R. M. Dickson, D. E. Ellis, M. van Faassen, L. Fan, T. H. Fischer, C. F. Guerra, A. Ghysels, A. Giammona, S.J.A. and A. L. Yakovlev, ADF2010.01, SCM, Theoretical Chemistry, Vrije Universiteit, Amsterdam, The Netherlands.
- 36 J. Perdew, Phys. Rev. B, 1986, 33, 8822.
- 37 A. Becke, Phys. Rev. A, 1988, 38, 3098.
- 38 G. T. Velde, J. Comput. Chem., 2001, 22, 931.
- 39 E. V. Lenthe and E. Baerends, J. Comput. Chem., 2003, 24, 1142.
- 40 F. Weigend and R. Ahlrichs, Phys. Chem. Chem. Phys., 2005, xx, 3297.
- 41 M. J. Frisch, G. W. Trucks, H. B. Schlegel, G. E. Scuseria, M. A. Robb, J. R. Cheeseman, G. Scalmani, V. Barone, B. Mennucci, G. A. Petersson, H. Nakatsuji, M. Caricato, X. Li, H. P. Hratchian, A. F. Izmaylov, J. Bloino, G. Zheng, J. L. H. Sonnenberg, M. Ehara, K. Toyota, R. Fukuda, J. Hasegawa, M. Ishida, T. Nakajima, Y. Honda, O. Kitao, H. Nakai, T. Vreven, J. A. M. Jr., J. E. Peralta, F. Ogliaro, M. Bearpark, J. J. Heyd, E. Brothers, K. N. Kudin, V. N. Staroverov, R. Kobayashi, J. Normand, K. Raghavachari, A. Rendell, J. C. Burant, S. S. Iyengar, J. Tomasi, M. Cossi, N. Rega, N. J. Millam, M. Klene, J. E. Knox, J. B. Cross, V. Bakken, C. Adamo, J. Jaramillo, R. Gomperts, R. E. Stratmann, O. Yazyev, A. J. Austin, R. Cammi, C. Pomelli, J. W. Ochterski, R. L. Martin, K. Morokuma, V. G. Zakrzewski, G. A. Voth, P. Salvador, J. J. Dannenberg, S. Dapprich, A. D. Daniels, N. Farkas, J. B. Foresman, J. V. Ortiz, J. Cioslowski and D. J. Fox, *Gaussian, Inc., Gaussian 09, Revision C. 01 Wallingford CT*, 2009.
- 42 T. A. Keith, AIMAll, TK Gristmill Software, Overland Park KS, USA, 2014.
- 43 X. Tan and P. J. Dagdigian, J. Phys. Chem. A 2003, 107, 2642.
- 44 Due to different ordering of the occupied energy levels with the BP86 functional compared to the PBE functional used in the previous study,<sup>23</sup> the nature of the HOMO in  $Ga_6$  and  $Ga_8$  and thus the electronic state differ slightly.
- 45 T. A. Albright, J. K. Burdett and M.-H. Whangbo, in *Orbital interactions in chemistry, 2nd ed.*, John Wiley & Sons, Inc., Hoboken, New Jersey, 2013.
- 46 HOMO-1 could in principle also be interpreted as being composed of overlapping  $\pi_u$  orbitals. But in our view, the distortion from ideal dimer-

type orbitals here (and to a lesser extent, in HOMO-2) is too large to support this hypothesis.

6 | Journal Name, 2010, [vol],1–6