PCCP

Accepted Manuscript



This is an *Accepted Manuscript*, which has been through the Royal Society of Chemistry peer review process and has been accepted for publication.

Accepted Manuscripts are published online shortly after acceptance, before technical editing, formatting and proof reading. Using this free service, authors can make their results available to the community, in citable form, before we publish the edited article. We will replace this Accepted Manuscript with the edited and formatted Advance Article as soon as it is available.

You can find more information about *Accepted Manuscripts* in the **Information for Authors**.

Please note that technical editing may introduce minor changes to the text and/or graphics, which may alter content. The journal's standard <u>Terms & Conditions</u> and the <u>Ethical guidelines</u> still apply. In no event shall the Royal Society of Chemistry be held responsible for any errors or omissions in this *Accepted Manuscript* or any consequences arising from the use of any information it contains.



www.rsc.org/pccp

Cite this: DOI: 10.1039/c0xx00000x

www.rsc.org/xxxxxx

## **ARTICLE TYPE**

# The Rapid Formation of Functional Monolayers on Silicon Under Mild Conditions

Simone Ciampi,<sup>*a*,†</sup> Erwann Luais,<sup>*a*,‡</sup> Michael James,<sup>*b*</sup> Moinul H. Choudhury,<sup>*a*</sup> Nadim Darwish<sup>*a*</sup> and J. Justin Gooding<sup>\**a*</sup>

s Received (in XXX, XXX) Xth XXXXXXXX 20XX, Accepted Xth XXXXXXXX 20XX DOI: 10.1039/b000000x

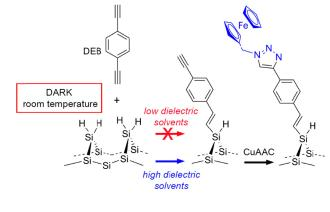
We report on a exceedingly mild chemical functionalization of hydrogen-terminated Si(100) with unactivated and unprotected bifunctional  $\alpha, \omega$ -dialkynes. Monolayer formation occurs rapidly in the dark, and at room temperature, from diluted solutions of an aromatic-conjugated acetylene. The method

<sup>10</sup> addresses the poor reactivity of p-type substrates under mild conditions. We suggest the importance of several factors, including an optimal orientation for electron transfer between the adsorbate and the Si surface, conjugation of the acetylenic function with a  $\pi$ -system, as well as the choice of a solvent system that favors electron transfer and screens Coulombic interactions between surface holes and electrons. The passivated Si(100) electrode is amenable to further functionalization and shown to be a viable model <sup>15</sup> system for redox studies at non-oxide semiconductor electrodes in aqueous solutions.

#### 1. Introduction

Silicon-organic monolayer systems are arguably one of the most viable platforms for the development of sensing and molecular electronic devices.<sup>1-4</sup> Most recent advances in this field have been

- <sup>20</sup> driven by an improved understanding of the reactivity of the silicon hydride surface (Si–H) toward nucleophilic organic molecules under either thermal conditions<sup>5</sup> or visible/UV light irradiation.<sup>6-8</sup> It is now apparent that multiple mechanisms may coexist and that seemingly insignificant experimental factors may
- <sup>25</sup> well dictate a preferred reaction pathway.<sup>9</sup> For instance solvent molecules and the reaction vessel have a far from passive role,<sup>9,10</sup> redox impurities or aromatic additives can dictate the reaction kinetic,<sup>5,8</sup> as can the available energy levels of the adsorbate.<sup>11</sup>
- While the mechanistic picture remains particularly complex <sup>30</sup> and debated,<sup>12, 13</sup> it is now clear that (i) nucleophilic attack by 1-alkynes on surface holes is the prime candidate for rapid monolayer formation,<sup>7, 14, 15</sup> (ii) impurities with sufficiently high electron affinity can participate at the interface in electron-transfer (ET) events that facilitate monolayer grafting,<sup>5, 6</sup> and (iii)
- <sup>35</sup> band-bending effects in the semiconductor can greatly influence the grafting efficiency,<sup>6, 16</sup> with monolayer grafting being greatly favored on n-type substrates. The presence of an aromatic ring in the adsorbate molecule has very recently started to appear as an additional variable, possibly ensuring a sufficiently long
- <sup>40</sup> residence times of the adsorbate at the Si surface coupled with the molecule having an optimal orientation and distance for efficient charge transfer with the substrate.<sup>8, 17</sup> All these observations provide key guidelines when trying to optimize the preparation of Si–C-bound films at Si–H surfaces.
- <sup>45</sup> Consistent with experimental data, when ruling out a reaction pathway involving multiple species,<sup>11, 12, 18</sup> energetic



**Scheme 1** Dark hydrosilylation of an aromatic-conjugated acetylene (DEB) at room temperature and CuAAC "click" derivatization of the functional monolayer.

considerations alone deem the hydrosilylation of 1-alkenes at room temperature *without light excitation* as an unlikely event. Interestingly, this appears not to be the case for 1-alkyne <sup>115</sup> adsorbates.<sup>18</sup> For neat samples of unactivated 1-alkynes (methylterminated film) reaction times for dark and uncatalyzed reaction are exceedingly long (~24 h), even on n-type materials where band-bending considerations are likely to favor migration of electrophilic holes toward the surface.<sup>18</sup> A major technological <sup>120</sup> challenge is in reducing dark reaction times to the order of minutes while producing high-quality *functional* films from diluted solutions of an adsorbate of interest, and doing so through mild synthetic strategies that have little or no dependency on substrate doping/band-bending and that do not require the use of

This journal is © The Royal Society of Chemistry [year]

Physical Chemistry Chemical Physics Accepted Manuscrip

additives.

The purpose of this work is to address these issues by defining the experimental factors that can be used to both reduce reaction times for hydrosilylation reactions carried out at room 5 temperature and without light excitationas well as to overwrite

- the generally-observed higher reactivity of n-type materials. The key to this work is the combination of a molecular adsorbate, 1,4diethynylbenzene (DEB), which is expected to both stabilize Sicentered cations and to favorably orient on the Si-H surface for
- <sup>10</sup> optimal electron transfer, with a solvent system that can facilitate electron transfer and screen Coulomb interactions between surface holes and electrons.

#### 2. Experimental Section

#### 2.1 Materials

- <sup>15</sup> Hydrogen peroxide (30 wt % sol. in water, Sigma-Aldrich), hydrofluoric acid (Riedel-de Haën, 48 wt % sol. in water), and sulfuric acid (J. T. Baker) used in wafers cleaning and etching procedures were of semiconductor grade. 1,4-Diethynylbenzene (DEB, Aldrich, 96%) was purified purified by silica gel column
- <sup>20</sup> chromatography, eluting with hexane. 1,8-Nonadiyne (Alfa Aesar, 97%) was redistilled from sodium borohydride (Sigma-Aldrich, 99+%) under reduced pressure (80 °C, 10–12 Torr) and stored under a high purity argon atmosphere ( $O_2 < 5$  ppb) prior to use. Azidomethylferrocene was prepared according to literature
- <sup>25</sup> procedures.<sup>19, 20</sup> Milli-Q<sup>TM</sup> water (> 18 M $\Omega$  cm) was used to prepare solutions for chemical reactions and surface cleaning procedures. Dichloromethane, hexane and 2-propanol, for chemical reactions, surface cleaning and purification procedures were redistilled prior to use. Anhydrous solvents (PureSolv MD
- $_{30}$  7, approx. 5-15 ppm of water)were used for all surface reactions. Thin-layer chromatography (TLC) was performed on Merck silica gel aluminum sheets (60 F254). Davisil®LC 60 Å silica gel (40–60µm) was used for column chromatography. Silicon wafers were of prime grade, single-side polished, 500 ± 25 µm thick,
- <sup>35</sup> 100-oriented and were obtained from Siltronix, S.A.S. (Archamps, France). Boron- (p-type,  $100 > \pm 0.9^{\circ}$ ) and phosphorous-doped (n-type,  $<100 > \pm 0.05^{\circ}$ ) wafers had a nominal resistivity of  $10-20 \Omega$  cm and  $8-12 \Omega$  cm, respectively.

#### 2.2 Surface analysis

#### 40 2.2.1 XPS measurements

X-ray photoelectron spectra were obtained on an ESCALAB 220iXL spectrometer fitted with a monochromatic Al K $\alpha$  source (1486.6 eV), a hemispherical analyzer and a 6 channel detector. High resolution spectra of Si 2p (93–109 eV binding energy), C

- <sup>45</sup> 1s (279–295 eV), N 1s (392–408 eV), O 1s (525–541 eV), F 1s (677–694 eV), and Fe 2p (700–735 eV), as well as survey scans (0–1300 eV) were recorded in normal emission ( $\theta = 90^\circ$ ) with the analyzing chamber operating below  $10^{-9}$  mbar. The atomic compositions were corrected for atomic sensitivities and measured from high reception come sensitivities for the sensitivities.
- <sup>50</sup> measured from high-resolution scans. Atomic sensitivity factors are often instrument-sensitive and so the atomic sensitivities obtained from the Avantage software interfaced with the spectrometer were 0.817 for Si 2p, 1.000 for C 1s, 1.800 for N 1s, 2.930 for O 1s, 4.430 for F 1s, and 16.420 for Fe 2p. The
- ss resolution of the spectrometer is *ca*. 0.6 eV as measured from the Ag  $3d_{5/2}$  signal (full width at half maximum, fwhm) with 20 eV

pass energy. High-resolution scans were run with 0.1 eV step size, dwell time of 100 ms and the analyzer pass energy set to 20 eV. Survey scans were carried out with a 1.0 eV step size, a 100 <sup>60</sup> ms dwell time and analyzer pass energy of 100 eV. After background subtraction using the Shirley routine, spectra were fitted with Voigt functions (a convolution of Lorentzian and Gaussian profiles) as described previously.<sup>20, 21</sup>All energies are binding energies expressed in eV, obtained by applying to all <sup>65</sup> samples a rigid shift to bring the binding energy of the C 1s peak to a value of 285.0 eV. The ratios of the integrated areas for the refined C 1s (C–C, carbon-bonded carbons) and N 1s emissions, each normalized for their elemental sensitivity, scanning time (number of scans accumulated), and for a square root dependence

<sup>70</sup> on the photoelectron kinetic energy, afforded an estimate of the conversion of the acetylenyl surface (DEB film) to the ferrocene-functionalized surface. When detectable above noise levels, the fractional monolayer coverage of oxidized silicon was calculated directly from the oxidized-to-bulk Si 2p peak area ratio according <sup>75</sup> to the method described by Webb and co-workers for very thin oxide overlayers.<sup>22</sup> The spectrometer silica detection limit can be approximated to *ca*. 0.06 monolayers equivalents.

#### 2.2.2 X-ray reflectometry

X-ray reflectivity (XRR) profiles of the self-assembled surfaces 80 were measured under ambient conditions on a Panalytical Ltd X'Pert Pro Reflectometer using Cu Ka X-ray radiation ( $\lambda$  = 1.54056 Å). The X-ray beam was focused using a Göbel mirror and collimated with 0.2 mm pre-sample slit and a post-sample parallel plate collimator. Reflectivity data were collected over the s angular range  $0.05^{\circ} \le \theta \le 5.00^{\circ}$ , with a step size of  $0.010^{\circ}$  and counting times of 10 s per step. Prior to measurements, samples were stored under argon and exposed to air for approximately 10 min in order to be aligned on the reflectometer. From the experimental data, structural parameters of the self-assembled 90 structures were refined using the MOTOFIT analysis software with reflectivity data presented as a function of the momentum transfer vector normal to the surface  $Q = 4\pi (\sin\theta)/\lambda^{23}$  The Levenberg-Marquardt method was used to minimize  $\gamma^2$  values in the fitting routines.

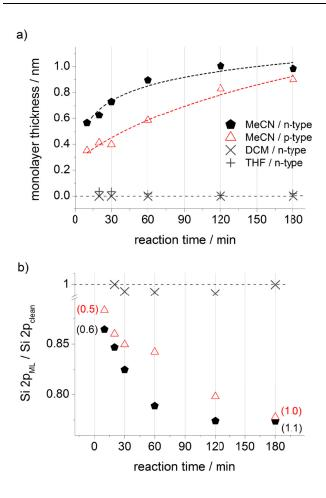
#### 95 2.2.2 Spectroscopic ellipsometry

Ellipsometric spectra were recorded using a variable angle spectroscopic ellipsometer (M-2000X-210, J. A. Woollam Co., Inc., USA) at three different angles of incidence (65°, 70°, and 75° to the surface normal) over the 250–1000 nm wavelength <sup>100</sup> range (4.96–1.24 eV). The values of refractive index (*n*) and imaginary refractive index (*k*) for bare (*i.e.*, Si–H) phosphorousand boron-doped reference substrates were taken before analysis. Acquired data on the changes in light polarization at the air/monolayer/substrate interfaces were modelled using the <sup>105</sup> Cauchy approximation in the *WVASE 32*<sup>®</sup> software package, and were used to extract monolayer thickness values. Measurements of at least four different points on each surface were carried out and were found to be within 1 Å of the reported average. The sample-to-sample reproducibility was within 2 Å.

#### 110 2.2.3 Electrochemical characterization

Electrochemical experiments were performed in a PTFE threeelectrode cell with the modified silicon surface as the working electrode, a platinum mesh (ca. 1200 mm<sup>2</sup>) as the counter

2 | Journal Name, [year], [vol], 00-00



**Fig. 1** Solvent and doping type effects for dark hydrosilylation reactions of DEB on Si(100)–H at room temperature  $(23 \pm 2 \,^{\circ}C)$ . (a) Refined monolayer thickness as measured by spectroscopic ellipsometry. (b) Attenuation of the substrate Si 2p XPS signal upon monolayer growth. Estimated values of monolayer thickness (nm) at reaction times of 10 and 180 min are in parentheses.

electrode, and Ag|AgCl in 3 M NaCl as the reference electrode. All potentials are reported versus the reference electrode. A rectilinear cross-section Viton® gasket defined the geometric area of the working electrode to 24.6 mm<sup>2</sup>. The bulk of the backs side of the silicon sample was exposed with emery paper and rubbed with gallium indium eutectic. A planar copper electrode pressed to the sample backside served as an ohmic contact. The

- cell was enclosed in a grounded Faraday cage during all measurements. Cyclic voltammetry (CV) measurements were <sup>10</sup> performed using a BAS 100B electrochemical analyzer (Bioanalytical Systems, Inc., W. Lafayette, IN). Electrochemical
- impedance measurements (EIS) were performed with a Solartron 1255B (Farnborough, UK) frequency response analyzer interfaced to a Solartron 1287 potentiostat/galvanostat module.
- <sup>15</sup> Impedance data were collected at 60 frequencies in the frequency range of 0.01 Hz to 0.1 MHz. An ac potential amplitude of 15 mV root mean square was added to the dc potential ( $E_{dc}$ ) of the working electrode. EIS measurements for ferrocenyl films were

performed in aqueous perchlorate-based electrolytes. Both the in-

<sup>80</sup> phase (Z') and out-of-phase impedance (Z") were extracted at the same time from the data and analyzed with the *ZView 3.1* and *ZPlot* softwares (Scribner Associates, Inc.). The formalism developed by Laviron was used to obtain kinetic information,<sup>24</sup> namely the apparent electron-transfer rate constant,  $k^{\circ}_{ets}$  for the <sup>85</sup> electron-transfer process between tethered redox groups and the conducting substrate. Impedance data are interpreted by fitting the data to equivalent circuit models using the complex nonlinear least squares technique included in the frequency-response analysis software. All electrochemical experiments were <sup>90</sup> performed at room temperature (23 ± 2 °C) in air.

#### 2.3 Surface modification

#### 2.3.1 Grafting of 1,4-diethynylbenzene on Si(100)-H

Silicon wafers were cut into pieces (approx.  $30 \times 10$  mm), which were cleaned in a 3:1 solution of concentrated sulfuric acid and 30% hydrogen peroxide for 30 min at 100 °C (CAUTION: this is a strong oxidant and reacts violently with organic substances). After cleaning and extensive water rinsing, the silicon chips were etched for 1.5 min in 2.5% aqueous hydrofluoric acid solution. The rough side of the single-side polished silicon wafer behaves as sacrificial anode providing a cathodic protection for the polished face.<sup>25</sup>

This etching condition is known to create a mainly dihydride surface.<sup>26</sup> Samples were subsequently transferred to Pyrex reaction tube. The tube was sealed with a rubber septum and kept <sup>115</sup> under a stream of argon (H<sub>2</sub>O < 10 ppb, O<sub>2</sub> < 5 ppb). An Arpurged (>15 min) 5 mM solution of DEB in either dichloromethane, tetrahydrofuran or acetonitrile was introduced into the bottle via cannulation. Control experiments with 1,8nonadiyne were performed in acetonitrile only. Reactions were <sup>120</sup> carried out at room temperature and in the dark. The reaction vessel was then opened to the atmosphere, and the functionalized surface samples were rinsed several times with dichloromethane and rested for a 12-h period in a sealed vial under dichloromethane in argon at +4 °C, before being either analyzed <sup>125</sup> or further reacted with azidomethylferrocene.

### 2.3.2 CuAAC attachment of azidomethylferrocene onto the acetylenyl surface

To a reaction vial containing the alkyne-functionalized silicon surface were added (i) azidomethylferocene (10 mM, 2-<sup>120</sup> propanol/water, 2:1), (ii) copper(II) sulfate pentahydrate(0.8 mol% relative to the azide) and (iii) sodium ascorbate (80 mol% relative to the azide). Reactions were carried out in air, at room temperature under ambient light and stopped after 15 min by removal of the samples from the reaction vessel. The prepared <sup>125</sup> surface-bound [1,2,3]-triazoles were rinsed consecutively with copious amounts of water and ethanol, and then rested at room temperature for a 1-min period in a 0.5 M hydrochloric acid solution. Samples were then rinsed with copious amounts water and ethanol before being analyzed.

#### 75 3. Results and Discussion

We first sought to explore the reaction of 1,4-diethynylbenzene (DEB) with hydrogen terminated silicon surfaces as a simple approach to allow further modification of silicon surfaces via CuAAC<sup>27</sup> "click" reactions. Our first attempts at this were

This journal is © The Royal Society of Chemistry [year]

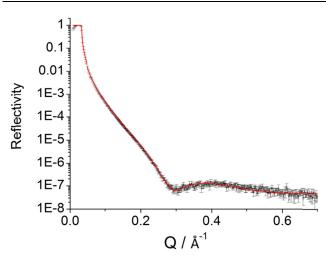


Fig. 2 Measured and refined (–) XRR profiles for DEB films on p-type Si(100) surfaces. Reaction time was 120 min. The refined value of scattering length density,<sup>28</sup> is  $11.8 \times 10^{-6} \text{ Å}^{-2}$  and comparable to those achieved for SAMs on gold substrates in close-packed Langmuir-Blodgett films.<sup>29</sup> The XRR-determined film thickness is 1.1 nm which is close to the theoretical value of 0.9 nm (Chem3D). The symmetrical nature of DEB opens no routes to alternative surface binding modes.

performed with DEB dissolved in acetonitrile. To our surprise the reaction appeared to proceed rapidly in the dark and without elevated temperature on both n- and p-type silicon.

- Ellipsometry (Fig. 1a), XPS (Fig. 1b, Fig. S4 and Fig. S5, s Electronic Supplementary Information, ESI†) and XRR data (Fig. 2, and Fig. S6, ESI†) imply, monolayer formation at room temperature and without illumination is very rapid if DEB is dissolved in acetonitrile. Following a 180 min reaction, values of monolayer thickness, as obtained from spectroscopic ellipsometre V result (VDC<sup>30</sup>).
- <sup>10</sup> ellipsometry, X-ray reflectometry and XPS<sup>30</sup> data are in good agreement with the computed<sup>31</sup> value of 0.9 nm for a monolayer of DEB molecules standing normal to the surface. From the refined atomic composition data derived from XPS, by using the model of Cicero *et al.*,<sup>32</sup> it is possible to calculate the fractional
- <sup>15</sup> surface coverage of surface silicon atoms by DEB molecules in the monolayer (ML).<sup>33</sup> Upon a reaction time of 180 min on n- and p-Si(100) the estimated values of surface coverage of DEB molecules to surface silicon atoms are 0.46 and 0.42, respectively; data indicating a densely packed monolayer.<sup>34</sup>
- <sup>20</sup> Notably, at a reaction time of only 10 min, the fractional coverage value is already significant; being close to 0.26 on n-type and 0.23 on p-type surfaces, with an estimated film thickness of *ca*. 0.5 nm. It is these unexpected observations that motivated us to explore the reaction further, with particular attention to the <sup>25</sup> role of solvent.

The solvent and/or solute electron scavenging ability is expected to be important as it can influence electron-hole recombination events. Hence, solvents that reduce electron-hole recombination may favor the reaction of unsaturated nucleophilic

 $_{30}$  molecules with surface-localized holes.<sup>6</sup> It was therefore even more surprising to observe a total lack of reactivity when DEB grafting was attempted from a 5 mM solution in dichloromethane (DCM). DCM is a mild oxidizer (redox potential is -1.1 V vs SCE in acetonitrile<sup>35</sup>) of low nucleophilicity and low dielectric <sup>70</sup> constant ( $\varepsilon_{\text{DCM}} = 8.93$ ). Halocarbons have good electronaccepting properties,<sup>36, 37</sup> and because the energy of a conduction band electron (*ca.* –3.5 eV) exceeds that of the solvent LUMO, the halocarbon solvent should be effective in trapping electrons, thus reducing recombination events<sup>6</sup> and favoring reactions of <sup>75</sup> surface holes with the nucleophilic DEB molecule.

The lack of reactivity of the DEB/DCM system (Fig. 1 and Fig. S1-S3, ESI<sup>+</sup>) would suggest that at room temperature, and without illumination of the Si sample, the electron-scavenging ability of the solvent alone does not suffice to bring about 225 monolayer formation in the time scale of the experiment. A solvent like acetonitrile, a poor oxidizer (electron affinity, EA is ca. -2.84 eV)<sup>38</sup> but of a high dielectric constant ( $\varepsilon_{MeCN} = 37.5$ ), should afford an environment more favorable for electron transfer (ET), in this case putatively from the Si conduction band to the 230 LUMO of DEB. Solvated electrons and solvent anions can coexist in liquid acetonitrile,39,40 and the higher dielectric constant could account, at-least to a degree (vide infra), for the appreciable rate-enhancing effect compared to halocarbon solvents. Electron affinity values, or rate constants for their 235 reaction with hydrated electrons, are unfortunately not known for both DEB and for its close relative, phenylacetylene. A comparison with benzene would be of limited relevance as in this limit case the energy gain by adding an extra electron is exceedingly low (electron affinity for benzene is  $ca. -0.72 \text{ eV}^{41}$  $_{240}$  and the redox potential is as low as -3.4 V vs SCE<sup>42</sup>). An interesting and relevant parallel can however be drawn with styrene. In this case it is possible to put forward a case for electron-trapping by this aromatic-conjugated olefin. The secondorder rate constant for the trapping by styrene of hydrated <sup>245</sup> electrons generated by pulsed radiolysis is  $3.9 \times 10^{10} \text{ M}^{-1} \text{s}^{-1}$ , a value higher than that of very good electron acceptors such as halogenated hydrocarbons (e.g.  $k = 3.0 \times 10^{10} \text{ M}^{-1} \text{s}^{-1}$  for both CCl<sub>4</sub> and CHCl<sub>3</sub>).<sup>36</sup> Butadiene, which lacks conjugation with an aromatic ring, is less able to scavenge hydrated electrons (k = 8.0 $_{250} \times 10^9 \text{ M}^{-1} \text{s}^{-1}$ ) while benzene, as well as ethylene, can be both classified as unreactive  $(k < 7.0 \times 10^6 \text{ M}^{-1} \text{s}^{-1})$ .<sup>36</sup> We therefore tentatively suggest that electron-trapping by an aromaticconjugated acetylene like DEB may limit electron-hole recombination events by scavenging hydrated electrons. As a 255 result, a larger number of surface holes become available to initiate monolayer formation.

To add strength to this argument we replaced DEB by an aliphatic  $\alpha,\omega$ -dialkyne, 1,8-nonadiyne. As shown in Fig. 3 and Fig. S7 (ESI†) monolayer grafting of 1,8-nonadiyne is essentially <sup>125</sup> undetectable over the time scale that suffices for the same reaction of DEB/acetonitrile to reach completion. In contrast to DEB, 1,8-nonadiyne lacks conjugation with a  $\pi$ -electron system and we suggest that its inertness toward Si–H under mild dark conditions lies mainly in the poor electron-trapping ability of this <sup>130</sup> aliphatic hydrocarbon.

There is however a number of other possible explanations we have considered. For example, the striking difference in reactivity between the DEB and 1,8-nonadiyne systems could be, in part, accounted for by the relative strength of cation– $\pi$  interactions. <sup>120</sup> Cation– $\pi$  interactions are known to be significantly stronger in aromatic than in aliphatic compounds.<sup>43</sup> In solution-phase

4 | Journal Name, [year], [vol], 00–00

This journal is © The Royal Society of Chemistry [year]

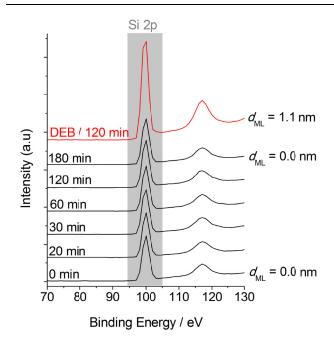


Fig. 3 Hydrosilylation of aromatic-conjugated alkynes and aliphatic alkynes; attenuation of the XPS substrate signal. Adsorbate is 5 mM 1,8-nonadiyne in MeCN, reactions are at room temperature in dark. The invariance of the XPS Si 2p data over 180 min shows the lack of reactivity for aliphatic  $\alpha$ , $\omega$ -diynes on n-type Si(100)–H. The mean free path ( $\lambda_{Si,ML}$ ) of Si 2p electrons travelling across the organic film is set to 41.5 Å and the substrate signal should scales according to the law exp( $-d_{ML}/\lambda_{Si,ML}$ ). Estimated  $d_{ML}$  values are adjacent to the XPS trace. XPS data for the DEB/MeCN system (–) are shown for comparison.

systems, the solvent plays an important role toward the existence of silicon-based cations,<sup>44</sup> and silylium ions (tricoordinate silicon atom, R<sub>3</sub>Si<sup>+</sup>)<sup>45</sup> are known to form adducts with aromatic compounds stable enough for isolation.<sup>46, 47</sup> However, silylium <sup>5</sup> ions are strong electrophilic centres,<sup>48, 49</sup> and a strong N-donor like acetonitrile in solution chemistry is rapidly silylated at nitrogen by silylium ions.<sup>50</sup> This route would result in a silylnitrilium ion. In our XPS measurements we specifically looked for any silyl nitrilium species but the data for the <sup>10</sup> DEB/acetonitrile system show no nitrogen signals (Fig. S4, ESI<sup>†</sup>). Our data, therefore, do not support this explanation.

We also considered a radical initiation step, possibly mediated by traces of oxygen,<sup>51</sup> to account for the DEB high reactivity. The participation of oxygen would be in line with the solution-phase <sup>15</sup> work of Zaborovskiy *et al.*, who reported the spontaneous formation of silyl radicals by the reaction of tris(trimethylsilyl)silane (Me<sub>3</sub>Si)<sub>3</sub>Si–H with oxygen,<sup>52</sup> and a parallel could also be made with the work of Chatgilialoglu *et al.*, who observed that conjugation of the carbon–carbon triple bond

<sup>20</sup> with a  $\pi$ -system dramatically increases reaction rates for the radical hydrosilylation of 1-alkynes and 1-alkenes by molecular silanes.<sup>53</sup> For example, rate constants for the addition at room temperature (*ca.* 300 K) of triethylsilyl radicals (Et<sub>3</sub>Si') to phenylacetylene (Ph–C≡CH), *tert*-butylacetylene (*t*Bu–C≡CH),

<sup>95</sup> styrene (Ph–CH=CH<sub>2</sub>) and *tert*-butylethylene (*t*Bu–CH=CH<sub>2</sub>) are 1.0 × 10<sup>8</sup> M<sup>-1</sup>s<sup>-1</sup>, 2.3 × 10<sup>6</sup>, 2.2 × 10<sup>8</sup> M<sup>-1</sup>s<sup>-1</sup> and 3.7 × 10<sup>6</sup> M<sup>-1</sup>s<sup>-1</sup>. However, it is difficult to reconcile our results with the presence of radical species; silyl radicals do react rapidly with unsaturated compounds,<sup>53</sup> but they are also very efficient in abstracting <sup>100</sup> chloride from alkyl halides.<sup>54</sup> That is, the addition reaction is in competition with Cl abstraction, and therefore, in the case of a radical initiating step being caused by molecular oxygen contaminations, chlorine should be present on surfaces prepared from DEB solutions in DCM. Chlorine-related emissions are <sup>105</sup> absent from XPS spectra, evidence pointing to a radical initiation as an unlikely event.<sup>55</sup> We also note that other groups have cast doubt on oxygen playing a role as radical initiator in hydrosilylation reactions.<sup>12, 56</sup>

It is very important to note that specific solvent-solute <sup>110</sup> interactions may be more relevant in determining the efficiency of the electron-transfer (ET) than dielectric considerations on ET alone. For example, Mussell and Nocera reported cases of annihilation reactions where electron-transfer in DCM can occur at distances up to~12 Å and with efficiencies higher those <sup>115</sup> measured in a highly-coordinating solvent like acetonitrile.<sup>57</sup> Computation data by Johnson and DiLabio suggest that on a quite hydrophobic surface like the Si(100)–2×1 the separation between a benzene molecule and the surface is possibly as small as 4 Å.<sup>17</sup> Given the likelihood of close proximity between the aromatic <sup>120</sup> adsorbate and the hydrogenated silicon surface, the greater reactivity of DEB in acetonitrile is unlikely to be exclusively related to the effect of the high dielectric on the ET reaction.

An additional and simple explanation accounting for these very mild hydrosilvlation conditions would be that the solvent-180 assisted rate enhancement does not correlate explicitly with the solvent's dielectric constant but parallels the dipole moment and acid/base character of the solvent. With porous silicon (PSi), solvents with a large dipole moment may attract holes and electrons to the surface,58 with both nitrogen- and oxygencontaining solvents then efficiently trapping surface holes and quenching the PSi photoluminescence.59 To probe the relative effect of the solvent dielectric constant versus its dipole moment and acid/base character, experiments were run with THF as the DEB solvent. THF and DCM are very close in terms of dielectric <sup>190</sup> constant and polarity ( $\epsilon = 7.58$ ,  $\mu_{THF} = 1.75$ ,  $\mu_{DCM} = 1.55$ ), but in sharp contrast to DCM, as a result of Lewis acid/base stabilization of surface traps, THF can significantly reduce the rate of radiative recombination for  $h^+/e^-$  pairs. In this case the  $h^+/e^-$  pair that does not radiatively recombine can be separated by 195 the electric field in the space-charge region, with holes surviving long enough to become susceptible to nuclophilic attack. The hydrosilvlation of a nucleophile like DEB on dark Si(100)-H surfaces with THF as the solvent, as for the DCM system, was also unsuccessful (Fig. 1a and Fig. S8, ESI<sup>+</sup>). A significant role 200 of the solvent's dipole moment and acid/base character on the stabilization of surface holes is, therefore, not in-line with our data.

Monolayer formation initiated by nucleophilic attack of surface holes, as for illuminated Si samples,<sup>8, 60</sup> appears therefore <sup>105</sup> difficult to reconcile with our contrasting acetonitrile/THF results in the dark. The mechanistic picture gets clearer when considering the work of Fellah *et al.*, who argued in favor of the

This journal is © The Royal Society of Chemistry [year]

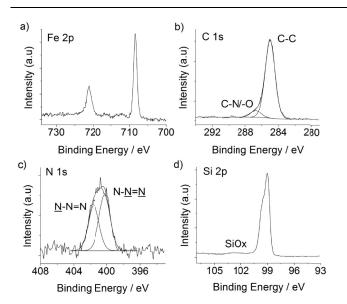
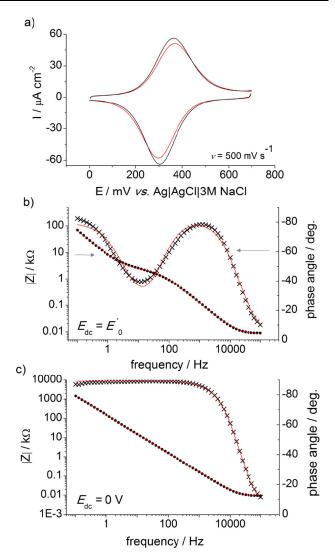


Fig. 4 High resolution XPS scans for CuAAC modified DEB samples.

solvent dielectric having a key role in defining the rate of  $h^+/e^-$  recombination in PSi.<sup>61, 62</sup> In the case of a solvent-impregnated PSi matrix, solvents of large dielectric constant have the greatest quenching effect on radiative  $h^+/e^-$  recombination; this can be

- s explained in terms of solvent-induced dielectric screening that limits the Onsager length (*i.e.*, the  $h^+/e^-$ distance at which Coulomb attractions equals *kT*). This effect reaches saturation at a dielectric value of approximately 20, with acetonitrile expected to have a stronger quenching effect on photoluminescence than
- <sup>10</sup> DCM or THF.<sup>61</sup> The speed of monolayer formation in the acetonitrile system therefore suggests that screening of Coulomb attraction between holes and electrons do play an important role under mild dark conditions.
- It therefore seems unlikely that the solvent electron scavenging and/or dielectric factors on the ET between the active adsorbate and the substrate alone can govern the hydrosilylation rate by Si(100)–H at room temperature and in the dark. Under these very mild conditions it appears that the interplay between stabilization of surface traps and the electron-accepting properties of the
- <sup>20</sup> adsorbate plays a more important role. If these factors are addressed, as shown in Fig. 1, the reaction progresses only marginally more rapidly in n-type Si, but it is still rather efficient on the p-type counterpart.<sup>63</sup>
- The mechanistic study above shows that monolayers can be <sup>25</sup> formed on Si–H surfaces quickly without light excitation and from diluted systems of aromatic unactivated 1-alkynes. This is a mild strategy for the modification of n- and p-doped silicon by an organic layer; a capability with enormous technological interest.<sup>3</sup> In this case we demonstrate the further utility of this chemistry by
- <sup>30</sup> further functionalising the DEB-modified silicon surface.<sup>4</sup> This is possible as the monolayer derived from DEB leaves a distal alkyne moiety that is an excellent target for *tagging* with organic azide through the archetypal "click" reaction; the coppercatalyzed alkyne-azide cycloaddition (CuAAC).<sup>19, 21, 27, 64</sup>



**Fig. 5** Representative CVs (a, cycle n. 1 and cycle n. 100) and EIS and Bode plots (b–c) for ferrocene-modified DEB samples at either an applied potential  $E_{dc} = E'_0$  or  $E_{dc} = 0$  V. Frequency range was from 100 kHz to 100 mHz. All symbols are experimental data and solid lines are best fits to the data ( $\chi^2 < 0.004$ ). The rate constant for the electron transfer,  $k^{\circ}_{et}$ , was 9.4 s<sup>-1</sup> ( $R_s = 8.4 \Omega$ ,  $C_{dl} = 2.25 \mu F$  ( $\phi = 0.94$ ),  $C_{ads} = 21.5 \mu F$  ( $\phi = 0.89$ ),  $R_{ct} = 2486 \Omega$ , electrode area was 0.28 cm<sup>-2</sup>).

 <sup>90</sup> The electronic properties of the silicon substrate are easily tuned and a wealth of processes is available for the micro- and nanopatterning of this material; both these factors have been behind a remarkable research effort in trying to integrate redox-active molecules onto silicon electrodes.<sup>65</sup> Ferrocene derivatives
 <sup>95</sup> exhibits attractive electrochemical characteristics,<sup>66-68</sup> and azidomethylferrocene<sup>20</sup> was here chosen to demonstrate the functionalization of the DEB-passivated p-type Si(100) electrode. The ferrocene molecule has the dual role of i) affording an insight on the charge transfer across the organic film as well as ii) greatly
 <sup>100</sup> simplifying the analytical task of assessing the outcome of

This journal is © The Royal Society of Chemistry [year]

<sup>6 |</sup> Journal Name, [year], [vol], 00–00

CuAAC "click" reactions at the electrode surface (Scheme 1). Beginning with the latter, the Fe  $2p_{3/2}$  and Fe  $2p_{1/2}$  peaks, clearly visible at 708.4 and 721.4 eV in the high-resolution XPS spectrum (Fig. 4a) are consistent with values reported in the literature,<sup>68, 69</sup> and supports the formation of the ferrocene layer.

- From the comparison of XPS- and stoichiometrically-derived Fe:N and N: $(C-O/-N)^{70}$  atomic ratios it is possible to infer that the molecular nature of the ferrocene molecule is not appreciably altered upon its immobilization. C 1s and N 1s XPS data<sup>19</sup> (Fig.
- <sup>10</sup> 4c-d) agrees with the conversion of surface acetylenes moieties to the putative surface CuAAC product, and the approximate fractional monolayer coverage of SiOx varied from not detectable (<0.06) to *ca*. 0.2 monolayers equivalents (Fig. 4d). The presence of silicon oxide signals in the 102–104 eV region of the XPS
- 15 spectra are indicative of a passivation of the semiconductor surface that is inferior to the one that can be achieved by thermal reactions of aliphatic  $\alpha, \omega$ -dialkynes.<sup>21</sup> It is noteworthy, however, that despite the presence of silica contaminations the redox films exhibited remarkably stable cyclic voltammetric peaks,<sup>71</sup>
- <sup>20</sup> attributable to the ferrocene/ferricenium surface reaction, and surface coverages values,  $\Gamma$ , that ranged from *ca*.  $1.8 \times 10^{-11}$  to *ca*.  $2.5 \times 10^{-11}$  mol cm<sup>-2</sup> (Fig. 5a). This coverage is in the range 40–56 % of that expected for a hexagonally close-packed full monolayer of ferrocene molecules, assuming the molecule to be <sup>25</sup> spherical with a diameter of 0.66 nm.<sup>66</sup>
- Modular schemes offer considerable synthetic versatility but at the risk a multi-step chemistry leading to reduction of the electronic coupling between the redox element and the substrate. For this reason we measured the kinetics of the
- <sup>30</sup> electrochemically-initiated ET between the electrode and the ferrocene moiety using electrochemical impedance spectroscopy (EIS).<sup>72</sup> Fig. 5b shows the Bode representations of the impedance data at either  $E_{dc} \sim E'_0$  in Fig. 5b, or at  $E_{dc} \sim 0$  V vs reference in Fig. 5c ( $E_{dc}$ , dc offset). For strongly adsorbed electroactive
- <sup>35</sup> species the relationship between the circuit elements ( $C_{dl}$ , doublelayer capacitance;  $C_{ads}$ , adsorption pseudo-capacitance;  $R_{ct}$ , charge transfer resistance)<sup>73</sup> of and the kinetic parameters characterizing a redox system has been described in literature.<sup>74-78</sup> Using the refined  $R_{ct}$  and  $C_{ads}$  values, we obtained a  $k^{\circ}_{et}$  value of 8

 $_{40} \pm 2 \text{ s}^{-1}$ . This value indicates ET kinetics that are comparable to that of aliphatic films<sup>20</sup> of comparable length.<sup>79</sup>

At a sufficiently cathodic applied dc potential ( $E_{dc} = 0$  V, Fig. 5c), the phase angle of the Bode plots adopts a sigmoid shape that starts near 0° at high frequency and shifts close to 90° at

- <sup>45</sup> frequencies of <100 Hz. An ideal series RC circuit would have the lower-frequency points at 90° because the response is dominated by the double-layer capacitance charging. The EIS data thus suggest a blocking or insulating monolayer that can be modelled using a circuit that does not model a charge-transfer <sup>50</sup> reaction but describes a polarizing electrode<sup>77</sup> (*i.e.* with two terms
- $R_{\rm s}$  and  $C_{\rm dl}$  in series).<sup>80</sup>

#### Conclusions

Our experimental observations points to a strategy to overcome the generally higher reactivity of n-type semiconductor Si

<sup>55</sup> surfaces toward attack by nuclueophilic adsorbates, and expands the available repertoire of mild wet chemistry routes to functional surfaces. All non-oxide semiconductors are susceptible to anodic degradation and the DEB passivation of the Si(100) electrode as <sup>60</sup> achieved by dark and room temperature hydrosilylation reactions remains poor when compared to alternative grafting methods.<sup>3</sup> However, we believe the exceedingly mild monolayer-forming conditions reported in this paper are remarkable and will stimulate further experimental scrutiny. Notably, films <sup>65</sup> incorporating phenyl rings and bi-functional contacts also hold

considerable advantages when making top contacts in molecular devices.<sup>81</sup>

#### Notes and references

1.

2.

- <sup>a</sup> School of Chemistry and the Australian Centre for NanoMedicine, The
- 70 University of New South Wales, Sydney, NSW 2052, Australia. E-mail: justin.gooding@unsw.edu.au; Fax:61-2-9385 5384; Tel: 61-2-93856141 <sup>b</sup> Australian Synchrotron, 800 Blackburn Road, Clayton, Victoria 3168, Australia.
- <sup>†</sup>Current address: Intelligent Polymer Research Institute, AIIM Facility, 5 University of Wollongong, Wollongong, NSW 2522, Australia. <sup>‡</sup>Current
- address: Université François Rabelais de Tours, CNRS, CEA, ENIVL, GREMAN UMR 7347, Tours, France

†Electronic Supplementary Information (ESI) available: additional XPS, XRR and spectroscopic ellipsometry data. See DOI: 10.1039/b000000x/

- J. M. Buriak, Chem. Commun., 1999, 1051.
- A. Vilan, O. Yaffe, A. Biller, A. Salomon, A. Kahn and D.
- Cahen, Adv. Mater., 2010, 22, 140. 3. S. Ciampi, J. B. Harper and J. J. Gooding, Chem. Soc. Rev., 85 2010, 39, 2158.
- J. J. Gooding and S. Ciampi, *Chem. Soc. Rev.*, 2011, **40**, 2704.
  S. Fellah, R. Boukherroub, F. Ozanam and J.-N. Chazalviel, *Langmuir*, 2004, **20**, 6359.
- 6. L. A. Huck and J. M. Buriak, J. Am. Chem. Soc., 2011.
- 90 7. B. Rijksen, B. van Lagen and H. Zuilhof, J. Am. Chem. Soc., 2011, 133, 4998.
- L. A. Huck and J. M. Buriak, *Langmuir*, 2012, 28, 16285.
  T. K. Mischki, G. P. Lopinski and D. D. M. Wayner, *Langmuir*, 2009, 25, 5626.
- 95 10. M. V. Lee, J. R. I. Lee and T. M. Willey, Jpn. J. Appl. Phys., 2011, 50, 01BD01.
- 11. X. Wang, R. E. Ruther, J. A. Streifer and R. J. Hamers, *J. Am. Chem. Soc.*, 2010, **132**, 4048.
- 12. M. V. Lee, R. Scipioni, M. Boero, P. L. Silvestrelli and K. 100 Ariga, *Phys. Chem. Chem. Phys.*, 2011, **13**, 4862.
  - 13. R. Zanoni, Sci. Adv. Mater., 2011, 3.
  - 14. A. Ng, S. Ciampi, M. James, J. B. Harper and J. J. Gooding, *Langmuir*, 2009, **25**, 13934.
- 15. L. Scheres, M. Giesbers and H. Zuilhof, *Langmuir*, 2010, **26**, 105 4790.
- 16. H. Sano, M. Zhao, D. Kasahara, K. Murase, T. Ichii and H. Sugimura, *J. Colloid Interface Sci.*, 2011, **361**, 259.
- 17. E. R. Johnson and G. A. DiLabio, J. Phys. Chem. C, 2009, 113, 5681.
- 110 18. L. Scheres, A. Arafat and H. Zuilhof, *Langmuir*, 2007, 23, 8343.
  - 19. S. Ciampi, G. Le Saux, J. B. Harper and J. J. Gooding, *Electroanalysis*, 2008, **20**, 1513.
- 20. S. Ciampi, P. K. Eggers, G. Le Saux, M. James, J. B. Harper 115 and J. J. Gooding, *Langmuir*, 2009, **25**, 2530.
- 21. S. Ciampi, T. Böcking, K. A. Kilian, M. James, J. B. Harper and J. J. Gooding, *Langmuir*, 2007, **23**, 9320.
- 22. L. J. Webb and N. S. Lewis, J. Phys. Chem. B, 2003, 107, 5404.
- 120 23. A. Nelson, J. Appl. Crystallogr., 2006, **39**, 273.
  - 24. E. Laviron, J. Electroanal. Chem., 1979, 97, 135.
  - 25. P. Allongue, C. Henry de Villeneuve, S. Morin, R.
  - Boukherroub and D. D. M. Wayner, Electrochim. Acta, 2000, 45, 4591.
- 26. Y. J. Chabal, G. S. Higashi, K. Raghavachari and V. A. 125 Burrows, *J. Vac. Sci. Technol. A*, 1989, **7**, 2104.

Journal Name, [year], [vol], 00-00 | 7

This journal is © The Royal Society of Chemistry [year]

M. Meldal and C. W. Tornøe, Chem. Rev., 2008, 108, 2952. 27.

Y. González-García, J. M. C. Mol, T. Muselle, I. De Graeve, 28 G. Van Assche, G. Scheltjens, B. Van Mele and H. Terryn, Electrochem. Commun., 2011, 13, 169.

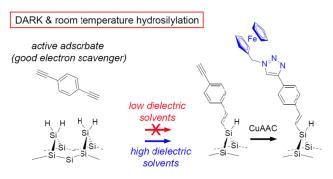
- A. Ulman, An Introduction to Ultrathin Organic Films, 5 29. Academic Press, 1991.
- 30 The attenuation of the silicon signal scales according to the law exp $(-d_{\rm ML}/\lambda_{\rm Si,ML})$  and it can be used to estimate the film thickness after the grafting of DEB molecules:  $d_{\rm MI}/\lambda_{\rm Si MI} (1/\cos \theta) = -\ln(\text{Si } 2p_{\rm MI}/\text{Si } 2p_{\rm clean})$
- 10 where Si 2p<sub>ML</sub> is the integrated area of the Si 2p peak, Si 2p<sub>clean</sub> is the Si 2p peak area of an unmodified and clean Si substrate,  $d_{ML}$  is the thickness of the grafted organic layer,  $\lambda_{Si,ML}$  is the mean free path of Si 2p electrons travelling across the organic film (41.5 Å), and  $\theta$  is the photoelectron take-off angle with respect to the surface normal.
- Semi-empirical calculations with Chem3D. 15 31.
- 32 R. L. Cicero, M. R. Linford and C. E. D. Chidsey, Langmuir 2000. 16. 5688.
  - 33 See the ESI paragraph for a detailed discussion of the model.
- 34 M. Kondo, T. E. Mates, D. A. Fischer, F. Wudl and E. J.
- Kramer, *Langmuir*, 2010, **26**, 17000.
  A. A. Isse, C. Y. Lin, M. L. Coote and A. Gennaro, *J. Phys.* Chem. B, 2010, 115, 678.
- 36. E. J. Hart, S. Gordon and J. K. Thomas, J. Phys. Chem., 1964, 68. 1271.
- 25 37. I. P. Bell, M. A. J. Rodgers and H. D. Burrows, J. Chem. Soc., Faraday Trans. 1, 1977, 73, 315.
- 38. K. D. Jordan and P. D. Burrow, Acc. Chem. Res., 1978, 11, 341
- 39. C. Xia, J. Peon and B. Kohler, J. Chem. Phys., 2002, 117, 30 8855.
- 40. I. A. Shkrob and M. C. Sauer, J. Phys. Chem. A, 2002, 106, 9120
- 41. R. S. Ruoff, K. M. Kadish, P. Boulas and E. C. M. Chen, J. Phys. Chem., 1995, 99, 8843.
- J. Mortensen and J. Heinze, Angew. Chem. Int. Ed., 1984, 23, 35 42. 84.
- J. W. Caldwell and P. A. Kollman, J. Am Chem. Soc., 1995, 43. 117, 4177.
- M. Chauhan, C. Chuit, R. J. P. Corriu and C. Reyé, 44 40 Tetrahedron Lett., 1996, 37, 845.
- C. A. Reed, Acc. Chem. Res., 2009, 43, 121. 45.
- 46. M. F. Ibad, P. Langer, A. Schulz and A. Villinger, Journal of the American Chemical Society, 2011, 133, 21016.
- 47 T. Nishinaga, Y. Izukawa and K. Komatsu, Tetrahedron, 45 2001, 57, 3645.
- M. Kira, T. Hino and H. Sakurai, Journal of the American 48 Chemical Society, 1992, 114, 6697.
- C. Douvris, E. S. Stoyanov, F. S. Tham and C. A. Reed, Chem. 49 Commun., 2007, 0, 1145.
- 50 50 G. A. Olah, G. Rasul and G. K. S. Prakash, J. Am Chem. Soc., 1999, 121, 9615.
- 51. Previous works have suggested a radical initiation, mediated by traces of oxygen, for the dark hydrosilylation of activated 1-alkynes at room temperature (see Liu, Y.; Yamazaki, S.; Yamabe, S.; Nakato, Y. J. 55 Mater. Chem. 2005, 15, 4906-4913).
- A. B. Zaborovskiy, D. S. Lutsyk, R. E. Prystansky, V. I. 52. Kopylets, V. I. Timokhin and C. Chatgilialoglu, J. Organomet. Chem., 2004, 689, 2912.
- C. Chatgilialoglu, K. U. Ingold and J. C. Scaiano, J. Am. 53 60 Chem. Soc., 1983, 105, 3292.
- C. Chatgilialoglu, K. U. Ingold and J. C. Scaiano, J. Am. 54 Chem. Soc., 1982, 104, 5123.
- Cl 2p and 2s peaks are at ca. 200 and ca. 270 eV, binding 55. energy, see Webb, L. J.; Nemanick, E. J.; Biteen, J. S.; Knapp, D. W.;
- 65 Michalak, D. J.; Traub, M. C.; Chan, A. S. Y.; Brunschwig, B. S.; Lewis, N. S. J. Phys. Chem. B 2005, 109, 3930-3937. M. Woods, S. Carlsson, Q. Hong, S. N. Patole, L. H. Lie, A. 56.
- Houlton and B. R. Horrocks, J. Phys. Chem. B, 2005, 109, 24035.
- 57. R. D. Mussell and D. G. Nocera, J. Phys. Chem., 1991, 95, 70 6919.
- J. M. Lauerhaas, G. M. Credo, J. L. Heinrich and M. J. Sailor, 58. J. Am Chem. Soc., 1992, 114, 1911.

- W. Jun Jin, G. Li Shen and R. Qin Yu, Spectrochimica Acta 59. Part A: Molecular and Biomolecular Spectroscopy, 1998, 54, 1407.
- 75 60 L. A. Huck and J. M. Buriak, J. Am. Chem. Soc., 2011, 134, 489
  - S. Fellah, R. B. Wehrspohn, N. Gabouze, F. Ozanam and J. N. 61. Chazalviel, J. Luminescence, 1999, 80, 109.
- 62 S. Fellah, F. Ozanam, N. Gabouze and J. N. Chazalviel, 80 physica status solidi (a), 2000, 182, 367.
  - 63. As the Si wafer is in contact with a non-conductive solution and it is therefore difficult to estimate the semiconductor band-bending.
  - S. Ciampi, T. Böcking, K. A. Kilian, J. B. Harper and J. J. 64. Gooding, Langmuir, 2008, 24, 5888.
- B. Fabre, Acc. Chem. Res., 2010, 43, 1509. 85 65.
  - G. K. Rowe and S. E. Creager, Langmuir, 1991, 7, 2307. 66. 67. P. K. Eggers, N. Darwish, M. N. Paddon-Row and J. J.
  - Gooding, J. Am. Chem. Soc., 2012, 134, 7539.
- K. M. Roth, A. A. Yasseri, Z. Liu, R. B. Dabke, V. 68. 90 Malinovskii, K.-H. Schweikart, L. Yu, H. Tiznado, F. Zaera, J. S.
- Lindsey, W. G. Kuhr and D. F. Bocian, J. Am. Chem. Soc., 2003, 125, 505. C. M. Woodbridge, D. L. Pugmire, R. C. Johnson, N. M. Boag 69
- and M. A. Langell, J. Phys. Chem. B, 2000, 104, 3085.
- 95 70. Sum of photoemissions from nitrogen- and oxygen-bonded carbons. A discussion on the origin of the oxygen-bound carbons for the reactions of acetylenes and hydrogenated silicon surfaces is found in ref. 34.
- 71. In aqueous environments the decrease in  $\Gamma$  values was less 100 than 8 % after 100 CV cycles (Figure 5a).
  - E. Laviron, J. Electroanal. Chem., 1979, 105, 35. 72.
- Both Cdl and Cads showed a frequency-dependent capacitive 73. behavior and were therefore treated as constant-phase elements (CPEs), a mathematical formalism used to model an imperfect capacitor in an
- <sup>105</sup> electrical circuit. For a CPE the impedance is equal to 1/Q (j $\omega$ )<sup> $-\phi$ </sup>, in which  $\omega$  is the angular frequency, Q is a parameter with the units of V<sup>-</sup>  $^{1}$  cm<sup>-2</sup> s, and  $\varphi$  is an exponential term with values between 0 and 1. CPE defines inhomogeneity in the electrochemical system.
- S. Song, R. A. Clark, E. F. Bowden and M. J. Tarlov, J. Phys. 74. 110 Chem., 1993, 97, 6564.
  - S. E. Creager and T. T. Wooster, Anal. Chem., 1998, 70, 4257. 75 76. J. Liu, Y. Jin, A. Wu, Z. Li and S. Dong, Electroanalysis, 2004, 16, 1931.
- A. D. Abhayawardhana and T. C. Sutherland, J. Phys. Chem. 77. 115 *C*, 2009, **113**, 4915.
- 78. S. Ciampi, M. James, N. Darwish, E. Luais, B. Guan, J. B. Harper and J. J. Gooding, Phys. Chem. Chem. Phys., 2011, 13, 15624.
- It is important to note that attempts to compare rates constants 79 for the electron-transfer of chemically distinct redox constructs is not 120 trivial and has to take into account several factors. For example, variations in electrode kinetics may be associated with i) the length and
- nature of the electron-transfer bridge and with the properties/concentration of the any diluent molecule in the SAM (see P. K. Eggers, D. B. Hibbert, M. N. Paddon-Row and J. J. Gooding, J. Phys.
- 125 Chem. C, 2009, 113, 8964-8971), and ii) with either space-charge effects at the monolayer/solvent interface or changes in adsorption geometry induced by SAM dilution/concentration (or both, see K. M. Roth, A. A. Yasseri, Z. Liu, R. B. Dabke, V. Malinovskii, K.-H. Schweikart, L. Yu, H. Tiznado, F. Zaera, J. S. Lindsey, W. G. Kuhr and D. F. Bocian, J. Am. 130 Chem. Soc., 2003, 125, 505-517).
- Curve fitting results in an interfacial capacity, C<sub>dl</sub> of ca. 3.8 µF 80. cm<sup>-2</sup> ( $\varphi = 0.99$ ). The value of Helmholtz capacitance for both hydrogenterminated and monolayer-modified silicon electrodes is generally found to be lower than for metal electrodes (Faber, E. J.; Sparreboom, W.;
- 135 Groeneveld, W.; de Smet, L. C. P. M.; Bomer, J.; Olthuis, W.; Zuilhof, H.; Sudhölter, E. J. R.; Bergveld, P.; van den Berg, A. pH Sensitivity of Si-C Linked Organic Monolayers on Crystalline Silicon Surfaces. ChemPhysChem 2007, 8, 101-112).
- 81. R. T. W. Popoff, A. A. Zavareh, K. L. Kavanagh and H.-Z. 140 Yu, J. Phys. Chem. C, 2012, 116, 17040.

8 | Journal Name, [year], [vol], 00-00

# The Rapid Formation of Functional Monolayers on Silicon Under Mild Conditions

Simone Ciampi, Erwann Luais, Michael James, Moinul H. Choudhury, Nadim Darwish and J. Justin Gooding



s Rapid grafting of aromatic-conjugated acetylenes on nonoxidized Si(100) electrodes. Importance of the interplay between solvent dielectric constant and adsorbate electronscavenging ability.