ChemComm

Accepted Manuscript



This is an *Accepted Manuscript*, which has been through the Royal Society of Chemistry peer review process and has been accepted for publication.

Accepted Manuscripts are published online shortly after acceptance, before technical editing, formatting and proof reading. Using this free service, authors can make their results available to the community, in citable form, before we publish the edited article. We will replace this Accepted Manuscript with the edited and formatted Advance Article as soon as it is available.

You can find more information about *Accepted Manuscripts* in the **Information for Authors**.

Please note that technical editing may introduce minor changes to the text and/or graphics, which may alter content. The journal's standard <u>Terms & Conditions</u> and the <u>Ethical guidelines</u> still apply. In no event shall the Royal Society of Chemistry be held responsible for any errors or omissions in this *Accepted Manuscript* or any consequences arising from the use of any information it contains.



www.rsc.org/chemcomm

ChemComm

Journal Name

COMMUNICATION

RSCPublishing

Rhodium-Catalysed Direct C-H Allylation of *N***-**Sulfonyl Ketimines with Allyl Carbonates

Directing Group

Shu-Tao Mei, Nan-Jin Wang, Qin Ouyang* and Ye Wei*

Received ooth January 2012 Accepted ooth January 2012

Cite this: DOI: 10.1039/x0xx00000x

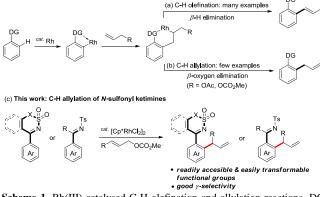
DOI: 10.1039/x0xx00000x

www.rsc.org/

rhodium-catalysed direct C-H allylation of readily Α accessible N-sulfonyl ketimines with various allyl carbonates has successfully been achieved. The computational studies indicated that olefin insertion and β -oxygen elimination steps were involved in the catalytic cycle.

Transition metal-mediated C-H functionalization is a fascinating synthetic strategy for the construction of new chemical bonds from the atom- and step-economic point of view. The past few years have witnessed considerable progress in the conversions of the ubiquitous C-H bonds into synthetically more valuable C-X bonds, such as C-C, C-N, and C-O bonds.¹ Among these transformations, the direct C-H allylation of arenes towards allylarene synthesis is of particular importance because of the prevalence of the allylarene moiety in various natural products and medicinally important molecules² as well as the versatile synthetic utilities of the allyl group in organic synthesis.³ It is known that some electron-rich arenes, such as phenol and mesitylene, could be allylated through Lewis acid promoted-Friedel-Crafts-type reactions.⁴ Besides, few activated arenes and directing-group containing arenes could be transformed into the allylarenes based on Pd,⁵ Cu,⁶ Ru,⁷ Re,⁸ Ni,⁹ Fe¹⁰ and Co¹¹ catalysts. Despite these achievements, the direct aryl C-H allylation remains largely underdeveloped with regard to substrate scope, selectivity, and reaction efficiency.

Rhodium(III) complexes, [Cp^{*}RhCl₂]₂ in particular, have been widely used in the C-H functionalization due to its good functional group compatibility and high catalytic efficiency, such as C-H olefination (Scheme 1a).^{1u,v,y} In the context of aryl C-H allylation, Ma¹² and Cramer¹³ independently realized the Rh(III)-catalysed allylation reactions with allenes¹⁴ as the allyl source. Nevertheless, the allenes are generally difficult to prepare and unstable, thus limiting the allene scope. Recently, Bergman and Ellman demonstrated that $[Cp^*RhCl_2]_2$ can catalyse the allylation of Omethyl oxime with easily accessible allyl acetate.15 However, only one example was given in their work. Subsequently, this synthetic strategy was expanded to the amide and pyridine substrates (Scheme 1b).^{16,17} Very recently, we developed an efficient method for the synthesis of *ortho*-olefinated cyclic *N*-sulfonyl ketimines through Rh-catalysed C-H activation.^{18,19} Inspired by this work and the above-mentioned C-H allylation, we wonder that whether N-sulfonyl



Scheme 1. Rh(III)-catalysed C-H olefination and allylation reactions. DG =

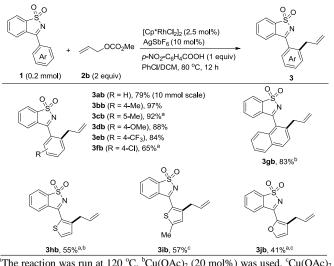
ketimines, useful synthons in organic synthesis²⁰ and widely existing units in biologically active molecules,²¹ could be easily allylated with suitable allyl electrophiles. We can envision that the introduction of an allyl group into the ortho position of the ketimines would provide a platform to prepare structurally complex and diverse molecules through manipulation of the imine and allyl groups. Herein, we disclose a straightforward approach for the C-H allylation of N-sulfonyl ketimines with readily accessible allyl carbonates in the presence of a rhodium catalyst (Scheme 1c). This protocol allows the allylation reactions to proceed efficiently with broad substrate scope and good y-selectivity. The obtaining allylarenes were easily converted into several interesting compounds. The computational studies indicated that olefin insertion and β oxygen elimination steps were involved in the catalytic cycle.

We commenced our study by choosing N-sulfonyl ketimine 1a, a readily accessible derivative of saccharin, and allyl acetate 2a as model substrates to optimize the reaction conditions (see Table S1 in the Supplementary Information for detailed results). Although the reaction took place in the presence of [Cp^{*}RhCl₂]₂ (2.5 mol%) and AgSbF₆ (10 mol%) at 120 °C in dioxane, only 41% yield was obtained (entry 1, Table S1). The investigation of various additives showed that the addition of 1 equiv of 4-nitrobenzoic acid improved the yield to 62% (entry 8, Table S1).²² After a further screening of the solvents and the allyl electrophiles with different leaving groups,

Journal Name

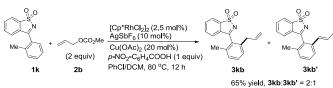
we found that the C-H allylation reaction occurred smoonthly using allyl carbonate **2b** as the allyl source in the presence of $[Cp^*RhCl_2]_2$ (2.5 mol%), AgSbF₆ (10 mol%) and 4-nitrobenzoic acid (1 equiv) at 80 °C in PhCl/DCM within 12 h (entry 17, Table S1).

 Table 1. Substrate scope of cyclic N-sulfonyl ketimines.



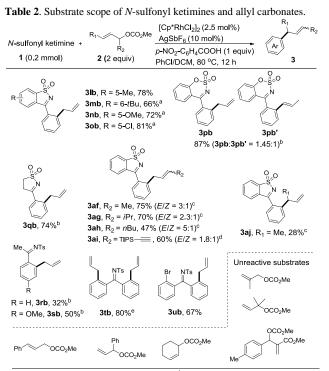
^aThe reaction was run at 120 °C. ^bCu(OAc)₂ (20 mol%) was used. ^cCu(OAc)₂ (50 mol%) and AgSbF₆ (40 mol%) were used.

With the optimal reaction conditions in hand, we next explored the substrate scope with respect to cyclic N-sulfonyl ketimines (Table 1). The substrates bearing p-methyl, p-methoxy, p-trifluoromethyl, and p-chloro groups afforded the corresponding products in moderate to excellent yields (3bb, 3db-3fb). For the substrate bearing a methyl substituent at the *meta*-position of the ketimine aryl ring, the C-C bond formation took place exclusively at the less-hindered site (3cb). In the case of a naphthyl-substituted ketimine, only 16% yield was obtained under the standard reaction conditions. In order to improve the yield of 3gb, we invesigated the effect of additive under the standard conditions. Fortunately, we found that the introduction of 20 mol% of $Cu(OAc)_2$ significantly promoted the reaction, delivering **3gb** in 83% yield.¹⁵ Moreover, heterocyclic compounds, thiophenes and furan, also underwent the direct allylation to give synthetically useful yields with the Cu(OAc)₂ as a promoter (3hb-3jb). It is noteworthy that a reaction between a ortho-methyl substituted ketimine 1k and 2b gave a 2:1 ratio of two isomers derived from a migration of C=C double bond (Scheme 2).



Scheme 2. Reaction between *N*-sulfonyl ketimine 1k and 2b.

In order to demonstrate the broad substrate scope of this method, more *N*-sulfonyl ketimines and allyl carbonates were investigated (Table 2). Ketimines bearing methyl, *tert*-butyl, methoxy, and chloro substituents underwent allylation smoothly to give the desired products in good yields (**3lb-3ob**). Besides ketimines derived from saccharins, cyclic ketimines **1p** and **1q** were also suitable substrates in the C-H allylation reactions, yet requiring 50 mol% of Cu(OAc)₂ as an additive (**3pb** and **3qb**). Ketimine **1p** coupled with **2b** to

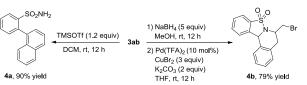


^aThe reaction was run at 120 °C. ^bCu(OAc)₂ (50 mol%) was used. ^c[Cp*RhCl₂]₂ (5 mol%), Cu(OAc)₂ (20 mol%), and AgSbF₆ (20 mol%) were used. ^dCu(OAc)₂ (20 mol%) was used. ^eCu(OAc)₂ (20 mol%) and **2** (6 equiv) were used. TIPS = triisopropylsilyl

produce a mixture containing the allylation and olefination products with a ratio of 1.45:1. Among the allyl electrophilic partners, the branched allyl carbonates with substituents at the 2-position, such as Me, iPr, nBu, and alkynyl, showed moderate to good reactivities with up to 5:1 ratio of *E*/*Z* diasteroisomer (**3af-3ai**). These allylation reactions all required the use of Cu(OAc)2 with enhanced amounts of $[Cp^*RhCl_2]_2$ and AgSbF₆. More importantly, allyl carbonate with γ methyl substituent also reacted with 2b albeit with only 29% yield (3aj), indicative of the sensitivity of this transformation to steric hindrance. Unfortunately, methyl (2-methylallyl) carbonate, methyl (2-methylbut-3-en-2-yl) carbonate, cinnamyl methyl carbonate, (1-phenylallyl)carbonate, cyclohex-2-en-1-yl methvl methyl carbonate and allyl carbonate derived from Morita-Baylis-Hillman adduct were unreactive. This direct allylation method is also applicable to acvclic N-sulfonvl ketimines. Imines derived from acetophenone and *p*-methoxyacetophenone underwent allylation reactions to give the desired products in synthetically useful yields (**3rb** and **3sb**). In the case of an imine derived from benzophenone, the reaction exclusively gave a di-allylation product even though using an equimolar amount of allyl carbonate (3tb). The introduction of a bromo as a blocking group into the ortho position afforded a 65% yield of **3ub**. The tolerance of the bromo substituent provides an opportunity for further functional group manipulations via classic metal-catalysed cross-coupling reactions.

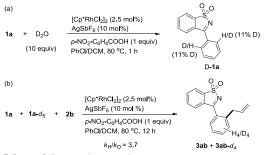
The usefulness of the allyl functional groups was demonstrated by access to interesting molecules (Scheme 3). **3ab** was efficiently transformed into sulfonamide **4a** with TMSOTf as a Lewis acid at room temperature, which would have proceeded through an intramolecular Alder-ene reaction²³ followed by an elimination reaction. In addition, sultam **4b** was prepared through C=N bond reduction and Pd-catalysed intramolecular aminobromination reaction.²⁴





Scheme 3. Synthetic utilities of the allylated N-sulfonyl ketimines.

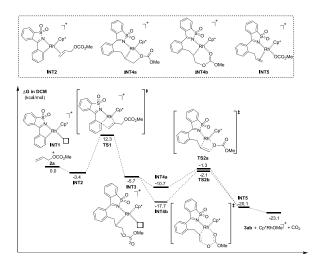
To provide insight into the possible mechanism, we conducted H/D exchange experiment and competition reactions (Scheme 4). The result of H/D exchange experiment between **1a** and 10 equiv of deuterium oxide showed that 11% D was introduced into the two *ortho* positions of the ketimine aryl ring (Scheme 4a). An intermolecular competition reaction between **1a** and **1a**- d_5 was performed, giving a primary kinetic isotope effect of 3.7 (Scheme 4b). These results suggested that the reaction involved a Rh-mediated reversible C-H activation process, which was consistent with our previous observation in the Rh-catalysed aryl C-H olefination.¹⁸ Furthermore, an intermolecular competition reaction of **1d** and **1e** with **2b** was also carried out. GC analysis of the resulting mixture revealed that **3db** was the major product, indicating that the more electron-rich ketimine is significantly kinetically favored.



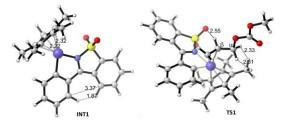
Scheme 4. Deuteration experiments.

Subsequently, we sought to use density functional theory (DFT) calculations to gain more understanding of the reaction mechanism (Scheme 5). A coordinatively unsaturated cationic species (INT1) was postulated to be formed by the reaction of **1a** and [Cp*RhCl₂]₂ through C-H cleavage.²⁵ In the optimized structure of INT1 (Scheme 6), the isothiazole ring and the phenyl ring are in the same plane with the Rh atom. It indicates that the introduction of a methyl group into the ortho position of the phenyl ring should disturb this plane structure. The formation of two isomers in the reaction of 1k and 2b may result from the steric effect, and possibly involve a different mechanism.²⁶ A similar result of the reaction between 1p and 2b producing two isomers (3pb and 3pb') was also due to the same reason that the steric hindrance disturbed the plane structure as shown in Scheme S6 (see the Supplementary Information for detailed results). With the allyl carbonate 2b as a substrate, INT1 formed a four-coordinate Rh(III) complex (INT2) which should undergo olefin insertion through TS1 to furnish a coordinatively unsaturated Rh(III) intermediate (INT3). The energy barrier for the olefin insertion was 15.7 kcal/mol. In the TS1 as shown in Scheme 6, the space around β -C of **2b** is limited by the isothiazole ring and Cp^{*}, showing short distance between β -H and SO₂, and between α -H and Cp*. This may explain why the methyl (2-methylallyl) carbonate was unreactive under the same reaction conditions. Two different coordinative models from INT3 were proposed, coordination of the oxygen atoms (¹O and ²O) of methyl carbonate with Rh to form INT4a and INT4b, respectively. The transition states (TS2a and **TS2b**) of β -oxygen elimination from **INT4a** and **INT4b** were identified with four and six membered ring, respectively. Although

the energy of transition state **TS2a** (-1.3 kcal/mol) was similar with **TS2b** (-2.1 kcal/mol), the **INT4b** showed much lower energy (-17.7 kcal/mol) than **INT4a** (-10.7 kcal/mol), which indicated that the pathway involving the coordination of C=O with Rh was favored. The forming four-coordinate Rh(III) complex (**INT5**) *via* the β -oxygen elimination²⁷ readily underwent decarboxylation²⁸ to produce the allylarene **3ab** and [Cp*Rh(III)OMe]⁺. The latter may react with **1a** to generate **INT1** to fulfill the catalytic cycle. It is note that we have tried to understand the possible role of the 4-nitrobenzoic acid and Cu(OAc)₂ using DFT, unfortunately, we failed to identify any reasonable TS in this mechanism. Hence, the exact role of these two additives remains unclear at this moment.



Scheme 5. Energy profile of olefin insertion and allylarene formation with relative Gibbs free energies [kcal/mol].



Scheme 6. Optimized structure of intermediates **INT1** and **TS1**. The bond distances of the optimized structures are in angstroms.

In conclusion, we have developed a straightforward route to the synthesis of allylated *N*-sulfonyl ketimines *via* Rh-catalysed C-H functionalization. This reaction utilized the *N*-sulfonyl ketimine as a directing group and showed good γ -selectivity. The realization of such approach enriches the methods for the preparation of the allylarenes.²⁹ The computation studies indicated that the allylarene formation involved the olefin insertion and the β -oxygen elimination. These results could direct us to explore more synthetic methods regarding the synthesis of useful compounds. Our ongoing work is devoted to expanding the direct C-H allylation to a broad spectrum of substrates.

Acknowledgement

Financial support from the NSFC (No. 21302220 and 21202201), and Third Military Medical University is greatly appreciated.

Notes and references

College of Pharmacy, Third Military Medical University, Chongqing 400038, China, weiye712@hotmail.com, ouyangq@gmail.com

- 1. For recent reviews, see: (a) L.-C. Campeau, D. R. Stuart and K. Fagnou, Aldrichimica Acta, 2007, 40, 35; (b) I. V. Seregin and V. Gevorgyan, Chem. Soc. Rev., 2007, 36, 1173; (c) C.-J. Li, Acc. Chem. Res., 2009, 42, 335; (d) L. Ackermann, R. Vicente and A. R. Kapdi, Angew. Chem., Int. Ed., 2009, 48, 9792; (e) P. Thansandote and M. Lautens, Chem.-Eur. J., 2009, 15, 5874; (f) O. Daugulis, Top. Curr. Chem., 2010, 292, 57; (g) D. A. Colby, R. G. Bergman and J. A. Ellman, Chem. Rev., 2010, 110, 624; (h) T. W. Lyons and M. S. Sanford, Chem. Rev., 2010, 110, 1147; (i) R. Jazzar, J. Hitce, A. Renaudat, J. Sofack-Kreutzer and O. Baudoin, Chem.-Eur. J., 2010, 16, 2654; (j) T. Satoh and M. Miura, Chem.-Eur. J., 2010, 16, 11212; (k) C. L. Sun, B.-J. Li and Z.-J. Shi, Chem. Rev., 2011, 111, 1293; (1) L. McMurray, F. O'Hara and M. J. Gaunt, Chem. Soc. Rev., 2011, 40, 1885; (m) T. Newhouse and P. S. Baran, Angew. Chem., Int. Ed., 2011, 50, 3362; (n) C. Liu, H. Zhang, W. Shi and A. Lei, Chem. Rev., 2011, 111, 1780; (o) J. Wencel-Delord, T. Dröge, F. Liu and F. Glorius, Chem. Soc. Rev., 2011, 40, 4740; (p) S. H. Cho, J. Y. Kim, J. Kwak and S. Chang, Chem. Soc. Rev., 2011, 40, 5068; (q) C. S. Yeung and V. M. Dong, Chem. Rev., 2011, 111, 1215; (r) K. M. Engle, T. S. Mei, M. Wasa and J.-Q. Yu, Acc. Chem. Res., 2012, 45, 788; (s) M. C. White, Science, 2012, 335, 807; (t) J. Yamaguchi, A. D. Yamaguchi and K. Itami, Angew. Chem., Int. Ed., 2012, 51, 8960; (u) G. Song, F. Wang and X. Li, Chem. Soc. Rev., 2012, 41, 3651; (v) F. W. Patureau, J. Wencel-Delord and F. Glorius, Aldrichimica Acta, 2012, 45, 31; (w) P. B. Arockiam, C. Bruneau and P. H. Dixneuf, Chem. Rev., 2012, 112, 5879; (x) K. Gao and N. Yoshikai, Acc. Chem. Res., 2014, 47, 1208; (y) N. Kuhl, N. Schröder and F. Glorius, Adv. Synth. Catal., 2014, 356, 1443.
- 2 (a) A. Murakami, G. Gao, M. Omura, M. Yano, C. Ito, H. Furukawa, D. Takahashi, K. Koshimizu and H. Ohigashi, *Bioorg. Med. Chem. Lett.*, 2000, **10**, 59; (b) F. D. Bello, L. Mattioli, F. Ghelfi, M. Giannella, A. Piergentili, W. Quaglia, C. Cardinaletti, M. Perfumi, R. J. Thomas, U. Zanelli, C. Marchioro, M. D. Cin and M. Pigini, *J. Med. Chem.*, 2010, **53**, 7825.
- 3 (a) A. R. Katritzky, O. Meth-Cohn and C. W. Rees, *Comprehensive Organic Functional Group Transformations*, Elsevier Science Inc., New York, 1995; (b) E. N. Jacobsen, A. Pfaltz and H. Yamamoto, *Comprehensive Asymmetric Catalysis*, Springer, Berlin, 199.
- 4 (a) M. Kodomari, S. Nawa and T. Miyoshi, J. Chem. Soc., Chem. Commun., 1995, 1895; (b) M. Bandini, E. Emer, S. Tommasi and A. Umani-Ronchi, Eur. J. Org. Chem., 2006, 3527; (c) R. Hayashi and G. R. Cook, Org. Lett., 2007, 9, 1311; (d) T. B. Poulsen and K. A. Jørgensen, Chem. Rev., 2008, 108, 2903; (e) M. Niggemann and M. J. Meel, Angew. Chem., Int. Ed., 2010, 49, 3684.
- 5 (a) S. Fan, F. Chen and X. Zhang, Angew. Chem., Int. Ed., 2011, 50, 5918; (b) Y.-B. Yu, S. Fan and X. Zhang, Chem.-Eur. J., 2012, 18, 14643; (c) G.-W. Wang, A.-X. Zhou, S.-X. Li and S.-D. Yang, Org. Lett., 2014, 16, 3118.
- 6 (a) T. Yao, K. Hirano, T. Satoh and M. Miura, *Angew. Chem., Int. Ed.*, 2011, **50**, 2990; (b) Y. Makida, H. Ohmiya and M. Sawamura, *Angew. Chem., Int. Ed.*, 2012, **51**, 4122.
- 7 S. Qi, Y. Tanaka and Y. Inoue, Organometallics, 2006, 25, 4773.
- 8 Y. Kuninobu, K. Ohta and K. Takai, Chem. Commun., 2011, 47, 10791.
- 9 X. Cong, Y. Li, Y. Wei and X. Zeng, Org. Lett., 2014, 16, 3926.
- 10 S. Asako, L. IIiles and E. Nakamura, J. Am. Chem. Soc., 2013, 135, 17755.
- 11 D.-G. Yu, T. Gensch, F. de Azambuja, S. Váquez-Cáspedes and F. Glorius, J. Am. Chem. Soc., 2014, 136, 17722.
- 12 R. Zeng, C. Fu and S. Ma, J. Am. Chem. Soc., 2012, 134, 9597.
- 13 B. Ye and N. Cramer, J. Am. Chem. Soc., 2013, 135, 636.
- 14 Ir-catalysed olefinic C-H allylation using allene as the allyl source, see:

Y. J. Zhang, E. Skucas and M. J. Krische, Org. Lett., 2009, 11, 4248.

- 15 A. S. Tsai, M. Brasse, R. G. Bergman and J. A. Ellman, *Org. Lett.*, 2011, **13**, 540.
- 16 (a) H. Wang, N. Schröder and F. Glorius, Angew. Chem., Int. Ed., 2013, **52**, 5386; (b) A. Cajaraville, S. López, J. A. Varela and C. Saá, Org. Lett., 2013, **15**, 4576; (c) C. Feng, D. Feng and T.-P. Loh, Org. Lett., 2013, **15**, 3670; (d) T.-J. Gong, W.-M. Cheng, W. Su, B. Xiao and Y. Fu, Tetrahedron Lett., 2014, **55**, 1859.
- Other types of C-H allylation reactions, see: (a) Z.Qi and X. Li, Angew. Chem., Int. Ed., 2013, 52, 8995; (b) Y. Zhang, Q. Wu and S. Cui, Chem. Sci., 2014, 5, 297; (c) S. S. Zhang, J.-Q. Wu, Y.-X. Lao, X.-G. Liu, Y. Liu, W.-L. Lv, D.-H. Tan, Y.-F. Zeng and H. Wang, Org. Lett., 2014, 16, 6412.
- 18 N.-J. Wang, S.-T. Mei, L. Shuai, Y. Yuan and Y. Wei, Org. Lett., 2014, 16, 3040.
- C-H Functionalization of N-sulfonyl imines, see: (a) P. Zhao, F.
 Wang, X. Han and X. Li, Org. Lett., 2012, 14, 5506; (b) T.
 Nishimura, Y. Ebe and T. Hayashi, J. Am. Chem. Soc., 2013, 135, 2092; (c) L. Dong, C.-H. Qu, J.-R. Huang, W. Zhang, Q.-R. Zhang and J.-G. Deng, Chem.-Eur. J., 2013, 19, 16537; (d) T. Zhang, L. Wu and X. Li, Org. Lett., 2013, 15, 6294; (e) Q.-R. Zhang, J.-R. Huang, W. Zhang and L. Dong, Org. Lett., 2014, 16, 1684.
- 20 (a) S. M. Weinreb, *Top. Curr. Chem.*, 1997, **190**, 131; (b) G. Yang and W. Zhang, *Angew. Chem.*, *Int. Ed.*, 2013, **52**, 7540; (c) X. Feng, Z. Zhou, C. Ma, X. Yin, R. Li, L. Dong and Y.-C. Chen, *Angew. Chem.*, *Int. Ed.*, 2013, **52**, 14173.
- 21 (a) F. Clerici, M. L. Gelmi, K. Yokoyama, D. Pocar, W. C. V. Voorhis, F. S. Buckner and M. H. Gelb, *Bioorg. Med. Chem. Lett.*, 2002, 12, 2217; (b) M. S. A. Elsayed, M. E. El-Araby, R. A. T. Serya, A. H. El-Khatib, M. W. Linscheid and K. A. M. Abouzid, *Eur. J. Med. Chem.*, 2013, 61, 122.
- 22 The exact role of the 4-nitrobenzoic acid remains unclear, however, it has been known that acidic conditions might be beneficial to the C–H cleavage, see: (a) B.-J. Li, S.-L. Tian, Z. Fang and Z.-J. Shi, *Angew. Chem., Int. Ed.*, 2008, **47**, 1115; (b) B. Zhou, J. Du, Y. Yang, H. Feng and Y. Li, *Org. Lett.*, 2013, **15**, 6302 and ref. 18.
- 23 K. Mikami and M. Shimizu, Chem. Rev., 1992, 92, 1021.
- 24 M. R. Manzoni, T. P. Zabawa, D. Kasi and S. R. Chemler, Organometallics, 2001, 23, 5618.
- 25 (a) L. Li, W. W. Brennessel and W. D. Jones, *Organometallics*, 2009,
 28, 3492; (b) Y. Li, X.-S. Zhang, H. Li, W.-H. Wang, K. Chen, B.-J. Li and Z.-J. Shi, *Chem. Sci.*, 2012, 3, 1634.
- 26 Other reaction mechanisms were also discussed, see the Supplementary Information for detailed results.
- 27 Examples of the β-oxygen elimination, see: (a) Q. Zhang and X. Lu, J. *Am. Chem. Soc.*, 2000, **122**, 7604; (b) H. Ohmiya, Y. Makida, T. Tanaka and M. Sawamura, J. Am. Chem. Soc., 2008, **130**, 17276; (c) T. Matsuda, S. Shiose and Y. Suda, *Adv. Synth. Catal.*, 2011, **353**, 1923.
- 28 A. Dibenedetto, M. Aresta, P. Giannoccaro, C. Pastore, I. Pápai and G. Schubert, *Eur. J. Inorg. Chem.*, 2006, 908.
- (a) A. M. M. Castro, *Chem. Rev.*, 2004, **104**, 2939; (b) Y. Kiyotsuka,
 H. P. Acharya, Y. Katayama, T. Hyodo and Y. Kobayashi, *Org. Lett.*,
 2008, **10**, 1719; (c) T. Nishikata and B. H. Lipshutz, *J. Am. Chem. Soc.*, 2009, **131**, 12103; (d) H. Ohmiya, Y. Makida, D. Li, M. Tanabe and M. Sawamura, *J. Am. Chem. Soc.*, 2010, **132**, 879.

Journal Name