

ChemComm

A robust and modular synthesis of ynamides

Journal:	ChemComm	
Manuscript ID:	CC-COM-10-2014-007876.R2	
Article Type:	Article Type: Communication	
Date Submitted by the Author:	26-Oct-2014	
Complete List of Authors:	ansfield, Steven; University of Oxford, Chemistry Research Laboratory ampbell, Craig; University of Oxford, Chemistry Research Laboratory ones, Michael; University of Oxford, Chemistry Research Laboratory nderson, Edward; University of Oxford, Chemistry Research Laboratory	

SCHOLARONE™ Manuscripts Page 1 of 4 ChemComm

Chemical Communications

RSCPublishing

COMMUNICATION

A robust and modular synthesis of ynamides

Cite this: DOI: 10.1039/x0xx00000x

Steven J. Mansfield, ^a Craig D. Campbell, ^a Michael W. Jones, ^a and Edward A. Anderson*^s

Received ooth January 2012, Accepted ooth January 2012

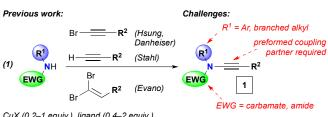
DOI: 10.1039/x0xx00000x

www.rsc.org/

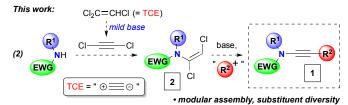
A flexible, modular ynamide synthesis is reported that uses trichloroethene as an inexpensive two carbon synthon. A wide range of amides and electrophiles can be converted to the corresponding ynamides, importantly including acyclic carbamates, hindered amides, and aryl amides. This method thus overcomes many of the limitations of other approaches to this useful functionality.

Ynamides (1, Scheme 1) are versatile functionalities that are finding use in an increasing array of transformations. 1,2 Their popularity can be attributed to the high regioselectivity of reactions of the polarized and nucleophilic alkyne, and also to the advent of several methods for their synthesis over the last decade. At the forefront of these are copper-catalyzed couplings amides with alkynes³ or their derivatives,⁴ dibromoalkenes (Scheme 1, Eq. 1).5 Despite these important advances, limitations remain for the preparation of certain ynamide derivatives. For instance, whilst oxazolidinones are excellent substrates for copper-catalyzed ynamide synthesis, acyclic carbamates and amides typically are not. Furthermore, these reactions are usually ineffective for poorly nucleophilic amides, including those with branched substituents adjacent to the nitrogen centre, and aniline derivatives. Here we report a solution to these problems, in the form of a modular and flexible ynamide synthesis that proceeds in short reaction times and displays extensive substituent diversity, and thus opens up new possibilities for the wider use of ynamides in organic synthesis.

We hypothesized that dichloroacetylene, generated from inexpensive trichloroethene (TCE) under mildly basic reaction conditions, could serve as an excellent two carbon synthon for ynamide synthesis (Eq. 2, Scheme 1).^{7,8} Addition of an amide to dichloroacetylene would lead to a dichloroenamide 2, a direct precursor to an ynamide *via* elimination. This route



CuX (0.2–1 equiv.), ligand (0.4–2 equiv.) 1-2 equiv. inorganic base (e.g. K_3PO_4 , KHMDS), rt/heat, >24 h



Scheme 1. Copper-catalyzed ynamide formations, and the planned modular approach to ynamides 1 via dichloroenamides 2.

would benefit from a late-stage diversifying introduction of the alkyne substituent (R^2) in the course of ynamide synthesis, using readily available electrophiles (i.e. $2\rightarrow 1$). Notably, this obviates the need for a preformed (halo)alkyne or dihaloalkene, as required in most ynamide synthesis methodology, which can restrict product scope.

Investigations into dichloroenamide synthesis began with sulfonamides **3a** and **3b**, the latter of which is a challenging substrate for ynamide formation using other methods (Table 1). An initial screen of inorganic bases afforded good results with a slight excess of LiOH and TCE in DMF at 70 °C (Entries 1, 2), albeit after extended reaction times; other base / solvent combinations proved less effective (Entries 3, 4) or inconsistent (Entries 5, 6). The reaction time was significantly shortened by increasing the concentration, and the amount of base and TCE,

COMMUNICATION Chemical Communications

Table 1. Optimization of 1,2-dichloroenamide synthesis

Entry	Substrate	TCE equiv.	Base (equiv.), Solvent ([M])	t (h)	Yield [%] (Conversion [%]) ^a
1	3a	1.5	LiOH (1.2), DMF (0.8)	48	79 (100)
2	3 b	1.5	LiOH (1.2), DMF (0.8)	48	63 (100)
3	3a	1.5	KOH (1.2), DMSO (0.8)	72	n.d. ^b (<10)
4	3a	1.5	K ₂ CO ₃ (1.2), DMF (0.8)	48	n.d. ^b (<60)
5	3a	1.5	KOH (1.2), MeCN (0.8)	48	90 (100)
6	3 b	1.5	KOH (1.2), MeCN (0.8)	48	n.d. ^b (<10)
7^c	3a	3.0	K ₂ CO ₃ (3.0), DMF (1.33)	5	93 (100)
8^c	3 b	3.0	K ₂ CO ₃ (3.0), DMF (1.33)	7	92 (100)
9^d	3a	1.1	Cs ₂ CO ₃ (1.5), DMF (1.33)	0.75	90 (100)
10^d	3 b	1.1	Cs ₂ CO ₃ (1.5), DMF (1.33)	2	90 (100)
11^d	3a	1.1	Cs ₂ CO ₃ (1.5), DMF (1.33)	1.5	95 ^e (100)

^a Isolated yield; conversion determined by ¹H NMR spectroscopic analysis of the crude reaction mixture. ^bNot determined. ^c Anhydrous DMF used.

^d Reaction conducted at 50 °C. ^e Conducted with 4.1 g (15.7 mmol) of 3a.

which gave excellent yields of dichloroenamide (Entries 7, 8).⁹ Pleasingly, these conditions were further improved by using just 1.1 equiv. of TCE with Cs₂CO₃ (1.5 equiv.) in DMF at 50 °C, which effected rapid and high yielding formation of both enamides **2a** and **2b** (Entries 9, 10). The reaction remained efficient on multigram scale (4.1 g of **3a**, 95% yield, Entry 11).

With optimised conditions in hand, we investigated the scope of dichloroenamide formation (Table 2). We were delighted to find that both unhindered and hindered *N*-alkyl sulfonamides were highly competent substrates, affording dichloroenamides **2c-h** in excellent yields. Similarly, sulfonamides of electron-rich, electron-poor, and sterically hindered anilines also proved to be outstanding substrates (**2i-m**), including the particularly challenging but highly efficient reaction of 2,6-di-*iso*-propylaniline sulfonamide (**2m**). The *N*-vinylation of a range of aromatic azacycles was also successful, with indoles **2n-2q**, benzotriazole **2r** and imidazole **2s** all obtained in good yields; for **2q**, the decreased acidity of this indole starting material necessitated the use of NaH as base.

This latter example suggested that a subtle balance of pK_a and nucleophilicity determines the reactivity of the substrate towards dichlorovinylation. This indeed turned out to be the case for the reactions of other amide derivatives: where unhindered carbamate derivatives such as oxazolidinone 2t and methoxycarbamate 2u were readily obtained using Cs_2CO_3 -promoted vinylation conditions, substrates that are both less nucleophilic and weakly acidic (such as ureas, hydrazides and *tert*-butyl carbamates) required the use of either phase-transfer conditions, 10 or NaH as base for formation of the desired dichloroenamides (2w-2bb), with all obtained in good to

Table 2. Synthesis of 1,2-dichloroenamides: reaction scope^a

^a All yields are isolated yields. ^b 3.0 equiv. K_2CO_3 , 3.0 equiv. TCE, anhydrous DMF, 70 °C. ^c E/Z = 94:6. ^d 2.1 equiv. NaH, 1.0 equiv. TCE, anhydrous DMF, rt. ^e 0.2 equiv. (n-Bu)₄NHSO₄, 3.0 equiv. TCE, toluene, 25% aq. NaOH, rt. ^f E/Z = 88:12.

excellent yields. In virtually all cases, only the (*E*)-stereoisomer of these bench-stable dichloroenamide products was obtained (see Table 2), as determined through X-ray crystallographic analysis of products **2a** (Figure 1) and **2t**, with others assigned by analogy.¹¹

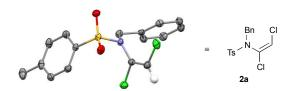


Figure 1. ORTEP diagram for (*E*)-dichloroenamide **2a** (the alkene hydrogen is retained for clarity).

Chemical Communications COMMUNICATION

Table 3. Ynamide synthesis from dichloroenamide **2a**: electrophile scope^a

Electrophile

^a All yields are isolated yields. ^b 1.0 g scale. ^c 1.2 equiv. BF₃•OEt₂ required. ^d Transmetallation with ZnCl₂•OEt₂; then TBSOTf. ^e Transmetallation with ZnCl₂•OEt₂; then PhI, Pd₂(dba)₃ (3 mol%), PPh₃ (6 mol%).

1m 50%^e

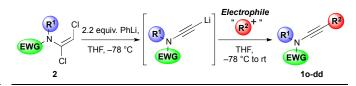
1n 81%

11 53%

Having established mild, general and high yielding routes to 1,2-dichloroenamides, we next surveyed conditions to effect their conversion to functionalised ynamides (Table 3).¹² After some optimisation, ¹³ we found either *n*-butyllithium or phenyllithium to be efficient bases for this elimination process, with the former of these requiring a more controlled addition of the base at -78 °C to avoid side-reactions. Following trapping of the alkynyllithium intermediate 4 with iodomethane, ynamide 1a was isolated in 85% yield.

This lithiated ynamide proved to be an extremely competent nucleophile, giving high yields of a wide range of ynamides. Products arising from reaction with primary alkyl iodides / bromides (1a-c), and various carbonyl derivatives including aldehydes, ketones and chloroformates (1d-f), were all formed successfully.14 The terminal ynamide 1g was obtained in excellent yield, including on gram scale, via direct protonation of 4. The use of epoxides as electrophiles offers a convenient entry to β-hydroxy ynamides, with products 1h and 1i isolated in good yield. We also investigated the selectivity of 1,2- versus 1,4-addition of the amidoacetylide anion to α,β -unsaturated carbonyl derivatives; exclusive 1,2-addition was observed with α,β -unsaturated ketones and aldimines (1j, k), whereas clean 1,4-addition was accomplished following transmetallation to zinc (11).15 This transmetallation also enabled acetylenic arylation to be achieved in a single step from the dichloroenamide by in situ Negishi coupling (1m). 16 Finally, we were gratified to observe smooth formation of thioynamide

Table 4. Ynamide synthesis: amide and electrophile scope^a



^a All yields are isolated yields. ^b 3.2 equiv. PhLi was used. ^c 2.2 equiv. n-BuLi was used.

1n, a markedly stable double heteroatom-substituted alkyne, upon trapping with a disulfide.

Following the success of this strategy, the generality of the process was explored, with a particular focus on the formation of ynamides inaccessible by other means. Most pleasingly, the protocol met with wide success, providing access to an array of ynamides (Table 4). Whilst these reactions could all be performed using PhLi, in a few instances (1r, 1v) n-BuLi gave superior results. Thus, N-alkyl ensulfonamides were smoothly converted to various ynamides 10-s, including the efficient syntheses of the N-tert-butyl ynamide 1s, for which no other method has been reported. N-aryl ynamides 1t-v were formed in excellent yields, with a wide tolerance of electronic and steric effects, the latter emphasised by the high yield of the 2,6di-iso-propylphenyl ynamide 1w (85%). In addition to sulfonyl ynamides, the chemistry is equally effective with other electron-withdrawing functionalities: N-aryl urea ynamide 1z, and the Boc-protected N-aryl and N-alkyl ynamides 1aa and **1bb**, were all produced in high yields. The successful application of this chemistry extended to the formation of azacyclic ynamines, as illustrated by indole 1cc and benzotriazole 1dd, which further underlines the broad scope of the methodology.

COMMUNICATION Chemical Communications

Conclusions

In conclusion, a rapid, economic and modular route to ynamides has been developed that overcomes limitations encountered with other ynamide-forming procedures, and offers a reliable means to prepare a diverse range of ynamides with extensive variation of all substituents. The reaction is tolerant of a wide range of functionality on the amide component, including successful reactions of carbamates, hindered amides, and aryl amides. Combined with a veritable diversity of electrophile partners, this strategy can access previously challenging or unattainable ynamides, without requiring preformed alkyne or alkene coupling partners.

Acknowledgements

We thank the EPSRC (EP/H025839/1) for support.

Notes and references

^a Chemistry Research Laboratory, University of Oxford, 12 Mansfield Road, Oxford, (U.K.). Fax: (+) 44 1865 285002.

E-mail: edward.anderson@chem.ox.ac.uk.
Homepage: http://anderson.chem.ox.ac.uk.

Electronic Supplementary Information (ESI) available: Experimental procedures and characterisation data, copies of ¹H and ¹³C NMR spectra for dichloroenamides and ynamides, and X-ray crystallographic data. See DOI: 10.1039/c000000x/

- 1. (a) For recent reviews of ynamide chemistry, see: X.-N. Wang, H.-S. Yeom, L.-C. Fang, S. He, Z.-X. Ma, B. L. Kedrowski and R. P. Hsung, Acc. Chem. Res., 2013, 47, 560-578; (b) G. Evano, K. Jouvin, A. Coste, Synthesis 2013, 45, 17-26; (c) Y. Zhang, K. A. DeKorver, H. Y. Li, A. G. Lohse, R. Hayashi, Z. J. Lu and R. P. Hsung, Chem. Rev., 2010, 110, 5064-5106; (d) G. Evano, A. Coste and K. Jouvin, Angew. Chem. Int. Ed., 2010, 49, 2840-2859; (e) For recent examples of ynamide methodology, see: C. Theunissen, B. Métayer, N. Henry, G. Compain, J. Marrot, A. Martin-Mingot, S. Thibaudeau and G. Evano, J. Am. Chem. Soc., 2014, doi: 10.1021/ja504818p; (f) S. N. Karad and R.-S. Liu, Angew. Chem. Int. Ed., 2014, 53, 9072-9076; (g) B. Peng, X. Huang, L.-G. Xie and N. Maulide, Angew. Chem. Int. Ed., 2014, 53, 8718-8721; (h) H. A. Laub, G. Evano and H. Mayr, Angew. Chem. Int. Ed., 2014, 53, 4968-4971; (i) Z. Xin, S. Kramer, J. Overgaard and T. Skrydstrup, Chem. Eur. J., 2014, 20, 7926-7930; (j) H. V. Adcock, T. Langer and P. W. Davies, Chem. Eur. J., 2014, 20, 7262-7266; (k) P. Zhang, A. M. Cook, Y. Liu and C. Wolf, J. Org. Chem., 2014, 79, 4167-4173; (I) M. D. Santos and P. W. Davies, Chem. Commun., 2014, 50, 6001-6004; (m) A. M. Cook and C. Wolf, Chem. Commun., 2014, 50, 3151-3154; (n) S. K. Pawar, D. Vasu and R.-S. Liu, Adv. Synth. Catal., 2014, 356, 2411-2416.
- (a) For work from our group, see: C. D. Campbell, R. L. Greenaway, O. T. Holton, H. A. Chapman and E. A. Anderson, *Chem. Commun.*, 2014, 50, 5187-5189; (b) P. R. Walker, C. D. Campbell, A. Suleman, G. Carr and E. A. Anderson, *Angew. Chem. Int. Ed.*, 2013, 52, 9139-9143; (c) R. L. Greenaway, C. D. Campbell, H. A. Chapman and E. A. Anderson, *Adv. Synth. Catal.*, 2012, 354, 3187-3194; (d) R. L. Greenaway, C. D. Campbell, O. T. Holton, C. A. Russell and E. A. Anderson, *Chem. Eur. J.*, 2011, 17, 14366-14370.
- (a) T. Hamada, X. Ye and S. S. Stahl, *J. Am. Chem. Soc.*, 2008, 130, 833-835;
 (b) X. J. Jin, K. Yamaguchi and N. Mizuno, *Chem. Commun.*, 2012, 48, 4974-4976.
- (a) M. O. Frederick, J. A. Mulder, M. R. Tracey, R. P. Hsung, J. Huang, K. C. M. Kurtz, L. C. Shen and C. J. Douglas, *J. Am. Chem. Soc.*, 2003, 125, 2368-2369; (b) J. R. Dunetz and R. L. Danheiser, *Org. Lett.*, 2003, 5, 4011-4014; (c) Y. Zhang, R. P. Hsung, M. R.

Tracey, K. C. M. Kurtz and E. L. Vera, Org. Lett., 2004, 6, 1151-1154; (d) X. Zhang, Y. Zhang, J. Huang, R. P. Hsung, K. C. M. Kurtz, J. Oppenheimer, M. E. Petersen, I. K. Sagamanova, L. Shen and M. R. Tracey, J. Org. Chem., 2006, 71, 4170-4177; (e) K. Dooleweerdt, H. Birkedal, T. Ruhland and T. Skrydstrup, J. Org. Chem., 2008, 73, 9447-9450; (f) F. M. Istrate, A. K. Buzas, I. D. Jurberg, Y. Odabachian and F. Gagosz, Org. Lett., 2008, 10, 925-928; (g) K. Jouvin, F. Couty and G. Evano, Org. Lett., 2010, 12, 3272-3275; (h) W. Jia and N. Jiao, Org. Lett., 2010, 12, 2000-2003; (i) K. Jouvin, J. Heimburger and G. Evano, Chem. Sci., 2012, 3, 756-760; (j) For an iron-catalyzed approach, see: B. Yao, Z. Liang, T. Niu and Y. Zhang, J. Org. Chem., 2009, 74, 4630-4633; (k) Y. Tokimizu, S. Oishi, N. Fujii and H. Ohno, Org. Lett., 2014, 16, 3138-3141; (1) For large scale applications, see: A. L. Kohnen, J. R. Dunetz and R. L. Danheiser, Org. Synth., 2007, 84, 88-101; (m) I. K. Sagamanova, K. C. M. Kurtz and R. P. Hsung, Org. Synth., 2007, 84, 359-367; (n) A. Coste, F. Couty and G. Evano, Org. Synth., 2010, 87, 231-244; (o) For pioneering work using alkynyliodonium salts, see: B. Witulski and T. Stengel, Angew. Chem. Int. Ed., 1998, 37, 489-492.

- (a) A. Coste, G. Karthikeyan, F. Couty and G. Evano, Angew. Chem. Int. Ed., 2009, 48, 4381-4385; (b) Y. Yang, X. Zhang and Y. Liang, Tetrahedron Lett., 2012, 53, 6557-6560; (c) K. Jouvin, A. Coste, A. Bayle, F. Legrand, G. Karthikeyan, K. Tadiparthi and G. Evano, Organometallics, 2012, 31, 7933-7947; (d) M. G. Wang, J. Wu and Z. C. Shang, Synlett, 2012, 589-594.
- 6. For limitations of bromoalkyne and 1,1-dibromoalkene methods, see Refs 4d and 5c. Danheiser's combination of carbamate anions and bromoalkynes successfully affords ynamides at room temperature (20 h), albeit requiring a full equivalent of CuI and KHMDS; see Ref. 4b.
- For the synthesis of relatively unstable ynamines from dialkylamide anions and dihaloacetylenes, see: (a) H. G. Viehe and M. Reinstein, Angew. Chem. Int. Ed., 1964, 3, 506-506; (b) H. G. Viehe, Angew. Chem. Int. Ed., 1967, 6, 767-778; (c) R. van der Heiden and L. Brandsma, Synthesis, 1987, 76-77; (d) R. V. Joshi, Z. Q. Xu, M. B. Ksebati, D. Kessel, T. H. Corbett, J. C. Drach and J. Zemlicka, J. Chem. Soc., Perkin Trans 1, 1994, 1089-1098; (e) J. Balsells, J. Vázquez, A. Moyano, M. A. Pericàs and A. Riera, J. Org. Chem., 2000, 65, 7291-7302; (f) L. M. Geary and P. G. Hultin, Org. Lett., 2009, 11, 5478-5481;
- 8. For the equivalent chemistry of potassium alkoxides: A. Moyano, F. Charbonnier, A. E. Greene, *J. Org. Chem.* 1987, **52**, 2919-2922.
- For reaction of phenols under these conditions, see: Z. S. Sales and N. S. Mani, J. Org. Chem., 2009, 74, 891-894.
- (a) For the formation of dichloroacetylene under these conditions, see: A. Jonczyk and K. Michalski, *Synlett*, 2002, 1703-1705; (b) J. Pielichowski and D. Bogdal, *J. Prakt. Chem.*, 1989, 331, 145-148.
- 11. The structures of 2a and 2t were determined by single crystal X-ray diffraction. See the Supporting Information (CIF) for more details; these data can be obtained free of charge from the Cambridge Crystallographic Data Centre (CCDC 1022574 and 1022575) via http://www.ccdc.cam.ac.uk/data request/cif.
- (a) Although 2,2-dichloroenamides have been shown to be precursors to ynamides, their synthesis (*via* dichloroolefination of formamides using excess PPh₃ / CCl₄) is significantly more challenging; see: D. Brückner, *Synlett*, 2000, 1402-1404; (b) D. Brückner, *Tetrahedron*, 2006, 62, 3809-3814; (c) S. Couty, M. Barbazanges, C. Meyer and J. Cossy, *Synlett*, 2005, 905-910.
- 13. See the Supporting Information for details of reaction optimisation for ynamide synthesis, and for the isolation of a chloroynamide intermediate from treatment of **2a** with 1.2 equiv. PhLi or LiHMDS.
- 14. (a) D. Rodríguez, M. F. Martínez-Esperón, L. Castedo and C. Saá, Synlett, 2007, 1963; (b) R. Qi, X. N. Wang, K. A. DeKorver, Y. Tang, C. C. Wang, Q. Li, H. Li, M. C. Lv, Q. Yu and R. P. Hsung, Synthesis, 2013, 1749-1758; (c) X. N. Wang, R. P. Hsung, R. Qi, S. K. Fox and M. C. Lv, Org. Lett., 2013, 15, 2514-2517; see also Refs. 1k and 1m.
- (a) S. Kim and M. L. Joo, *Tetrahedron Lett.*, 1990, 31, 7627-7630;
 (b) For a review, see: S. Fujimori, T. F. Knopfel, P. Zarotti, T. Ichikawa, D. Boyall and E. M. Carreira, *Bull. Chem. Soc. Jpn.*, 2007, 80, 1635-1657.
- (a) M. F. Martínez-Esperón, D. Rodríguez, L. Castedo and C. Saá, Tetrahedron, 2006, 62, 3843-3855; (b) D. Rodriguez, L. Castedo and C. Saa, Synlett, 2004, 783-786.