ChemComm

Accepted Manuscript



This is an *Accepted Manuscript*, which has been through the Royal Society of Chemistry peer review process and has been accepted for publication.

Accepted Manuscripts are published online shortly after acceptance, before technical editing, formatting and proof reading. Using this free service, authors can make their results available to the community, in citable form, before we publish the edited article. We will replace this Accepted Manuscript with the edited and formatted Advance Article as soon as it is available.

You can find more information about *Accepted Manuscripts* in the **Information for Authors**.

Please note that technical editing may introduce minor changes to the text and/or graphics, which may alter content. The journal's standard <u>Terms & Conditions</u> and the <u>Ethical guidelines</u> still apply. In no event shall the Royal Society of Chemistry be held responsible for any errors or omissions in this *Accepted Manuscript* or any consequences arising from the use of any information it contains.



www.rsc.org/chemcomm

ChemComm

ChemComm

Cite this: DOI: 10.1039/x0xx00000x

Received ooth January 2012,

Accepted ooth January 2012

DOI: 10.1039/x0xx00000x

www.rsc.org/

Introduction

ARTICLE

n Accepted Manuscript

Tandem Catalysis: A New Approach to Polypeptides and Cyclic Carbonates

Sumesh K. Raman,^a Emilie Brulé,^b Mathieu J.-L. Tschan,^a and Christophe M. Thomas^{*,a}

A new tandem catalytic system mediates very efficiently and selectively at room temperature two sequential reactions to produce relevant derivatives in one pot. Remarkably, this new concept of catalysis allows the facile synthesis of polypeptides and provides direct access to cyclic carbonates in high yields, through the incorporation of the carbon dioxide released from the initial step, thus achieving full-atom economy.

Amide bond formation is one of the most important reactions in organic chemistry. These linkages are not only the key chemical connections of proteins but also represent the basis for some of the most versatile and widely used synthetic polymers, pharmaceuticals and biologically active compounds.¹ In particular, amide-based polymers have a range of uses as commodity polymers and also in a variety of bioapplications as diverse as controlled drug release, gene therapy, regenerative medicine, or sensors. In 2007, the ACS Green Chemistry Institute proposed 'amide formation avoiding poor atom economy reagents' as one of the key research areas in organic chemistry.² Development of new methods for the synthesis of amide functionality, whether catalytic, waste-free or chemoselective, remains a considerable synthetic challenge. Notably, there has been recent interest in developing synthetic routes for preparation of polypeptides. An attractive method of designing polypeptides is to use the ring-opening polymerization (ROP) of α-aminoacid-N-carboxyanhydride (NCA) monomers.³⁻⁷ NCAs typically polymerize in the presence of nucleophiles, bases or organometallic complexes to give polypeptides in good yield.⁸⁻¹³ Successful controlled ROP of NCAs requires the elimination of side reactions in favour of the chain-growth process, thus relying on complex catalysts and/or drastic conditions.¹⁴ Also, the polymerization process is accompanied by the release of carbon dioxide during the reaction. Although noteworthy successes were realized for the polymerization of NCAs since its discovery in 1906, use of easily accessible catalysts that exhibit high activities with high atom efficiency, have not been reported to date. To develop an atom economical polymerization of NCAs, we propose that catalysts capable of carbon dioxide functionalization might also exhibit polymerization activity. Therefore in order to suppress unwanted carbon dioxide release, we were interested in employing a single tandem catalyst to connect two independent catalytic cycles for the production of polypeptides and the

formation of cyclic carbonates from carbon dioxide and epoxides (Figure 1). Tandem catalysis involves the sequential or concurrent action of two or more catalytic cycles in a single reactor to yield a product with minimum workup, or change in conditions.¹⁵ These new catalytic schemes that take advantage of *in-situ* generated intermediates have several advantages over multistep syntheses, including time- and cost-savings, atom economy, waste reduction and energy consumption. To date, there is however only few examples in the literature in which a single metal complex is able to connect independent catalytic cycles for the production of polymers.^{15,16}

In our search for new tandem catalysts, we focused on ligand/metal combinations known to effect both of the productive steps of polypeptide synthesis and carbonate formation.¹⁷⁻²⁶ Although salen catalysts²⁷ have essentially no precedent in NCA polymerization, recent reports documented the utility of discrete aluminium complexes in each of the vital steps of the tandem process.²⁸⁻³² Therefore, we hypothesized that commercially available metal complexes based on the specific tetradentate salen ligand would have the potential to act as tandem catalysts for the synthesis of cyclic carbonates and polypeptides (Figure 1).^{24,33,34} Herein we report the use of tandem catalysts that exhibit excellent activity and selectivity for the atom-efficient production of two relevant compounds.

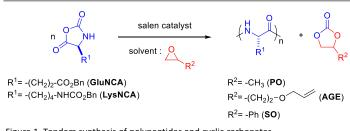


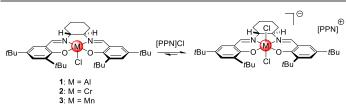
Figure 1. Tandem synthesis of polypeptides and cyclic carbonates.

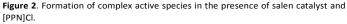
Results and discussion

In order to develop a straightforward methodology to prepare polypeptides from NCA, we chose to target our initial efforts on the salen aluminium complex 1. Indeed the use of (salen)Al(III) alkoxides has been explored for the ring-opening of NCAs, whereas Al hydroxides and carboxylates have been documented to form carbonates from epoxides in the presence of CO₂.³³⁻³⁶ To evaluate the feasibility of the auto-tandem catalytic process depicted in Figure 1, we therefore conducted a preliminary experiment with the aluminium-based catalyst 1, 50 equiv. of γ benzyl-L glutamate N-carboxyanhydride (GluNCA) and an excess of propylene oxide (PO), which was used as a solvent.³⁷⁻³⁹ Satisfyingly, the Al(salen) complex was an active initiator for the ROP of GluNCA to afford $poly(\gamma-benzyl-L-glutamate)$ (PBLG) with high number-average molecular masses ($M_n = 25000 \text{ g.mol}^-$ ¹) and relatively broad molecular weight distribution (Table 1, entry 1). As already demonstrated by Bertrand,⁴⁰ this result demonstrates that the active species is an alkoxide complex resulting from the insertion of PO into an Al-Cl bond. To confirm the influence of the in-situ generated alkoxy ligand on the activity, a control experiment was carried out with the aluminium system 1 as initiator (Figure 2). Most interestingly, the results show that no polymer was formed, even after prolonged reaction times when the polymerization is carried out in different solvents. This is also in accordance with previous observations that described an aluminium alkoxide for the oligomerization of NCA.³³ Much to our dismay, the resulting catalytic system was not an effective catalyst for the overall tandem process. However, under the same reaction conditions cyclic propylene carbonate (PC) was synthesized in low yield in the presence of cocatalyst [PPN]Cl ($[PPN]^+$ = bis(triphenylphosphoranylidene)iminium) (entry 2). This result indicates that the aluminate complex derived from the (salen)Al(III) and iminium salt is the active species (Figure 2).30,35 This type of Lewis base cocatalyst reversibly coordinates to the metal centre, increases the electron density on the metal, and labilizes the *trans* ligand to it.³⁶

As a control experiment, the ROP of 25 eq. of GluNCA was performed using [PPN]Cl without a complex, and PBLG could be isolated. However the polymerization was not controlled as a too high experimental M_n was obtained (experimental 71300 g.mol⁻¹ versus calculated M_n of 5500 g.mol⁻¹). In addition, no cyclic carbonate formation was observed. Also this observation precludes the possibility that the active species for the production of polypeptide is only the iminium salt, while the metal catalyst would account for the formation of the cyclic carbonate. Indeed the reactivity of [PPN]Cl alone is much lower than the one observed with our catalyst systems. In addition if more than one active species was active during the tandem process, we would obtain multimodal distributions. In our case, all polymerizations resulted in monomodal distributions, thus suggesting the presence of only one active site for the process. Finally as the formation of the anionic six coordinate species of the type trans-(salen)AlX₂ occurs upon treating (salen)AlCl with [PPN]Cl, it seems that a more electron-rich metal centre is more efficient for this tandem reaction,⁴¹ suggesting that the reaction pathway is influenced by

the Lewis acidity and that weak Lewis acids are preferable for the coupling reaction. 42,43





The optimization of the molar ratio between aluminium complex and [PPN]Cl was then explored and it was observed that the yield of PC was improved with an increased amount of [PPN]Cl for a constant reaction time of 1h (entries 1, 2, 5). Indeed, the highest activity was obtained with 5 equivalents of [PPN]Cl leading to an almost quantitative yield for PC (92%) (entry 5). This is in accordance with previous studies that demonstrated that the formation of the six coordinate anion trans-(salen)MX2 occurs more easily with at least 2 equivalents of PPNCl.44 We also showed that the formation of PC grows linearly with increased reaction times. Indeed in the presence of 2 equivalents of [PPN]Cl propylene carbonate was produced in 47% after 5h (entry 3) vs 86% yield after 10h (entry 4). It is worth mentioning that the polymerization of GluNCA (200 equivalents) is still controlled with prolonged reaction times as PBLG exhibited similar M_n and polydispersity after 3.5 and 10h (entries 6 and 7). Chromium(III) and manganese(III) salen complexes 2 and 3 were then tested with 5 equivalents of [PPN]Cl and we observed that the two complexes also polymerize GluNCA to produce PBLG in the presence of PO (entries 8-9). Although no PC is formed in the presence of Mn(salen) complex (entries 8),45 the screen did reveal that the chromium analogue catalysed the reaction very efficiently producing quantitative yield of PC with respect to GluNCA formation (entries 9-11). Also, when the amount of [PPN]Cl is lowered to 2 equivalents, 99% of PC were obtained in 1h with 2 (entry 10) vs 18% with the aluminium complex 1 (entry 2). Gratifyingly, the Cr(III) complex 2 was found to be as active when reaction time is reduced to 30 min as it still almost quantitatively converted PO to PC (entry 11). At the end of the tandem reaction, the remaining propylene oxide may be recovered under vacuum and may be used for the next batch. Then the residue was filtrated to separate propylene carbonate from the polymer. Interestingly, other monomers and epoxides, including Nbenzyloxycarbonyl-L-lysine N-carboxyanhydride (LysNCA), allyl glycidyl ether (AGE) and styrene oxide (SO), are also viable for this tandem process. For instance, aluminium and chromium salen complexes 1 and 2 were tested with LysNCA instead of GluNCA in neat PO. With 5 equivalents of [PPN]Cl, the corresponding polymer was also formed in 100% yield in both cases after 1h at 20°C. With complex 1, an experimental molecular weight of 13100 g.mol⁻¹ was obtained ($M_{n,theo} = 13100 \text{ g.mol}^{-1}$) and PC was formed in 40% yield. In the presence of complex 2, the polymer formed exhibited similar experimental molecular weight and polydispersity ($M_{n,exp} = 13800$ g.mol⁻¹; $M_w/M_n = 1.4$). However, propylene carbonate was obtained with a higher yield of 58%.

Page 2 of 4

ARTICLE

Journal Name

Entry	Initiator [I]	[PPNC1]/[I]	[NCA]/[I]	Time (h) ^[a]	Yields ^[b]	$M_{\rm n}$ (kg.mol ⁻¹) ^[c]	$M_{ m w}/M_{ m n}^{ m [c]}$
1	1	-	50	1	29/0	24.9	2.4
2	1	2	50	1	100/18	10.3	1.3
3	1	2	50	5	100/47	10.0	1.5
4	1	2	50	10	100/86	8.0	1.5
5	1	5	50	1	100/92	7.0	1.3
6	1	5	200	3.5	100/38	51.5	1.2
7	1	5	200	10	100/83	55.8	1.2
8	3	5	50	1	100/0	52.9	1.1
9	2	5	50	1	100/99	8.5	1.4
10	2	2	50	1	100/99	10.2	1.5
11	2	5	50	0.5	100/97	7.3	1.3

^a All reactions performed with [GluNCA] = 0.25 M at 20 °C in neat propylene oxide until completion as determined via integration of the benzyl resonances of GluNCA and polymer. Time was not necessarily optimized. ^b Y^1 = conversion in polymer, Y^2 = conversion in cyclic carbonate with respect to GluNCA conversion. ^c M_n and M_w/M_n of polymer determined by SEC-RI using PMMA standards at 60°C in DMF. $M_{n,theoritical}$ = [GluNCA]/[I] × % conv.(GluNCA) × M(GluNCA-CO₂

When allyl glycidyl ether was used as a solvent instead of PO, in the same reaction conditions as above, quantitative and controlled polymerisation of 50 equivalents of GluNCA using complex 2 was also observed after 1h ($M_{n,exp} = 8100 \text{ g.mol}^{-1}$; $M_w/M_n = 1.2$). Moreover the corresponding cyclic carbonate was formed in 99% yield. In the case of a bulkier epoxide such as styrene oxide, formation of cyclic carbonate took place in a lower yield of 58% but the polymerization was still controlled as an experimental molecular weight of 10900 g.mol⁻¹ and M_w/M_n of 1.1 were obtained. In addition, the controlled character of the polymerizations was further evidenced by the sequential polymerization of GluNCA, for which complete conversion was observed. Therefore 50 equivalents of GluNCA were polymerized in the presence of Al complex 1 and 2 equivalents of [PPN]Cl for 20 min before other 50 equivalents of GluNCA were added in the reaction mixture. The GPC of the resultant polymer revealed a monomodal distribution and a molecular weight of 15800 g.mol⁻¹ was obtained ($M_n = 10300 \text{ g.mol}^{-1}$ after first addition of GluNCA) with $M_w/M_n = 1.4$. These results indicate that the polymerization is well controlled and living and that the tandem catalyst is active for the preparation of block copolymers.

Table 1. Ring-opening polymerization of GluNCA promoted by 1-3.ª

To investigate the mechanism occurring during the tandem process, we carried out NMR-scale experiments in C₆D₆. These investigations were conducted with the chromium complex 2. Several ¹H NMR spectra were recorded at regular intervals over a period of 7 h during the reaction of 2 with 45 equivalents of GluNCA and 9000 equivalents of PO (Figure S1). These in-situ ¹H NMR investigations are in full agreement with a two-steps sequential process: formation of the polypeptide occurs first, followed by the cycloaddition of carbon dioxide to epoxide. Presumably, the cyclization reaction begins when an epoxide comonomer displaces a metal-bound polymeric chain. The epoxide is activated by a Lewis acidic metal centre, and undergoes nucleophilic attack by a suitable initiator present in the medium (such as chloride), allowing ring-opening. The alkoxide formed reacts with carbon dioxide to form a carbonate. Then, cyclic carbonate is generated by the backbiting of a metal-carbonate into an adjacent alkoxide linkage.46

Conclusions

In summary, we designed the first tandem catalytic system that allows the facile synthesis of polypeptides with well-defined

This journal is © The Royal Society of Chemistry 2012

sequences and provides direct access to cyclic carbonates in high yields, through the incorporation of the carbon dioxide released from the first step, thus achieving full-atom economy. This finding foreshadows new vistas in tandem catalysis. Studies focused on the elucidation of the mechanism of the polymerization, increasing the efficiency, and expanding the substrate scope are currently underway.

Acknowledgements

ENSCP, ANR (grant ANR-10-PDOC-010-01), Fondation Pierre-Gilles de Gennes, and CNRS are thanked for financial support of this work. We thank G. Pembouong and Dr. L. Bouteiller for GPC analysis. C.M.T. is grateful to the Institut Universitaire de France.

Notes and references

^{*a*} PSL Research University, CNRS - Chimie ParisTech, Institut de Recherche de Chimie Paris, 75005 Paris, France. E-mail: christophe.thomas@chimie-paristech.fr

^b Sorbonne Universités, UPMC Univ Paris 06, UFR926, F-75005, Paris, France.

[†] Electronic Supplementary Information (ESI) available: Experimental procedures, characterization data of all compounds, polymer characterization data, NMR spectroscopic analysis and polymerization details. See DOI: 10.1039/b000000x/

- 1. V. R. Pattabiraman and J. W. Bode, Nature, 2011, 480, 471.
- D. J. C. Constable, P. J. Dunn, J. D. Hayler, G. R. Humphrey, J. L. Leazer, Jr., R. J. Linderman, K. Lorenz, J. Manley, B. A. Pearlman, A. Wells, A. Zaks and T. Y. Zhang, *Green. Chem.*, 2007, 9, 411.
- 3. H. R. Kricheldorf, in *Models of biopolymers by ring-opening* polymerization, ed. S. Penczek, CRC Press, Boca Raton, 1990, 1.
- 4. K. Matsuura, S. Inoue and T. Tsuruta, Makromol. Chem., 1965, 86, 316.
- 5. T. J. Deming, Nature, 1997, 390, 386.
- G. J. M. Habraken, A. Heise and P. D. Thornton, *Macromol. Rapid* Commun., 2012, 33, 272.
- 7. N. Badi and J.-F. Lutz, Chem. Soc. Rev., 2009, 38, 3383.
- 8. S. Yamashita and H. Tani, Macromolecules, 1974, 7, 406.
- 9. T. J. Deming, Adv. Mater., 1997, 9, 299.
- 10. T. J. Deming, Macromolecules, 1999, 32, 4500.
- H. Peng, J. Ling, Y. Zhu, L. You and Z. Shen, J. Polym. Sci., Part A: Polym. Chem., 2012, 50, 3016.
- 12. J. Cheng and T. J. Deming, Top Curr. Chem., 2012, 310, 1.

- N. Hadjichristidis, H. Iatrou, M. Pitsikalis and G. Sakellariou, *Chem. Rev.*, 2009, **109**, 5528 and references therein.
- 15. C. Robert and C. M. Thomas, Chem. Soc. Rev., 2013, 42, 9392.
- (a) C. Robert, F. de Montigny and C. M. Thomas, *Nat. Commun.*, 2011,
 2:586 doi: 10.1038 / ncomms1596; (b) C. Romain and C. K. Williams,
 Angew. Chem. Int. Ed., 2014, 53, 1607.
- 17. M. Shi and Y. M. Shen, Curr. Org. Chem., 2003, 7, 737.
- 18. D. Walther, M. Ruben and S. Rau, Coord. Chem. Rev., 1999, 182, 67.
- 19. A. Behr, *Carbon dioxide activation by metal complexes*, VCH, Weinheim, 1988.
- 20. D. H. Gibson, Chem. Rev., 1996, 96, 2063.
- 21. D. Walther, Coord. Chem. Rev., 1987, 79, 135.
- D. J. Darensbourg and N. W. Holtcamp, *Coord. Chem. Rev.*, 1996, 153, 155.
- 23. G. W. Coates and D. R. Moore, Angew. Chem. Int. Ed., 2004, 43, 2.
- C. J. Whiteoak, N. Kielland, V. Laserna, E. C. Escudero-Adán, E. Martin and A. W. Kleij, J. Am. Chem. Soc., 2013, 135, 1228.
- A. Decortes, A. M. Castilla and A. W. Kleij, *Angew. Chem. Int. Ed.*, 2010, 49, 9822.
- S. N. Riduan, Y. Zhang and J. Y. Ying, Angew. Chem., Int. Ed., 2009, 48, 3322.
- 27. H₂salen = *N*,*N*'-bis(3,5-di-tert-butylsalicylidene)-1,2-cyclohexanediimine.
- M. Tokunaga, J. F. Larrow, F. Kakiuchi and E. N. Jacobsen, *Science*, 1997, **277**, 936.
- E. Brulé, J. Guo, G. W. Coates and C. M. Thomas, *Macromol. Rapid Commun.*, 2011, **32**, 169.
- A. M. DiCiccio and G. W. Coates, J. Am. Chem. Soc., 2011, 133, 10724.
- R. C. Jeske, A. M. DiCiccio and G. W. Coates, J. Am. Chem. Soc., 2007, 129, 11330.
- 32. T. P. Yoon and E. N. Jacobsen, Science, 2003, 299, 1691.
- Aluminum Schiff base complexes been shown to exhibit extremely low activity for the oligomerization of NCAs: A. Bhaw-Luximon, D. Jhurry, J. Belleney and V. Goury, *Macromolecules*, 2003, **36**, 977.
- V. Goury, D. Jhurry, A. Bhaw-Luximon, B. M. Novak and J. Belleney, Biomacromolecules, 2005, 6, 1987.
- D. J. Darensbourg, R. M. Mackiewicz, A. L. Phelps and D. R. Billodeaux, Acc. Chem. Res., 2004, 37, 836.
- C. T. Cohen and G. W. Coates, J. Polym. Sci., Part A: Polym. Chem., 2006, 44, 5182.
- 37. B. Y. Lee and A. Cyriac, *Nature Chem.*, 2011, **3**, 505.
- 38. S. Aparicio and R. Alcalde, Green Chem., 2009, 11, 65.
- 39. Z. Yu, L. Xu, Y. Wei, Y. Wang, Y. He, Q. Xia, X. Zhang and Z. Liu, *Chem. Commun.*, 2009, 3934.
- N. Emig, H. Nguyen, H. Krautscheid, R. Réau, J.-B. Cazaux and G. Bertrand, *Organometallics*, 1998, 17, 3599.
- 41. C. T. Cohen, T. Chu and G. W. Coates, J. Am. Chem. Soc., 2005, 127, 10869.
- 42. W. J. Kruper and D. D. Dellar, J. Org. Chem., 1995, 60, 725.
- 43. R. L. Paddock and S. T. Nguyen, J. Am. Chem. Soc., 2001, 123, 11498.
- X.-B. Lu, L. Shi, Y.-M. Wang, R. Zhang, Y.-J. Zhang, X.-J. Peng, Z.-C. Zhang and B. Li, *J. Am. Chem. Soc.*, 2006, **128**, 1664.
- 45. E. N. Jacobsen, Acc. Chem. Res., 2000, 33, 421.
- 46. W. Kuran and T. Listos, Macromol. Chem. Phys., 1994, 195, 1011.

Page 4 of 4