# ChemComm

## Accepted Manuscript



This is an *Accepted Manuscript*, which has been through the Royal Society of Chemistry peer review process and has been accepted for publication.

Accepted Manuscripts are published online shortly after acceptance, before technical editing, formatting and proof reading. Using this free service, authors can make their results available to the community, in citable form, before we publish the edited article. We will replace this Accepted Manuscript with the edited and formatted Advance Article as soon as it is available.

You can find more information about *Accepted Manuscripts* in the **Information for Authors**.

Please note that technical editing may introduce minor changes to the text and/or graphics, which may alter content. The journal's standard <u>Terms & Conditions</u> and the <u>Ethical guidelines</u> still apply. In no event shall the Royal Society of Chemistry be held responsible for any errors or omissions in this *Accepted Manuscript* or any consequences arising from the use of any information it contains.



www.rsc.org/chemcomm

Cite this: DOI: 10.1039/c0xx00000x

www.rsc.org/xxxxx

# COMMUNICATION

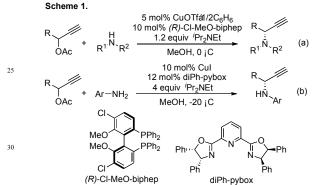
### Enantioselective intramolecular propargylic amination using chiral copper-pybox catalyst

Masashi Shibata, Kazunari Nakajima, and Yoshiaki Nishibayashi\*

Received (in XXX, XXX) Xth XXXXXXXX 2014, Accepted Xth XXXXXXXX 2014 5 DOI: 10.1039/b000000x

Intramolecular propargylic amination of propargylic acetates bearing an amino group at the suitable position in the presence of chiral copper-pybox complexes proceeds enantioselectively to give optically active 1-ethynyl-10 isoindolines (up to 98% ee). The method described in this paper provides a useful synthetic approach to the enantioselective preparation of nitrogen containing heterocyclic compounds with an ethyl group at the  $\alpha$ -position.

Heterocycles containing nitrogen atom such as pyrrolidines, 15 tetrahydroquinolines and isoindolines and their derivatives are widely found in many natural products and biologically active compounds.<sup>1</sup> In addition to classical synthetic approaches to these heterocycles, a variety of preparative methods catalyzed by transition metal complexes have been reported including <sup>20</sup> its asymmetric version for the optically active heterocycles.<sup>1,2</sup>

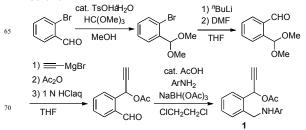


As our continuous study on the development of transition metal-catalyzed propargylic substitution reactions of 35 propargylic alcohol derivatives with various nucleophiles including their enantioselective versions,<sup>3,4</sup> we have recently disclosed the copper-catalyzed propargylic amination of propargylic esters with amines via copper-allenvlidene complexes as key reactive intermediates.<sup>5-7</sup> In our reaction 40 system, (R)-Cl-MeO-biphep was found to work as an effective ligand toward the propargylic amination with secondary amines such as *N*-methylaniline (Scheme 1 (a)),<sup>5</sup> in contrast to the van Maarseveen's reaction system, where the propargylic amination with primary amine was achieved by 45 using diPh-pybox as a chiral ligand (Scheme 1 (b)).<sup>6</sup> Based on these research backgrounds, we have envisaged the application of this reaction system to the preparation of

heterocycles containing nitrogen atom via an intramolecular cyclization of propargylic esters bearing an amine moiety at a 50 suitable position. In fact, we have succeeded in obtaining chiral 1-ethynyl-isoindolines in good to high yields with up to 98% ee. Preliminary results are described here.

We have designed 1-phenylpropargylic acetates bearing an aminomethyl group at the ortho-position of the benzene ring 1, 55 which were prepared via four steps from 2bromobenzaldehyde as shown in Scheme 2. After the protection of the original formyl 2group in bromobenzaldehyde, the introduction of another formyl group and sequential ethynylation of the formyl group gave 1-(2-60 formylphenyl)prop-2-yn-1-yl acetate in a good yield. Then, reductive amination with various aniline derivatives led to the formation of 1 in high yields.

Scheme 2.



Treatment of 1-(2-((phenylamino)methyl)phenyl)prop-2yn-1-yl acetate (1a) in methanol at room temperature for 14 h in the presence of 5 mol% of CuOTf  $1/2(C_6H_6)$  and 10 mol% (R)-Cl-MeO-biphep<sup>8</sup> (L1) gave 1-ethynyl-2phenylisoindoline (2a) in 17% yield with 57%ee (Table 1, entry 1). Typical results are shown in Table 1. The use of related diphosphines such as (R)-binap<sup>9</sup> (L2) and (R)segphos<sup>10</sup> (L3) as chiral ligands afforded only low yields of 80 2a (Table 1, entries 2 and 3). When pyboxs were used as chiral ligands under the same reaction conditions, the intramolecular amination proceeded smoothly to give 2a in good to high yields with a high enantioselectivity. The use of a larger amount (2 equiv to Cu atom) of pyboxs slightly s increased the enantioselectivity in all cases. (S)-Me-pybox<sup>11</sup> (L4) was found to work as an effective chiral ligand to achieve the highest enantioselectivity such as 89%ee (Table 1, entry 4) although the use of related pyboxs such as Ph $pybox^{11}$  (L5), *i*Pr-pybox<sup>11</sup> (L6), and Bn-pybox<sup>11</sup> (L7) gave 90 high enantioselectivities (85%ee, 82%ee, and 80%ee,

70

75

80

85

95

100

105

110

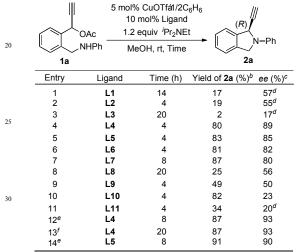
respectively) (Table 1, entries 5-7). Other pyboxs such as tBu-pybox<sup>11</sup> (L8), indan-pybox<sup>11</sup> (L9), and diPh-pybox<sup>6</sup> (L10) did not work as effective ligands, with only low to moderate enantioselectivities (56%ee, 50%ee, and 23%ee, s respectively) (Table 1, entries 8-10). When a bis(oxazoline) ligand<sup>12</sup> (L11) was used as a chiral ligand, the amination did not occur smoothly to afford **2a** with only a low enantioselectivity (Table 1, entry 11). A higher

enantioselectivity was observed when the cyclic amination <sup>10</sup> was carried out at a lower reaction temperature by using L4 and L5 as chiral ligands. The highest enantioselectivity was achieved at 0 °C and -10 °C by using L4 (Table 1, entries 12 and 13). A slightly lower enantioselectivity was observed in the reaction at 0 °C by using L5 as a chiral ligand (Table 1,

15 entry 14).

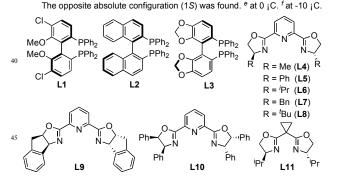
35

Table 1. Intramolecular propargylic amination of  ${\bf 1a}$  in the presence of chiral copper complexes. 



<sup>a</sup> Reactions of **1a** (0.2 mmol) in the presence of CuOTfá1/<sub>2</sub>C<sub>6</sub>H<sub>6</sub> (0.01

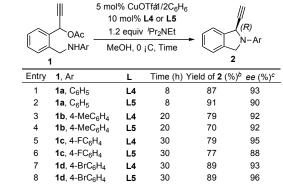
mmol), ligand (0.02 mmol), and  ${}^{i}\text{Pr}_2\text{NEt}$  (0.24 mmol) were carried out in MeOH at room temperature.  ${}^{b}$  Isolated yield.  ${}^{c}$  Determined by HPLC.  ${}^{d}$ 



Intramolecular cyclic amination of various propargylic <sup>50</sup> acetates bearing an aminomethyl group was investigated by using L4 and L5 as chiral ligands. Typical results are shown in Table 2. The presence of a substituent such as methyl, fluoro, or bromo group at the *para*-position of the benzene ring in the amino group decreased the reactivity, a longer <sup>55</sup> reaction time (20-30 h) being necessary to obtain the corresponding 1-ethynyl-isoindolines in high yields with a high enantioselectivity (Table 2, entries 1-6). The highest enantioselectivity was achieved in the reaction of 1d as a substrate by using L5 (Table 2, entry 8). After one 60 recrystallization of crude cyclic product, the enantiomerically pure 2d was isolated and its absolute configuration (1R) was determined by X-ray analysis (Figure 1).<sup>13</sup>

Next, we investigated the nature of substituent on the aromatic scaffold linking the propargylic acetate. Typical <sup>65</sup> results are shown in Scheme 3. The introduction of a fluoro group at the 5-position and two methoxy groups at the 4- and 5-positions substantially increased the enantioselectivity under the same reaction conditions.

 Table 2.
 Intramolecular propargylic amination of 1 in the presence of chiral copper complexes.<sup>a</sup>



<sup>a</sup> Reactions of **1** (0.2 mmol) in the presence of CuOTfál/<sub>2</sub>C<sub>6</sub>H<sub>6</sub> (0.01 mmol), **L4** or **L5** (0.02 mmol), and <sup>i</sup>Pr<sub>2</sub>NEt (0.24 mmol) were carried out in MeOH at 0 ¡C. <sup>b</sup> Isolated yield. <sup>c</sup> Determined by HPLC.

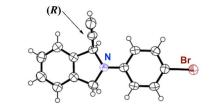
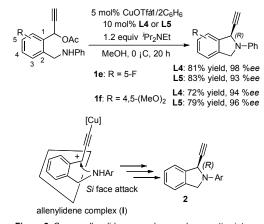


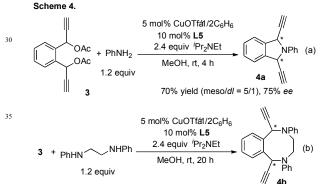
Figure 1. Ortep drawing of optically active 2d.

Scheme 3.



As described in our previous work, the intermolecular propargylic amination proceeded via copper-allenylidene complex (I),5,6,14 which was generated from the copper-115 pybox complex with the propargylic acetate. At present, we consider that the intramolecular amination also proceeds via a similar reaction pathway. The absolute configuration at the propargylic position in **2** indicates that the intramolecular attack of an amino group on the cationic  $\gamma$ -carbon in **I** occurs from the *Si* face (Figure 2).

- <sup>s</sup> The successful results of the intramolecular cyclic amination prompted us to investigate double propargylic amination including sequential inter- and intra-molecular amination (Scheme 4). The reaction of 1,1'-(1,2-phenylene)bis(prop-2-yne-1,1-diyl) diacetate (**3**) with aniline in methanol
- <sup>10</sup> at room temperature in the presence of 5 mol% of CuOTf  $1/2(C_6H_6)$  and 10 mol% of L5 proceeded smoothly to give 1,3-di(ethynyl)-2-phenylisoindoline (4a) in 70% yield as a mixture of two diastereoisomers (*meso*-isomer/*dl*-isomer = 5/1) (Scheme 4 (a)). The minor *dl*-isomer was obtained with
- 15 75%ee. On the other hand, the reaction of **3** with N, N'diphenylethane-1,2-diamine under the same reaction conditions afforded 1,6-diethynyl-2,5-diphenyl-1,2,3,4,5,6hexahydrobenzo[f][1,4]diazocine (**4b**) in 68% yield as a mixture of two diastereoisomers (*meso*-isomer/*dl*-isomer =
- $_{20}$  8/1) (Scheme 4 (b)). The minor *dl*-isomer was obtained with 66%*ee*. The low selective formation of *dl*-isomers in the both reaction systems indicates that the first intermolecular amination of **3** took place with only a low enantioselectivity. This low selectivity was not surprising based on the results
- <sup>25</sup> found by van Maarseveen and co-workers in the intermolecular amination with primary aniline by using Ph-pybox.<sup>6</sup>





In summary, we have disclosed the copper-catalyzed intramolecular propargylic amination of propargylic acetates bearing an amine moiety at a suitable position to give optically active 1-ethynyl-isoindolines. In the present <sup>45</sup> reaction system, copper-pybox complexes have been found to work as effective catalysts toward the propargylic amination (up to 98%*ee*). We believe that the present method provide a useful synthetic approach to the enantioselective preparation of optically active nitrogen containing heterocyclic <sup>50</sup> compounds with an ethynyl group at the  $\alpha$ -position with a high enantioselectivity as an application of the copper-catalyzed propargylic amination. Further studies on the transition metal-catalyzed propargylic substitution reactions

#### 55 Notes and references

are currently in progress.

40

Institute of Engineering Innovation, School of Engineering, The University of Tokyo, Yayoi, Bunkyo-ku, Tokyo, 113-8656, Japan. Fax: (+81)3-5841-1175; E-mail: ynishiba@sogo.t.u-tokyo.ac.jp † Electronic Supplementary Information (ESI) available.

- <sup>60</sup> 1 For reviews, see: (a) M. Chrzanowska and M. D. Rozwadowska, *Chem. Rev.*, 2004, **104**, 3341; (b) Y.-G. Zhou, *Acc. Chem. Res.*, 2007, **40**, 1357; (c) S. Anas and H. B. Kagan, *Tetrahedron: Asymmetry*, 2009, **20**, 2193; (d) M. Ahamed and M. H. Todd, *Eur. J. Org. Chem.*, 2010, 5935; (e) V. Sridharan, P. A. Suryavanshi and J. C. Menéndez, *Chem. Rev.*, 2011, **111**, 7157.
- For enantioselective synthesis of isoindolines, see: (a) Y. Sato, T. Nishimata and M. Mori, *J. Org. Chem.*, 1994, **59**, 6133; (b) Y. Sato, T. Nishimata and M. Mori, *Heterocycles*, 1997, **44**, 443; (c) D. Enders, A. A. Narine, F. Toulgoat and T. Bisschops, *Angew. Chem.*,
- Int. Ed., 2008, 47, 5661; (d) C. Wang, X.-H. Chen, S.-M. Zhou and L.-Z. Gong, Chem. Commun., 2010, 46, 1275; (e) S. Takizawa, N. Inoue, S. Hirata and H. Sasai, Angew. Chem., Int. Ed., 2010, 49, 9725; (f) R. Morán-Ramallal, V. Gotor-Fernández, P. Laborda, F. J. Sayago, C. Cativiela and V. Gotor, Org. Lett., 2012, 14, 1696.
- 75 3 For our recent reviews, see: (a) Y. Miyake, S. Uemura and Y. Nishibayashi, *ChemCatChem*, 2009, 1, 342; (b) Y. Nishibayashi, *Synthesis*, 2012, 44, 489.
- 4 For recent reviews by other research groups, see: (a) R. J. Detz, H. Hiemstra and J. H. van Maarseveen, *Eur. J. Org. Chem.*, 2009, 6263;
- (b) C.-H. Ding and X.-L. Hou, *Chem. Rev.*, 2011, 111, 1914; (c) O. Debleds, E. Gayon, E. Vrancken and J.-M. Campagne, *Beilstein J. Org. Chem.*, 2011, 7, 866; (d) E. B. Bauer, *Synthesis*, 2012, 44, 1131.
- 5 For our recent papers of enantioselective propargylic amination, see: (a) G. Hattori, H. Matsuzawa, Y. Miyake and Y. Nishibayashi,
- Angew. Chem., Int. Ed., 2008, 47, 3781; (b) G. Hattori, A. Yoshida, Y. Miyake and Y. Nishibayashi, J. Org. Chem., 2009, 74, 7603; (c) G. Hattori, Y. Miyake and Y. Nishibayashi, ChemCatChem, 2010, 2, 155; (d) G. Hattori, K. Sakata, H. Matsuzawa, Y. Tanabe, Y. Miyake and Y. Nishibayashi, J. Am. Chem. Soc., 2010, 132, 10592; (e) A.
- 90 Yoshida, M. Ikeda, G. Hattori, Y. Miyake and Y. Nishibayashi, Org. Lett., 2011, 13, 592; (f) A. Yoshida, G. Hattori, Y. Miyake and Y. Nishibayashi, Org. Lett.; 2011, 13, 2460.
- 6 For recent papers of enantioselective propargylic amination reported by van Maarseveen and co-workers, see: (a) R. J. Detz, M. M. E.
- 95 Delville, H. Hiemstra and J. H. van Maarseveen, *Angew. Chem., Int. Ed.*, 2008, **47**, 3777; (b) R. J. Detz, Z. Abiri, R. le Griel, H. Hiemstra and J. H. van Maarseveen, *Chem. Eur. J.*, 2011, **17**, 5921.
- 7 For recent papers of enantioselective propargylic amination reported by other research groups, see: (a) C. Zhang, Y.-H. Wang, X.-H. Hu,
- Z. Zheng, J. Xu and X.-P. Hu, Adv. Synth. Catal., 2012, 354, 2854;
  (b) T. Mino, H. Taguchi, M. Hashimoto and M. Sakamoto, Tetrahedron: Asymmetry, 2013, 24, 1520.
- 8 (*R*)-Cl-MeO-biphep = (*R*)-5,5'-dichloro-6,6'-dimethoxy-2,2'bis(diphenylphosphino)-1,1'-biphenyl: (a) R. R. Huddleston, H.-Y.
  <sup>105</sup> Jang and M. J. Krische, J. Am. Chem. Soc., 2003, **125**, 11488; (b) H.-Y. Jang, F. W. Hughes, H. Gong, J. Zhang, J. S. Brodbelt and M. J.
  - Krische, J. Am. Chem. Soc., 2005, **127**, 6174; (c) J. U. Rhee and M. J. Krische, J. Am. Chem. Soc., 2006, **128**, 10674; (d) E. Skucas, J. R. Kong and M. J. Krische, J. Am. Chem. Soc., 2007, **129**, 7242.
- <sup>110</sup> 9 (*R*)-binap = (*R*)-2,2'-bis(diphenylphosphino)-1,1'-binaphthyl: R. Noyori and H. Takaya, *Acc. Chem. Res.*, 1990, **23**, 345 and references therein.
- 10 (*R*)-segphos = (*R*)-5,5'-bis(diphenylphosphino)-4,4'-bi-1,3benzodioxole: H. Shimizu, I. Nagasaki, K. Matsumura, N. Sayo and T. Saito, *Acc. Chem. Res.*, 2007, **40**, 1385 and references therein.
  - 11 pybox = Pyridine-2,6-bis(oxazolines): G. Desimoni, G. Faita and P. Quadrelli, *Chem. Rev.*, 2003, **103**, 3119.
  - 12 For a recent review on bis(oxazoline) ligands, see: G. Desimoni, G. Faita and K. A. Jørgensen, *Chem. Rev.*, 2006, **106**, 3561.
- 120 13 See  $ESI^{\dagger}$  for experimental details.
- 14 (a) The copper-allenylidene complexes have not yet been isolated and characterized until now although silver- and gold-allenylidene complexes have already been reported by Bertrand and Hashmi, respectively. (b) M. Asay, B. Donnadieu, W. W. Schoeller and G. Bertrand, *Angew. Chem., Int. Ed.*, 2009, **48**, 4796; (c) M. M. Hansmann, F. Rominger and A. S. K. Hashmi, *Chem. Sci.*, 2013, **4**, 1552.