RSC Advances



This is an *Accepted Manuscript*, which has been through the Royal Society of Chemistry peer review process and has been accepted for publication.

Accepted Manuscripts are published online shortly after acceptance, before technical editing, formatting and proof reading. Using this free service, authors can make their results available to the community, in citable form, before we publish the edited article. This Accepted Manuscript will be replaced by the edited, formatted and paginated article as soon as this is available.

You can find more information about *Accepted Manuscripts* in the **Information for Authors**.

Please note that technical editing may introduce minor changes to the text and/or graphics, which may alter content. The journal's standard <u>Terms & Conditions</u> and the <u>Ethical guidelines</u> still apply. In no event shall the Royal Society of Chemistry be held responsible for any errors or omissions in this *Accepted Manuscript* or any consequences arising from the use of any information it contains.

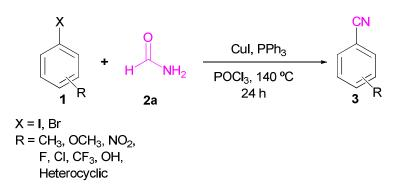


www.rsc.org/advances

Copper catalyzed nitrile synthesis from aryl halides using formamide as a nitrile source

Ashok B. Khemnar and Bhalchandra M. Bhanage*

Department of Chemistry, Institute of Chemical Technology, Matunga, Mumbai- 400019, India



A simple and efficient protocol has been developed for nitrile synthesis from aryl halides in the presence of inexpensive and easily available copper catalyst along with triphenyl phosphine ligand. Cite this: DOI: 10.1039/c0xx00000x

www.rsc.org/xxxxx

ARTICLE TYPE

RSC Advances Accepted Manuscript

Copper catalyzed nitrile synthesis from aryl halides using formamide as a nitrile source

Ashok B. Khemnar and Bhalchandra M. Bhanage*

Received (in XXX, XXX) Xth XXXXXXX 20XX, Accepted Xth XXXXXXXX 20XX 5 DOI: 10.1039/b000000x

Copper iodide/triphenylphosphine catalyzed simple and efficient protocol has been developed for cyanide free cyanation of aryl halide using formamide as a cyanide source. The reaction works well to furnish aryl nitriles using ¹⁰ inexpensive and easily available copper catalyst with triphenyl phosphine and phosphorus oxychloride. Under the optimized reaction conditions, variety of electron-donating and electron-withdrawing aryl halides were efficiently converted into the respective nitriles in moderate to excellent ¹⁵ yields.

Introduction

The aryl nitriles are important building blocks in pharmaceuticals, agrochemicals, heterocycles, natural products, therapeutic drugs, pigments etc.¹ In addition, nitriles are easily

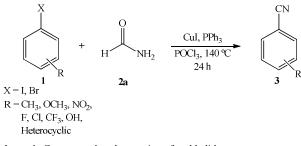
- ²⁰ transformed into variety of functional groups like amines, aldehydes, amides, ketones, tetrazoles, carboxylic acids and amidines.² The well known method for the nitrile synthesis is the transition metal catalysed cyanation of aryl halide. Conventionally, nitriles were synthesized by Sandmeyer and
- ²⁵ Rosenmund-von Braun reactions using stoichiometric amount of CuCN at 150–250 °C.³ Whereas, industrially more preferred method for the nitrile synthesis involves the reaction of toluene derivatives with oxygen and ammonia at 300–550 °C using fixedbed heterogeneous catalyst i.e. ammoxidation.⁴ Subsequently, the
- ³⁰ cyanation of aryl halides were also carried out by using different cyanation reagent such as KCN,⁵ Zn(CN)₂,⁶ CuCN,⁷ NaCN⁸ and acetone cyanohydrins.⁹ Furthermore, some groups have reported the formation of nitriles by using nickel, copper and palladium catalyst.¹⁰ Although, these protocols have various applications,
- ³⁵ they suffer from one or more drawbacks such as limited substrate scope, harsh reaction conditions, metal cyanides as cyanide source and liberation of hazardous gases limiting their applications. Next, the non toxic trimethylsilyl cyanide was also explored as a cyanide source for the cyanation reaction.¹¹
- 40 However; the trimethylsilyl cyanide was prepared by using metal

^a Department of Chemistry, Institute of Chemical Technology, Matunga, Mumbai-400019. India.

Tel.: +91-22-33612601; fax: +91-22-33611020;

45 E-mail: bm.bhanage@gmail.com, bm.bhanage@ictmumbai.edu.in † Electronic Supplementary Information (ESI) available: [details of any supplementary information available should be included here]. See DOI: 10.1039/b000000x/ cyanide source. In addition, it is highly moisture sensitive and 50 produces hydrogen cyanide by-product which limits its application for the nitrile synthesis.

Recently, the cyanation of various organic moieties were also carried out by C-H activation using metal cvanide source, but the formation of cyano complex causes metal poisoning which is 55 undesirable.¹² Hence, a simple and efficient protocol for the transformation of aryl halides into the corresponding nitriles is highly desirable. The progress towards more sustainable protocol for nitrile synthesis had been made from aryl halides.13 Subsequently, some groups have developed a metal cyanide free 60 cyanation for nitrile synthesis.¹⁴ In this context, we have recently reported the nitrile synthesis from aryl halides using palladium and rhodium catalyst along with xantphos ligand.¹⁵ In continuation of our interest, herein we report an cost efficient and attractive protocol for the synthesis of nitriles from aryl halides 65 using inexpensive and easily available copper catalyst along with triphenyl phosphine ligand. The protocol sounds to be more economical as it circumvents the use of expensive noble metal catalyst and phosphine ligands like xantphos.



70 Scheme 1: Copper catalyzed cyanation of aryl halide

Results and discussion

The reaction of 4-iodotoluene (1a) with formamide (2a) using copper catalyst and phosphine ligand was chosen as a model reaction for the optimization study. The results are summarized in 75 Table 1. Initially, we have screened various copper precursors such as CuI, CuBr, CuCl, CuO, CuBr₂, Cu(OAc)₂.H₂O and CuSO₄.5H₂O for cyanation of 1a (Table 1, entries 1–7), in which CuI was found to be the best catalyst providing an excellent yield of the desired product *p*-tolunitrile (3a) (Table 1, entry 1). The 80 reaction selectively provided the desired nitrile product and aldehyde formation was not observed. However, the catalysts like CuBr, CuCl, CuO, CuBr₂ furnished the *p*-tolunitrile (3a) in moderate to good yield (Table 1, entries 2-5). Whereas, Cu(OAc)₂.H₂O and CuSO₄.5H₂O were ineffective (Table 1, entries 6-7). The product formation was not observed in the absence of catalyst (Table 1, entry 8).

5 Table 1: Optimisation of reaction conditions for nitrile synthesis^a

0 II

	T I	lyst, ligand Cl ₃ , 140 ℃	
	$H NH_2$	24 h	
1a	2a	2	3a
Entry	Catalyst	Ligand	Yield
	(mol%)	(mol%)	(%) ^b
1	CuI	PPh ₃	85 (00) ^c
2	CuBr	PPh ₃	69
3	CuCl	PPh ₃	74
2 3 4	CuO	PPh ₃	42
5	CuBr ₂	PPh ₃	35
6	Cu(OAc) ₂ .H ₂ O	PPh ₃	N.R.
7	CuSO ₄ .5H ₂ O	PPh ₃	N.R.
8	-	PPh ₃	N.R.
9	CuI	xantphos	52
10	CuI	DPPF	35
11	CuI	DPPM	N.R.
12	CuI	DPPE	N.R.
13	CuI	DPPP	N.R.
14	CuI	DPPB	N.R.
15	CuI	$P(t-Bu)_3$	10
16	CuI	-	N.R.
17 ^d	CuI	PPh ₃	48
18 °	CuI	PPh ₃	87
19 ^f	CuI	PPh ₃	69
^a Reaction conditions: 4-jodotoluene (1 mmol) formamide (10 mL mmol ⁻			

Reaction conditions: 4-iodotoluene (1 mmol), formamide (10 mLmmol ¹), catalyst (20 mol%), ligand (20 mol%), POCl₃ (2 mmol), 24 h, 140 °C,

10 N₂ atmosphere. ^b GC yield. ^c aldehyde product. ^d 120 °C. ^e 30 h. ^f 18 h.

 $PPh_3 = triphenylphosphine.$

Xantphos = 4,5-bis(diphenylphosphino)-9,9-dimethylxanthene.

DPPF = 1,1'-bis(diphenylphosphanyl)ferrocene.

DPPM = 1,1-bis(diphenylphosphino)methane.

- 15 DPPE = 1,2-bis(diphenylphosphino)ethane.
- DPPP = 1,3-bis(diphenylphosphino)propane. DPPB = 1,4-bis(diphenylphosphino)butane.

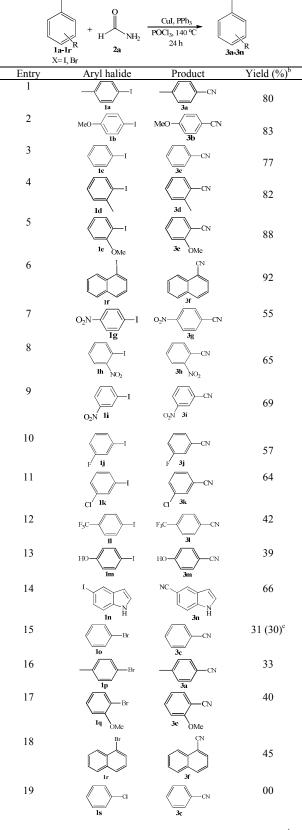
We further studied the effect of various phosphine ligands like

- P(t-Bu)₃, xantphos, DPPF, DPPM, DPPE, DPPP and DPPB on 20 reaction outcome (Table 1, entries 9-15). Among the various screened ligands, PPh₃ was found to be the best ligand (Table 1, entry 1). However, reaction did not proceed in the absence of ligand (Table 1, entry 16). Next, we have investigated the effect of reaction temperature and time for the effective progress of the
- 25 reaction. It was observed that the yield of the desired product decreased with decreasing the reaction temperature from 140 to 120 °C (Table 1, entry 17). Hence, the optimum temperature for the nitrile synthesis was found to be 140 °C. Whereas, no significant change in the yield of desired product was observed
- 30 with increasing the reaction time upto 30 h (Table 1, entry 18). While, decreasing the reaction time from 24 h to 18 h resulted in low yield of 3a (Table 1, entry 19). It shows that 24 h was an optimum time required for the completion of cyanation reaction. Subsequently, the reactions were carried out to study the effect of
- 35 ligand and catalyst loading, it was found that 20 mol% catalyst along with 20 mol% ligand provided maximum yield of 3a (Table 1, entry 1).

Thus, the optimized reaction parameters for nitrile synthesis were aryl halide (1a, 1 mmol), formamide (10 mLmmol⁻¹), 40 copper catalyst (20 mol%), ligand (20 mol%), 140 °C, 24 h.

2 | Journal Name, [year], [vol], 00-00

Table 2: Substrate study for nitrile synthesis^a



^a Reaction conditions: aryl halide (1 mmol), formamide (10 mLmmol⁻¹), CuI (20 mol%), PPh3 (20 mol%), POCl3 (2 mmol), 24 h, 140 °C, N2 45 atmosphere. b Isolated yield. c Temp. 150 °C.

65

70

85

95

100

105

In order to broaden the scope of the developed protocol, a wide range of aryl halides were examined for the synthesis of nitrile derivatives (Table 2). The aryl halides containing the electron

- ⁵ donating as well as electron withdrawing substituents were compatible under the optimized reaction condition and provided good to excellent yield of the corresponding nitriles. It was observed that iodobenzene reacts with formamide and provided desired product benzonitrile (**3c**) in 77% yield (Table 2, entry 3).
- ¹⁰ When the reaction was performed by using 1-iodonaphthalene (**1f**) excellent yield of the desired product 1-Naphthonitrile (**3f**) was obtained (Table 2, entry 6). The aryl halides with *ortho* substituents furnished the good yield as compared to *para* substituted aryl halides under the present reaction condition
- ¹⁵ (Table 2, entries 1, 2, 4, 5 and 7–8). The less reactive aryl halides with electron withdrawing substituents 1g, 1h, 1i also provided the corresponding products 3g, 3h, 3i in good to moderate yield (Table 2, entries 7–9). The halo substituted aryl halides 1j, 1k, 1l furnished the respective products 3j, 3k, 3l in a moderate yield
- ²⁰ (Table 2, entries 10–12). The *p*-hydroxy iodobenzene (**1m**) also gave 39% yield of *p*-hydroxy benzonitrile (**3m**) (Table 2, entry 13). Next, the heteroaromatic halide 5-iodo-1H-indole (**1n**) provided the desired nitrile product 1H-Indole-5-carbonitrile (**3n**) in good yield (Table 2, entry 14). Furthermore, the developed
- ²⁵ catalytic system was also applied to less reactive aryl bromide derivatives (Table 2). Interestingly, the various aryl bromide derivatives furnished the corresponding nitriles in moderate yield (Table 2, entries 15–18). However, aryl chloride does not work under the optimised reaction conditions (Table 2, entry 19).

30 Conclusion

A simple and efficient catalytic system has been developed for the selective cyanation of aryl halides. The present protocol requires inexpensive and easily available copper iodide catalyst along with triphenyl phosphine ligand for the nitrile synthesis.

³⁵ The developed methodology tolerates wide range of electron donating as well as electron withdrawing functional groups and provides the respective nitrile products in moderate to excellent yield under the optimized reaction conditions.

Acknowledgements

⁴⁰ The author A. B. Khemnar is greatly thankful to the Council of Scientific and Industrial Research (CSIR), India for providing senior research fellowship (SRF).

Notes and references

- a) D. E. Uehling, S. S. Nanthakumar, D. Croom, D. L. Emerson, P.
 P. Leitner, M. J. Luzzio, G. McIntyre, B. Morton, S. Profeta, J.
 Sisco, D. D. Sternbach, W.-Q. Tong, A. Vuong, J. M. Besterman, J. Med. Chem. 1995, 38, 1106–1118; b) V. C. O. Njar, A. M. H.
 Brodie, Drugs 1999, 58, 233–255; c) J. S. Miller, J. L. Manson, Acc. Chem. Res. 2001, 34, 563–570; d) D. Sriram, P. Yogeeswari,
- 50 Medicinal Chemistry, Pearson Education: Munchen, 2007, p 35; e) M. B. Smith, J. March, March's Advanced Organic Chemistry, Reactions, Mechanisms, and Structure, 6th ed.; Wiley: Hoboken, NJ, 2007.
- 2.a) Z. Rappoport, The Chemistry of the Cyano Group, Interscience
 Publishers, New York, 1970; b) H. Ohno, A. Mori, S. Inoue, *Chem.*
 - Lett. 1993, 375–378; c) F. F. Fleming, Q. Wang, Chem. Rev. 2003,

This journal is © The Royal Society of Chemistry [year]

103, 2035–2077; d) P. Anbarasan, T. Schareina, M. Beller, *Chem. Soc. Rev.* 2011, **40**, 5049–5067.

- a) K. W. Rosenmund, E. Struck, *Ber. Chem. Dtsch. Chem. Ges.* 1919, 2, 1749–1756; b) T. Sandmeyer, *Chem. Ber.* 1884, 17, 2650– 2653; c) T. Sandmeyer, *Chem. Ber.* 1885, 18, 1492–1496.
- a) A. C. Stevenson, *Ind. Eng. Chem.* 1949, 41, 1846–1851; b) W. I. Denton, R. B. Bishop, H. P. Caldwell, H. D. Chapman, *Ind. Eng. Chem.* 1950, 42, 796–800.
- a) B. A. Anderson, E. C. Bell, F. O. Ginah, N. K. Harn, L. M. Pagh, J. P. Wepsiec, *J. Org. Chem.* 1998, **63**, 8224–8228; b) C. Yang, J. M. Williams, *Org. Lett.* 2004, **6**, 2837–2840; c) H.-J. Cristau, A. Ouali, J.-F. Spindler, M. Taillefer, *Chem. Eur. J.* 2005, **11**, 2483–2492.
- a) M. Alterman, A. Hallberg, J. Org. Chem. 2000, 65, 7984–7989;
 b) R. Chidambaram, *Tetrahedron Lett.* 2004, 45, 1441–1444; c) F. G. Buono, R. Chidambaram, R. H. Mueller, R. E. Waltermire, Org. Lett. 2008, 10, 5325–5328.
- a) T. Sakamoto, K. Ohsawa, J. Chem. Soc. Perkin Trans. 1 1999, 2323–2326; b) A. J. Allentoff, B. Markus, T. Duelfer, A. Wu, L. Jones, G. Ciszewska, T. Ray, J. Labelled Compd. Radiopharm. 2000, 43, 1075–1085.
- a) J. Zanon, A. Klapars, S. L. Buchwald, J. Am. Chem. Soc. 2003, 125, 2890–2891; b) A. V. Ushkov, V. V. Grushin, J. Am. Chem. Soc. 2011, 133, 10999–11005.
- a) M. Sundermeier, A. Zapf, M. Beller, *Angew. Chem. Int. Ed.* 2003, 42, 1661–1664; b) T. Schareina, A. Zapf, A. Cotte, M. Gotta, M. Beller, *Adv. Synth. Catal.* 2011, 353, 777–780.
- a) M. Sundermeier, A. Zapf, M. Beller, *Eur. J. Inorg. Chem.* 2003, 3513–3526; b) R. K. Arvela, N. E. Leadbeater, *J. Org. Chem.* 2003, 68, 9122–9125; c) L. Cassar, S. Ferrara, M. Foa, *Adv. Chem. Ser.* 1974, 132, 252–273; d) J. Kim, J. Choi, K. Shin, S. Chang, *J. Am. Chem.Soc.* 2012, 134, 2528–2531.
- 11. Y. Ren, C. Dong, S. Zhao, Y. Sun, J. Wang, J. Ma, C. Hou, *Tetrahedron Lett.* 2012, **53**, 2825–2827.
- a) T. Dohi, K. Morimoto, Y. Kiyono, H. Tohma, Y. Kita, Org. Lett. 2005, 7, 537–540; b) M. Sundermeier, A. Zapf, S. Mutyala, W. Baumann, J. Sans, S. Weiss, M. Beller, Chem. Eur. J. in press; c) X. Jia, D. Yang, W. Wang, F. Luo, J. Cheng, J. Org. Chem. 2009, 74, 9470–9474; d) X. Jia, D. Yang, S. Zhang, J. Cheng, Org. Lett. 2009, 11, 4716–4719.
- a) Q. Wen, J. Jin, Y. Mei, P. Lu, Y. Wang, *Eur. J. Org. Chem.* 2013, 4032–4036; b) Z. Shu, Y. Ye, Y. Deng, Y. Zhang, J. Wang, *Angew. Chem. Int. Ed.* 2013, **52**, 10573–10576.
- a) J. Kim, S. Chang, J. Am. Chem. Soc. 2010, 132, 10272–10274;
 b) G. Zhang, X. Ren, J. Chen, M. Hu, J. Cheng, Org. Lett. 2011,
 13, 5004–5007; c) J. Kim, H. Kim, S. Chang, Org. Lett. 2012, 14,
 3924–3927; d) C. Pan, H. Jin, P. Xu, X. Liu, Y. Cheng, C. Zhu, J. Org. Chem. 2013, 78, 9494–9498; e) D. K. T. Yadav, B. M. Bhanage, Eur. J. Org. Chem. 2013, 5106–5110.
- a) D. N. Sawant, Y. S. Wagh, P. J. Tambade, K. D. Bhatte, B. M. Bhanage, *Adv. Synth. Catal.* 2011, **353**, 781–787; b) A. B. Khemnar, D. N. Sawant, B. M. Bhanage, *Tetrahedron Lett.* 2013, **54**, 2682–2684.