ChemComm

Accepted Manuscript



This is an *Accepted Manuscript*, which has been through the Royal Society of Chemistry peer review process and has been accepted for publication.

Accepted Manuscripts are published online shortly after acceptance, before technical editing, formatting and proof reading. Using this free service, authors can make their results available to the community, in citable form, before we publish the edited article. We will replace this Accepted Manuscript with the edited and formatted Advance Article as soon as it is available.

You can find more information about *Accepted Manuscripts* in the **Information for Authors**.

Please note that technical editing may introduce minor changes to the text and/or graphics, which may alter content. The journal's standard <u>Terms & Conditions</u> and the <u>Ethical guidelines</u> still apply. In no event shall the Royal Society of Chemistry be held responsible for any errors or omissions in this *Accepted Manuscript* or any consequences arising from the use of any information it contains.



www.rsc.org/chemcomm

ARTICLE TYPE

Self-sorting of Dynamic Metallosupramolecular Libraries DMLs via **Metal-Driven Selection**

Istvan Kocsis,^{*a,b*} Dan Dumitrescu,^{*a*} Yves-Marie Legrand,^{*a*} Arie van der Lee,^{*a*} Ion Grosu^{*b*} and Mihail Barboiu*^a

Received (in XXX, XXX) 1st January 2007, Accepted 1st January 2007 First published on the web 1st January 2007 5 DOI: 10.1039/b000000x

"Metal-driven" selection between finite mononuclear and polymeric metallosupramolecular species can be quantitatively achieved in solution and in crystalline state via coupled coordination/stacking interactional algorithms within Dynamic

10 Metallosupramolecular Libraries- DMLs.

Self-organization of metallosupramolecular architectures is based on the implementation of ligands and of metal ions mutually reading out the structural information through the interactional algorithms.¹ Multiple constitutional interactions^{2,3}

- 15 shed light on strategies used to dynamically drive the coordination (molecular) and the self-assembly (supramolecular) processes under the pressure of interactional algorithms (i.e. stacking, H-bond, etc.), toward complex systems: double helices,⁴ grids,⁵ borromean rings,⁶ capsules⁷, polygons,⁸ zippers,⁹ etc.
- ²⁰ We have recently demonstrated that simple/double level Dynamic Metallosupramolecular Libraries- DMLs can be generated via ligand and ligand/imine reversible exchanges. The metal ion coordination is positioning the ligands in close proximity. It results that reversible molecular imine exchanges and
- 25 supramolecular non-covalent interactions may synergetically occur within a restricted interactional space, defined by the coordination geometry around the metal centers.¹⁰⁻¹² A rather unconventional and so far partially uncharted option for information storage is the multiple coding, offered by ligands in 30 the process of simultaneous coordination with mixtures of metal
- cations, producing DMLs of mononuclear and polynuclear components containing distinct metal ions.5e

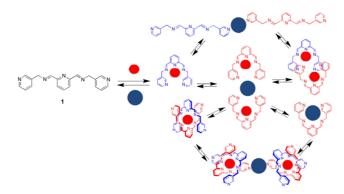


Figure 1. Dynamic Metallosupramolecular Library generated on simultaneous addition of two metal ions to ligand 1 which could be selectively expressed as an independent (linear) or interfering (cross-over) combination of the above coordination events.

It is reminiscent to a morphologically dynamic polyimine system can be switched between two macrocyclclic and polymeric ⁴⁰ constitutional states via metal ion-coordination.¹²

Such competitive constitutional equilibria may be generated by employing ligand 1 and mixtures of metal ions in order to generate all possible interconverting combinations and geometries. It might allow the self-selection of a metal-ion 45 specific constituent from an equilibrating collection of finite mononuclear and polymeric metallosupramolecular species (Fig. 1). The ligand 1 under conditions in which available pseudo-terpyridine (terpy) and pyridine side -arm (py) coordination sites can be involved respectively in the 50 octahedral and linear coordination binding events of the metal ions, depending on experimental condition such as: metal ion nature, concentration, ligand: metal molar ratio, etc (Fig. 1).

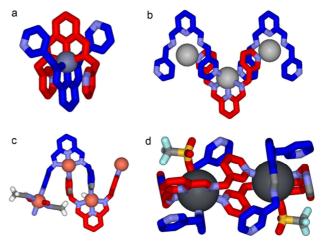


Figure 2. Crystal structure (stick representation) of the ligand 1-55 complexes a) $1_2 Zn^{2+}$, b) $1Ag^+$, c) $1Cu^{2+}$ and d) 1_2Pb^{2+} . The metal ions are shown as blue (Zn²⁺), light grey (Ag⁺) red-brown (Cu²⁺) and grey Pb²⁺ spheres. The non-coordinating Tf anions and the H-atoms have been omitted for clarity.

This is revealed by the structurally different architectures 60 obtained with different metal ions (Fig. 2, see a detailed description of the X-ray structures in ESI):

a) In the crystal of the Zn^{2+} complex, two ligands 1 are strongly intertwined stabilizing a duplex superstructure, 1_2 Zn²⁺ (Fig. 2a). The relative position of the duplex ligands 65 allows an internal overlap between the pyridyl moieties and the central pyridine moiety. Attempts to crystallize the monoligand complex 1Zn²⁺ failed, as previously observed for similar ligands,^{11b} proving the high stability of the duplex

structure 1_2Zn^{2+} . Only monocrystals of the duplex, 1_2Zn^{2+} with no formation of any other solid phase can be obtained from stoichiometric binary mixtures ($1:Zn^{2+} 1:>1$, mol:mol).

- b) In the crystal of Ag^+ (Fig. 2b) and Cu^{2+} (Fig. 2c) ⁵ complexes the two ligands 1 and two metal ions form the dimeric self-complementary molecular clefts,^{9a,b} each [1Ag⁺] or [1Cu²⁺] entity being slotted into the other. The Ag⁺ and Cu²⁺ cations are coordinated by one terpy unit of the ligand **a** and by the two (Ag⁺) and respectively one (Cu²⁺) pyridine
- and by the third (rg) and tespenter) one (ear) pyramic roside-arm(s) of vicinal ligands **a'**. While the Ag^+ metal ions preserve the rare pentacoordinated geometry, resulting in the formation of a polymeric complex, the Cu²⁺ ions exist in two different geometries: the inner two cleft-structuring Cu²⁺ ions possess pentacoordinating donor sets Cu²⁺(Terpy:Py:H₂O) and 15 the outer two Cu²⁺ are ligated by the second pyridine side
- arm, two AcCN and two H₂O molecules.
 c) The X-ray structural analysis of 1₂Pb²⁺ crystals revealed the octacoordinated Pb²⁺(Terpy₂:Py:CF₃SO₃) cations, by two ligands of 1, resulting in the formation of the duplex
- ²⁰ superstructure, 1_2Pb^{2+} (Fig. 2d). In the crystal, we observe the formation of dimers between 1_2Pb^{2+} duplexes, each mononuclear complex being closely packed with the neighboring one via coordination of the Pb²⁺ to one pyridine arm of vicinal ligands.

²⁵ The X-ray crystallographic results allow the following conclusions to be made :

- 1) In term of constitutional diversity the mononuclear, 1_2Zn^{2+} , dinuclear $[1_2Pb^{2+}]_2$ $[1Ag^+]_n$ and polymeric $[1Cu^{2+}]_2$ metallosupramolecular architectures represent attractive
- $_{30}$ arrays accessible in a single operational step by the combination of distinct metal-coordination behaviours and stabilized by π - π stacking interactions.

2) The ligand 1 is an excellent candidate for the generation of DMLs over a wide range of ligand:metal ion ratios and ³⁵ mixtures, resulting in the virtual formation of interexchanging equilibrating mixture of low-nuclear and polymeric species, from which the most stable constitutional states can be selected in solution and in the solid state by specific coordination/morphological information algorithms *via* the ⁴⁰ kinetically irreversible processes.¹⁰⁻¹²

Within this context, mixtures of $1:Zn^{2+}$ and $1:Ag^+$ in 2:1 and 1:1 ratios (mol:mol) in CD₃CN, result in the formation of inter-exchanging species in solution: $1_2Zn^{2+} / 1_2Ag^+ / [1Ag^+]_n$ and $1_2Zn^{2+} / 1Zn^{2+} / [1Ag^+]_n$, respectively, as proved by the

- ⁴⁵ ¹H-NMR (Fig. 3) and ESI-MS spectra (ESI). In all the cases, the reaction take place within 1 min. and the resulting mixtures would not change even when left for prolonged time to react or if heated. Crystals of 1_2Zn^{2+} and $[1Ag^+]_n$ suitable for X-ray analysis were formed also within minutes from ⁵⁰ CD₃CN solutions of $1:Zn^{2+}$ 2:1 and $1:Ag^+$ 1:1 mixtures,
- respectively. Things became interesting when the 1_2Zn^{2+} and $[1Ag^+]_n$ complexes are the unique crystallizing compounds from the reaction mixtures of $1:Zn^{2+}$ 1:1 and $1:Ag^+$ 2:1, stoichiometries, containing the products $1Zn^{2+}$ and 1_2Ag^+ in
- ⁵⁵ solution, as proved by ESI-MS spectrometry. The crystals $[\mathbf{1}Ag^+]_n$ that formed under sub-stoichiometry when adding 0.5 eq. of Ag^+ prove that octahedral coordination of silver is enthalpically disvafored to the pentacoordinated one, probably

more stabilized via π - π stacking interactions between central ⁶⁰ pyridine of **1** and pyridine pendant arms. Then, we evaluated the selectivity of the ligand **1** towards a mixture of $Zn^{2+}/Ag^+/Pb^{2+}$ metal ions at different stoechiometries:

a) Interestigly enough, the NMR spectra of the solutions of $1:Zn^{2+}:Ag^+$ and $1:Zn^{2+}:Pb^{2+}$ 2:1 :1, mol : mol : mol, show ⁶⁵ exclusive formation after 3 minutes of the 1_2Zn^{2+} complex with no traces of the 1_2Ag^+ (Fig. 3a) and $[1_2Pb^{2+}]_2$ complexes, which further crystalized as 1_2Zn^{2+} (see condition in SI). Moreover if 1 mol of Zn^{2+} is added to the precipitated formed in a $1:Ag^+:Pb^{2+}$ 2:1 :1, mol : mol : mol CD₃CN solution ⁷⁰ (probably a mixture of metallosupramolecular polymers), the precipitate is completely dissolving with the formation of 1_2Zn^{2+} complex.

b) For the case of a solution 1: Zn²⁺:Ag⁺, 1: 1: 1, the reaction took place in a different manner. After 3 min. the NMR
⁷⁵ spectra revealed the formation of 1₂Zn²⁺ and an unknown complex which gives signals that can not be recognized in any other complex spectrum, suggesting the formation of a hybrid complex wich contains both metals in its structure. After the reaction equilibrated itself in 60 minutes, the predominant ⁸⁰ compound in solution was 1Zn²⁺. Crystallization did not occur from this mixture, again suggesting the interference of the silver cation in the process of the crystal matrix formation.

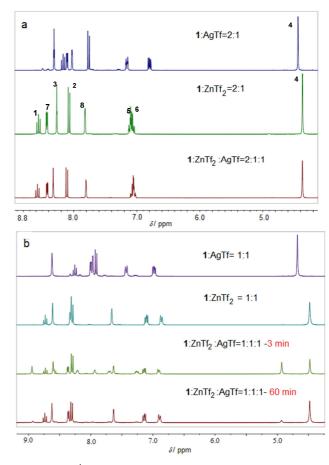


Figure 3. (a) ¹H-NMR spectra section in CD₃CN of the solutions (from top to bottom) of 1:Ag⁺ 2:1, mol:mol; 1:Zn²⁺ 2:1 mol:mol and 1:Zn²⁺:Ag⁺ 2:1:1 mol:mol:mol; . (b) ¹H-NMR spectra section in CD₃CN of the solutions (from top to bottom) of 1:Ag⁺ 1:1, mol:mol; 1:Zn²⁺ 1:1 mol:mol and 1:Zn²⁺:Ag⁺ 1:1:1 mol:mol; after 3 and 60 min, respectively.

The preferential amplification of 1_2Zn^{2+} and of $1_2Zn^{2+} / 1Zn^{2+}$ and further crystallization of 1_2Zn^{2+} from a solution of ligand 1 and a mixture of Zn^{2+} and Ag^+ and Pb^{2+} metal ions confirms our previous observations of the formation of the entropically-

- ⁵ favored highly packed mononuclear architectures compared to the multinuclear, dimeric [1₂Pb²⁺]₂ or polymeric [1Ag⁺]_n ones. The entropic cost of binding to metal ion to the free ligands must be far larger for the polymeric systems than the case where these ligands are bound in compact and robust
 ¹⁰ monoclusters with restricted conformational entropy.
- Finally, we have been interested to evaluate the competitive selection/amplification of Zn^{2+} / Ag^+ metal ions towards different ligands. For this reason, we decided to use benzylamine as a competitor for the formation of the ligand.
- ¹⁵ A small ligand library has been obtained by mixing 1 eq. of dialdehyde and 0.5 equivalents each of 3-pycolyl amine and benzylamine (Scheme 1S). We observed the statistical formation of a mixture ligands **1:3:2**. in 1:2:1 mol:mol:mol ratio, as previously observed.¹⁰ The addition of 0.5 eq. of Zn²⁺
- ²⁰ or 1.0 eq. of Ag^+ results in the formation of a complex mixture of six Zn^{2+} or Ag^+ complexes of all three ligands 1-3, as previously demostrated.^{10d} Interestingly again, through crystallization both of the solutions formed quantitatively crystals of the single homocomplexes 1_2Zn^{2+} and $[1Ag^+]_n$, ²⁵ with the complete exclusion of ligands 2,3.
- The robustness of $1_2 Zn^{2+}$ and $[1Ag^+]_n$ compounds results from compatibility and synergistic effect of the metal ionbinding and of the stacking interactions which are much stronger for the picolyl coordinative side-arms when 30 compared with the competitive benzyl ones.
- In conclusion, the studies presented here reveals that the generation of DMLs over a range of ligand-metal structures and ratios, results in the formation of inter-exchanging equilibrating mixture of mononuclear, dinuclear or polymeric
- ³⁵ species which converts into unique compact packed mononuclear compact species in solution and in the solid state via crystallization.^{11, 12} At this point, we want first to highlight the possible *quantitative "metal-driven" selection* in solution via coupled coordination/stacking interactional algorithms.
- ⁴⁰ These mechanisms are robust enough to induce "*ligand* selection" from a dynamic pool of different ligands, **1-3**. It is based on the relative constitutional stability of crystalline duplex $1_2 Zn^{2+}$ and or polymeric $[1Ag^+]_n$ cleft complexes, amplified from the complex mixtures in solution via a ⁴⁵ kinetically-driven crystallization process.
 - A further step toward processes of increasing complexity could involve the ligands of different dimensionality or the library diversification by ligands undergoing structural reversible interconnections by chemical exchange.
- 50
 - This work was financially supported by DYNANO, PITN-GA-2011-289033www.dynano.eu;ANRBlancDYNAMULTIREC, N°13-IS07-0002-01 and UEFISCDI.

Notes and references

55 ^aInstitut Européen des Membranes – ENSCM-UMII-CNRS 5635, Place Eugène Bataillon, CC 047, F-34095 Montpellier, Cedex 5, France. Email: <u>mihail-dumitru.barboiu@univ-montp2.fr</u> ^bChemistry Department, Babeş-Bolyai University, Arany Janos 11, 400028 Cluj-Napoca, Romania

- 60 † Electronic Supplementary Information (ESI) available: [details of any supplementary information available should be included here]. See DOI: 10.1039/b000000x/
- 1. (a) J.-M. Lehn, Proc. Natl. Acad. Sci. USA, 2002, 99, 4763-4768; (b) 65 J.-M. Lehn, Chem. Eur. J. 2000, 6, 2097-2102; (c) D. P. Funeriu, K.
- Rissanen, J.-M. Lehn, *Proc. Natl. Acad. Sci.* 2001, 98, 10546-10551.
 (d) T. K. Ronson, S. Zarra, S. P. Black, J. R. Nitschke, *Chem. Commun.*, 2013, 49, 2476—2490; (e) X. Chen, N. Xu, N. Li, L. Lu, Y.Cai, Y. Zhao, D. Wang, *Soft Matter*, 2013, 9, 1885–1894.
- ⁷⁰ 2. (a) J.-M. Lehn, *Chem. Soc. Rev.* 2007, 36, 151-160; (b) M. Barboiu, *Chem. Commun.*, 2010, 46, 7466-7476; (c) M. Barboiu, J.-M. Lehn, *Proc. Natl. Acad. Sci. USA*, 2002, 99, 5201-5206; (d) S. Mihai, A. Cazacu, C.Arnal-Herault, G. Nasr, A. Meffre, A. van der Lee, M. Barboiu, *New. J. Chem*, 2009, 33, 2335-2343; (e) M. E. Belowicha, J.
 ⁷⁵ Fraser Stoddart, Chem. Soc. Rev., 2012, 41, 2003–2024.
- (a) Dynamic Combinatorial Chemistry: in Drug Discovery, Bioorganic Chemistry and Materials Science (Ed. B.L. Miller) John Wiley and Sons, Hoboken, 2010; (b) Dynamic Combinatorial Chemistry (Eds. J. N. H. Reek, S. Otto) Wiley-VCH, Weinheim, 2010; (c) Constitutional Dynamic
- 80 Chemistry, (Ed.: M. Barboiu), Top. Curr. Chem, 322, Springer Verlag, Berlin, 2012;
- (a) P. N. W. Baxter, J.-M. Lehn, K. Rissanen, *Chem. Commun.* 1997, 1323–1324;
 (b) M. Hutin, C. J. Cramer, L. Gagliardi, L. A. R. Shahi, G. Bernardinelli, R. Cerny, J. R. Nitschke, *J. Am. Chem. Soc.*, 2007, 129, 85 8774–8780.
- (a) P. N. W. Baxter, J.-M. Lehn, B. O. Kneisel, D. Fenske, *Chem. Commun.*, 1997, 2231–2232; (b) P. N. W. Baxter, J.-M. Lehn, G. Baum, D. Fenske, *Chem. Eur. J.*, 2000, 6, 4510–4517; (c) M. Barboiu, M. Ruben, G. Blasen, N. Kyritsakas E. Chacko, M. Dutta, O. Radekovich, K.
- ⁹⁰ Lenton, D. J. R. Brook and J.-M. Lehn, *Eur. J. Inorg. Chem.*, 2006, 784-789. (d) M. Barboiu, G. Vaughan, R. Graff, J.-M Lehn, *J. Am. Chem. Soc.*, 2003, **125**, 10257-10265; (e) M. Barboiu, E. Petit, A. van der Lee, G. Vaughan, *Inorg. Chem.*, 2006, **45**, 484-486;
- 6. C. D. Pentecost, K. S. Chichak, A. J. Peters, G. W. V. Cave, S. J. ⁹⁵ Cantrill, J. F. Stoddart, *Angew. Chem., Int. Ed.*, 2007, **46**, 218–222
- (a) A. Muller, L. Toma, H. Bogge, C. Scaffer, A. Stammler, *Angew. Chem. Int. Ed.*, 2005, 44, 7757-7761;
 (b) C.G. Claessens, M.J. Vicente-Arana, T. Torres, *Chem. Commun.*, 2008, 6378–6380;
 (c) Y. Inokuma, M. Kawano and M. Fujita, *Nat. Chem.*, 2011, 3, 249-358.
- 100 8. B. H. Northrop, H.-B.Yang, P. J. Stang, *Inorg. Chem.*, 2008, 47, 11257-11268.
 100 M. Bacharin, F. Batis, C. Marahan, *Chem. Fun.*, 1 2004, 10, 2262.

9. (a) M. Barboiu, E. Petit, G. Vaughan, *Chem. Eur. J.* 2004, 10, 2263-2270;
(b) M. Barboiu, L. Prodi, M. Montalti, N. Zaccheroni, N. Kyritsakas, J.-M. Lehn, *Chem. Eur. J.*, 2004, 10, 2953-2959;
(c) A. Waitza M. Placabaita B.G. Longe Acta Crust 1007 (52) 1107;

Weitze, M. Blascheite, P.G. Jones, *Acta Cryst.* 1997, C53, 1195-1197;
d) Ján Cvengroš, E. Maennel, N. Santschi, *Dalton Trans.*, 2012, 41, 7415–7422.

10. (a) F. Dumitru, E. Petit, A. van der Lee, M. Barboiu, *Eur. J. Inorg. Chem.*, 2005, 4255–4262 (b) Y.-M. Legrand, A. van der Lee, M.

- Barboiu, *Inorg. Chem.*, 2007, 46, 9083-9089; (c) Y. M. Legrand, F. Dumitru, A. van der Lee, M. Barboiu, *Chem. Commun*, 2009, 2667-2669, (d) F. Dumitru, Y.-M. Legrand, E. Petit, A. van der Lee, M. Barboiu, *Dalton Trans.*, 2012, 41, 11860–11865 (e) K. Osowska, O. Š. Miljanić, *Synlett*, 2011, 12, 1643–1648; (f) M. Sakulsombat, Y. Zhang, Oldy, S. Barboiu, *Curr. Chem.* 2012, 322, 558 (c) (a) M. Barboiu, *J. Top.*
- ¹¹⁵ Ramström, *Top. Curr. Chem*, 2012, **322**, 55-86; (g) M. Barboiu,), *Top. Curr. Chem*, 2012, **322**, 33-53.
 ¹¹¹ a) Y.-M. Legrand, F. Dumitru, A. van der Lee, M. Barboiu, *Supramol. Chem.* 2009, **21(3-4)**, 229-236; b) F. Dumitru, Y.-M. Legrand, M. Barboiu, E. Petit, A. van der Lee, *Cryst. Growth Des.* 2009, **9**, 2917-2921.
- Li Cont, M. Barboiu, F. Dumitru, Y.-M. Legrand, E. Petit, A. van der Lee, *Chem. Commun*, 2009, 2192-2194; (b) M. Michau, M. Barboiu, R. Caraballo, C. Arnal-Hérault, P. Perriat A. van der Lee, A. Pasc, *Chem. Eur.J.* 2008, 14, 1776-1783; c) C. Arnal-Hérault, M. Barboiu, A. Pasc, M. Michau, P. Perriat, A. van der Lee, *Chem. Eur.J.* 2007, 13, 6792-
- 125 6800 ; (d) Y.M. Legrand, F. Dumitru, C. Arnal-Herault, M. Michau, M. Barboiu, *Rev. Roum. Chim.* 2009, **54**(6), 421-432 and references therein. 13. S. Ulrich, J.M. Lehn, *Angew. Chem. Int. Ed.*, 2008, **47**, 2240 –2243.

Chemical Communications Accepted Manuscript