ChemComm

Accepted Manuscript



This is an *Accepted Manuscript*, which has been through the Royal Society of Chemistry peer review process and has been accepted for publication.

Accepted Manuscripts are published online shortly after acceptance, before technical editing, formatting and proof reading. Using this free service, authors can make their results available to the community, in citable form, before we publish the edited article. We will replace this Accepted Manuscript with the edited and formatted Advance Article as soon as it is available.

You can find more information about *Accepted Manuscripts* in the **Information for Authors**.

Please note that technical editing may introduce minor changes to the text and/or graphics, which may alter content. The journal's standard <u>Terms & Conditions</u> and the <u>Ethical guidelines</u> still apply. In no event shall the Royal Society of Chemistry be held responsible for any errors or omissions in this *Accepted Manuscript* or any consequences arising from the use of any information it contains.



www.rsc.org/chemcomm

Cite this: DOI: 10.1039/c0xx00000x

www.rsc.org/xxxxx

Feature Article

Aerobic Oxidation Catalysis with Stable Radicals

Qun Cao, Laura M. Dornan, Luke Rogan, N. Louise Hughes and Mark J. Muldoon*

Received (in XXX, XXX) Xth XXXXXXXX 20XX, Accepted Xth XXXXXXXX 20XX DOI: 10.1039/b000000x

⁵ Selective oxidation reactions are challenging when carried out on an industrial scale. Many traditional methods are undesirable from an environmental or safety point of view. There is a need to develop sustainable catalytic approaches that use molecular oxygen as the terminal oxidant. This review will discuss the use of stable radicals (primarily nitroxyl radicals) in aerobic oxidation catalysis. We will discuss the important advances that have occurred in recent years, highlighting the catalytic performance, ¹⁰ mechanistic insights and the expanding synthetic utility of these catalytic systems.

Introduction

Developing practical and sustainable catalytic methods for selective oxidation reactions is an important challenge. In the production of fine chemicals and pharmaceuticals, oxidations are

- ¹⁵ often problematic. For example, in a study by leading pharmaceutical companies which examined the reactions commonly used in the synthesis of drug candidates, it was found that oxidations were often avoided.¹ In their conclusions, the authors stated: "*In contrast to reductions, there are relatively few*
- ²⁰ atom efficient, chemoselective and environmentally acceptable oxidation methods. As a consequence, oxidations are often designed out of syntheses. The discovery of new chemoselective oxidations, particularly if catalytic, would greatly increase flexibility in synthetic design."¹
- In terms of sustainability O_2 is the ideal terminal oxidant. It is readily available and H_2O is usually the by-product of catalytic oxidation reactions. The importance of developing better aerobic oxidation catalysts means there is now an increasing emphasis on this challenge and it is becoming a fast moving research area. A
- ³⁰ plethora of metal catalysts (both homogeneous and heterogeneous) have been reported for a wide range of oxidation reactions; ranging from alcohol oxidation to C-H bond functionalisation.²
- In this review we are concentrating on the use of stable radical ³⁵ catalyst systems. We believe these catalysts have attributes that make them viable for larger scale applications. It is common strategy that these stable radicals are combined with metal cocatalysts and these are normally first row transition metals such as copper and iron. Although platinum group metals such as Pd,
- ⁴⁰ Pt, Ru and Ir have a long history in oxidation catalysis, these metals are expensive and the cost of such metals is only likely to get higher. Recently the British Geological Society published a report on the "supply risk" for chemical elements,³ and platinum group metals were identified as high risk elements. In contrast,
- ⁴⁵ copper and iron were rated as very low risk. Platinum group metals are also substantially more toxic than copper and iron and their presence in pharmaceutical and dietary products must be

kept to very low levels.⁴ Platinum group metals are "*Class 1 metals: metals of significant safety concern*", while copper comes ⁵⁰ under "*Class 2 metals: metals of low safety concern*" and iron is under "*Class 3 metals: metals of minimal safety concern*."⁴ Furthermore, catalysts based on copper and iron tend to have better tolerance of other functional groups and heteroatoms, unlike noble metal catalyst systems, which we will highlight ⁵⁵ later. This is an important trait when oxidations are required on poly-functionalised molecules. We will also give examples of stable radical catalysts.

In 2010, Ciriminna and Pagliaro reviewed some of the recent ⁶⁰ industrial oxidation processes that utilise the stable radical 2,2,6,6-tetramethylpiperidinyloxy (TEMPO) and its derivatives.⁵ In this review, only one of the industrial examples was aerobic and the rest all utilised Anelli-Montanari⁶ type conditions. In this method the oxoammonium salt of TEMPO carries out alcohol ⁶⁵ oxidation and hypochlorite is added in excess (Fig 1). Although this approach can be very effective, hypochlorite (i.e. bleach) is not compatible with certain chemicals, for example ammonia (see nitrile synthesis later). An additional problem is that this method can result in unwanted chlorinated by-products.⁷ Consequently, ⁷⁰ there are some important drivers for moving towards halide free systems which use O₂ as the terminal oxidant.

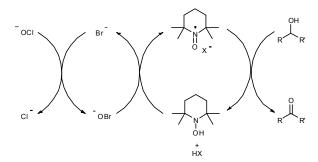


Figure 1 Anelli-Montanari protocol where oxidation of the alcohol takes place *via* the oxoammonium salt.



From Left to Right: Laura Dornan, Louise Hughes, Mark Muldoon, Luke Rogan and Qun Cao

Laura obtained a 1st Class MSci degree in Chemistry from Queen's University Belfast (QUB) in 2012. Her MSci research project was carried out in the Muldoon Group investigating Cu/TEMPO catalysis for the oxidative synthesis of nitriles. She was the recipient of a Nuffield Undergraduate Research Bursary in 2011 and in 2013 she carried out an internship at Genentech in San Francisco. She is carrying out her PhD in the Muldoon Group exploring new methods for selective oxidation catalysis.

- 25 Louise obtained a 1st Class MSci degree in Chemistry from QUB in 2013. Her MSci research project was carried out in the Muldoon Group investigating the use of sterically unhindered nitroxyl radicals for aerobic oxidation catalysis. She commenced her PhD in the Muldoon Group in September 2013.
- 30

15

Mark obtained his BSc from the University of Strathclyde in Glasgow in 1998. He then worked as a process scientist for Boots PLC before returning to the University of Strathclyde for his PhD (1999-2003). He carried out postdoctoral research at the

³⁵ University of Notre Dame, Indiana, USA (2003-2005). From 2005-2007 he held a Ramsay Memorial Fellowship at the University of St Andrews. In 2007 he was appointed to a Lectureship in Inorganic Chemistry at QUB. His research interests are focused on catalysis, (particularly selective 40 oxidation reactions), neoteric solvents and reaction engineering.

Luke obtained a 1st Class BSc degree in Chemistry with Extended Studies in Europe from QUB in 2012. During his undergraduate studies he spent a year at the University of Zaragoza in Spain, ⁴⁵ where he carried out research in synthetic organometallic chemistry. He joined the Muldoon Group in September 2012 and his PhD studies are investigating aqueous oxidation reactions and the use of solid supported catalysts.

⁵⁰ **Qun** obtained a BSc in Chemical Engineering and Technology from the China University of Mining and Technology in 2011. He is carrying out his PhD in the Muldoon group, developing catalytic methods for a number of different oxidation reactions.

Scope of the article

- ⁵⁵ This review will focus on recent advances in aerobic oxidations using stable radicals as catalysts for applications in synthetic chemistry. In most cases the radicals in question will be nitroxyl radicals; however there are a few examples that involve other classes of stable radical. It is worth mentioning some preceding
- ⁶⁰ manuscripts in this area. In 2004 and 2006 Sheldon and Arends published reviews on the use of nitroxyl radicals for catalytic oxidations.⁸ In 2009, Bobbitt *et al.* reviewed the use of nitroxides and oxoammonium salts for the catalytic oxidation of alcohols.⁹ In 2011, Tebben and Studer published a review on the use of
- ⁶⁵ nitroxide radicals for a range of applications in synthesis and in polymer chemistry.¹⁰ Wertz and Studer recently published a review on transition-metal-free nitroxide-catalysed systems which covers both stable and non-persistent radicals.¹¹ Very recently, Allen *et al.* published an all-encompassing review on
- ⁷⁰ copper catalysed aerobic oxidations (discussing the literature up to 2011), and this examined a significant number of copper/TEMPO studies.^{2h} A book published by Hicks (ed.) discusses in detail many aspects of stable radicals and their chemistry.¹²
- ⁷⁵ We are focused on *stable* radicals and as such will not discuss the use of N-hydroxyphthalimide (NHPI) which is used to generate the nitroxyl radical phthalimide-N-Oxyl (PINO). The PINO radical (and similar analogues) have been utilised for a range of aerobic oxidation reactions. PINO has been shown to be
- ⁸⁰ more reactive than TEMPO, however, it is not stable and is usually formed from NHPI *in situ* by means of an initiator. Consequently this falls outside the remit of this article; however it has been reviewed elsewhere¹³ and is discussed in some of the reviews already mentioned.^{8,10,11}
- ⁸⁵ The use of stable radicals in catalysis is an area that has gathered momentum in the last few years and as is appropriate in such a short review, we will concentrate on recent developments to avoid repetition of the discussions in these excellent earlier articles. Alcohol oxidation has received the most attention to date
- ⁹⁰ and we will therefore cover this important fundamental reaction in more detail, also outlining the latest mechanistic insights. Stable radical catalysts are increasingly being utilised for a variety of different oxidation reactions and we will highlight some of the new applications that are emerging.

Unhindered Nitroxyl Radicals

violating Bredt's rule.15

At this point it is worth introducing unhindered nitroxyl radicals as these will be discussed in later sections. The majority of studies have focused on the use of TEMPO, which is undoubtedly ¹⁰⁰ the most well-known and well-studied stable radical. Recently the use of sterically unhindered nitroxyl radicals has emerged. Such radicals have been known since the 1960s¹⁴ but until recently they have not been exploited for oxidation catalysis. Unlike TEMPO, unhindered radicals such as those shown in Figure 2 ¹⁰⁵ possess α -hydrogens but are still stable, as they are protected from disproportionation (to the hydroxylamine and a nitrone), because the resulting double bond would form at a bridgehead,

110

School of Chemistry and Chemical Engineering Queen's University Belfast, David Keir Building, Stranmillis Road, Belfast, UK, BT9 5AG. Email: <u>m.j.muldoon@qub.ac.uk</u>

$$H_{N-0}$$
, H_{N-0} ,

Figure 2 Structural comparison of nitroxyl radicals. From left to right: 2,2,6,6-tetramethylpiperidinyloxy (TEMPO), 2-azaadamantane *N*-oxyl (AZADO), 1-methyl-2-azaadamantane *N*-oxyl (1-Me-AZADO), 9-azanoradamantane *N*-oxyl (Nor-AZADO), 9-azabicyclo[3.3.1]nonane *N*-5 oxyl (ABNO), 9-azabicyclo[3.3.1]nonan-3-one *N*-oxyl (ketoABNO).

These types of radicals were initially examined in fundamental physical-organic studies, and it has been known for some time that ABNO is more reactive than TEMPO.¹⁶ However, only recently have these radicals been used for oxidation chemistry in ¹⁰ the same manner as TEMPO. Early oxidation studies used electrochemical methods,¹⁷ trichloroisocyanuric acid¹⁸ or bleach¹⁹ as the oxidant to generate the oxoammonium salt. It was shown that such unhindered radicals could carry out oxidations faster than TEMPO and, perhaps, more importantly, they could oxidise ¹⁵ sterically hindered alcohols that TEMPO could not. Figure 3

illustrates the ability of ABNO to efficiently oxidise a bulky alcohol compared to TEMPO (and 1-Me-AZADO) using Anelli-Montanari conditions.

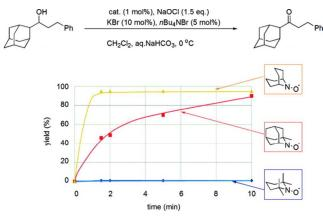


Figure 3 Illustration of how steric hindrance between radicals and substrates affects reactivity using the Anelli-Montanari protocol. Reproduced with permission from ref 19b © 2009 American Chemical Society.

The use of these stable radicals for *aerobic* oxidation catalysis ²⁵ has now been reported for a number of different applications and we will discuss these in the relevant sections below.

Alcohol Oxidation

Alcohol oxidation is a fundamental reaction in organic chemistry, and while traditional methods may be trivial to use on a small ³⁰ scale, this reaction poses a real challenge when it has to be carried out on an industrial scale.¹ There has therefore been a considerable amount of effort put into developing sustainable aerobic catalytic methods for this reaction. We believe that the use of stable radicals for aerobic alcohol oxidation has emerged

 $_{35}$ as a very promising approach. Nitroxyl radicals are often combined with first-row transition metal co-catalysts, although the use of nitrites or nitric acid to produce NO_x, which then acts as a co-catalyst, is also a method that is showing great promise.

Copper

40 The first example of aerobic alcohol oxidation using copper and a nitroxyl radical was reported in 1966.²⁰ Brackman and Gaasbeek combined di-tert-butylnitroxyl with a copper(II) phenanthroline complex for the oxidation of methanol. However, the most wellknown and widely studied system employs copper complexes 45 combined with TEMPO, which was first reported by Semmelhack and co-workers in 1984.²¹ Since that report, numerous studies have explored this catalyst system, investigating ligands,²² systems,²³ neoteric solvent immobilisation,²⁴ reaction engineering²⁵ and oxidation of ⁵⁰ renewable substrates.²⁶ However, we wish to focus on the recent reports, primarily from the Stahl Group, which exemplify the potential of Cu/nitroxyl catalysis for synthesis and also give further mechanistic insights. Prior to discussing these papers we want to highlight some seminal studies that shaped the 55 development of this catalyst system.

The original Semmelhack study combined TEMPO with CuCl using DMF as the solvent and O₂ bubbling through the system.²¹ This catalyst system could oxidise 1° benzylic and allylic alcohols at 25 °C, but was not effective for aliphatic alcohols. It 60 was shown to preferentially oxidise 1° over 2° alcohols. Later, Sheldon and co-workers developed a system which utilised Cu(II) salts, 2,2'-bipyridine (bpy) as a ligand and t-BuOK as a base in a CH₃CN/H₂O (2:1) solvent mixture.²⁷ This catalyst system was able to carry out oxidations at 25 °C using ambient air as the 65 source of O₂. For activated alcohols, high yields of product were obtained in 2-5 hours using 5 mol% catalyst loadings. In order to obtain a high yield for an unactivated primary alcohol (1-octanol) the reaction required heating at 40 °C for 24 hours with a higher loading of TEMPO (7.5 mol%). This catalyst was also found to 70 be selective for primary alcohols. Kinetic studies^{27b,c} led the authors to suggest that the reaction mechanism may have similarities to that of the copper protein galactose oxidase,²⁸ with TEMPO playing the role of the protein-bound phenoxyl radical. This suggestion of a copper-centred dehydrogenation differed 75 significantly from the 'oxoammonium' type mechanism previously proposed by Semmelhack.²¹

The catalyst system was further improved by Kumpulainen and Koskinen.²⁹ They carried out kinetic studies, investigating the effects of the different components in the system. Bpy was used 80 as the ligand along with Cu(II) salts to explore the effect of the base in detail. It was found that better performance could be obtained using organic bases such as 1,8diazabicyclo[5.4.0]undec-7-ene (DBU) and N-methylimidazole (NMI). They also found that pure acetonitrile gave the best 85 results (as opposed to an aqueous mixture). Kinetic studies found a first-order (1.15) kinetic correlation for TEMPO and a secondorder correlation (2.25) for copper, which supported the idea that a binuclear copper intermediate was formed during the reaction. The optimised system demonstrated improved reactivity and 90 could oxidise aliphatic alcohols in good yields at room temperature. Utilising 3 mol% Cu(OTf)2, bpy, TEMPO, NMI and DBU, 1-decanol could be oxidised to almost complete conversion in 5 hours. With the addition of 3 Å molecular sieves to remove traces of water, complete conversion was achieved in 3 hrs with 95 95% isolated yield. These reactions were carried out under an atmosphere of O_2 (balloon), although during their kinetic studies (which focused on trans-2-hexen-1-ol as a model substrate) they showed that the use of air only decreased the rate slightly. This more reactive system could oxidise secondary aliphatic alcohols, albeit at a higher temperature (40 °C) and longer reactions times 5 (59% conversion in 48 hours).

In 2011, Hoover and Stahl reported that Cu^{I} salts were superior to Cu^{II} salts in a system which used NMI as a base.³⁰ It can be seen in Figure 4 that Cu(I) salts in conjunction with bpy and NMI in pure acetonitrile resulted in improved reactivity.

10

15

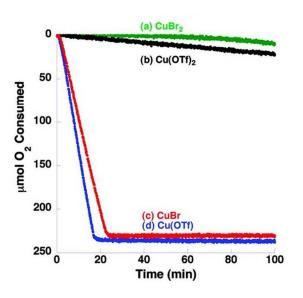


Figure 4 Influence of Cu source on the oxidation of benzyl alcohol oxidation at 27 °C in CH₃CN using Cu source (5 mol%), bpy (5 mol%), TEMPO (5 mol%) and NMI (10 mol%). Reproduced with permission from reference 30 © 2011 American Chemical Society.

This study also demonstrated that Cu/TEMPO can oxidise a wide range of substrates and is tolerant of many functional groups. Figure 5 shows a sample of the substrate scope for this system. As part of their studies they examined how the ²⁰ Cu(I)/TEMPO system compared to other homogeneous oxidation catalysts. Pd(OAc)₂/pyridine and RuCl₂(PPh₃)₃/TEMPO systems were tested, which showed that these precious metal catalysts struggled to oxidise substrates containing alkene, alkyne, ether, sulphur and nitrogen functionalities.

- ²⁵ As we have mentioned, Cu/TEMPO systems are often selective for primary alcohols over secondary alcohols. This study also looked at the chemoselectivity using a number of different diol substrates, studying both steric and electronic effects (i.e. benzylic vs. aliphatic). It was shown that it is possible
- ³⁰ to obtain selectivity for 1° over 2° for a variety of alcohols. In some cases, the (bpy)Cu(OTf)/TEMPO/NMI system was too reactive and improved selectivity was obtained by varying the choice of copper salt or base. For example, in the case of 1° benzylic vs. 2° benzylic substrates, Cu(I) salts were too active
- $_{35}$ and also oxidised the 2° alcohol group to the ketone. Using the less reactive CuBr_2 allowed selective oxidation of only the 1° alcohol. In other cases, switching from Cu(OTf) to CuBr was sufficient to improve the selectivity.

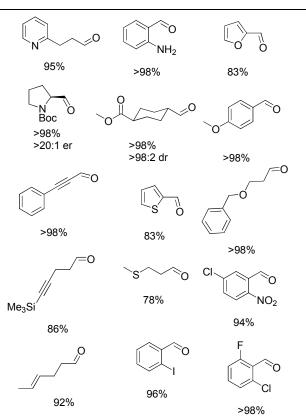


Figure 5 Examples of the carbonyl products that can be produced using (bpy)Cu¹/TEMPO (5 mol%) and NMI (10 mol%) in CH₃CN.

They also discussed the limitations of the catalyst, highlighting a number of problematic substrates. It was found that ⁴⁵ homobenzylic substrates were over-oxidised with oxygenation occurring at the benzylic position. Terminal alkynes were found to produce a mixture of unwanted products. Substrates with the ability to chelate such as vicinal diols or those with adjacent heteroatoms (e.g. 2-pyridinemethanol) led to very low ⁵⁰ conversions. Substrates with a phenol substituent were also shown to be unreactive. In these cases it would seem that the substrates bind to the Cu and form unreactive complexes.

In most cases, substrates could be oxidised at room temperature using ambient air ("open flask"). This makes this 55 method³¹ very safe and accessible to those wanting to use it on a small scale; indeed it has even been shown to be suitable as an undergraduate laboratory experiment.³² On a larger scale, this "open flask" approach is obviously not practical. In industry it is common practice to use dilute oxygen mixtures (e.g. <10% O₂ in 60 N₂) so that the gas mixture is essentially non-flammable. The most scalable approach would be to operate under continuous flow conditions. Stahl and co-workers have recently published a report demonstrating the use of Cu(I)/TEMPO for alcohol oxidation under continuous flow conditions.33 In this case the 65 system used 35 bar of 9% O2 in N2 and they heated a tubular reactor to temperatures up to 100 °C. High yields of aliphatic aldehydes could be obtained with residence times from 30-45 mins, while activated alcohols only required residence times of \leq 5 mins. In the case of benzyl alcohol to benzaldehyde they 70 demonstrated the reaction on a larger scale to produce 100 g of product

The initial Cu(I)/TEMPO studies by Stahl and co-workers

80

focused on the substrate scope and methods. This was followed up in 2013 with mechanistic studies for this catalyst system.^{34,35} These studies are the most comprehensive mechanistic studies to date with a range of techniques employed to help propose a mechanism. Gas chromatography, gas-uptake, *in-situ* IR, cyclic voltammetry, EPR and UV-visible spectroscopy were all utilised and detailed studies of the kinetic isotope effect were carried out.

The catalytic cycle they proposed is shown in Figure 6.

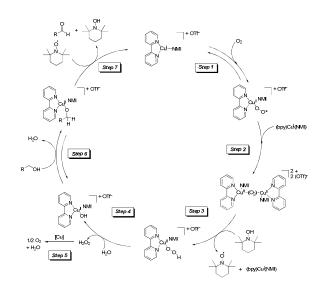


Figure 6 Catalytic cycle for Cu¹/TEMPO aerobic oxidation of alcohols.³⁴

Both activated (benzyl alcohol) and unactivated (cyclohexylmethanol) substrates were examined and it was found that these different classes of substrate had different turnover-15 limiting steps. In the case of benzyl alcohol (which is easier to oxidise) they found that the oxidation of the catalyst by O₂ was the limiting step. As can be seen in Fig 6, catalyst oxidation is proposed to occur *via* a binuclear Cu₂O₂ intermediate. In the case of the unactivated substrate, cvclohexvlmethanol, it was found 20 that both substrate oxidation and catalyst oxidation affected the rate. It is a general phenomenon that aliphatic alcohols are more difficult to oxidise and many catalysts struggle with such

- substrates, even under more forcing conditions. In the case of this Cu/TEMPO system the pK_a of aliphatic alcohols means that the ²⁵ formation of Cu-alkoxide species will form less readily and the bond strength of the α -C-H bond is significantly greater for
- bond strength of the α -C-H bond is significantly greater for aliphatic alcohols; which will clearly affect the product forming step(s). In this mechanism it is proposed that hydrogen atom abstraction (from the α -C-H) occurs *via* a bimolecular reaction between the Cu ellowide and TEMBO. In this study then found
- ³⁰ between the Cu-alkoxide and TEMPO. In this study they found no evidence of a Cu-TEMPO adduct being involved in this step; which is in agreement with another recent study by Bonnet and co-workers.³⁶ As we mentioned earlier, oxoammonium salts have been proposed as active species in Cu systems, however in this
- ³⁵ Cu(I)/TEMPO study they utilised cyclic voltammetry and EPR to show that Cu(II) could not oxidise TEMPO to its oxoammonium (TEMPO⁺) ion under the reaction conditions.

As outlined earlier, there are a number of closely related Cu/TEMPO systems (i.e. Semmelhack, Sheldon, Koskinen and 40 now Stahl). In the second mechanistic report by the Stahl group,³⁵

they examined the differences between these systems. The influence of ligand, solvent, base and Cu source were studied, giving further mechanistic insights into the effect of these components. Worth highlighting here is the reason for the rate ⁴⁵ acceleration found when Cu^I (rather than Cu^{II}) salts are employed with NMI as the base. It is believed that the *in situ* formation of a hydroxide base (Step 4 in Fig 6) allows the Cu^{II}-alkoxide species to be readily formed. In this system, it appears as though NMI may be acting as a ligand. If a Cu^{II} source is used such a ⁵⁰ hydroxide species is not formed and it is necessary to add a stronger base (e.g. DBU) in order to obtain a fast reaction. Cu^IOTf/NMI and Cu^{II}(OTf)₂/DBU may have similar efficiencies, however the authors point out that using a system with a weaker base (i.e NMI) can be very useful in some cases, as strong bases ⁵⁵ can lead to epimerization of stereocentres.

Although we have only highlighted these recent studies, there have been a variety of mechanisms and variations of mechanisms Cu/TEMPO suggested for catalysed alcohol oxidation.^{27,29,37,38,39,40} Of course, it is possible that a number of 60 variations are feasible and different pathways will depend on the reaction components and conditions. Nonetheless, such mechanistic studies are extremely valuable as the insights they provide can lead to the design of better catalysts. Indeed, very recently copper based systems were further improved by utilising 65 such mechanistic understanding. As already discussed, the Cu/TEMPO systems allow primary alcohols to be selectively oxidised in the presence of secondary alcohols. While this may be a significant advantage in some cases, the oxidation of secondary alcohols is often desired and Cu/TEMPO is not a suitable 70 catalyst. One of the reasons for the poor performance of secondary alcohols is believed to be due to steric hindrance (as secondary alcohols are bulkier) and the final step in the mechanism involves a bimolecular reaction between the Cualkoxide and TEMPO. It was recently shown by Steves and Stahl 75 that this can be addressed by switching from TEMPO to the sterically unhindered nitroxyl radical ABNO.41 The optimised system consisted of 5 mol% Cu(MeCN)₄OTf, 5 mol% 4,4'dimethoxy-2,2'-bipyridine (MeObpy), 10 mol% NMI and 1 mol% ABNO (Figure 7).

$$\begin{array}{c} \text{OH} \\ \text{R}^1 \overset{\text{(MeObpy)Cu}^{\text{I}}(\text{NMI}) / \text{ABNO}}{\text{CH}_3 \text{CN, r.t., ambient air}} \overset{\text{O}}{\overset{\text{O}}} \\ \text{R}^1 \overset{\text{(MeObpy)Cu}^{\text{I}}(\text{NMI}) / \text{ABNO}}{\text{CH}_3 \text{CN, r.t., ambient air}} \overset{\text{O}}{\overset{\text{O}}} \\ \end{array}$$

Figure 7 Cu^I/ABNO aerobic oxidation of alcohols.

The Cu(I)/ABNO system can effectively oxidise a wide range of secondary alcohols, including substrates with bulky groups close to the alcohol group, such as 2,2-dimethyl-3-octanol, menthol and 2,2-dimethyl-1-phenyl-1-propanol. Using the conditions described, high isolated yields of product could be obtained in just 1 hour in most cases. As might be expected, the catalyst can 90 still oxidise primary alcohols and has a similar functional group tolerance to that of Cu/TEMPO, with similar limitations also (e.g. terminal alkynes, phenols and primary homobenzylic alcohols).

Although the Steves and Stahl study⁴¹ included some amino

functionalised substrates, very recently Iwabuchi and co-workers reported the use of Cu/AZADO for the oxidation of a wide range of unprotected amino alcohols (Figure 8).⁴² In initial optimisation experiments they found that a number of unhindered radicals ⁵ were far superior to TEMPO. From these studies the Cu/AZADO

- system was chosen and explored for the oxidation of a wide range of substrates, with AZADO loadings of 1-5 mol% used. It was demonstrated that along with tertiary amines, substrates containing primary and secondary alcohols could also be oxidised
- 10 in good to excellent yields. They compared the AZADO catalyst system traditional oxidation methods (pyridinium to Swern, Dess-Martin periodinane chlorochromate, and tetrapropylammonium perruthenate) for a number of model substrates and found that the AZADO system could deliver better 15 yields. Furthermore, they synthesised two natural products (myosmine and (-)-mesembrine), which are prepared by the
- oxidation of amino alcohol precursors. In these cases, higher catalyst loadings were required (10 and 15 mol% respectively), however it does highlight the potential of these catalyst systems.²⁰

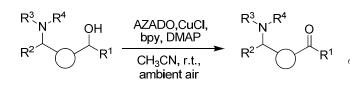


Figure 8 Cu¹/AZADO aerobic oxidation of amino alcohols.

Iron

- 25 A number of publications have reported aerobic Fe/TEMPO systems for catalytic alcohol oxidation. The exact nature of the catalyst often varies and an assortment of iron salts and TEMPO derivatives have been reported;^{43,44,45,46,47} but there are some general trends. Iron(III) salts are normally employed and unlike C (TENDO).
- ³⁰ Cu/TEMPO systems, Fe/TEMPO catalysts don't usually require any base or organic ligands. The best performance also appears to be obtained from weakly coordinating solvents (e.g. dichloroethane) unlike Cu/TEMPO which normally uses acetonitrile. The substrate scope for these catalysts is also very
- $_{35}$ good and can tolerate alkenes, alkynes and heteroatoms. It is fair to say that Fe/TEMPO systems have not yet been subjected to detailed mechanistic studies, so the exact mechanism(s) is still open to conjecture. Recent studies with MCl₃(η^1 -TEMPO) (M = Fe, Al) showed that these complexes can oxidise alcohols, 48
- ⁴⁰ although the majority of *catalytic* studies utilise $Fe(NO_3)_3$ as the iron salt or use NaNO₂ as an additive. It is therefore likely that NO_x is playing a key role in these systems and this has been suggested by some authors.^{43,47} It has been known for some time that NO₂ can oxidise nitroxyl radicals such as TEMPO to their
- ⁴⁵ oxoammonium salts (Fig 9),⁴⁹ so this is certainly a very plausible explanation for the use of nitrate salts or nitrite additives. It has also been suggested that NO₂ could also assist in the re-oxidation of Fe(II) to Fe(III).⁴⁷

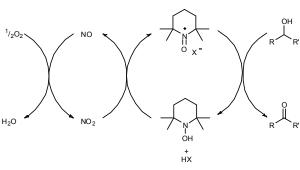


Figure 9 Aerobic oxidation of alcohols *via* the oxoammonium cation coupled with NOx

Unlike the Cu/TEMPO system, Fe/TEMPO readily oxidises secondary alcohols. This could be because the oxoammonium salt is the active oxidant, although arguably even if iron/TEMPO did work in unison, one might not expect the same preference for primary alcohols. Fe/TEMPO systems do not require an additional ligand (such as bpy) and therefore they are sterically 60 less hindered compared to Cu/TEMPO systems.

We will now highlight some of the more recent Fe/TEMPO papers. In 2011 Ma *et al.* improved the performance and substrate scope of previous Fe-TEMPO catalyst systems, by using NaCl as an additive.⁴⁷ The optimised components for room ⁶⁵ temperature alcohol oxidation were Fe(NO₃)₃.9H₂O, TEMPO and NaCl using an oxygen balloon with 1,2-dichloroethane (DCE) as solvent. Some examples of the carbonyls that were prepared are shown in Figure 10.

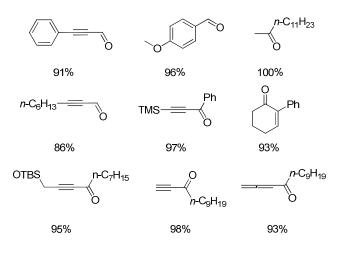


Figure 10 Some examples of products produced by the Fe(NO₃)₃.9H₂O/TEMPO/NaCl.

This Fe/TEMPO system readily oxidised standard model alcohols such as primary and secondary allylic, benzylic and unactivated aliphatic alcohols. A range of primary and secondary allenols 75 were also oxidised without over-oxidation. The catalyst was tolerant of functional groups such as silyl ethers. Primary and secondary propargylic alcohols, including substrates with a terminal alkyne group, were oxidised. Fe/TEMPO systems are also tolerant of heteroatoms such as oxygen, sulfur and nitrogen. 80 It is worth noting that in the case of nitrogen normally only pyridine type substrates have been shown in publications to date. We suspect that some amines may not be compatible due to the presence of NO_x . For example, anilines would likely lead to the formation of azo compounds (see later for such an example in a NO_x type system).

- Using 1-phenylethanol as a model substrate this research ⁵ group have demonstrated the reaction on a larger scale (4 mol) and also with air as the oxidant. Subsequently, they applied the Fe(NO₃)₃.9H₂O/TEMPO/NaCl/DCE catalyst system to the oxidation of indole-carbinols,⁵⁰ a range of propargyl alcohols,⁵¹ and allylic alcohols.⁵² In the latter case, they found that it was
- ¹⁰ possible to produce the α , β -unsaturated enals and enones with retention of the C–C double-bond configuration.

Gao and co-workers recently reported two Fe/TEMPO catalysts systems that utilise silica. Their first report was a rare example that did not use Fe(NO₃)₃ or NaNO₂; instead silica gel ¹⁵ was coupled with FeCl₃.6H₂O/TEMPO.⁵³ It was thought that the silica gel acted as a support for the catalyst. The optimised

- catalyst system used toluene as the solvent and a temperature of 80 °C. Reactions were carried out in a pressurised reactor and utilised either 5 bar of O_2 or air, with air requiring longer reaction ²⁰ times. The catalyst did not perform well for unactivated aliphatic
- alcohols. The cataryst and not perform wen for unactivated aniphate alcohols. They then followed this study with a different silica based system which showed improved reactivity.⁵⁴ In this case TEMPO was *covalently* bound to a silica support and combined with FeCl₃.6H₂O/NaNO₂. The heterogeneously supported TEMPO was propagad via reducting amingtion of 4 are TEMPO
- ²⁵ TEMPO was prepared *via* reductive amination of 4-oxo-TEMPO with amine-functionalised SBA-15 (an approach to immobilise TEMPO that has previously been reported by Bolm and co-workers⁵⁵). Using benzyl alcohol as a model substrate the authors could achieve very efficient oxidation to benzaldehyde with a
- ³⁰ loading of just 0.01 mol% of the heterogeneous radical, with 8 mol% FeCl₃.6H₂O and 10 mol% NaNO₂, in toluene and O₂ (1 atm) at 25 °C. TEMPO is clearly the most expensive part of these catalyst systems and in this study they not only showed that reduced loadings of TEMPO could be used but that the catalyst
- ³⁵ could also be recycled. For benzyl alcohol oxidation both the iron salt and heterogeneous TEMPO were recycled together (5 runs). They also showed that SBA-15-TEMPO could be recycled on its own (i.e. with fresh FeCl₃.6H₂O and NaNO₂) and used for 10 reactions without significant loss in activity or selectivity for the
- ⁴⁰ benzaldehyde product. The oxidation of a range of substrates was shown with loadings of SBA-15-TEMPO from 0.1 to 1 mol%. This catalyst system had enhanced performance for unactivated substrates, although primary aliphatic alcohols were not converted as readily as secondary aliphatic alcohols. The authors
 ⁴⁵ also demonstrated for a series of alcohols that atmospheric air
- could be employed, albeit with longer reactions times.

Obermayer *et al.* described a continuous flow approach employing a micro reactor.⁵⁶ In this case, the Fe-TEMPO system comprised of a heterogeneous iron oxide nanoparticle catalyst

- ⁵⁰ stabilised on a mesoporous aluminosilicate support, with TEMPO dissolved in solution and flowed through the reactor. The oxidation of benzyl alcohol to benzaldehyde was used as a model reaction. It was found that the activity of the Fe/Al-SBA-15 nanoparticle catalyst (1 wt% Fe) was enhanced by the addition of the solution of the fee addition of the fee add
- ⁵⁵ TEMPO. They could achieve a yield of 42% benzaldehyde in a single pass of the reactor, however compared to many of the systems we have discussed, the reaction conditions were rather harsh; 120 °C and 35 bar of pure oxygen. Nonetheless, this

illustrates an important feature of using continuous flow micro-⁶⁰ reactor systems; they enable reaction conditions to be employed that would otherwise be very unsafe. Indeed, we believe that such reaction engineering solutions will be central for aerobic reactions to be used industrially.

65 Cobalt and Manganese

The use of cobalt and manganese co-catalysts with TEMPO and its derivatives has been known for some time.^{57,58,59,60,61} These studies have utilised nitrate salts, often employing the combination of both Co and Mn salts and using acetic acid as the ⁷⁰ solvent. The conditions would suggest that in these reactions the substrates are oxidised by the oxoammonium salt. Although there have not been extensive substrate scope studies, these catalysts systems can oxidise both secondary and primary alcohols and can convert unactivated aliphatic substrates; although secondary ⁷⁵ aliphatic alcohols require longer reaction times than their primary counterparts. There have also been reports with heterogeneous Cu/Mn oxide co-catalysts which do not employ acidic solvents.^{62,63,64} In these cases, low loadings of TEMPO were used and the heterogeneous catalyst was recycled, however the ⁸⁰ performance for aliphatic substrates was poor.

More recently, Zheng and co-workers demonstrated the use of cobalt as the sole metallic component in TEMPO-catalysed, aerobic alcohol oxidation with a Co(NO₃)₂/dimethylglyoxime/TEMPO system.⁶⁵ It was found that weakly-coordinating solvents enabled the best performance with dichloromethane chosen as the optimum solvent. A temperature of 70 °C and 4 bar of O₂ was used in these studies. Activated substrates were converted with 1 mol% catalyst loadings and unactivated aliphatic alcohols (primary and secondary) could be o oxidised with higher loadings (3 mol% Co and 5 mol% TEMPO).

Vanadium

There are fewer publications that employ vanadium co-catalysts, although the approach developed in 2001 by Neumann and co-95 workers did make a real impact.⁶⁶ They reported the combination of TEMPO and the polyoxometalate, H₅PV₂Mo₁₀O₄₀ for the aerobic oxidation of alcohols. In this case, the polyoxometalate oxidises TEMPO to form the oxoammonium salt which then oxidises alcohols to their corresponding carbonyl compounds. It 100 has also been reported that this catalyst system has been utilised industrially by DSM.5 Despite the fact that this system was used industrially, it has received little research interest (c.f. copper and iron systems). In 2012, Lu and co-workers immobilised this polyoxometalate and an ionic liquid functionalised TEMPO on to ¹⁰⁵ silica-coated magnetic nanoparticles.⁶⁷ They demonstrated the oxidation of a range of alcohols and also showed that the catalyst could be separated (using an external magnet) and recycled 10 times without significant loss of activity.

Du *et al.* developed the first example of vanadium as the ¹¹⁰ sole metallic component in TEMPO-catalysed alcohol oxidation with vanadyl sulfate (VOSO₄) (4 mol%) and TEMPO (4 mol%) in acetonitrile, O₂ (4 bar) at 80 °C.⁶⁸ The optimised catalyst system oxidised a range of primary benzyl alcohols, with electron-withdrawing substituents on the ring hindering the ¹¹⁵ oxidation process. The secondary alcohol 1-phenylethanol was also easily converted to acetophenone. The catalyst did not perform well with secondary aliphatic alcohols which were only moderately converted; even with extended reaction times (primary aliphatic alcohols were not mentioned).

Laccase

This article mainly focuses on chemo-catalysis; however TEMPO (and derivatives) can be used in conjunction with laccase enzymes. Laccases (EC 1.10.3.2) are multi-copper-containing ¹⁰ oxidases that can be used directly for the oxidation of anilines and phenols, or for a wider range of substrates when combined with electron transfer mediators. In 2001 it was shown that TEMPO could act as a mediator for the aerobic oxidation of alcohols.⁶⁹ It is believed that the mechanism of the laccase /

¹⁵ TEMPO system involves the enzyme oxidising the nitroxyl radical to the corresponding oxoammonium cation, which then oxidises the alcohol.⁷⁰

Laccases have several industrial and biotechnological applications; 71 however their potential in synthetic chemistry has

- ²⁰ been less explored compared to the aforementioned chemocatalytic methods. More detailed discussion on prior work using laccases and mediators for synthetic chemistry can be found in earlier review articles,^{8,72} while we wish to highlight a very recent addition to the literature. Ying and co-workers reported the
- ²⁵ benefits of using unhindered nitroxyl radicals as mediators in combination with laccase (from *Trametes versicolor*).⁷³ In initial screening studies, they tested a range of conditions and nitroxyl radicals; however they primarily studied the use of AZADO. The main advantage of the laccase-AZADO system compared to ³⁰ TEMPO is that it vastly improves the reactivity towards sterically

encumbered substrates, as exemplified in Figure 11.

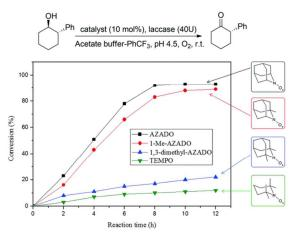


Figure 11Steric influence of nitroxyl radicals for laccase-nitroxyl catalysed oxidation of alcohols. Reproduced from Reference 73.

- ³⁵ For unhindered substrates, there was little difference between AZADO and TEMPO, however for bulkier substrates a significant difference in performance was observed. For example, in the case of menthol, a yield of just 5 % was obtained in 36 hours using TEMPO, while AZADO delivered a yield of 84 % in
- ⁴⁰ 12 hours. They demonstrated that laccase-AZADO could be used for very bulky substrates, including 1-(4-(benzyloxy)-2,6-

dimethoxy-3,5-dimethylphenyl)-2-methylbutan-1-ol, which is a precursor for the synthesis of natural products wasabidienone B₁ and wasbidienone B₀. The system was able to tolerate a range of functional groups, although it did have a few limitations. Laccase oxidised the –OH and –NH₂ functionalities in phenol and aniline derivatives leading to the formation of unwanted side products. The system can tolerate thioethers, although substrates with free thiol groups (R–SH) were problematic, as these inhibit laccases.

NOx Oxidation Systems

The ability to carry out catalytic reactions without the use of any transition metals has a number of potential advantages. For example, as discussed earlier for copper systems, phenols or 55 substrates with chelating ability can bind to the metal and hinder the reaction. There are a number of reports of transition-metalfree aerobic systems with nitroxyl radicals. In these systems, it appears that the oxoammonium salt carries out substrate oxidation and NO₂ regenerates the oxoammonium salt. NO_x can 60 be generated in situ from nitric acid, nitrates, nitrites or hydroxylamine. As we have already discussed NO₂ can readily oxidise nitroxyl radicals to their oxoammonium salts (Figure 9); however in many of the earlier reports, halides were present suggesting that in such cases bromine, hypobromous acid, 65 nitrosyl bromide or nitrosyl chloride could be acting as active cooxidants.⁷⁴ There are clearly similarities between how these systems might operate and the bleach based (i.e. Anelli-Montanari protocol) systems. As mentioned earlier, an issue with such oxidations is that for some substrates there can be selectivity 70 issues (e.g. halogenated by-products). Thankfully, it is possible to operate aerobic NO_x systems under halide-free conditions, which avoids such problems.75

Early work with NO_x systems focused on TEMPO derivatives and although Kakimoto had shown that unhindered radicals such ⁷⁵ as AZADO resulted in faster reactions, their study still focused on TEMPO.^{75b} Iwabuchi and co-workers demonstrated that unhindered radicals could not only deliver improved reactivity but also a wider substrate scope for such NO_x systems.⁷⁶ They studied a number of AZADO derivatives and found that the best ⁸⁰ reactivity was obtained with 5-fluoro-2-azaadamantane *N*-oxyl (5-F-AZADO) (Fig 12).

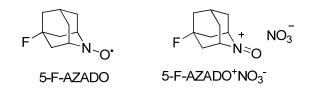


Figure 12 5-F-AZADO and the corresponding oxoammonium nitrate salt.

⁸⁵ They postulated that the increased oxidation potential of 5-F-AZADO compared to AZADO is responsible for the superior reactivity. They also demonstrated that it was possible to oxidise a range of substrates, including bulky substrates, which TEMPO struggles to oxidise. Figure 13 shows examples of some products ⁹⁰ that were prepared in this study.

ChemComm

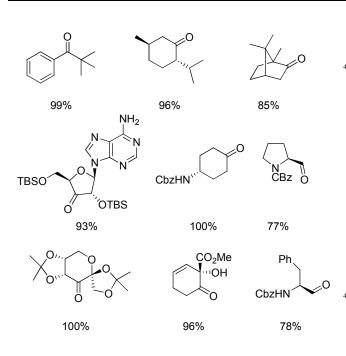


Figure 13 Examples of some products produced *via* alcohol oxidation using 5-F-AZADO/NaNO₂/air or 5-F-AZADO⁺NO₃⁻/air.

- Oxidations were carried out at room temperature and gave high 5 yields in reasonable reaction times (typically a few hours). They also utilised air (balloon) as the terminal oxidant. In general it was shown that 5-F-AZADO (1 mol%) could be used with NaNO₂ (10 mol%) or the oxoammonium nitrate salt (5-F-AZADO⁺NO₃⁻) (Fig 12) could be formed and used without 10 NaNO₂, albeit with a higher catalyst loading (5 mol%). Acetic acid was generally used as the solvent, however, it was demonstrated that by using 5-F-AZADO⁺NO₃⁻ the reactions could be run in acetonitrile with either 2 equivalents of acetic acid or
- completely acid free; the downside being extended reaction ¹⁵ times. A reaction with 5-F-AZADO in dichloromethane was achieved when *tert*-butyl nitrite (*t*-BuONO) was employed. They also showed that it was also possible to precipitate 5-F-AZADO⁺NO₃⁻ at the end of the reaction (72% was recovered) with the recovered salt showing the same reactivity in a ²⁰ subsequent reaction. Indeed, around a similar time, Kakimoto and
- ²⁰ subsequent reaction. Indeed, around a similar time, Kakimoto and co-workers reported how 1-methyl-2-azaadamantane *N*-oxyl (1-Me-AZADO) could be recycled.⁷⁷ This radical was used in conjunction with NaNO₂ and HNO₃ and the salt 1-Me-AZADO⁺NO₃⁻ was separated from the organic (product) phase as due to its water solubility and then re-used

²⁵ due to its water solubility and then re-used.

More recently Lauber and Stahl studied the use of ABNO and ketoABNO for such NO_x type systems.⁷⁸ Although the previous work using AZADO based radicals demonstrated good performance, this more recent study was motivated by the fact

- ³⁰ that ABNO based radicals are significantly easier to prepare. In this study they initially prepared a range of ABNO derivatives, many of which had not been reported previously. These ABNO based radicals were then compared along with a number of TEMPO derivatives for their ability to oxidise cyclohexanol. It
- ³⁵ was found that ABNO and ketoABNO delivered the best performance in these screening tests. Interestingly, the results did

not show a correlation between redox potential and catalytic performance. The authors said efforts to understand the factors behind good catalyst performance were underway, but suggested ⁴⁰ that in some cases the derivatives may not be as stable under the reaction conditions. In this study, they then examined ABNO and ketoABNO for a range of substrates, using three different methods. (Figure 14)

Method A: ABNO (5 mol%), NaNO₂ (10 mol%), acetic acid (1 M), r.t. and O₂ (balloon) Method B: ABNO (5 mol%), NaNO₂ (10 mol%), HNO₃ (20 mol%) acetonitrile (1 M), r.t. and air (balloon) Method C: ketoABNO (5 mol%),

NaNO₂ (10 mol%), HNO₃ (20 mol%) acetonitrile (1 M), r.t. and O₂ (balloon)

Figure 14 Methods for alcohol oxidation using ABNO or ketoABNO.

Excellent yields could be obtained for range of functionally diverse substrates. Method A gave the best performance overall, being applicable to the widest range of substrates, although in ⁵⁰ some cases Method C delivered higher yields. Although they demonstrated that these nitroxyl NO_x systems have excellent substrate scope, they also highlighted that there are some limitations. For example aniline derivatives are not suitable as the conditions may lead to the formation of diazo compounds. They ⁵⁵ also found that tertiary amines could be low yielding and a possible explanation for this was that such substrates could react with the acids that are utilised in these methods.

There are a number of papers which have looked at immobilising radicals for NO_x systems to facilitate the recycling 60 of the radical. Zhu et al. utilised a TEMPO functionalised ionic liquid with NaNO2 and the radical could be separated and recycled.⁷⁹ As part of their studies examining a system which used NH₄NO₃ as the source of NO_x, Stavber and co-workers employed a commercially available polymer-supported form of 65 TEMPO, enabling the radical to be recycled.⁸⁰ Karimi et al. have developed recyclable systems that use TEMPO covalently tethered to mesoporous silica (SBA-15) in conjunction with either sodium nitrite⁸¹ or *t*-BuONO.⁸² They also reported a *t*-BuONO system with TEMPO supported on magnetic core-shell 70 nanoparticles, which can be easily separated (magnetically) and re-used.83 There have also been studies,84 including mechanistic studies,⁸⁵ where NO_x gas has been adsorbed onto silica-tethered TEMPO and then used for alcohol oxidation.

The most efficient way to utilise such solid supported catalysts ⁷⁵ is to operate a continuous flow system, something that was recently reported by Hermans and co-workers.⁸⁶ They demonstrated the aerobic oxidation of alcohols using (commercially available) silica-immobilised TEMPO and with catalytic amounts of HNO₃ as the source of NO_x. As mentioned ⁸⁰ earlier, flow systems also offer improved safety and in this case 5 bar of O₂ was used. They demonstrated that this flow approach had superior space-time-yields (i.e. the product yield per unit of time and per reactor volume) compared to previously reported batch systems. The flow system was tested on a number of

representative model substrates including aliphatic alcohols and renewable substrates (lactic acid and 5-hydroxymethylfurfural).

- In summary, the recent developments in stable radicals for ⁵ aerobic oxidation of alcohols are very promising. It has been shown that these systems have excellent substrate scope and tolerance of a wide range of functional groups. Each method has specific substrate limitations however correct choice of method should allow most substrates to be oxidised efficiently. The
- ¹⁰ methods often employ very mild conditions and it has been shown in some cases that it is possible to combine these oxidation reactions with other reactions in a one-pot manner. For example, Christmann and co-workers have described the Cu(I)/TEMPO oxidation of Z-allylic alcohols or E/Z mixtures with concomitant
- ¹⁵ isomerisation (by DMAP) to form (*E*)- α , β -unsaturated aldehydes.⁸⁷ They also demonstrated that alcohol oxidation followed by an organocatalytic intramolecular Diels-Alder reaction could be carried out in one-pot, while Jang and co-workers demonstrated that a Cu/TEMPO oxidation of allylic
- ²⁰ alcohols could be carried out in tandem with the enantioselective Michael addition using a chiral amine catalyst.⁸⁸ They also found that if TEMPO was added in larger quantities, an addition reaction took place, resulting in tandem oxidation/Michael addition/ α -oxyamination reactions. There are a number of ²⁵ examples utilising these catalyst systems for the Passerini
- reaction (Fig 15).⁸⁹ This reaction involves the condensation of an isocyanide with an aldehyde or ketone and carboxylic acid. These studies demonstrated that aldehydes or ketones could be generated *in situ* from the oxidation of alcohols.

$$R^{1} OH + R^{2}NC + R^{3} OH \xrightarrow{\text{TEMPO/oxidant}} R^{3} OH \xrightarrow{O} R^{3} OH R^{1} OH R^{1} OH R^{2}$$

30

Figure 15 Passerini reaction using alcohols.

In the studies we have highlighted, model substrates have been examined that are of relevance to applications in the fine chemical, pharmaceutical and agrichemical industries. A number ³⁵ of other studies have explored the oxidation of lignin and lignin model compounds, an important challenge if we are to exploit renewable resources for chemicals. These reactions involve alcohol oxidation and also C-C bond cleavage reactions. Hanson and co-workers have examined Cu/TEMPO catalyst systems,⁹⁰ ⁴⁰ while Stahl and co-workers examined a range of catalysts

systems, focusing on the use 4-acetamido-TEMPO (4-AcNH-TEMPO) combined with HNO₃, and HCl as co-catalysts.⁹¹ The results from these studies are promising, and stable radicals may have a role to play in this extremely difficult challenge.

45 Expanding the Scope of Reactions

Although the majority of studies reported to date have examined alcohol oxidation, in recent years there has been a growing number of publications looking at other oxidative transformations. Herein we will highlight some of the recent 50 developments involving stable radicals.

C-N Bond Formation

There have been a number of interesting reports of C-N bond forming reactions using TEMPO based catalysts. Zhang and Jiao ⁵⁵ reported a novel Cu-catalysed oxidative amidation-diketonisation reaction of terminal alkynes leading to α -ketoamides, in which molecular oxygen is used as both the oxidant and a reactant (Figure 16).⁹² Labelling studies indicated the product oxygen atoms came from O₂ rather than H₂O. The reaction was mainly ⁶⁰ limited to activated substrates, for example an aliphatic alkyne was low yielding and aliphatic amines were unreactive.

$$R \longrightarrow H_2N - R' \xrightarrow{\begin{array}{c} CuBr_2 (10 \text{ mol}\%), \text{ TEMPO (10 mol}\%)}_{\begin{array}{c} pyridine (4 \text{ equiv}), H_2O (10 \text{ equiv})} & O \\ \hline H_2O (10 \text{ equiv}) \\ \hline H$$

Figure 16 The formation of α-ketoamides from aromatic amines and terminal alkynes.

More recently Chen and co-workers reported the use of iron nitrate/TEMPO for the preparation of amides from aromatic alcohols and amine hydrochloride salts.⁹³ This was a one pot, two-step procedure whereby Fe(NO₃)₃/TEMPO was used to carry ⁷⁰ out aerobic oxidation of the alcohol (limited to simple aromatic alcohols). Once the aldehyde was produced, the (aliphatic) amine hydrochloride salt was added along with CaCO₃ and *tert*-butyl hydroperoxide (TBHP). In this second step, it is believed that the oxidation of the hemiaminal is performed by Fe(III) and TBHP.

⁷⁵ It is also worth mentioning a method that was reported in 2010 for the intermolecular C-H bond amination of acidic aryl C-H bonds with primary aromatic amines.⁹⁴ This was applied to electron-deficient polyfluoroarenes and polychloroarenes and azoles as shown in Figure 17. The role of TEMPO was unclear, ⁸⁰ however its presence (at relatively high loadings) did improve the product yields.

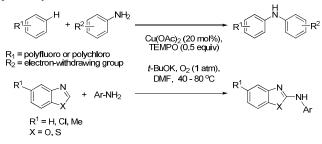


Figure 17 Cu/TEMPO C-H bond amination.

Maiti and co-workers reported methods for the stereoselective ⁸⁵ nitration of olefins. In their first report, they combined TEMPO (0.4 equiv.) with AgNO₂ (3 equiv.) to carry out the nitration of a wide range of olefins with selectivity to the *E* isomer.⁹⁵ The method was then improved when they demonstrated that it was possible to avoid the use of silver salts (Figure 18). First they ⁹⁰ showed that Fe(NO₃)₃ could be used,⁹⁶ then they reported a metalfree protocol using *t*-BuONO.⁹⁷

In these studies they demonstrated the utility of these methods for a wide variety of substrates: aromatic, aliphatic, heteroaromatic and even substrates containing other alkene or alkyne 95 functionality. In most cases, the products were obtained in good to excellent yields and had excellent *E* selectivity. Alkenes close to electron withdrawing groups reacted slower; therefore aliphatic terminal olefins could be selectively nitrated over a terminal alkene or indeed alkyne next to an ester group. There were also s examples of substrates where a terminal olefin could be selectively nitrated in the presence of an internal olefin.

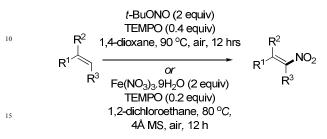


Figure 18 Stereoselective nitration of olefins.

Maiti and co-workers also reported the (*E*)-nitroolefins *via* the decarboxylative nitration of α,β -unsaturated carboxylic acids, using t BuONO (2 acids) and TEMBO (20 mal⁹).⁹⁸ It use

²⁰ using *t*-BuONO (2 equiv.) and TEMPO (80 mol%).⁹⁸ It was shown that such reactions could proceed without TEMPO but a mixture of *E* and *Z* isomers were obtained, while TEMPO led to selective formation of the *E* isomer.

25 C=N Bond Formation

Synthesis of imines

Imines are versatile intermediates and can be used to prepare a variety of important chemicals. They are typically prepared from the condensation of amines with carbonyls (usually aldehydes).

³⁰ Oxidation catalysts can be used to make imines from alcohols and amines, in other words, generating the carbonyl *in situ* using an oxidation reaction. Imines can also be prepared *via* dehydrogenation of amines.⁹⁹ Figure 19 outlines the ways in which metal/nitroxyl radical catalysts have been used for the ³⁵ synthesis of imines (and azo compounds).

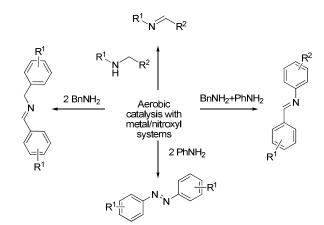


Figure 19 General overview of the synthesis of imines and azo compounds *via* metal/nitroxyl/O₂ catalysis.

⁴⁰ In 2011, Xu and co-workers described a mild one-pot imine synthesis from alcohols and amines with Pd(OAc) and TEMPO.¹⁰⁰ The reaction proceeded without TEMPO however superior performance was obtained when the radical was present, although the reason for this is not clear.

⁴⁵ In 2012, the same group reported that Cu/TEMPO could be used to prepare imines *via* this route. As discussed earlier, the replacement of Pd with Cu is desirable and it was found that Cu/TEMPO could be used to prepare a wide variety of structurally diverse imines in good to excellent yields.¹⁰¹ It also ⁵⁰ operated under very mild conditions; CuI (1 mol%), bpy (1 mol%) and TEMPO (2 mol%) in CH₃CN at room temperature and with an "open flask". Although aldehydes react with amines to form imines in the absence of a catalyst, it was also shown in this paper that CuI accelerates this condensation reaction; ⁵⁵ consequently this one-pot approach from alcohols is a sensible route for the preparation of imines.

In 2011, Hu and Kerton demonstrated that CuBr₂/TEMPO could be used to prepare imines from benzylamines under air at 25 °C in CH₃CN/H₂O.¹⁰² The catalyst could also be used for the 60 oxidative coupling reaction between benzylamines and anilines at 45 °C. They also showed that electron donating anilines could undergo dehydrogenative coupling to form azo compounds in good yields at 60 °C. As discussed earlier, Cu(I) systems are more active for alcohol oxidation, and recently Xu and co-65 workers reported a copper(I)/TEMPO system for the oxidation of amines to imines under neat conditions (i.e. no additional solvent).103 The same group also reported the use of Fe(NO₃)₃/TEMPO for the synthesis of imines.¹⁰⁴ In this study they demonstrated that this catalyst could be used for the 70 synthesis of imines via the oxidation of amines, the oxidation of alcohols with amines and also the oxidation of anilines with benzylamines to form cross imines. They showed a broad substrate scope, however aliphatic substrates were not suitable for this catalyst system.

- ⁷⁵ In 2012, Sonobe *et al.* published an excellent paper which described the synthesis of imines and their subsequent reactivity in C-C bond forming reactions.¹⁰⁵ This study utilised copper(I) complexes in combination with the sterically unhindered nitroxyl ketoABNO. Significantly this catalyst system was able to oxidise
- ⁸⁰ aliphatic amines and bulky amines that were previously not suitable when TEMPO was employed. It was clear that the utilisation of ketoABNO made possible reactions that could not be carried out using TEMPO. For example, they employed bulky ligands to ligate the copper and this would not have been suitable swith the sterically hindered TEMPO. We will highlight the C-C bond forming reactions shown in this study in a later section.

Oximes and Oxime Ethers

In 2012, Wertz and Studer reported a metal free TEMPO ⁹⁰ catalysed method for preparing oximes and oxime ethers from hydroxylamines and alkoxyamines (Figure 20).¹⁰⁶

$$R^{1} \xrightarrow{\text{N}^{-}\text{OR}^{3}} \frac{\text{4-X-TEMPO (5-10 mol\%), O}_{2}}{\text{benzotrifluoride, 24 h, r.t. or 80 °C}} \xrightarrow{\text{R}^{2}} R^{2}$$

95 Figure 20 TEMPO mediated oxidation of hydroxylamines and alkoxyamines to oximes and oxime ethers.

They utilised TEMPO, 4-OH-TEMPO or 4-acetamido-TEMPO (4-AcNH-TEMPO) for these reactions and while these all

70

performed similarly, the 4-substituted radicals were more readily separated from the product compared to TEMPO. It was found that TEMPO (or the derivatives) could not act catalytically for aliphatic hydroxylamines, which were less reactive and in those

- ⁵ cases an excess of TEMPO was required. For alkoxyamines and benzylic hydroxylamines it was possible to use catalytic amounts of the radical along with O₂ to produce products in good to excellent yields. They also showed that benzyl bromides could be converted to oxime ethers in a one-pot procedure where the
- ¹⁰ alkoxyamines were formed *in situ*, although excess TEMPO (2.2 equivalents) was required in this case.

Suzuki *et al.* outlined a method for the aerobic oxidation of amines to oximes.¹⁰⁷ This is a rare example that does not utilise a nitroxyl radical as the stable radical. Here they have used 1,1-

- ¹⁵ diphenyl-2-picrylhydrazyl (DPPH) in combination with a heterogeneous tungsten (WO₃/Al₂O₃) co-catalyst (Fig 21). The catalyst could oxidise alicylic and aliphatic amines to their corresponding oximes in excellent yields. The catalyst showed good selectivity for amines. For substrates that possessed alcohol
- ²⁰ groups (e.g. 5-hydroxylpentylamine and 4hydroxycyclohexylamine) the amine could be oxidised and the alcohol group remained intact. They also demonstrated that the DPPH-WO₃/Al₂O₃ catalyst could be recycled and reused (3 cycles) without loss of performance. In the case of secondary
- $_{25}$ amines, it was possible to oxidise these to their corresponding nitrones. In these studies, they used a pressurised reactor and a 7% O₂ gas mixture to ensure reactions were outside the flammability limits.

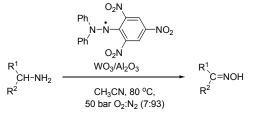


Figure 21 Aerobic oxidation of amines to oximes using DPPH WO₃/Al₂O₃.

Synthesis of N-Heterocycles

- ³⁵ Nitrogen containing heterocycles are often the basis of natural products and pharmaceuticals, therefore efficient methods to produce such structures are valuable. Han and co-workers have published a number of papers describing the synthesis of *N*-heterocycles employing TEMPO and TEMPO derivatives as
 ⁴⁰ catalysts. In 2008, they reported that 4-methoxy-TEMPO could
- be utilised as a catalyst for the synthesis of 2-substituted benzoxazoles, benzothiazoles, and benzimidazoles utilising the route shown in Figure 22.¹⁰⁸ They prepared a range of substituted heterocyles in fair to excellent yields.

30

Figure 22 Synthesis of benzoxazoles, benzothiazoles, and benzimidazoles using 4-methoxy-TEMPO.

` In 2011, they described the synthesis of 2-aryl quinazolines by reacting arylmethanamines with either 2-aminobenzoketones or

⁵⁰ 2-aminobenzaldehydes (Fig 23).¹⁰⁹ Once again this was a metalfree system but they employed 4-hydroxy-TEMPO as the catalyst in this instance. Products were obtained in good to excellent yields.

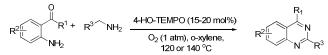


Figure 23 Synthesis of 2-aryl quinazolines using 4-HO-TEMPO.

In 2012, they reported another method for the synthesis of 2substituted quinazolines and 4*H*-3,1-benzoxazines and in this case, they utilised a catalyst system more similar to that ⁶⁰ employed for alcohol oxidation.¹¹⁰ Screening various conditions it was found that the addition of CuCl improved the yield and rate of these reactions. It was also noted that the addition of nitrogen ligands had a positive effect with 4-diazabicyclo[2.2.2]octane (DABCO) delivering the best performance, with optimised ⁶⁵ conditions shown in Figure 24. The optimised conditions used lower loadings of 4-hydroxy-TEMPO and lower temperatures compared to their previous study. A range of substituted heterocycles were prepared in good to excellent yields for the majority of cases.

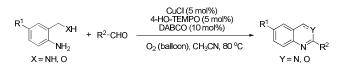
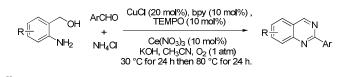
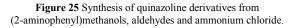


Figure 24 Synthesis of 2-substituted quinazolines and 4*H*-3,1benzoxazines using Cu/4-HO-TEMPO.

In 2013, Chen *et al.* developed a three-component cascade ⁷⁵ synthesis of quinazoline derivatives using CuCl, bpy and TEMPO in the presence of cerium nitrate (Figure 25).¹¹¹ (2aminophenyl)methanols and a variety of substituted benzaldehydes were converted smoothly to their corresponding 2arylquinazolines in moderate to excellent yields.





In 2012, we reported a method for synthesising indoles and quinolines *via* aerobic oxidation of amino alcohols.¹¹² As shown ⁸⁵ in Figure 26, we utilised the Cu/TEMPO catalyst system previously optimised by Kumpulainen and Koskinen.²⁹

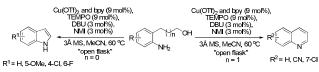
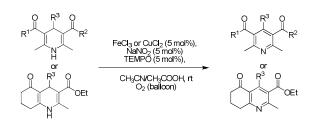


Figure 26 Synthesis of *N*-heterocycles *via* Cu/TEMPO catalysed aerobic oxidation of amino alcohols.

60

This study differs from the previous examples by Han and coworkers because in this case, alcohol oxidation is a key step in the reaction. Once the aldehyde is formed an intra-molecular cyclisation and dehydration takes place to form the heterocycle.

- ⁵ Indoles were prepared in moderate to good yields, although it was found that extended reaction times led to poorer yields and control experiments indicated that the catalyst caused product decomposition. The selectivity of Cu/TEMPO for primary alcohols was demonstrated using a substrate containing a ¹⁰ secondary alcohol group, which remained intact. For the synthesis of quinolones it was found that 1,2,3,4tetrahydroquinoline-2-one was formed as by-product, indicating that upon cyclisation there were two competing pathways; dehydration or further alcohol oxidation to give 1,2,3,4-
- ¹⁵ tetrahydroquinoline-2-one. The use of molecular sieves and a drying tube helped promote the synthesis of the desired quinoline. In 2013, Li and co-workers developed a room temperature oxidative aromatisation of substituted Hantzsch 1,4-dihydropyridines (1,4-DHPs) using either FeCl₃ or CuCl₂
 ²⁰ combined with NaNO₂ and TEMPO (Fig 27). ¹¹³ In most cases, FeCl₃ was used although there were some examples where CuCl₂ gave better performance. It was possible to obtain a range of products in excellent yields in under 60 min.



25

Figure 27 oxidative aromatisation of substituted Hantzsch 1,4dihydropyridines (1,4-DHPs).

Whilst this review focuses on the use of stable radicals as ³⁰ catalysts, it is worth mentioning related work in the synthesis of heterocycles. Mancheño and co-workers have utilised TEMPO derived oxoammonium salts as a stoichiometric oxidant for the synthesis of oxazinones,¹¹⁴ and substituted quinolines and dihydroquinazolines.^{115,116} While Chiba and co-workers reported ³⁵ the synthesis of substituted isoxazoles and pyrazoles, *via* TEMPO mediated C–H bond oxidation of oximes and hydrazones, although excess quantities of TEMPO (3-6 equiv.) were

⁴⁰ C≡N Bond Formation

employed in this example.¹¹⁷

Very recently, there were four independent reports (including one from our group), published within a short space of time, demonstrating the use of aerobic Cu/nitroxyl systems for the synthesis of nitriles.^{118,119,120,121} The nitrile group is an important

⁴⁵ functionality in chemistry and often the synthesis of nitriles relies on undesirable methods. In 1983, Semmelhack and Schmid reported that TEMPO could be employed for the electrooxidation of amines to nitriles;¹²² however there were no aerobic methods for selectively producing nitriles using such radicals. In ⁵⁰ these recent publications, three papers focused on the synthesis of nitriles from alcohols or aldehydes using aqueous ammonia as the nitrogen source (Figure 28). Starting from alcohols, the catalyst produces the aldehyde and subsequently oxidises the imine, which readily forms *via* the aldehyde and ammonia.

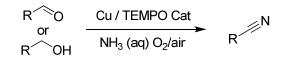


Figure 28 Synthesis of nitriles from alcohols or aldehydes using Cu/TEMPO/O₂ systems.

Tao and co-workers used 5 mol% Cu(NO₃)₂ (no ligand was used), 5 mol% TEMPO, 3 equivalents of NH₃ and DMSO as the solvent. The flask was flushed with O₂ and then sealed and heated ⁶⁵ to 80 °C for 5 hrs. For aldehydes the reaction could be performed without TEMPO. A range of benzylic substrates were demonstrated but the catalyst was not suitable for aliphatic substrates. They also demonstrated that a one-pot procedure could be employed for the synthesis of aryl amides from the ⁷⁰ corresponding benzyl alcohol. Once the nitrile had been produced, acetaldoximine and water were then added to the reaction mixture and heated to 100 °C for 24 hrs.

Huang and co-workers described a method that utilised a more reactive Cu(I) system. This enabled a wide range of functionalised alcohols (including aliphatic) to be converted to the corresponding nitrile, in good to excellent yields, under mild conditions. They utilised a catalyst system composed of 5 mol% CuI, 5 mol% bpy and 5 mol% TEMPO. They added 2 equivalents of aqueous ammonia and carried out the reaction under an O₂ atmosphere (balloon). Activated alcohols were converted at room temperature (24 hrs) with ethanol as the solvent. Reactions with aliphatic substrates were carried out in acetonitrile at 50 °C (24 hrs). In the case of benzylic alcohols they also demonstrated that a one-pot procedure could be employed for the synthesis of biaryl se heterocycles. Once the nitrile was produced reagents were then added to convert the nitrile to tetrazoles, imdazolines, thiazolines, triazolpyridines and oxazolines.

We avoided the use of pure O2 atmospheres and developed methods that used air (open flask) or dilute oxygen (8%) 90 mixtures. Activated aldehydes were converted to the corresponding nitrile using an "open flask" method. 10 mol% Cu(OTf)₂, bpy and TEMPO were used. The water soluble radical 4-sulfonatooxy-TEMPO was also used as this could be readily washed out from the product. The reaction was carried out in 95 acetonitrile/water and NaOH, with the presence of this base improving reaction rate. This system was open to the air and therefore aqueous ammonia was slowly added during the reaction to replace ammonia that had evaporated. The "open flask" method could be used from 25-70 °C, above this temperature the 100 ammonia evaporated before reacting. It was found that aliphatic substrates were slow to react using this method, therefore based on Stahl's Cu(I) studies,³⁰ we switched to using [Cu(MeCN)₄][OTf]. The improved reactivity of Cu(I)/TEMPO is not maintained when substantial amounts of water are present, ¹⁰⁵ therefore acetonitrile was used along with 2.5 equivalents ammonia. To prevent evaporation of ammonia a balloon

containing air was attached to the condenser. The modified method allowed octanal to be converted cleanly at 25 °C while 1-octanol required 50 °C. With an aromatic aldehyde at a temperature of 120 °C, inexpensive CuCl₂ could be used at 1 5 mol% along with 1 mol% 4-sulfonatooxy-TEMPO. At such a

temperature, a pressurised reactor is required to prevent ammonia evaporation; therefore a pressurised atmosphere of 8% O₂ was used.

Kim and Stahl had also found that nitriles could be produced 10 from alcohols and ammonia; however due to the aforementioned studies they focused on the selective oxidation of primary amines to nitriles. Oxidation of amines can lead to a variety of products, 123 and as discussed earlier Cu/TEMPO catalyst systems can catalyse the aerobic oxidation of primary amines to the 15 corresponding homocoupled imines. In those studies nitriles are sometimes seen as a by-product.^{102,103} Kim and Stahl demonstrated that unhindered radicals ABNO and AZADO improved the yield and selectivity of nitrile versus homocoupled imine. As shown in Figure 29 the optimised conditions utilised

20 4,4'-^tBu₂bpy (4,4'-di-tert-butyl-2,2'-bipyridyl) as a ligand, DMAP (4-dimethylaminopyridine) as the base and ABNO as the radical.

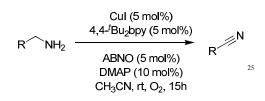


Figure 29Aerobic oxidation of primary amines to nitriles.

This catalyst system was able to convert a range of benzylic, allylic and aliphatic primary amines to nitriles, in good to 30 excellent yields. Preliminary mechanistic experiments indicate that the nitrile is not formed via the homocoupled imine, but rather that catalyst carries out a double oxidation; oxidation of the amine to the primary imine followed by oxidation of this imine to the nitrile.

Carbon-Carbon Bond Formation

35

The formation of C-C bonds is a powerful tool in organic synthesis. Recently, there have been several reports that have utilised stable radicals for the construction of C-C bonds, using a 40 number of different approaches.

In 2008, Studer and co-workers reported the use of TEMPO as an aerobic catalyst for the homocoupling reaction of aryl-, alkenyl- and alkynyl-Grignard reagents.¹²⁴ More recently, they followed this up with a study showing that TEMPO could be used 45 as a catalyst for the cross-coupling reaction between nitrones and

alkynyl-Grignard reagents (Figure 30).¹²⁵

Figure30 TEMPO mediated cross-coupling reaction between nitrones and alkynyl-Grignard reagents

50 This is a useful transformation because the alkynylated nitrone products are valuable precursors for biologically useful isoxazoles. The authors also demonstrated that they could prepare a range of isoxazoles in good yields, using these products.

In 2012, Jiao and co-workers described the use of TEMPO to 55 catalyse the C-C bond formation between two Csp³-H bonds.¹²⁶ This transformation provided a simple and efficient approach to modify 9,10-dihydroacridine derivatives at the 9-position under the conditions shown in Figure 31.


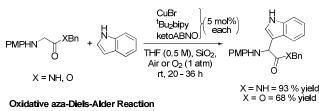


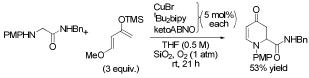
Figure 31 TEMPO-catalysed aerobic oxidative C-C coupling of 9,10-60 dihydroacridines with carbon nucleophiles.

They demonstrated this for acridines with a range of aliphatic and aromatic groups attached to the nitrogen and a number of different nucleophiles (examples include nitroethane. 65 nitromethane, malonate and malononitrile).

As discussed earlier, Sonobe et al. utilised a Cu/ketoABNO system for the synthesis of imines from amines. In this study they also demonstrated a number of C-C bond forming reactions, by reacting the formed imines. They carried out the nucleophilic 70 addition of a Grignard reagent to an imine that had been produced via oxidation catalysis. They also carried out a series of coupling reactions, with some example shown in Figure 32.

Oxidative Friedel-Crafts (CDC) Reactions





Oxidative Strecker Reaction CuBr

75

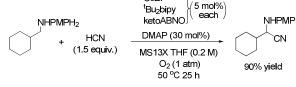


Figure 32 Examples of Oxidative reactions of amines using Cu/ketoABNO/O2

As well as the reactions shown in Figure 32, they also demonstrated than an asymmetric aerobic CDC reaction could be carried out between a glycine ester and a nitroalkane. There are 80 very few examples of aerobic asymmetric CDC reactions and in

70

this case the copper was ligated with a chiral bis(oxazoline) ligand. This impressive study demonstrates how these oxidation catalysts have the potential to be very valuable tools in organic synthesis.

- ⁵ Indole derivatives are known to exhibit biological activity and are common features of natural products. Liu and co-workers demonstrated that TEMPO could be used as a catalyst for the trimerisation of indoles toward 2,2-disubstituted indolin-3-one derivatives in moderate to excellent yields (Figure 32).¹²⁷ In their
- ¹⁰ first study, they utilised TEMPO without any metal co-catalysts, and subsequently they also used CuCl. The use of CuCl enabled the loading of TEMPO to be reduced and in some cases the reaction time was also reduced. The Cu/TEMPO system also delivered better performance for derivatives containing strong ¹⁵ electron-withdrawing groups. In the system utilising only
- TEMPO, when $R= NO_2$ or CN, the desired product was not obtained, while the Cu/TEMPO system afforded these products in moderate yields. They also showed that the Cu/TEMPO system could be used for the dimeric reaction of 2-substituted indoles.

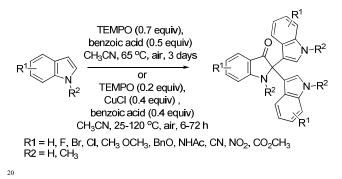


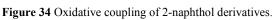
Figure 33 Trimeric reaction of indoles using TEMPO.

Sekar and co-workers reported that TEMPO improved the catalytic performance of copper catalysed enantioselective ²⁵ coupling of 2-napthol derivatives (Figure 34).¹²⁸ In this study it was found that the reaction could proceed with just the (*R*)-BINAM-CuCl catalyst (where BINAM = 1,1'-binaphthyl-2,2'-diamine), but the addition of TEMPO significantly improved the reactivity, enabling these reactions to be carried out at room ³⁰ temperature (rather than 90 °C) in shorter reaction times (2-4

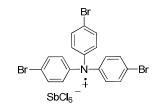
days rather than 7-9 days). A range of 1,1'-binaphthol derivatives were prepared in good to excellent yields (77-98%) with enantioselectivities up to 97% *ee* (depending on the substituents).



35

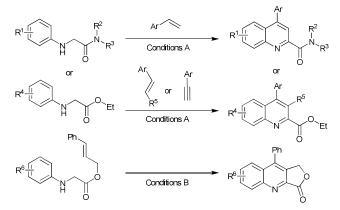


There are also some recent examples using tris(4bromophenyl)aminium hexachloroantimonate (TBPA^{+•} SbCl₆⁻). ⁴⁰ This radical cation (Figure 35) has been used as an aerobic oxidation catalyst in C-C bond forming reactions.



⁵⁰ Figure 35 tris(4-bromophenyl)aminium hexachloroantimonate.

Jia *et al.* prepared substituted quinolines from peptides and glycine derivatives using this radical cation.¹²⁹ Optimisation studies found that in most cases, using InCl₃ as a co-catalyst resulted in improved yields and a range of substituted quinolines ⁵⁵ were prepared with the majority in good yields (Figure 36).



Conditions A =10 mol% TBPA^{*}· SbCl₆^{-*}, 10 mol% InCl₃, air or O₂ (1 atm),CH₃CN, rt, 3-24 h Conditions B =10 mol% TBPA^{*}· SbCl₆^{-*}, air or O₂ (1 atm), CH₃CN, rt, 12 h

Figure 36 Aerobic synthesis of quinolines using TBPA^{+•} SbCl₆⁻.

⁶⁰ It was found that O₂ was vital for the reaction to take place and the authors proposed some mechanistic details. They believe that it is likely O₂ first reacts with TBPA^{+•}, forming a peroxy radical cation species. This peroxy species is then responsible for initiating the reaction by abstracting a hydrogen atom from the ⁶⁵ substrate (on the aliphatic carbon adjacent to the nitrogen).

It was shown that TBPA^{+•} SbCl₆⁻ could be used to catalyse a double Friedel-Crafts reaction of glycine derivatives with indoles (Figure 37).¹³⁰ A range of bisindolylmethane derivatives were prepared in good to excellent yields.

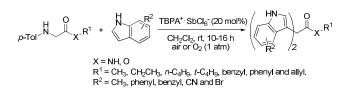
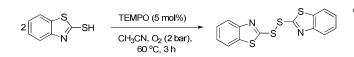


Figure 37 Friedel-Crafts reaction using TBPA^{+•} SbCl₆⁻.

The importance of C-C bond formation means that this is likely to be an area that will continue to grow and develop. Further information in this area has been highlighted in a recent review by Mancheño and Stopka which also includes closely related 5 systems not under the remit of this review, for example, non-aerobic systems and the use of oxoammonium salts as stoichiometric oxidants.131

Miscellaneous Reactions

10 In 2011, Yang and co-workers described the use of TEMPO as a catalyst for oxidative S-S bond formation.¹³² In this example, 2,2'-disbenzothiazole disulphide is used in the production of rubber, however S-S bond formation is generally a useful transformation. It was shown this product could be prepared 15 catalytically using 5 mol% TEMPO (Figure 38).



20 Figure 38 Aerobic oxidative homocoupling of 2-mercap-tobenzothiazole catalysed by TEMPO.

Wang and Jiao discovered that TEMPO could be used as a catalyst for the synthesis of useful oxo nitrile compounds.¹³³ These molecules can be used as precursors for the synthesis of $_{25}$ desirable chemicals such as isoquinolines, α -hydroxyketones and alkenenitriles. The TEMPO mediated reaction is outlined in Figure 39 and involves the cleavage, oxygenation and nitrogenation of a C=C double bond. The protocol uses TEMPO as the catalyst and requires the use of trimethylsilyl azide 30 (TMSN₃). In the case of benzocycloakenes, the reaction

- demonstrated good regioselectivity with oxygenation occurring at the benzylic site. In the case of aliphatic alkenes, the reaction was slower and it was found that the addition of phenyliododiacetate improved the yield. They also looked at terminal alkenes in the
- 35 form of styrenes, which results in the formation of the corresponding carbonyl compound.

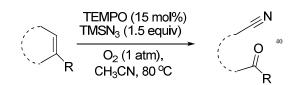


Figure 39 TEMPO mediated cleavage, oxygenation and nitrogenation of C=C double bonds to form oxo nitriles.

Ding, Cao and co-workers have described the oxidative deprotection of aldoximes using an FeCl₃/TEMPO system (Figure 40).¹³⁴ They postulate that cleavage of the oxime produces NO, which then becomes an active species in the 50 catalytic cycle and improves catalytic performance. A number of aldoximes were oxidised to their corresponding aldehydes in

excellent isolated yields, however ketoximes were slow to react and resulted in low yields.

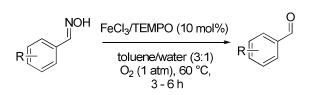


Figure 40 Oxidative deprotection of aldoximes

Conclusions and Outlook

In recent years there have been important strides made in the use of stable radicals for aerobic oxidation catalysis. Alcohol 60 oxidation has gained a lot of research interest and there are now a variety of different methods that can be used efficiently for both primary and secondary alcohols. Importantly, these methods are tolerant of many functionalities and this means that the potential substrate scope is extremely wide. The performance of these 65 systems is arguably at the stage where they could be utilised on a larger industrial scale for the synthesis of some products. There have also been a growing number of reports in which stable radicals are shown to have potential for a wider range of oxidation reactions. In some cases, the performance (e.g. catalyst 70 loading/yields) may not yet be practical, but this is something that should improve as the area matures. We believe that the variety of possible reactions will continue to increase. This may well be driven by a move towards more reactive and sterically diverse radicals. The recent application of radicals such as ABNO and 75 AZADO has already demonstrated that they can have significant advantages over the commonly used TEMPO. The level of sophistication of stable radicals may also increase as it is becoming clear that we can improve the performance of catalysts by tuning both the sterics and electronics of these radicals.^{76,135,136} ⁸⁰ As we have highlighted, there are also a few examples where radicals other than nitroxyls have been exploited, and again utilising a wider range of stable radicals may lead to a greater

diversity of potential reactions. We believe we are entering an exciting time for this area of chemistry and the prospects for 85 oxidation catalysis with stable radicals are extremely promising.

Ultimately the sign of success for a catalytic method is that it is used on a larger, industrial scale. However, we believe there remain a few challenges to such aerobic systems being employed on a larger scale. From a catalyst performance/cost perspective, if 90 these catalysts are to be used for producing less expensive fine chemicals (e.g. fragrance and flavour molecules), then the radicals will need to be recovered and re-used for a process to be economically viable. The cost of radicals such as TEMPO is something that has been previously discussed in relation to ⁹⁵ industrial applications,⁵ with the use of solid supported TEMPO highlighted as a way of improving the practicality on a larger scale. Unhindered radicals (e.g. AZADO and ABNO), have emerged as very promising catalysts and these radicals are likely to be more expensive than TEMPO. Consequently, the recovery 100 and re-use of such radicals will be key for some applications.

Another significant obstacle hindering the industrial viability of these catalytic systems is the use of O₂ as the terminal oxidant. Although oxygen is utilised on a large scale for the production of commodity chemicals (e.g. terephthalic acid) it is rarely used by 105 the pharmaceutical industry. In a review of large-scale oxidations

in the pharmaceutical industry (written by researchers from Pfizer), they stated: "Oxygen gas has the advantage of being the least expensive and most readily available oxidant, but the safety issues surrounding its use make it one of the least frequently used ⁵ reagents." ¹³⁷ As mentioned earlier, the majority of industrial applications for TEMPO utilise bleach as the oxidant.⁵ More recently Holan and Jahn reported the use of TEMPO and AZADO for the oxidation of alcohols.¹³⁸ In this case, they utilised *t*-BuONO as a stoichiometric oxidant under anaerobic

- ¹⁰ conditions. The authors point out that such an approach avoids the hazards associated with using O_2 . In our own opinion, such an approach is probably a more attractive option to those working in the pharmaceutical industry at the present time. But using *t*-BuONO as a stoichiometric is most likely not a viable option ¹⁵ for the production of cheaper fine chemicals and in these cases
- aerobic methods would be more desirable.

For aerobic oxidations to be exploited on a larger scale, an important task is demonstrating the use of safer methods for aerobic oxidations. As is evident in this review, it is common in

- $_{\rm 20}$ academic studies that pure ${\rm O}_2$ atmospheres are utilised. On a small scale, the dangers of ${\rm O}_2$ may be limited but on a larger scale, even air would be too dangerous to use with organic solvents. Utilising air may be viable for aqueous systems (e.g. laccase / nitroxyl systems) but processes using organic solvents
- ²⁵ reactions require *limiting oxygen concentrations* (LOC). The LOC is the concentration of oxidant below which combustion is not possible under specified conditions. For most organic solvents (and substrates) an O₂ concentration of less than 10% is usually needed to achieve LOC.¹³⁹ A downside of using dilute
- $_{30}$ O₂:N₂ gas mixture is that reactions require comparatively higher pressures (e.g. tens of bars) to achieve sufficient O₂ concentrations in the liquid phase. Such pressures are another deterrent to those in the pharmaceutical industry. It seems clear that the best way to make such pressurised systems scalable is to
- ³⁵ use a continuous flow system and as we have highlighted there are already some examples of flow systems with stable radicals. Continuous flow is a standard way of improving the efficiency of a process, but an important aspect of this mode of operation is that it allows much smaller reactors to be used, making the
- ⁴⁰ dangers of pressurised systems much easier to handle. The use of micro-reactors and continuous flow is another area that holds promise as a method of scaling up oxidation reactions. In the case of micro-reactors it is known that it is possible to work under conditions that would not be suitable using conventional reactor
- ⁴⁵ systems; of relevance here is the ability to use pure O₂ and work inside the explosive regime without adverse outcomes.^{140,141} We believe that such approaches to reaction engineering will help aerobic systems become more practical on a larger scale.

50 Acknowledgments

For support we thank the Department of Employment and Learning, Northern Ireland, Queen's University Belfast Ionic Liquid Laboratories (QUILL) and the Centre for the Theory and Application of Catalysis (CenTACat).

55 References

- J. S. Carey, D. Laffan, C. Thomson and M. T. Williams, Org. Biomol. Chem., 2006, 4, 2337.
- Reviews on catalytic aerobic oxidation reactions: (a) T. Mallat and A. Baiker, Chem. Rev., 2004, 104, 3037. (b) S. S. Stahl, Angew. Chem. Int. Ed. 2004, 43, 3400. (c) T. Punniyamurthy, S. Velusamy, and J. Iqbal, Chem. Rev., 2005, 105, 2329. (d) A. E. Wendlandt, A. M. Suess and S. S. Stahl, Angew. Chem. Int. Ed., 2011, 50, 11062. (e) C. P.Vinod, K. Wilson and A. F. Lee, J. Chem. Technol. Biotechnol., 2011, 86, 161. (f) C. Parmeggiani and F. Cardona, Green Chem., 2012, 14, 547. (g) E. Roduner, W. Kaim, B. Sarkar, V. B. Urlacher, J. Pleiss, R. Gläser, W. -D. Einicke, G. A. Sprenger, U. Beifuß, E. Klemm, C. Liebner, H. Hieronymus, S. -F. Hsu, B. Plietker and S. Laschat, ChemCatChem., 2013, 5, 82. (h) S. E. Allen, R. R. Walvoord, R. Padilla-Salinas, and M. C. Kozlowski, Chem. Rev., 2013, 113, 6234. (i) Book: J.-E. Backvall (Ed.) Modern Oxidation Methods, 2nd Edition, Wiley-VCH, Weinheim, 2010.
- 3 http://www.bgs.ac.uk/mineralsuk/statistics/riskList.html
- 4 Guideline on the specification limits for residues of metal catalysts or metal reagents from the European Agency for the Evaluation of Medicinal Products (EMEA) 2008. (Doc.Ref. EMEA/CHMP/SWP/4446/2000) http://www.emea.europa.eu
- 5 R. Ciriminna and M. Pagliaro, Org. Process Res. Dev., 2010, 14, 245.
- L. Anelli, C. Biffi, F. Montanari and S. Quici, J. Org. Chem., 1987, 52 2559
- 7 M. M. Zhao, J. Li, E. Mano, Z. J. Song, D. M. Tschaen, Org. Synth., 2005, 81, 195.
- 8 (a) R. A. Sheldon and I. W. C. E. Arends, *Adv. Synth. Catal.*, 2004, 346, 1051. (b) R. A. Sheldon and I. W. C. E. Arends, *J. Mol. Catal.* A: Chem., 2006, 251 200.
- 9 J. M. Bobbitt, C. Brückner and N. Merbouh, *Org. React.*, 2009, **74**, 106.
- 10 L. Tebben and A.Studer, Angew. Chem. Int. Ed., 2011, 50, 5034.
- 11 S. Wertz and A. Studer, Green Chem., 2013, 15, 3116.
- 12 R. Hicks (ed.), *Stable Radicals*, John Wiley & Sons, Ltd.: Wiltshire, 2010.
- (a) Y. Ishii, S. Sakaguchi and T. Iwahama, *Adv. Synth. Catal.*, 2001, 343, 393. (b) F. Recupero and C. Punta, *Chem. Rev.*, 2007, 107, 3800. (c) S. Coseri, *Catal. Rev. Sci. Eng.*, 2009, 51, 218.
- 14 R. M. Dupeyre and A. Rassat, J. Am. Chem. Soc., 1966, 88, 3180.
- 15 J. Bredt, Liebigs Ann. Chem., 1924, 437, 1.
- 16 For example, it was shown that ABNO trapped carbon centered radicals faster than TEMPO: (a) V. W. Bowry and K. U. Ingold, J. Am. Chem. Soc., 1992, 114, 4992. (b) A. L. J. Beckwith, V. W. Bowry and K. U. Ingold, J. Am. Chem. Soc., 1992, 114, 4983.
- 17 (a) Y. Demizu, H. Shiigi, T. Oda, Y. Matsumura and O. Onomura, *Tetrahedron Lett.*, 2008, **49**, 48. (b) H. Shiigi, H. Mori, T. Tanaka, Y. Demizu and O. Onomura, *Tetrahedron Lett.*, 2008, **49**, 5247.
- 18 M. Tomizawa, M. Shibuya and Y. Iwabuchi, Org. Lett., 2009, 11, 1829.
- 19 (a) M. Shibuya, M. Tomizawa, I. Suzuki, and Y. Iwabuchi, J. Am. Chem. Soc., 2006, **128**, 8412. (b) M. Shibuya, M. Tomizawa, Y. Sasano and Y.Iwabuchi, J. Org. Chem., 2009, **74**, 4619. (c) M. Shibuya, T. Sato, M. Tomizawa and Y. Iwabuchi, Chem. Commun., 2009, 1739. (d) M. Hayashi, Y. Sasano, S. Nagasawa, M. Shibuya and Y. Iwabuchi, Chem. Pharm. Bull., 2011, **59**, 1570.
- 20 W. Brackman and C. Gaasbeek, *Rec. Trav. Chim. Pays-Bas.*, 1966, 85, 257.
- 21 (a) M. F. Semmelhack, C. R. Schmid, D. A. Cortes and S. Chou, J. Am. Chem. Soc., 1984, 106, 3374. (b) M. F. Semmelhack, C. R. Schmid, D. A. Cortes, *Tetrahedron Lett.*, 1986, 27, 119.
- (a) N. Jiang and A. J. Ragauskas, *ChemSusChem.*, 2008, 1, 823. (b) S. Mannam, S. K. Alamsetti and G. Sekar, *Adv. Synth. Catal.*, 2007, 349, 2253. (c) P. J. Figiel, M. Leskelä and T. Repo, *Adv. Synth. Catal.*, 2007, 349, 1173. (d) P. J. Figiel, A. M. Kirillov, Y. Y. Karaback, M. N. Kopylovich and A. J. L. Pombeiro, *J. Mol. Catal. A: Chem.*, 2009, 305, 178. (e) J. S. Uber, Y. Vogels, D. van den Helder, I. Mutikainen, U. Turpeinen, W. T. Fu, O. Roubeau, P. Gamez and J. Reedijk, *Eur. J. Inorg. Chem.*; 2007, 4197. (f) Z. Lu, J. Sánchez

Costa, O. Roebeau, I. Mutikanein, U. Turpeinen, S. J. Teat, P. Gamez and J. Reedijk, *Dalton Trans.*, 2008, 3567. (g) Z. Lu, T. Ladrak, O. Roubeau, J. van de Toorn, S. J. Teat, C. Massera, P. Gamez and J. Reedijk, *Dalton Trans.*, 2009, 3559. (h) Q. Wang, Y. Zhang, G. Zheng, Z. Tian and G. Yang, *Catal. Commun.*, 2011, **14**, 92. (i) G. Zhang, X. Han, Y. Luan, Y. Wang, X. Wen and C. Ding, *Chem. Commun.*, 2013, **49**, 7908. (j) X. Liu, Q. Xia, Y. Zhang, C. Chen, and W. Chen, J. Org. Chem., 2013, **78**, 8531. (k) G.Zhang, X. Hana, Y. Luana, Y.Wanga, X. Wena, L. Xu, C. Dinga and J. Gao, *RSC Adv.*, 2013, **3**, 19255. (l) C. Chen, B. Liu and W. Chen, *Synthesis*, 2013, **45**, 3387. (m) Z. Ma, L. Wei, E. C. B. A. Alegria, L. M. D. R. S. Martins, M. F. C. G. da Silva, and A. J. L. Pombeiro, *Dalton Trans.*, 2014, **43**, 4048.

- (a) B. Betzemeir, M. Cavazzin, S. Quici and P. Knochel, *Tetrahedron Lett.*, 2000, **41**, 4343. (b) L. Lin, J. Liuyan and W. Yunyang, *Catal. Commun.*, 2008, **9**, 1379. (c) L. Lin, M. Juanjuan, J. Liuyan and W. Yunyang, *J. Mol. Catal. A: Chem.*, 2008, **291**, 1. (d) M. Herbert, F. Montilla and A. Galindo, *Dalton Trans.*, 2010, **39**, 900. (e) A. Chobrok, S. Baj, W. Pudło and A. Jarzębski, *Appl. Catal. A: Gen.*, 2010, **389**, 179. (f) N. Lu, Y. -C. Lin, *Tetrahedron Lett.*, 2007, **48**, 8823. (g) I. A. Ansari and R. Gree, *Org. Lett.*, 2002, **4**, 1507. (h) N. Jiang and A. J. Ragauskas, *Org. Lett.*, 2005, **7**, 3689.
- (a) L. Liu, J. Ma, J. Xia, L. Lia, C. Lia, X. Zhanga, J. Gonga and Z. Tong, *Catal. Commun.*, 2011, **12**, 323. (b) L. Liu, D. Liu, Z. Xia, J. Gao, T. Zhang, J. Ma, D. Zhang and Z. Tong, *Monatsh. Chem.*, 2013, **144**, 251. (c) S. Samanta, S. Das, P. K. Samanta, S. Dutta and P. Biswas, *RSC Adv.*, 2013, **3**, 19455.
- 25 N. Mase, T. Mizumori and Y. Tatemoto, *Chem. Commun.*, 2011, 47, 2086.
- 26 T. S. Hansen, I. Sádaba, E. J. García-Suárez, and A. Riisager, *Appl. Catal.*, A, 2013, 456, 44.
- (a) P. Gamez, I. W. C. E. Arends, J. Reedijk and R. A. Sheldon, *Chem. Commun.*, 2003, 2414.
 (b) A. Dijksman, I. W. C. E. Arends, R. A. Sheldon, *Org. Biomol. Chem.*, 2003, 1, 3232.
 (c) P. Gamez, I. W. C. E. Arends, R. A. Sheldon and J. Reedijk, *Adv. Synth. Catal.*, 2004, 346, 805.
- (a) J. W. Whittaker, *Chem. Rev.*, 2003, **103**, 2347. (b) L. Que and W. B. Tolman, *Nature*, 2008, **455**, 333.
- 29 E. T. T Kumpulainen, and A. M. P. Koskinen, *Chem. Eur. J.*, 2009, 15, 10901.
- 30 J. M. Hoover and S. S. Stahl, J. Am. Chem. Soc., 2011, 133, 16901.
- 31 J. M. Hoover, J. E. Steves and S.S. Stahl, Nat. Protoc., 2012, 7, 1161.
- 32 N. J. Hill , J. M. Hoover and S. S. Stahl, *J. Chem. Educ.*, 2013, **90**, 102.
- 33 J. F. Greene, J. M Hoover, D. S. Mannel, T. W. Root, and S. S. Stahl, Org. Process Res. Dev. 2013, 17, 10, 1247.
- 34 J. M Hoover, B. L. Ryland and S. S. Stahl, J. Am. Chem. Soc., 2013, 135, 23.
- 35 J. M. Hoover, B. L. Ryland and S.S. Stahl, ACS Catal., 2013, 3, 2599.
- 36 I. Gamba, I. Mutikainen, E. Bouwman, J. Reedijk, and S. Bonnet, *Eur. J. Inorg. Chem.*, 2013, 115.
- 37 P. Belanzoni, C. Michel and E. J. Baerends, *Inorg. Chem.*, 2011, 50, 11896.
- 38 C. Michel, P. Belanzoni, P. Gamez, J. Reedijk and E. J. Baerans, *Inorg. Chem.*, 2009, 48, 11909.
- 39 L. Cheng, J. Wang, M. Wang and Z. Wu, *Inorg. Chem.*, 2010, 49, 9392.
- 40 M. M. Hossain and S. -G. Shyu, Adv, Synth. Catal., 2010, 352, 3061
- 41 J. E. Steves and S. S. Stahl, J. Am. Chem. Soc., 2013, 135, 15742.
- 42 Y. Sasano, S. Nagasawa, M.Yamazaki, M.Shibuya, J. Park and Y. Iwabuchi, *Angew. Chem. Int. Ed.*, Advance Article DOI: 10.1002/anie.201309634
- 43 N. Wang, R. Liu, J. Chen and X. Liang, Chem. Commun., 2005, 5322.
- 44 X. Wang and X. Liang, Chinese J. Catal., 2008, 29, 935.
- 45 W. Yin, C. Chu, Q. Lu, J. Tao, X. Liang, and R. Liu, *Adv. Synth. Catal.*, 2010, **352**, 113.

- 46 C.-X. Miao, J.-Q. Wang, B. Yu, W.-G. Cheng, J. Sun, S. Chanfreau, L.-N. He, and S.-J. Zhang, *Chem. Commun.*, 2011, **47**, 2697.
- 47 S. Ma, J. Liu, S. Li, B. Chen, J. Cheng, J. Kuang, Y. Liu, B. Wan, Y. Wang, J. Ye, Q. Yu, W. Yuan and S. Yu, *Adv. Synth. Catal.*, 2011, 353, 1005.
- 48 J. J. Scepaniak, A. M. Wright, R. A. Lewis, G. Wu, and T. W. Hayton, J. Am. Chem. Soc., 2012, 134, 19350.
- 49 (a) S. Chou , J. A. Nelson and T. A. Spencer, J. Org. Chem., 1974, 39, 2356. (b) Z. Ma , Q. Huang , J. M. Bobbitt , J. Org. Chem., 1993, 58, 4837.
- 50 J. Liu and S. Ma, Org. Biomol. Chem., 2013, 11, 4186.
- 51 (a) J. Liu and S. Ma, Synthesis, 2013, 45, 1624. (b) J. Liu and S. Ma, Tetrahedron, 2013, 69, 10161.
- 52 J. Liu and S. Ma, Org. Lett., 2013, **15**, 5150.
- 53 L. Wang, J. Li, Y. Lv, G. Zhao and S. Gao, *Appl. Organometal. Chem.*, 2012, 26, 37.
- 54 L. Wang, J. Li, X. Zhao, Y. Lv, H. Zhang, and S. Gao, *Tetrahedron*, 2013, 69, 6041.
- 55 (a) C. Bolm and T. Fey, *Chem. Commun.*, 1999, 1795 (b) C. Bolm, A. S. Magnus and J. P. Hildebrand, *Org. Lett.*, 2000, 2, 1173.
- 56 D. Obermayer, A. M. Balu, A. A. Romero, W. Goessler, R. Luque, and C. O. Kappe, *Green Chem.*, 2013. 15, 1530.
- 57 A. Cecchetto, F. Fontana, F. Minisci and F. Recupero, *Tetrahedron Lett.*, 2001, **42**, 6651.
- 58 F. Minisci, F. Recupero, M. Rodinò, M. Sala and A. Schneider, Org. Proc. Res. Dev., 2003, 7, 794.
- 59 F. Minisci, F. Recupero, A. Cecchetto, C. Gambarotti, C. Punta, R. Faletti, R. Paganelli and G. F. Pedulli, *Eur. J. Org. Chem.*, 2004, 2004, 109.
- 60 M. Gilhespy, M. Lok and X. Baucherel, Chem. Commun., 2005, 1085.
- 61 M. Gilhespy, M. Lok and X. Baucherel, *Catalysis Today*, 2006, **117**, 114.
- 62 G. Yang, J. Ma, W. Wang, J. Zhao, X. Lin, L. Zhou and X. Gao, *Catal. Lett.*, 2006, **112**, 83.
- 63 Y. Guo, J. Zhao, J. Xu, W.Wang, F. Tian, G.Yang and M. Song, J. Nat. Gas Chem., 2007, 16, 210.
- 64 G. Yang, W. Zhu, P. Zhang, H. Xue, W. Wang, J. Tian and M. Song, *Adv. Synth. Catal.*, 2008, **350**, 542.
- 65 Y. Jing, J. Jiang, B. Yan, S. Lu, J. Jiao, H. Xue, G. Yang and G. Zheng, *Adv. Synth. Catal.*, 2011, **353**, 1146.
- 66 R. Ben-Daniel, P. Alsters and R. Neumann, J. Org. Chem., 2001, 66, 8650.
- 67 J. Zhu, P.-C. Weng and M. Lu, RSC Adv., 2012, 2, 8265.
- 68 Z. Du, J. Ma, H. Ma, M. Wang, Y. Huang and J. Xu, Catal. Commun., 2010, 11, 732.
- 69 M. Fabbrini, C. Galli, P. Gentili, and D. Machitella, *Tetrahderon Lett.*, 2001, 42, 7551.
- 70 (a) F. D'Acunzo, P. Baiocco, M. Fabbrini, C. Galli, and P. Gentili, *Eur. J. Org. Chem.*, 2002, 4195. (b) C. Galli and P. Gentilli, *J. Phys. Org. Chem.*, 2004, **17**, 973. (c) P. Astolfi, P. Brandi, C. Galli, P. Gentili, M. F. Gerini, L. Greci and O. Lanzalunga, *New J. Chem.*, 2005, **29**, 1308. (d) S. A Tromp, I. Matijošytė, R. A. Sheldon, I. W. C. E. Arends, G. Mul, M. T. Kreutzer, J. A Moulijn and S. de Vries, *ChemCatChem.*, 2010, **2**, 827.
- 71 S. R. Couto and J. L. T. Herrera, *Biotechnol. Adv.*, 2006, 24, 500.
- 72 S. Witayakran and A. J. Ragauskas, *Adv. Synth. Catal.*, 2009, **351**, 1187.
- 73 C. Zhu, Z. Zhang, W. Ding, J. Xie, Y. Chen, J. Wu, X. Chen and H. Ying, *Green Chem.*, 2014, Advance Article, DOI: 10.1039/C3GC42124D.
- (a) R. Liu, X. Liang, C. Dong and X. Hu, J. Am. Chem. Soc., 2004,
 126, 4112. (b) R. Liu, C. Dong, X. Liang, X. Wang and X. Hu, J. Org. Chem., 2005, 70, 729. (c) X. Wang, R. Liu, Y. Jin, X. Liang, Chem. Eur. J., 2008, 14, 2679. (d) J. Zhang, Z. Jiang, D. Zhao, G. He, S. Zhou, S. Han, Chin. J. Chem., 2013, 31, 794. (e) C. X. Miao, L. N. He, J. Q. Wang and J. L. Wang, Adv. Synth. Catal., 2009, 351, 2209. (f) C. X. Miao, L. N. He, J. L. Wang and F. Wu, J. Org. Chem., 2010, 75, 257. (g) Y. Xie, W. Mo, D. Xu, Z. Shen, N. Sun, B. Hu and

X. Hu, J. Org. Chem., 2007, **72**, 4288. (h) G. Yang, W. Wang, W. Zhu, C. An, X. Gao and M. Song, *Synlett*, 2010, 437. (i) Y. Xie, W. Mo, D. Xu, Z. Shen, N. Sun, B. Hu, X. Hu, J. Org. Chem., 2007, **72**, 4288

- 75 For example: (a) X. He, Z. Shen, W. Mo, N. Sun, B. Hu, X. Hu, *Adv. Synth. Catal.*, 2009, **351**, 89. (b) Y. Kuang, H. Rokubuichi, Y. Nabae, T. Hayakawa and M. Kakimoto, *Adv. Synth. Catal.*, 2010, **352**, 2635. (c) S. Wertz, A. Studer, *Adv. Synth. Catal.*, 2011, **353**, 69.
- 76 M. Shibuya, Y. Osada, Y.Sasano, M. Tomizawa, and Y. Iwabuchi, J. Am. Chem. Soc. 2011, 133, 6497.
- 77 Y. Kuang, Y. Nabae, T. Hayakawa, M. Kakimoto, *Green Chem.*, 2011, **13**, 1659.
- 78 M. B. Lauber and S.S. Stahl, *ACS Catal.*, 2013, **3**, 2612.
- 79 J. Zhua, P.-C Wang and & L. Ming, Synth. Commun, 2013, 43, 1871.
- 80 R. Prebil, G. Stavber and S. Stavber, Eur. J. Org. Chem. 2014, 395.
- 81 B. Karimi, A. Biglari, J.H. Clarke, V. Budarin, Angew. Chem. Int. Ed., 2007, 46, 7210.
- 82 B. Karimi and E. Badreh, Org. Biomol. Chem., 2011, 9, 4194.
- 83 B. Karimi and E.Farhangi, Chem. Eur. J. 2011, 17, 6056.
- 84 (a) L. Di and Z. Hua, Adv. Synth. Catal. 2011, 353, 1253. (b) H. Zhang, L. Fu and H.Zhong, Chin. J. Catal., 2013, 34, 1848. (c) H. Zhang and L. Fu. Synth. Commun., 2014, 44, 610.
- 85 P. Ionita, RSC Adv., 2013, 3, 21218.
- 86 C. Aellig, D. Scholz, S. Conrad and I. Hermans, *Green Chem.*, 2013, 15, 1975.
- 87 D. Könning, W. Hiller and M. Christmann, Org. Lett., 2012, 14, 20, 5258.
- 88 X.-H. Ho, H.-J. Oh, H.-Y. Jang, Eur. J. Org. Chem. 2012, 5655.
- 89 (a) J. Brioche, G. Masson and J. Zhu, Org. Lett., 2010, 12, 1432. (b)
 B. Karimi and E. Farhangi, Adv. Synth. Catal. 2013, 355, 508.
- 90 (a) B. Sedai, C. Díaz-Urrutia, R. T. Baker, R. Wu, L. A. Silks and S. K. Hanson, *ACS Catal.*, 2011, 1, 794. (b) B. Sedai, C. Díaz-Urrutia, R. T. Baker, R. Wu, L. A. Silks and S. K. Hanson, *ACS Catal.*, 2013, 3, 3111.
- 91 A. Rahimi, A. Azarpira, H. Kim, J. Ralph, and S. S. Stahl, J. Am. Chem. Soc., 2013, 135, 6415.
- 92 C. Zhang and N. Jiao, J. Am. Chem. Soc., 2010, 132, 28.
- 93 S. C. Ghosh, J. S. Y. Ngiam, A. M. Seayad, D.T. Tuan,
- C.W. Johannes and A. Chen, *Tetrahedron Lett.*, 2013, 54, 4922.
 H. Zhao, M. Wang, W. Su and M. Hong, *Adv. Synth. Catal*, 2010, 352, 1301.
- 95 S. Maity, S. Manna, S. Rana, T. Naveen, A. Mallick, and D. Maiti, J. Am. Chem. Soc., 2013, 135, 3355.
- 96 T. Naveen, S. Maity, U. Sharma and D. Maiti , J. Org. Chem., 2013, 78, 5949.
- 97 S. Maity, T. Naveen , U. Sharma, and D. Maiti, Org. Lett., 2013, 15, 3384.
- 98 S. Manna, S. Jana, T. Saboo, A. Maji and D. Maiti, *Chem. Commun.* 2013, **49**, 5286.
- 99 Recent microreview on catalytic oxidation of amines to imines: M. Largeron, *Eur. J. Org. Chem.*, 2013, 5225.
- 100 L. Jiang, L. Jin, H. Tian, X. Yuan, X. Yu and Q. Xu, Chem. Commun. 2011, 47, 10833.
- 101 H. Tian, X. Yu, Q. Li, J. Wang and Q. Xu, *Adv. Synth. Catal*, 2012, **354**, 2671.
- 102 Z. Hu and F. M. Kerton, Org. Biomol. Chem, 2012, 10, 1618.
- 103 B. Huang, H. Tian, S. Lin, M. Xie, X. Yu and Q. Xu, *Tetrahedron Lett.*, 2013, 54, 2861.
- 104 E. Zhang, H. Tian, S. Xu, X. Yu and Q. Xu, Org. Lett., 2013, 15, 2704.
- 105 T. Sonobe, K. Oisaki and M. Kanai, Chem. Sci., 2012 3, 3249.
- 106 S. Wertz and A. Studer, Helv. Chim. Acta., 2012, 95, 1758.
- 107 (a) K.Suzuki, T. Watanabe and S.-I. Murahashi, *Angew. Chem. Int. Ed.* 2008, **47**, 2079. (b) K.Suzuki, T. Watanabe and S.-I. Murahashi, *J. Org. Chem.* 2013, **78**, 2301.
- 108 Y.-X. Chen, L.-F. Qian, W. Zhang and B. Han, Angew. Chem. Int. Ed. 2008, 47, 9330.

- 109 B. Han, C. Wang, R.-F. Han, W. Yu, X.-Y. Duan, R. Fang and X.-L. Yang, Chem. Commun., 2011, 47, 7818.
- 110 B. Han, X.-L. Yang, C. Wang, Y.-W. Bai, T.-C. Pan, X. Chen and W. Yu, J. Org. Chem., 2012, 77, 1136.
- 111 Z. Chen, J. Chen, M. Liu, J. Ding, W. Cao, X. Huang and H. Wu, J. Org. Chem., 2013, 78, 11342.
- 112 J. C. A. Flanagan, L. M. Dornan, M. G. McLaughlin, N. G. McCreanor, M. J. Cook and M. J. Muldoon, *Green Chem.*, 2012, 14, 1281.
- 113 B.-H. Lou, S.-B. Chen, J. Wang, Y.Chen and J.-H. Li, J. Chem. Res., 2013, 37, 409.
- 114 H. Richter, R. Fröhlich, C.-G. Daniliuc, and O. G. Mancheño, Angew. Chem. Int. Ed., 2012, 51, 8656.
- 115 H. Richter and O. G. Mancheño Org. Lett., 2011, 13, 6066.
- 116 R.Rohlmann, T. Stopka, H. Richter and O. G. Mancheño, J. Org. Chem. 2013, 78, 6050.
- 117 X. Zhu, Yi-Feng Wang, W. Ren, F.-L. Zhang and S. Chiba, Org. Lett., 2013, 15, 3214.
- 118 C. Tao, F. Liu, Y. Zhu, W. Liu and Z. Cao, Org. Biomol. Chem., 2013, 11, 3349.
- 119 W. Yin, C. Wang and Y. Huang, Org. Lett., 2013, 15, 1850.
- 120 L. M. Dornan, Q. Cao, J. C. A. Flanagan, J. J. Crawford, M. J. Cook and M. J. Muldoon, *Chem. Commun.*, 2013, **49**, 6030.
- 121 J. Kim and S. S. Stahl, ACS Catal., 2013, 3, 1652.
- 122 M. F. Semmelhack and C. R. Schmid, J. Am. Chem. Soc., 1983, 105, 6732.
- 123 Review on aerobic oxidation of amines: M. T. Schümperli, C. Hammond, and I. Hermans, ACS Catal., 2012, 2, 1108.
- 124 M. S. Maji, T. Pfeifer and A. Studer, *Angew. Chem. Int. Ed.*, 2008, **47**, 9547.
- 125 S. Murarka and A. Studer, Adv. Synth. Catal., 2011, 353, 2708.
- 126 B. Zhang, Y. Cui and N. Jiao, Chem. Commun., 2012, 48, 4498.
- 127 (a) W.-B. Qin, Q. Chang, Y.-H. Bao, N. Wang, Z.-W. Chen and L.-X. Liu, Org. Biomol. Chem, 2012, 10, 8814. (b) L.-X. Liu, Y. Kong, J. zhu and Z. Chen, Can. J. Chem., advance article 0, 0, 10.1139/cjc-2013-0435
- 128 S. K. Alamsetti, E. Poonguzhali, D. Ganapathy and G. Sekar, *Adv. Synth. Catal.*, 2013, **355**, 2803.
- 129 (a) X. Jia, F. Peng, C. Qing, C. Huo and X. Wang, Org. Lett., 2012, 14, 4030. (b) X. Jia, Y. Wang, F. Peng, C. Huo, L. Yu, J. Liu and X. Wang, J. Org. Chem., 2013, 78, 9450.
- 130 C. Huo, C. Wang, C. Sun, X. Jia, X. Wang, W. Chang and M. Wu, *Adv. Synth. Catal*, 2013, 355, 1911.
- 131 O. G. Mancheño and T. Stopka, Synthesis, 2013, 45, 1602.
- 132 B. Dong, S. Lu, J. Jiang, W. Zhang, W. Zhu, M. Tang and G. Yang, J. Chem. Technol. Biotechnol., 2012, 87, 341.
- 133 T. Wang and N. Jiao, J. Am. Chem. Soc., 2013, 135, 11692.
- 134 G. Zhang, X. Wen, Y. Wang, X. Han, Y. Luan, L. Zheng, C. Ding and X. Cao, *RSC Adv.*, 2013, **3**, 22918
- 135 A recent example of a nitroxyl radical with electron-withdrawing ester groups (although not used aerobically in this case): S. Hamada, T. Furuta and Y. Wada, *Angew. Chem. Int. Ed.*, 2013, **52**, 8093.
- 136 J. A. Bogart, H. B. Lee, M. A. Boreen, M. Jun and E. J. Schelter, J. Org. Chem., 2013, **78**, 6344.
- 137 S. Caron, R. W. Dugger, S. G. Ruggeri, J. A. Ragan, and D. H. Brown Ripin, *Chem. Rev.*, 2006, **106**, 2943.
- 138 M.Holan and U. Jahn, Org. Lett., 2014, 16, 58.
- 139 E. Brandes, W. Möller Safety Characteristic Data Vol. 1: Flammable Liquids and Gases, Wirtschaftsverlag NW, Bremerhaven, 2008
- 140 Review: K. Jähnisch, V.Hessel, H. Löwe and M. Baerns, Angew. Chem. Int. Ed., 2004, 43, 406.
- 141 Examples of oxidations using O₂ in the explosive regime: (a) H. Ge, G. Chen, Q. Yuan and H. Li, *Catal. Today*, 2005, **110**, 171. (b) J. Fischer, T. Lange, R. Boehling, A. Rehfinger and E. Klemm, *Chem. Eng. Sci.*, 2010, **65**, 4866. (c) T. Lange, S.Heinrich, C. Liebner, H. Hieronymus and E. Klemm, *Chem. Eng. Sci.*, 2012, **69**, 440.