


Analytical Methods

rsc.li/methods

The Royal Society of Chemistry is the world's leading chemistry community. Through our high impact journals and publications we connect the world with the chemical sciences and invest the profits back into the chemistry community.

IN THIS ISSUE

ISSN 1759-9679 CODEN AMNECT 15(43) 5703–5910 (2023)



Cover

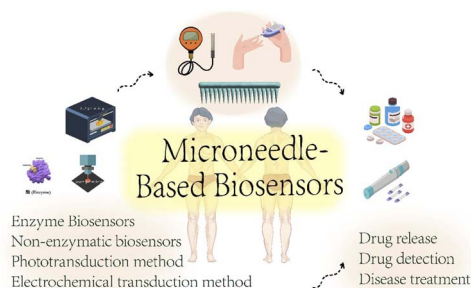
See Nae Yoon Lee *et al.*, pp. 5793–5802. Image reproduced by permission of Nae Yoon Lee from *Anal. Methods*, 2023, 15, 5793.

MINIREVIEWS

5711

Recent advances of biosensors on microneedles

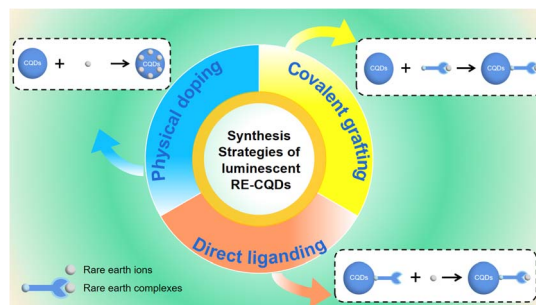
Xiaoming Ma,* Qian Zhou and Bingbing Gao*



5731

Preparation and application of carbon quantum dot fluorescent probes combined with rare earth ions

Xiaoyi Xu, Hua Min and Ying Li*



Editorial Staff

Executive Editor

Rebecca Garton

Deputy Editor

Alice Smallwood

Editorial Production Manager

Sarah Whitehouse

Development Editor

Celeste Brady

Publishing Editors

Gabriel Clarke, Derya Kara-Fisher,
Emma Stephen, Ziva Whitelock

Publishing Assistant

Andrea Whiteside

Editorial Assistant

Leo Curtis

Publisher

Jeanne Andres

For queries about submitted articles please contact Sarah Whitehouse, Editorial production manager, in the first instance. E-mail methods@rsc.org

For pre-submission queries please contact Rebecca Garton, Executive editor. E-mail methods-rsc@rsc.org

Analytical Methods (electronic: ISSN 1759-9679) is published 48 times a year by the Royal Society of Chemistry, Thomas Graham House, Science Park, Milton Road, Cambridge, UK CB4 0WF.

All orders, with cheques made payable to the Royal Society of Chemistry, should be sent to the Royal Society of Chemistry Order Department, Royal Society of Chemistry, Thomas Graham House, Science Park, Milton Road, Cambridge, CB4 0WF, UK

Tel +44 (0)1223 432398; E-mail orders@rsc.org

2023 Annual (electronic) subscription price: £2416; US\$4255. Customers in Canada will be subject to a surcharge to cover GST. Customers in the EU subscribing to the electronic version only will be charged VAT.

If you take an institutional subscription to any Royal Society of Chemistry journal you are entitled to free, site-wide web access to that journal. You can arrange access via Internet Protocol (IP) address at www.rsc.org/ip

Customers should make payments by cheque in sterling payable on a UK clearing bank or in US dollars payable on a US clearing bank.

Whilst this material has been produced with all due care, the Royal Society of Chemistry cannot be held responsible or liable for its accuracy and completeness, nor for any consequences arising from any errors or the use of the information contained in this publication. The publication of advertisements does not constitute any endorsement by the Royal Society of Chemistry or Authors of any products advertised. The views and opinions advanced by contributors do not necessarily reflect those of the Royal Society of Chemistry which shall not be liable for any resulting loss or damage arising as a result of reliance upon this material. The Royal Society of Chemistry is a charity, registered in England and Wales, Number 207890, and a company incorporated in England by Royal Charter (Registered No. RC000524), registered office: Burlington House, Piccadilly, London W1J 0BA, UK, Telephone: +44 (0) 207 4378 6556.

Advertisement sales:

Tel +44 (0) 1223 432246; Fax +44 (0) 1223 426017;

E-mail advertising@rsc.org

For marketing opportunities relating to this journal, contact marketing@rsc.org

Analytical Methods

rsc.li/methods

Early applications of new analytical methods with clear societal impact.

Editorial Board

Editor-in-Chief

Scott Martin, St. Louis University, USA

Juan García-Reyes, Jaén University, Spain
Tony Killard, University of the West of England, UK

Associate Editors

Jonas Bergquist, Uppsala University, Sweden
Wendell Coltro, Federal University of Goiás, Brazil

Zhen Liu, Nanjing University, China
Matthew Lockett, University of North Carolina at Chapel Hill, USA

Chao Lu, Beijing University of Chemical Technology, China

Fiona Regan, Dublin City University, Ireland
Michael Roper, Florida State University, USA
Jill Venton, University of Virginia, USA

Advisory Board

Jailson de Andrade, Federal University of Bahia, Brazil

Lane Baker, Indiana University, USA

Craig Banks, The Manchester Metropolitan University, UK

Emanuel Carrilho, University of São Paulo, Brazil

James Chapman, The University of Queensland, Australia

Yi Chen, Chinese Academy of Sciences, China

Christopher Easley, Auburn University, USA
Anthony Gachanja, Jomo Kenyatta University of Agriculture and Technology, Kenya

Amanda Hummon, Ohio State University, USA

Lauro Kubota, Instituto de Química, Brazil
Ally Lewis, University of York, UK

Juewen Liu, University of Waterloo, Canada
Susan Lunte, University of Kansas, USA

Jim Luong, Dow Chemical Canada ULC, Canada

Susheel Mittal, Thapar University, India
Antonio Molina-Díaz, University of Jaén, Spain

Koji Otsuka, Kyoto University, Japan

Brett Paull, University of Tasmania, Australia

Zachary Schultz, Ohio State University, USA
Guobao Xu, Changchun Institute of Applied Chemistry, China

Information for Authors

Full details on how to submit material for publication in Analytical Methods are given in the Instructions for Authors (available from <http://www.rsc.org/authors>). Submissions should be made via the journal's homepage: rsc.li/methods

Authors may reproduce/republish portions of their published contribution without seeking permission from the Royal Society of Chemistry, provided that any such republication is accompanied by an acknowledgement in the form: (Original Citation)–Reproduced by permission of the Royal Society of Chemistry.

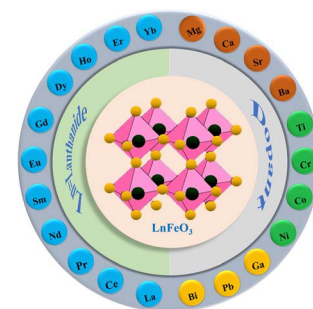
This journal is © The Royal Society of Chemistry 2023.

Apart from fair dealing for the purposes of research or private study for non-commercial purposes, or criticism or review, as permitted under the Copyright, Designs and Patents Act 1988 and the Copyright and Related Rights Regulation 2003, this publication may only be reproduced, stored or transmitted, in any form or by any means, with the prior permission in writing of the Publishers or in the case of reprographic reproduction in accordance with the terms of licences issued by the Copyright Licensing Agency in the UK. US copyright law is applicable to users in the USA.

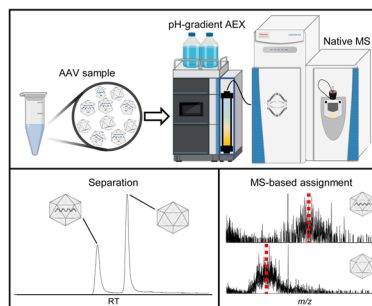
Registered charity number: 207890



Manish Kumar Tiwari, Subhash Chand Yadav,
Archana Kanwade, Jena Akash Kumar Satrughna,
Shraddha Manohar Rajore and Parasharam M. Shirage*

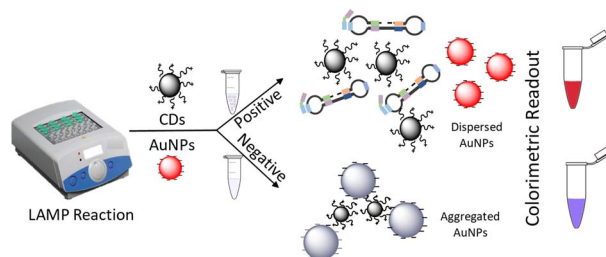


5788

Felipe Guapo, Florian Füssl, Lisa Strasser
and Jonathan Bones*

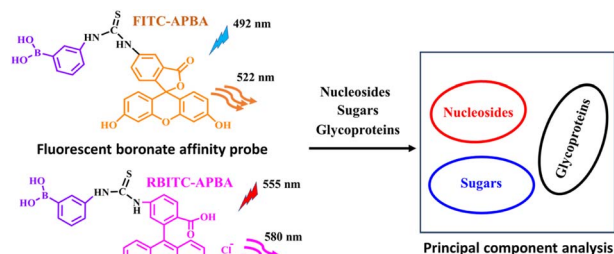
5793

Selva Sharma Arumugam, Amal Wilson Varghese,
Swathy Suresh Nair and Nae Yoon Lee*

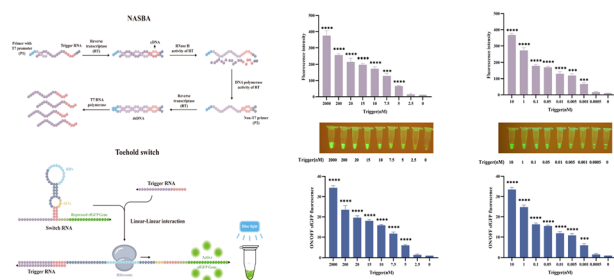


5803

Fenyng Wang,* Shuqing Xiong, Tingting Wang,
Yadan Hou and Qianjin Li*



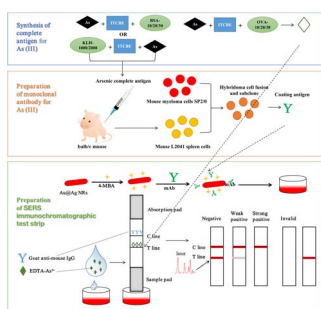
5813



Development of a cell-free toehold switch for hepatitis A virus type I on-site detection

Xiaodan Kang, Chen Zhao, Shuting Chen, Xi Zhang, Bin Xue, Chenyu Li, Shang Wang, Xiaobo Yang, Zhiqiang Xia, Yongchun Xu, Yongliang Huang, Zhigang Qiu, Chao Li, Jingfeng Wang, Jian Pang* and Zhiqiang Shen*

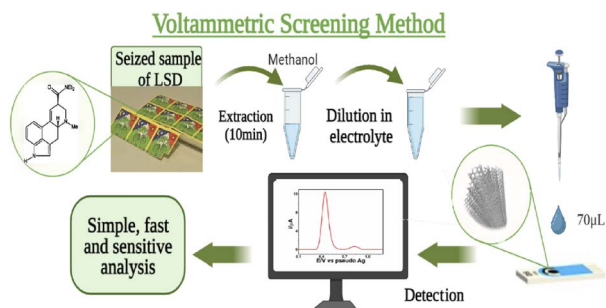
5823



Preparation of arsenic(III) monoclonal antibodies and preliminary evaluation of a novel silver-coated gold nanorod SERS immunoassay strip construction

Yi Liang, Hao Li, Naifeng Xu, Jiangxiong Zhu, Xiaobin Wu and Yuanfeng Wang*

5837



Comprehensive detection of lysergic acid diethylamide (LSD) in forensic samples using carbon nanotube screen-printed electrodes

Anne Alves Macedo, Luciano C. Arantes, Dilton Martins Pimentel, Tifany de Deus Melo, Larissa Magalhães de Almeida Melo, Wellington Alves de Barros, Cláudia Mancilha Rocha, Ângelo de Fátima and Wallans Torres Pio dos Santos*

5846



Environmentally friendly nanoflower Al_2O_3 @carbon spheres as adsorbent for dispersive solid-phase microextraction of copper and lead in food and water samples

Şerife Tokaloğlu*, Melike Selenay Demirişler, Halil Şahan and Şaban Patat



PAPERS

5855

Colorimetric sweat analysis using wearable hydrogel patch sensors for detection of chloride and glucose

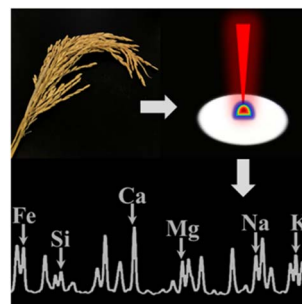
Tuqiang Li, Xiaofeng Chen,* Ying Fu* and Caizhi Liao*



5867

Quantitative analysis of Cd based on the stress effect of minerals in rice by laser-induced breakdown spectroscopy

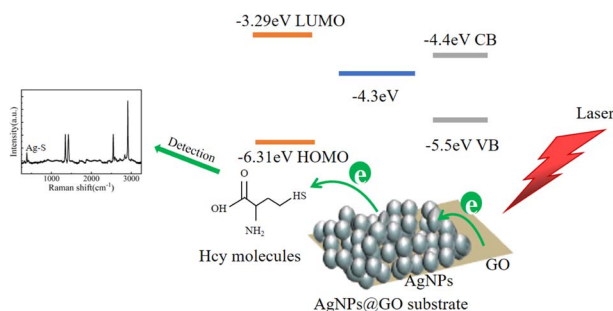
Gangrong Fu, Wei Hu, Weiping Xie, Xiaoying Yao, Jiang Xu, Ping Yang and Mingyin Yao*



5875

A dense SERS substrate of the AgNPs@GO compound film for detecting homocysteine molecules


Song He, Li Yang, Tianwen Xu, Xishun Peng, Qixin Chen, Xinghua Li, Yiheng Yuan, Cheng Zuo, Xin Zhang and Zhongchen Bai*



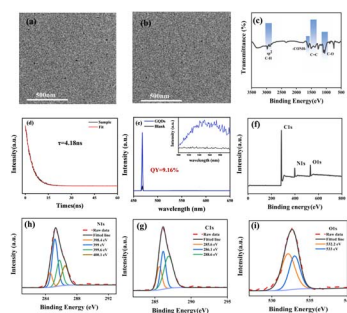
5885

Separation and purification of active ingredients in tobacco by free-flow electrophoresis

Yunfei Sha, Haoran Yu, Junwei Xiong, Junfeng Wang, Ting Fei, Da Wu, Kai Yang* and Lei Zhang*



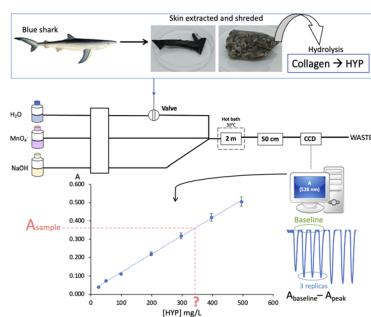
5891



Identification of Chinese baijiu from the same brand based on a graphene quantum dots fluorescence sensing array

Jiaxi Deng, Yi Ma, Xiaofang Liu, Jingbing Xu, Huibo Luo, Xiaogang Luo,* Danqun Huo* and Changjun Hou*

5901



Assessment of collagen content in fish skin – development of a flow analysis method for hydroxyproline determination

Maria M. P. Melo, Raquel B. R. Mesquita, Ezequiel R. Coscueta, Manuela E. Pintado and António O. S. S. Rangel*

