

Analytical Methods

rsc.li/methods

The Royal Society of Chemistry is the world's leading chemistry community. Through our high impact journals and publications we connect the world with the chemical sciences and invest the profits back into the chemistry community.

IN THIS ISSUE

ISSN 1759-9679 CODEN AMNECT 15(35) 4341–4618 (2023)



Cover

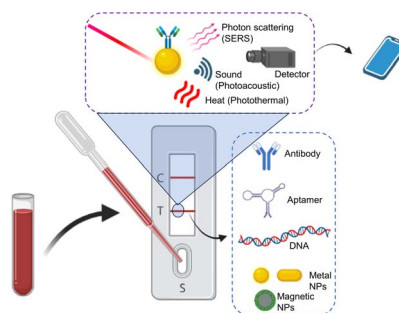
See Min Shen *et al.*,
pp. 4434–4441. Image
reproduced by permission of
Shijia Jiang from *Anal.*
Methods, 2023, 15, 4434.

CRITICAL REVIEWS

4351

New technologies and reagents in lateral flow assay (LFA) designs for enhancing accuracy and sensitivity

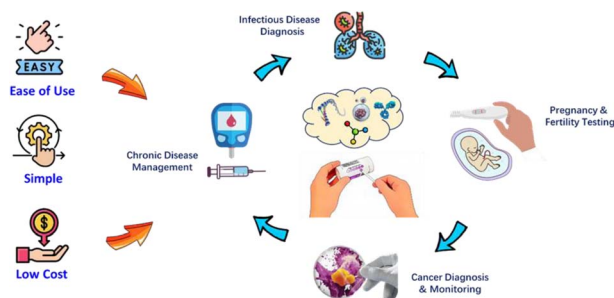
Mohan Kumar Dey, Maria Iftesum, Ram Devireddy
and Manas Ranjan Gartia*



4377

Paper-based colorimetric sensors for point-of-care testing

Anthony Ko and Caizhi Liao*



Editorial Staff

Executive Editor

Rebecca Garton

Deputy Editor

Alice Smallwood

Editorial Production Manager

Sarah Whitehouse

Development Editor

Celeste Brady

Publishing Editors

Gabriel Clarke, Derya Kara-Fisher,
Emma Stephen, Ziva Whitelock

Publishing Assistant

Andrea Whiteside

Editorial Assistant

Leo Curtis

Publisher

Jeanne Andres

For queries about submitted articles please contact Sarah Whitehouse, Editorial production manager, in the first instance. E-mail methods@rsc.org

For pre-submission queries please contact Rebecca Garton, Executive editor. E-mail methods-rsc@rsc.org

Analytical Methods (electronic: ISSN 1759-9679) is published 48 times a year by the Royal Society of Chemistry, Thomas Graham House, Science Park, Milton Road, Cambridge, UK CB4 0WF.

All orders, with cheques made payable to the Royal Society of Chemistry, should be sent to the Royal Society of Chemistry Order Department, Royal Society of Chemistry, Thomas Graham House, Science Park, Milton Road, Cambridge, CB4 0WF, UK

Tel +44 (0)1223 432398; E-mail orders@rsc.org

2023 Annual (electronic) subscription price: £2416; US\$4255. Customers in Canada will be subject to a surcharge to cover GST. Customers in the EU subscribing to the electronic version only will be charged VAT.

If you take an institutional subscription to any Royal Society of Chemistry journal you are entitled to free, site-wide web access to that journal. You can arrange access via Internet Protocol (IP) address at www.rsc.org/ip

Customers should make payments by cheque in sterling payable on a UK clearing bank or in US dollars payable on a US clearing bank.

Whilst this material has been produced with all due care, the Royal Society of Chemistry cannot be held responsible or liable for its accuracy and completeness, nor for any consequences arising from any errors or the use of the information contained in this publication. The publication of advertisements does not constitute any endorsement by the Royal Society of Chemistry or Authors of any products advertised. The views and opinions advanced by contributors do not necessarily reflect those of the Royal Society of Chemistry which shall not be liable for any resulting loss or damage arising as a result of reliance upon this material. The Royal Society of Chemistry is a charity, registered in England and Wales, Number 207890, and a company incorporated in England by Royal Charter (Registered No. RC000524), registered office: Burlington House, Piccadilly, London W1J 0BA, UK, Telephone: +44 (0) 207 4378 6556.

Advertisement sales:

Tel +44 (0) 1223 432246; Fax +44 (0) 1223 426017;

E-mail advertising@rsc.org

For marketing opportunities relating to this journal, contact marketing@rsc.org

Analytical Methods

rsc.li/methods

Early applications of new analytical methods with clear societal impact.

Editorial Board

Editor-in-Chief

Scott Martin, St. Louis University, USA

Juan García-Reyes, Jaén University, Spain
Tony Killard, University of the West of England, UK

Chao Lu, Beijing University of Chemical Technology, China

Fiona Regan, Dublin City University, Ireland
Michael Roper, Florida State University, USA
Jill Venton, University of Virginia, USA

Associate Editors

Jonas Bergquist, Uppsala University, Sweden
Wendell Coltro, Federal University of Goiás, Brazil

Zhen Liu, Nanjing University, China
Matthew Lockett, University of North Carolina at Chapel Hill, USA

Advisory Board

Jailson de Andrade, Federal University of Bahia, Brazil
Lane Baker, Indiana University, USA
Craig Banks, The Manchester Metropolitan University, UK
Emanuel Carrilho, University of São Paulo, Brazil
James Chapman, Royal Australian Chemical Institute, Australia
Yi Chen, Chinese Academy of Sciences, China

Christopher Easley, Auburn University, USA
Anthony Gachanja, Jomo Kenyatta University of Agriculture and Technology, Kenya
Amanda Hummon, Ohio State University, USA
Lauro Kubota, Instituto de Química, Brazil
Ally Lewis, University of York, UK
Juewen Liu, University of Waterloo, Canada
Susan Lunte, University of Kansas, USA
Jim Luong, Dow Chemical Canada ULC, Canada

Susheel Mittal, Thapar University, India
Antonio Molina-Díaz, University of Jaén, Spain
Koji Otsuka, Kyoto University, Japan
Brett Paull, University of Tasmania, Australia
Zachary Schultz, Ohio State University, USA
Guobao Xu, Changchun Institute of Applied Chemistry, China

Information for Authors

Full details on how to submit material for publication in Analytical Methods are given in the Instructions for Authors (available from <http://www.rsc.org/authors>). Submissions should be made via the journal's homepage: rsc.li/methods

Authors may reproduce/republish portions of their published contribution without seeking permission from the Royal Society of Chemistry, provided that any such republication is accompanied by an acknowledgement in the form: (Original Citation)–Reproduced by permission of the Royal Society of Chemistry.

This journal is © The Royal Society of Chemistry 2023.

Apart from fair dealing for the purposes of research or private study for non-commercial purposes, or criticism or review, as permitted under the Copyright, Designs and Patents Act 1988 and the Copyright and Related Rights Regulation 2003, this publication may only be reproduced, stored or transmitted, in any form or by any means, with the prior permission in writing of the Publishers or in the case of reprographic reproduction in accordance with the terms of licences issued by the Copyright Licensing Agency in the UK. US copyright law is applicable to users in the USA.

Registered charity number: 207890

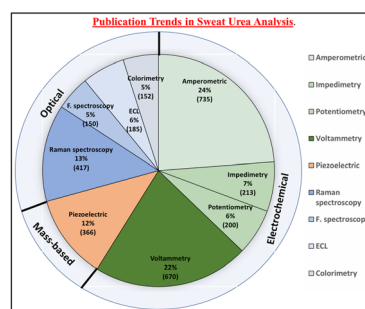


CRITICAL REVIEWS

4405

Sweat analysis for urea sensing: trends and challenges

Abhishek Futane, Mallika Senthil, Jayashree S, Arthi Srinivasan, Kalpana R and Vigneswaran Narayanamurthy*

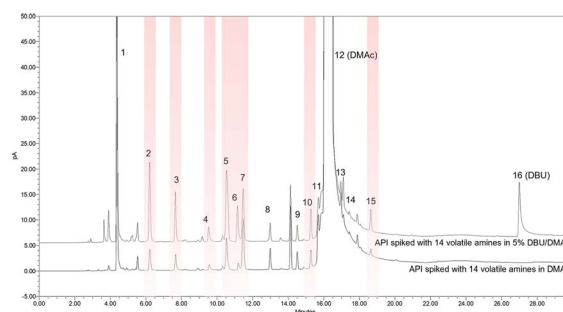


COMMUNICATION

4427

A simple and universal headspace GC-FID method for accurate quantitation of volatile amines in pharmaceuticals

Congchao You, Tien Ho, Victor Rucker, Jerry Yeh and Lin Wang*

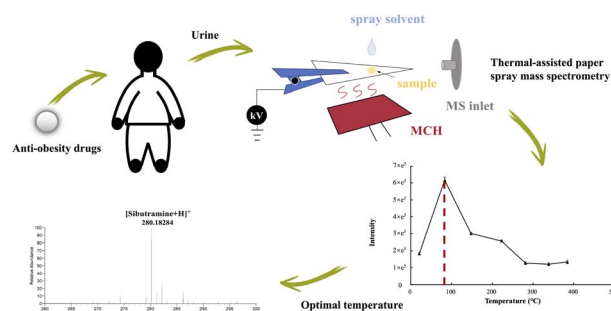


PAPERS

4434

Analysis of 15 anti-obesity drugs in urine using thermal-assisted paper spray mass spectrometry

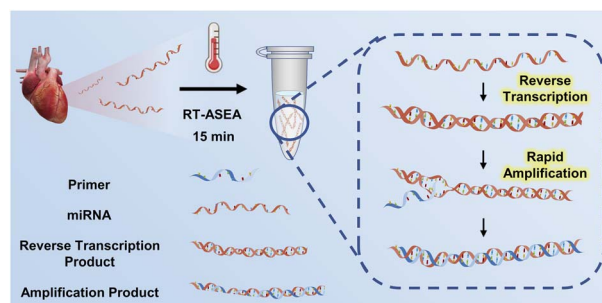
Shijia Jiang, Junbo Zhao, Hui Yan, Ping Xiang and Min Shen*



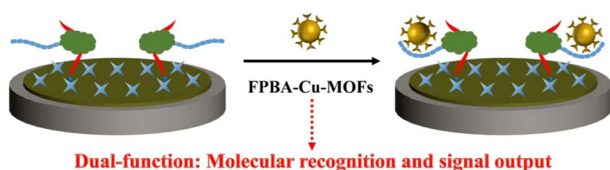
4442

Rapid diagnosis of acute myocardial infarction based on reverse transcription-accelerated strand exchange amplification of miR-208a

Ying Zhao, Linlin Zhuang, Peilong Tian, Ming Ma,* Guoqiu Wu* and Yu Zhang*



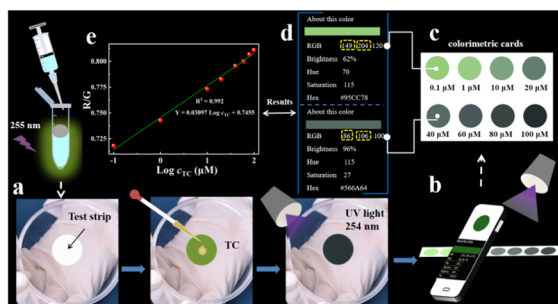
4452



Electrochemical detection of glycoproteins using boronic acid-modified metal–organic frameworks as dual-functional signal reporters

Yong Chang, Yixuan Chen, Mian Wu, Lin Liu* and Qijun Song*

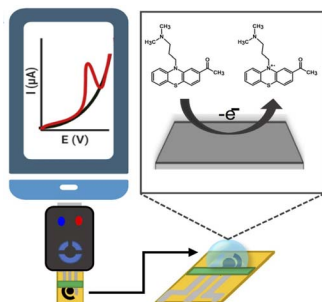
4459



A portable test strip fabricated of luminescent lanthanide-functionalized metal–organic frameworks for rapid and visual detection of tetracycline antibiotics

Tingxia Li, Zhongxiu Chen, Zhongshuai Zhao and Zhongde Liu*

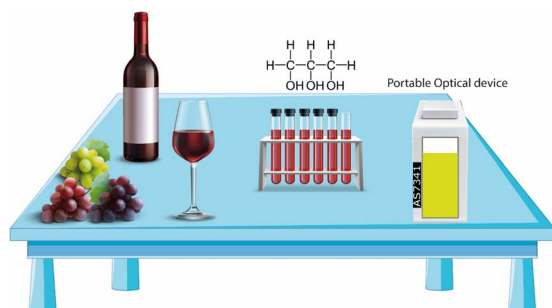
4467



A highly efficient and portable laser-scribed graphene-based electrochemical system for forensic-oriented determination of acepromazine

Lucas F. de Lima and William R. de Araujo*

4477



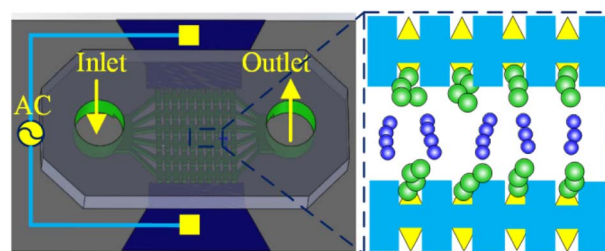
Development of a portable optical device with a multi-channel spectrometer sensor for quantification of glycerol in wine: a maker approach for on-site analysis

Alegre N. S. Cadeado and Sidnei G. Silva*

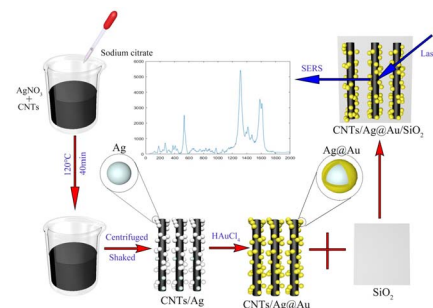


PAPERS

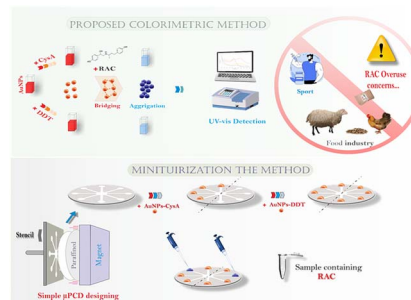
4485

Dielectrophoretic assembly and separation of particles and cells in continuous flowXiaoming Chen,^{*} Shun Liu, Mo Shen, Ziwei Gao, Sheng Hu and Yong Zhao^{*}

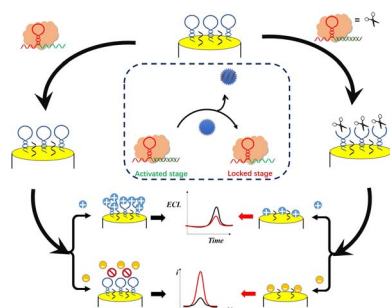
4494

Research on a three-dimensional SERS substrate based on a CNTs/Ag@Au/SiO₂ composite for detection of fipronil and imidacloprid pesticidesChao Sun, Lizheng Wang, Naiyu Guo, Runze Hu, Li Ye, Zhiming Hu and Jianjun Ding^{*}

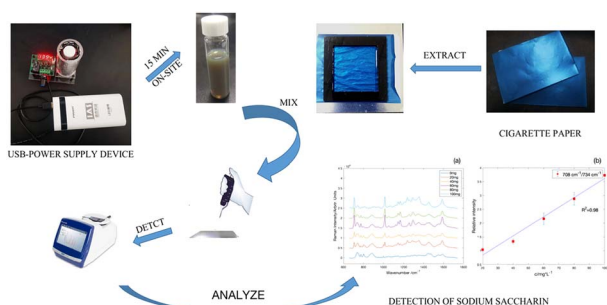
4506

Multifunctional one-droplet microfluidic chemosensing of ractopamine in real samples: a user-oriented flexible nano-architecture for on-site food and pharmaceutical analysis using optical sensorsHossein Navay Baghban and Mohammad Hasanzadeh^{*}

4518

Label-free dual-mode sensing platform based on target-regulated CRISPR–Cas12a activity for ochratoxin A in *Morinda officinalis*Huifeng Xu,^{*} Rui Pan, Weihua Huang and Xi Zhu^{*}

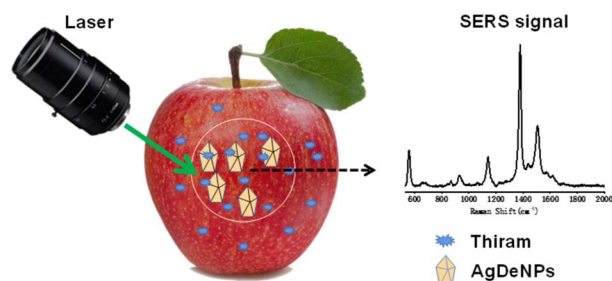
4524



SERS determination of sodium saccharin content on the tipping paper of cigarettes using AgNP substrates prepared with a USB-power supply device

Huipeng Deng, Zakir H. Talpur, Kaijun Wang, Yan Kang, Yiping Du,* Dongmei Xu, Xinglong Fan and Wei Li*

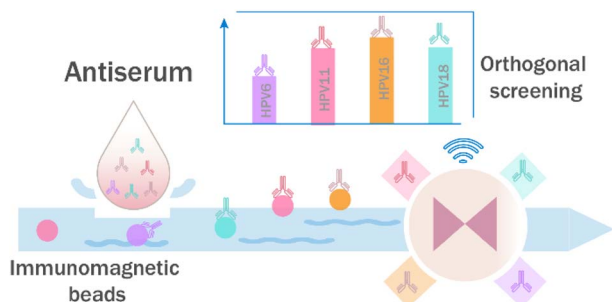
4533



Silver decahedral nanoparticles with uniform and adjustable sizes for surface-enhanced Raman scattering-based thiram residue detection

Hongda Sun, Yu Tian,* Jinping Wei, Wenli Wei, Zhichao Zhang, Shuang Han* and Wenxin Niu*

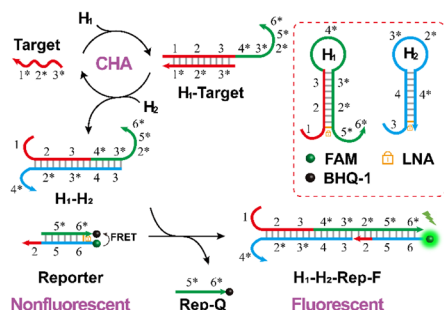
4541



Screening and detection of multivalent human papillomavirus antibodies using a high-throughput liquid chip fluoroimmunoassay system

Hong Wang, Rong Hu, Qiao Huang, Haijiang Zhang, En Zhang* and Huijie Yang*

4548



A rapid and highly sensitive ctDNA detection platform based on locked nucleic acid-assisted catalytic hairpin assembly circuits

Kaiyue Tan, Longsheng Chen, Donglin Cao, Wei Xiao, Qian Lv and Lili Zou*

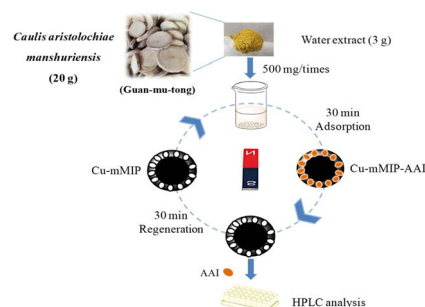


PAPERS

4555

Efficient separation of aristolochic acid I from *Caulis aristolochiae manshuriensis* (Guan-mu-tong) with copper mediated magnetic molecularly imprinted polymer

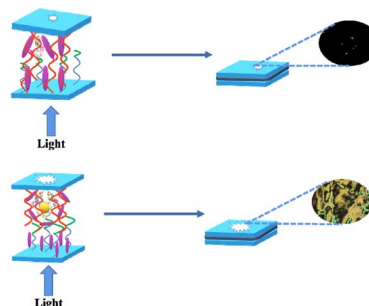
Yu Cao, Haizhu Shi, Zhuo Lan, Kunlin He, Qian Chen, Chungu Zhang, Shun Feng* and Lianhai Shan*



4563

Construction of a liquid crystal biosensor based on Fe₃O₄ nano-signal amplification and its application in HCG detection


Xue Wang,* Yingying Sun, Zhe Liu, Weiwei Chen, Tingting Meng and Huanyuan Wang*



4572

Preparation of a glassy carbon electrode modified with saffron conjugated silver nanoparticles for the sensitive and selective electroanalytical determination of amoxicillin in urine samples

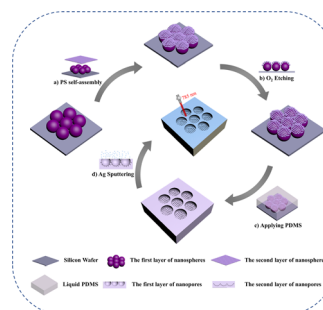
Christina Sarakatsanou, Sophia Karastogianni* and Stella Girousi*



4582

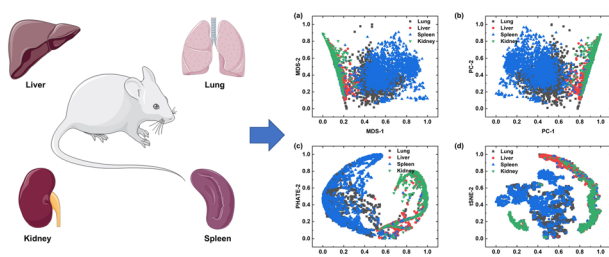
Casting liquid PDMS on self-assembled bilayer polystyrene nanospheres to prepare a SERS substrate with two layers of nanopits for detection of *p*-nitrophenol

Xiurui Ke, Jinran Chen, Lin Chang, Zhou Zhou and Wei Zhang*



PAPERS

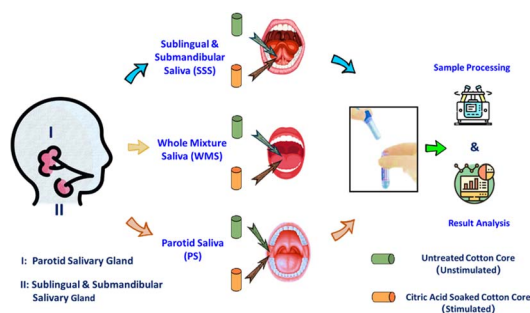
4591



Visualization of laser-induced breakdown spectroscopy data of mouse organs based on the feature extraction method

Weiliang Wang, Zhenlin Hu, Feng Chen, Deng Zhang, Yanwu Chu* and Lianbo Guo

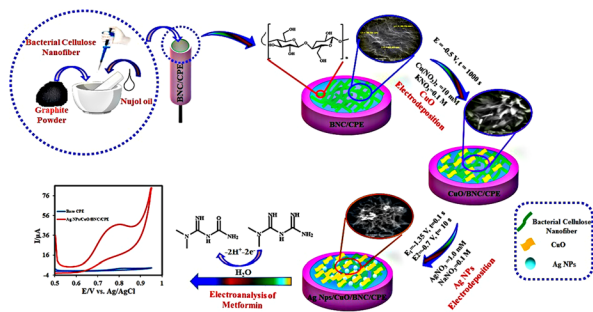
4598



Saliva sampling strategies affecting the salivary glucose measurement

Xia Qian, Anthony Ko, Haifeng Li and Caizhi Liao*

4606



Electrochemical determination of metformin via a carbon paste electrode modified with an Ag NPs/Cu₂O/CuO-decorated bacterial nanocellulose composite

S. Zamani, Kh. Ghanbari* and S. Bonyadi

CORRECTION

4615

Correction: General method for detecting acrylamide in foods and comprehensive survey of acrylamide in foods sold in Southeast China

Yanping Li, Yuxiang Li, Hongjing Chen, Wenting Zhang and Yan Yang*

