

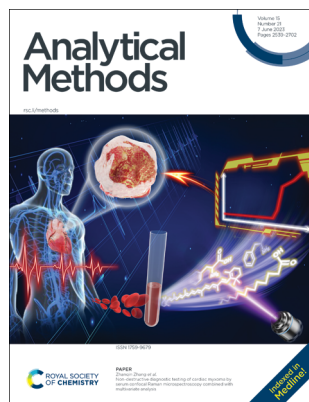
# Analytical Methods

rsc.li/methods

The Royal Society of Chemistry is the world's leading chemistry community. Through our high impact journals and publications we connect the world with the chemical sciences and invest the profits back into the chemistry community.

## IN THIS ISSUE

ISSN 1759-9679 CODEN AMNECT 15(21) 2539–2702 (2023)



### Cover

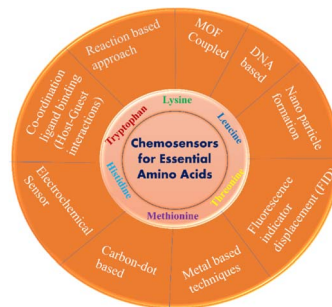
See Zhanqin Zhang *et al.*,  
pp. 2578–2587.  
Image reproduced by  
permission of Zhanqin Zhang  
from *Anal. Methods*,  
2023, **15**, 2578.

## MINIREVIEW

2546

### A fast survey on recent developments in designing colorimetric and fluorescent sensors for the selective detection of essential amino acids

Nidhi P. Rao, Vaishnavi C. M, Malavika S. Kumar, Vishnu S, Bimalendu Mukherjee, Karthik N, Gorachand Dutta and Avijit Kumar Das\*

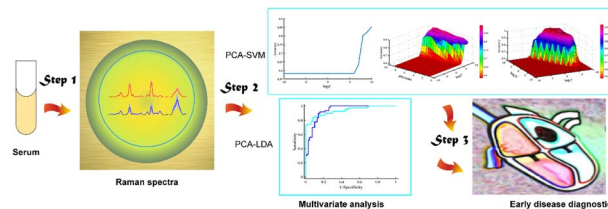


## PAPERS

2578

### Non-destructive diagnostic testing of cardiac myxoma by serum confocal Raman microspectroscopy combined with multivariate analysis

Qiang Chen, Tao Shi, Dan Du, Bo Wang, Sha Zhao, Yang Gao, Shuang Wang and Zhanqin Zhang\*



## Editorial Staff

### Executive Editor

Philippa Ross

### Deputy Editor

Alice Smallwood

### Editorial Production Manager

Jason Woolford

### Development Editor

Celeste Brady

### Publishing Editors

Gabriel Clarke, Derya Kara-Fisher,  
Emma Stephen, Ziva Whitelock

### Publishing Assistant

Andrea Whiteside

### Editorial Assistant

Leo Curtis

### Publisher

Jeanne Andres

For queries about submitted articles please contact  
Jason Woolford, Editorial production manager, in the first  
instance. E-mail [methods@rsc.org](mailto:methods@rsc.org)

For pre-submission queries please contact  
Philippa Ross, Executive editor.  
E-mail [methods-rsc@rsc.org](mailto:methods-rsc@rsc.org)

Analytical Methods (electronic: ISSN 1759-9679) is published  
48 times a year by the Royal Society of Chemistry,  
Thomas Graham House, Science Park, Milton Road,  
Cambridge, UK CB4 0WF.

All orders, with cheques made payable to the Royal Society of  
Chemistry, should be sent to the Royal Society of Chemistry  
Order Department, Royal Society of Chemistry,  
Thomas Graham House, Science Park, Milton Road,  
Cambridge, CB4 0WF, UK

Tel +44 (0)1223 432398; E-mail [orders@rsc.org](mailto:orders@rsc.org)

2023 Annual (electronic) subscription price: £2416; US\$4255.  
Customers in Canada will be subject to a surcharge to cover  
GST. Customers in the EU subscribing  
to the electronic version only will be charged VAT.

If you take an institutional subscription to any Royal Society of  
Chemistry journal you are entitled to free, site-wide web access  
to that journal. You can arrange access via Internet Protocol  
(IP) address at [www.rsc.org/ip](http://www.rsc.org/ip)

Customers should make payments by cheque in sterling  
payable on a UK clearing bank or in US dollars payable  
on a US clearing bank.

Whilst this material has been produced with all due care, the  
Royal Society of Chemistry cannot be held responsible or liable  
for its accuracy and completeness, nor for any consequences  
arising from any errors or the use of the information contained  
in this publication. The publication of advertisements does not  
constitute any endorsement by the Royal Society of Chemistry  
or Authors of any products advertised. The views and opinions  
advanced by contributors do not necessarily reflect those of  
the Royal Society of Chemistry which shall not be liable for  
any resulting loss or damage arising as a result of reliance  
upon this material. The Royal Society of Chemistry is a charity,  
registered in England and Wales, Number 207890, and a  
company incorporated in England by Royal Charter (Registered  
No. RC000524), registered office:  
Burlington House, Piccadilly, London W1J 0BA, UK,  
Telephone: +44 (0) 207 4378 6556.

### Advertisement sales:

Tel +44 (0) 1223 432246; Fax +44 (0) 1223 426017;

E-mail [advertising@rsc.org](mailto:advertising@rsc.org)

For marketing opportunities relating to this journal,  
contact [marketing@rsc.org](mailto:marketing@rsc.org)

# Analytical Methods

[rsc.li/methods](http://rsc.li/methods)

Early applications of new analytical methods with clear societal impact.

## Editorial Board

### Editor-in-Chief

Scott Martin, St. Louis University, USA

Juan García-Reyes, Jaén University, Spain  
Tony Killard, University of the West of  
England, UK

Fiona Regan, Dublin City University, Ireland  
Michael Roper, Florida State University, USA  
Jill Venton, University of Virginia, USA

### Associate Editors

Jonas Bergquist, Uppsala University, Sweden  
Wendell Coltro, Federal University of Goiás,  
Brazil

Zhen Liu, Nanjing University, China  
Chao Lu, Beijing University of Chemical  
Technology, China

## Advisory Board

Jailson de Andrade, Federal University of  
Bahia, Brazil  
Lane Baker, Indiana University, USA  
Craig Banks, The Manchester Metropolitan  
University, UK  
Emanuel Carrilho, University of São Paulo,  
Brazil  
Yi Chen, Chinese Academy of  
Sciences, China  
Christopher Easley, Auburn University, USA

Anthony Gachanja, Jomo Kenyatta University  
of Agriculture and Technology, Kenya  
Amanda Hummon, Ohio State University,  
USA  
Lauro Kubota, Instituto de Química, Brazil  
Ally Lewis, University of York, UK  
Juewen Liu, University of Waterloo, Canada  
Susan Lunte, University of Kansas, USA  
Jim Luong, Dow Chemical Canada ULC,  
Canada

Susheel Mittal, Thapar University, India  
Antonio Molina-Díaz, University of Jaén,  
Spain  
Koji Otsuka, Kyoto University, Japan  
Brett Paull, University of Tasmania, Australia  
Zachary Schultz, Ohio State University, USA  
Guobao Xu, Changchun Institute of Applied  
Chemistry, China

## Information for Authors

Full details on how to submit material for publication in  
Analytical Methods are given in the Instructions for Authors  
(available from <http://www.rsc.org/authors>). Submissions should be  
made via the journal's homepage:  
[rsc.li/methods](http://rsc.li/methods)

Authors may reproduce/republish portions of their published  
contribution without seeking permission from the Royal Society of  
Chemistry, provided that any such republication is accompanied by  
an acknowledgement in the form: (Original Citation)–Reproduced  
by permission of the Royal Society of Chemistry.

This journal is © The Royal Society of Chemistry 2023.

Apart from fair dealing for the purposes of research or private study  
for non-commercial purposes, or criticism or review, as permitted  
under the Copyright, Designs and Patents Act 1988 and the  
Copyright and Related Rights Regulation 2003, this publication may  
only be reproduced, stored or transmitted, in any form or by any  
means, with the prior permission in writing of the Publishers or in  
the case of reprographic reproduction in accordance with the terms  
of licences issued by the Copyright Licensing Agency in the UK.  
US copyright law is applicable to users in the USA.  
Registered charity number: 207890

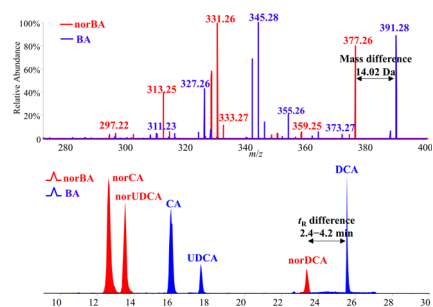


## PAPERS

2588

### Structural identification of *in vitro* metabolites for 23-nordeoxycholic acid by structural analogue matching

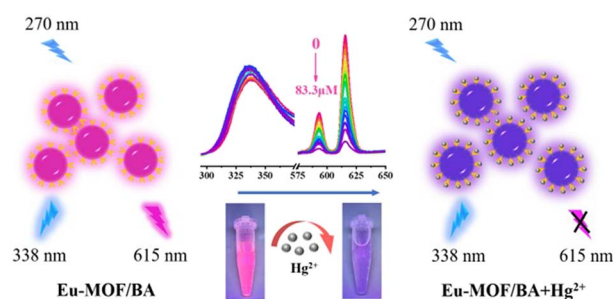
Yan Cao, Xiaoya Niu, Wenzheng Li, Wei Chen, Luyao Ren, Zheng Cao, Jun Li\* and Yuelin Song\*



2599

### Rational design of a functionalized metal–organic framework for ratiometric fluorimetric sensing of $\text{Hg}^{2+}$ in environmental water

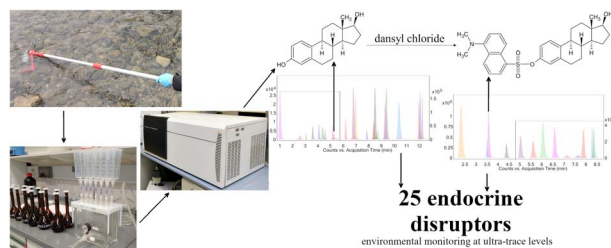
Yanli Li, Yanmei Si,\* Genmei Yang, Lixia Yang and Hua Wang



2606

### A robust multi-residue method for the monitoring of 25 endocrine disruptors at ultra-trace levels in surface waters by SPE-LC-MS/MS

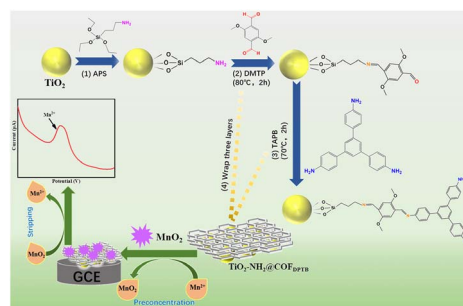
Andrej Grobin, Robert Roškar\* and Jurij Trontelj\*



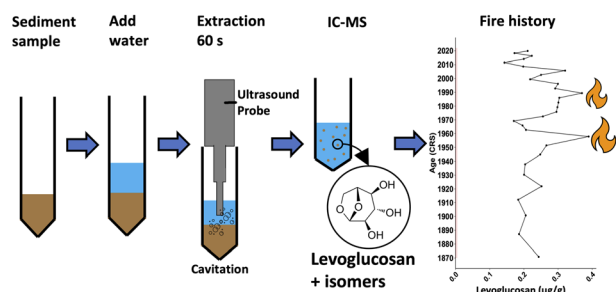
2622

### Highly efficient determination of $\text{Mn}^{2+}$ in Chinese liquor by using a novel electrochemical sensor based on $\text{TiO}_2\text{-NH}_2\text{@covalent organic framework}$ nanocomposites

Liangyun Yu, Liangju Sun, Qi Zhang,\* Jingjing Zhang, Bairen Yang, Mingquan Huang, Yawen Zhou, Baocai Xu\* and Xiaoya Hu\*



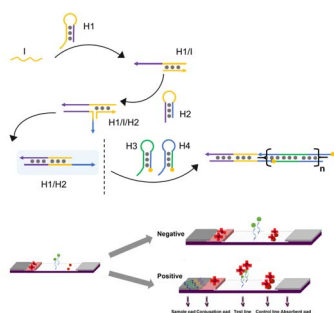
2631



### A fast and simple extraction method for analysing levoglucosan and its isomers in sediments by ion chromatography tandem mass spectrometry

Harrison Stevens, Estrella Sanz Rodriguez,\* Brett Paull, Andrew R. Bowie, Zanna Chase, Leon A. Barmuta and Bernadette C. Proemse

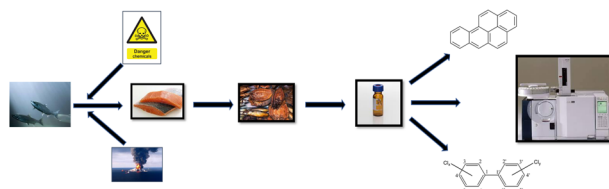
2641



### A dual-labeled fluorescence quenching lateral flow assay based on one-pot enzyme-free isothermal cascade amplification for the rapid and sensitive detection of pathogens

Hao Jiang, Xuefei Lv,\* Anyi Li, Zhao Peng, Yulin Deng\* and Xiaoqiong Li

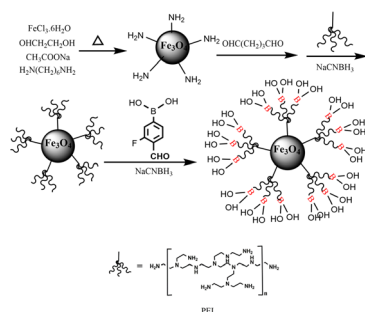
2650



### Development and validation of a new method for the simultaneous determination of PAHs and NDL-PCBs in fish by GC-SQ-MS

Angeliki C. Charalampous,\* Chris I. Anagnostopoulos and Michael A. Koupparis

2657



### Branched polyethylenimine-assisted boronic acid functionalized magnetic nanoparticles for highly efficient capture of lincomycin and clindamycin

Yansong Zhang,\* Daojin Li,\* Yanhui Li, Jiangxiu Niu and Ming Yuan

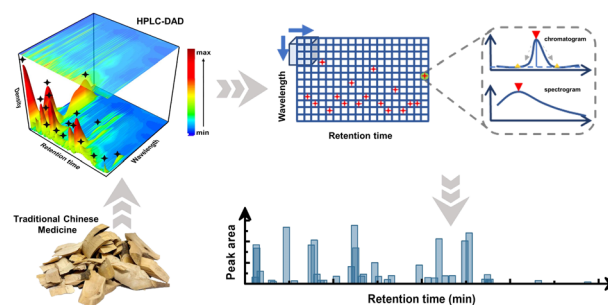


## PAPERS

2665

### An intelligent extraction approach of feature information from three-dimensional DAD chromatogram for integrated quality control of traditional Chinese medicines: *Gardenia jasminoides* root as an example

Hui Zhang,\* Xiaoyi Liu, Yuan Chen, Rui Bai, Hongxu Zhang, Yixia Pan, Jieqiang Zhu and Jizhong Yan\*



2677

### One-step preparation of boronic acid-rich hydrothermal spheres for *N*-glycopeptide analysis from preeclampsia serum

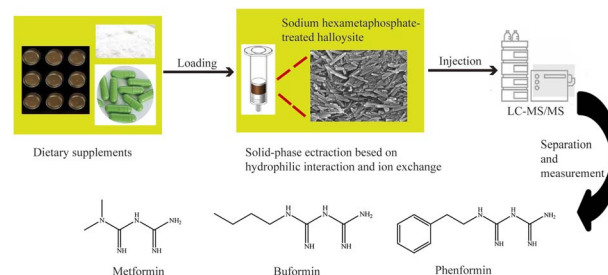
Shuwen Hua, Baichun Wang, Jiayi Wang, Bing He, Chuan-Fan Ding, Yongyao Wu,\* Yinghua Yan\* and Rongrong Xuan\*



2685

### Sodium hexametaphosphate-treated halloysite based solid-phase extraction of biguanides from dietary supplements

Huanan Huang, Yihui Chen,\* Meilin Ni, Jing Du, Chunyan Hou,\* Xiaoqiang Qiao, Guozhou Cao and Tingting Wang\*



2693

### Sensitive determination of 11-nor-9-carboxy- $\Delta^9$ -tetrahydrocannabinol in wastewater by solid-phase extraction with pre-column derivatization and liquid chromatography-tandem mass spectrometry

Jianghua Chen, Yuanshuai Zang, Mengyi Chen, Chen Shi, Manlei Zhang, Bin Di\* and Cheng Jiang\*

