RSC Advances



PAPER

View Article Online
View Journal | View Issue



Cite this: RSC Adv., 2020, 10, 36734

Indirect-to-direct band gap transition and optical properties of metal alloys of $Cs_2Te_{1-x}Ti_xI_6$: a theoretical study

Diwen Liu, ¹

Benyong Zha, ^c Rusheng Yuan, ¹

Benyong Lou*^d

and Rongjian Sa ¹

**

Benyong Lou*^d

In recent years, double perovskites have attracted considerable attention as potential candidates for photovoltaic applications. However, most double perovskites are not suitable for single-junction solar cells due to their large band gaps (over 2.0 eV). In the present study, we have investigated the structural, mechanical, electronic and optical properties of the $Cs_2Te_{1-x}Ti_xI_6$ solid solutions using first-principles calculations based on density functional theory. These compounds exhibit good structural stability compared to $CH_3NH_3PbI_3$. The results suggest that Cs_2TeI_6 is an indirect band gap semiconductor, and it can become a direct band gap semiconductor with the value of 1.09 eV when the doping concentration of Ti^{4+} is 0.50. Moreover, an ideal direct band gap of 1.31 eV is obtained for $Cs_2Te_{0.75}Ti_{0.25}I_6$. The calculated results indicate that all the structures are ductile materials except for $Cs_2Te_{0.75}Ti_{0.25}I_6$. Our results also show that these materials possess large absorption coefficients in the visible light region. Our work can provide a route to explore stable, environmentally friendly and high-efficiency light absorbers for use in optoelectronic applications.

Received 4th September 2020 Accepted 28th September 2020

DOI: 10.1039/d0ra07586h

rsc.li/rsc-advances

1. Introduction

Lead-based halide perovskites have attracted great attention for optoelectronic applications in the past ten years. 1-3 The power conversion efficiency (PCE) of lead-based halide perovskite solar cells increased to a high value of 25.2% in 2019.4 However, the toxicity of lead and poor stability still remain significant challenges for commercial applications. Extensive efforts have been paid to exploring lead-free or lead-less and stable halide perovskite materials for solar cells. Sn²⁺ and Ge²⁺ metal ions have been expected to replace Pb²⁺ ions in perovskites.⁵⁻⁹ Sn²⁺ ion is highly unstable and can be easily oxidized to Sn⁴⁺, ¹⁰ which results in decreased photovoltaic performance. To date, the highest PCE of Ge-based halide perovskites is only 4.94%.11 Two dimensional (2D) layered perovskites have been also explored such as $A_3B_2X_9$ (A = Cs, Rb; B = Bi, Sb; X = I, Br, Cl). 12-17 However, these materials have large band gaps over 2.0 eV, which are not suitable for perovskite solar cells.

In recent years, halide double perovskites A₂B⁺B³⁺X₆ have been developed as stable and non-toxic alternatives to leadbased perovskite materials, where two toxic lead ions are substituted by using monovalent B⁺ and trivalent B³⁺, such as Ag⁺, Bi³⁺, and Sb³⁺. Although most of the reported double perovskites show excellent stability, their band gaps are too large for application in single-junction solar cells.¹⁸⁻²¹ A low band gap (1.66 eV) of double perovskites Cs₂NaBiI₆ has been synthesized, which possesses excellent stability and strong light absorption performance.²² However, its PCE is only 0.42%, which is much lower than those of lead-based hybrid perovskites.

The vacancy-ordered double perovskites with formula of A₂BX₆ can be regarded as a derivative structure of the traditional ABX₃, where two toxic lead ions are substituted by one tetravalent ion to keep charge conservation as the conventional perovskites. Cs₂SnI₆ is one of the most representative perovskite materials, which belongs to a cubic structure with space group Fm3m.23 The previous study classified Cs2SnI6 as zero dimensional (0D) structure.24 However, this compound still maintains three dimensional (3D) structure and presents 3D materials' properties, so it is still considered as 3D material.²⁵ Cs₂SnI₆ exhibits air and moisture stability, and strong visible light absorption, which are advantageous properties for photovoltaic applications.26,27 The first tested solar cell using Cs2SnI6 as absorber material in air showed a small PCE of 0.96%.26 Meanwhile, MA₂SnI₆ was found to have a direct band gap of 1.81 eV with a strong absorption coefficient of \sim 7 × 10⁴ cm⁻¹.28

^aInstitute of Oceanography, Fujian Key Laboratory of Functional Marine Sensing Materials, Minjiang University, Fuzhou, Fujian 350108, China. E-mail: rjsa@mju.edu.cn

^bCollege of Materials and Chemical Engineering, Pingxiang University, Pingxiang 337055, China

State Key Laboratory of Photocatalysis on Energy and Environment, College of Chemistry, Fuzhou University, Fuzhou 350108, P. R. China

^dResearch and Testing Center of Pharmaceutical Formulations, Ocean College, Minjiang University, Fuzhou, Fujian 350108, P. R. China. E-mail: lby@mju.edu.cn

The material properties of Cs₂Sn_{1-x}Te_xI₆ were investigated to explore structure-property relationships with potential applications in photovoltaics.29 In 2017, a promising family of allinorganic based-Ti double perovskites were predicted to possess suitable band gaps, excellent optical absorption, and high stability.30 In particular, the band gap of Cs₂TiI_{6-r}Br_r can be tuned from 1.38 to 1.78 eV for single-junction and tandem solar cells.30 A comprehensive and systematic study of halide perovskites has been performed by using density functional theory (DFT) calculations.31 The theoretical study on the material properties of Cs₂TiX₆ (X = I, Br) has been investigated.³²⁻³⁴ The PCE of 3.28% can be obtained for Cs₂TiBr₆ when it is incorporated into planar-heterojunction PSCs.35 In 2018, Zhou et al. synthesized lead-free all-inorganic Cs₂PdBr₆ perovskite nanocrystals with a narrow band gap (1.69 eV) for the first time.36 A series of lead-free Te-based double perovskites A2TeX6 $(A = MA, FA, or BA; X = Br^- or I^-; MA = CH_3NH_3; FA =$ $CH(NH_2)_2$; BA = benzylamine) were reported to be potential materials for optoelectronic devices.37 These Te-based double perovskites exhibited a tunable band gap, a low trap density, and a high mobility. Recently, the structural stability and electronic and optical properties of Te-based double perovskite materials were investigated by using first-principles calculations.38 Therefore, the design of new non-/low-toxic stable halide perovskites for solar cells is inevitable.

In this work, the structural stability, mechanical properties, electronic and optical properties of double perovskites Cs2- $Te_{1-r}Ti_rI_6$ were investigated for the first time. The results show that Cs2Te0.50Ti0.50I6 has excellent stability, suitable direct band gap, and strong optical absorption, which is a promising candidate material for optoelectronic device. The mechanical properties of these materials are discussed in detail, and the results indicate that they are ductile materials except for $Cs_2Te_{0.50}Ti_{0.50}I_6$.

Computational details

First-principles calculations were performed by using Vienna ab initio simulation package (VASP).39 The interaction between the core and valence electrons was described by the projectoraugmented wave (PAW) method.40 The generalized gradient approximation (GGA) of Perdew-Burke-Ernzerhof (PBE) was employed to describe the exchange-correlation functional.41 A plane-wave energy cutoff of 500 eV was used. A $4 \times 4 \times 4$ k-point grid was adopted for geometric optimization until the convergence criteria of energy and forces were set to be 10⁻⁵ eV and 0.01 eV Å^{-1} , respectively. The structures were fully relaxed without any constraints. A denser $8 \times 8 \times 8$ k-point grid was employed for electronic and optical properties calculations. Four k-points X(0.5, 0, 0), R(0.5, 0.5, 0.5), M(0.5, 0.5, 0), and G(0.5, 0.5, 0)(0, 0, 0) were selected for the bandgap calculations. In order to gain accurate lattice parameters of the studied systems, the van der Waals (vdW) interactions were adopted within vdW-DFT in all calculations. 42 For Cs2TiI6, considering the underestimation of the band gap in the standard DFT calculation, we used the DFT+U method43 to obtain accurate electronic structure. Various values of *U* have been tested for Ti 3d orbitals of Cs₂TiI₆. U = 2 eV was finally chosen for the electronic and optical calculations for the Cs₂Te_{1-x}Ti_xI₆ solid solutions.

3. Results and discussion

Structure properties

The crystal structures of both Cs₂TeI₆ and Cs₂TiI₆ belong to the cubic phase with space group $Fm\bar{3}m.^{29,30}$ The calculated lattice constant of Cs₂TeI₆ is 11.66 Å, which is in good agreement with experimental value (11.71 Å).29 The corresponding lattice constant of Cs₂TiI₆ is predicted to be 11.38 Å, which is much lower than its experimental value (11.67 Å).30 The ion radii of Te⁴⁺ and Ti⁴⁺ are 0.97 Å and 0.61 Å, respectively. Interestingly, the experimental lattice constants of Cs2TeI6 and Cs2TiI6 are almost the same. It should be noted that the lattice parameter of Cs₂TiI₆ is estimated to be 11.67 Å according to the experimental XRD results. The optimized structures of the Cs₂Te_{1-r}Ti_rI₆ solid solutions are depicted in Fig. 1. x is the concentration of Ti^{4+} . The x values of 0.00, 0.25, 0.50, 0.75, and 1.00 are adopted in this study. For the species with x = 0.25, 0.50, and 0.75, all the possible arrangements are considered in this work. The results show that different structures with the same doping percentage

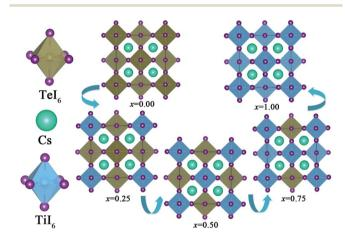


Fig. 1 The optimized structures of the $Cs_2Te_{1-x}Ti_xI_6$ solid solutions.

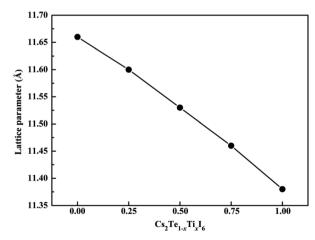


Fig. 2 The lattice constants of the $Cs_2Te_{1-x}Ti_xI_6$ solid solutions.

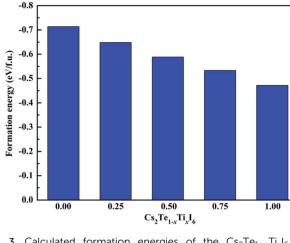


Fig. 3 Calculated formation energies of the $Cs_2Te_{1-x}Ti_xI_6$ solid solutions.

have the same stability, with calculated energy differences within less than 2 meV. The lattice constant of $\mathrm{Cs_2Te_{1-x}Ti_xI_6}$ decreases gradually when the concentration of Ti^{4+} , as shown in Fig. 2. Moreover, the bond length Te–I (2.96 Å) of $\mathrm{Cs_2TeI_6}$ is larger than the bond length Ti–I (2.76 Å) of $\mathrm{Cs_2TiI_6}$.

The tolerance factor (t) has been widely used to predict the structural stability of perovskite material. The formula is defined as follows:⁴⁴

$$t = \frac{R_{\rm A} + R_{\rm X}}{\sqrt{2}(R_{\rm B} + R_{\rm X})}\tag{1}$$

where R_A , R_B , and R_X are the effective ionic radii for A, B, and X, respectively. In general, the perovskite structure is stable when the t value is in the range of $0.81-1.11.^{45}$ Our calculated values of t are 0.86 and 0.97 for Cs_2TeI_6 and Cs_2TiI_6 , respectively. These

results confirm that the substitution of Ti^{4+} for Te^{4+} in $\mathrm{Cs}_2\mathrm{TeI}_6$ is feasible. To further assess the thermodynamic stability of the $\mathrm{Cs}_2\mathrm{Te}_{1-x}\mathrm{Ti}_x\mathrm{I}_6$ solid solutions, we have calculated their formation energies. The formation energy can be obtained according to the following equation:

$$\Delta H = \Delta E(\text{Cs}_2\text{Te}_{1-x}\text{Ti}_x\text{I}_6) - 2\Delta E(\text{CsI}) - (1-x)\Delta E(\text{TeI}_4) - x\Delta E(\text{TiI}_4)$$
 (2)

where $E(Cs_2Te_{1-x}Ti_xI_6)$, E(CsI), $E(TeI_4)$, and $E(TiI_4)$ are the total energy of Cs₂Te_{1-x}Ti_xI₆, CsI, TeI₄, and TiI₄, respectively. The calculated formation energies of the Cs2Te1-xTixI6 solid solutions are demonstrated in Fig. 3. Our calculated result shows that the ΔH value of MAPbI₃ is 0.01 eV per f.u., which is in good agreement with the previous reported data.46 These results indicate that MAPbI3 is marginally stable. It can be seen that all the compounds exhibit good stability with larger negative ΔH values compared to MAPbI₃. Moreover, it is observed that the structural stability of Cs₂Te_{1-x}Ti_xI₆ decreases gradually with the increasing concentration of Ti4+. In addition, the phonon spectrum of the mixed-metal double perovskites are also studied. As shown in Fig. 4, it can be seen that none of the imaginary phonon mode exists for Cs2Te0.75Ti0.25I6 and Cs2-Te_{0.25}Ti_{0.75}I₆, which indicate that they are kinetically stable. Interestingly, Cs2Te0.50Ti0.50I6 has very small imaginary frequencies. According to the previous study,47 all small imaginary frequencies will disappear when it is at room temperature. Therefore, Cs₂Te_{0.50}Ti_{0.50}I₆ is considered to be a stable structure at room temperature.

3.2 Mechanical properties

To predict the mechanical stability of double perovskite Cs_2 - $Te_{1-x}Ti_xI_6$, the corresponding elastic constants were calculated

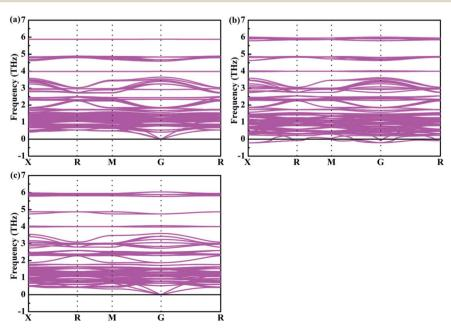


Fig. 4 Phonon spectrum of (a) $Cs_2Te_{0.75}Ti_{0.25}I_6$, (b) $Cs_2Te_{0.50}Ti_{0.50}I_6$, and (c) $Cs_2Te_{0.25}Ti_{0.75}I_6$.

Table 1 The calculated elastic constants C_{ij} (GPa), bulk modulus B(GPa), shear modulus G (GPa), Young's modulus (E), Pugh's ratio (B/G), and Poisson's ratio ν of $Cs_2Te_{1-x}Ti_xX_6$

C_{11}	C_{12}	C_{44}	B	G	E	B/G	ν
$\begin{array}{cccc} & & & & & \\ \text{Cs}_2\text{TeI}_6 & & & 19. \\ \text{Cs}_2\text{Te}_{0.75}\text{Ti}_{0.25}\text{I}_6 & 20. \\ \text{Cs}_2\text{Te}_{0.50}\text{Ti}_{0.50}\text{I}_6 & 17. \\ \text{Cs}_2\text{Te}_{0.25}\text{Ti}_{0.75}\text{I}_6 & 19. \\ \text{Cs}_5\text{TiI}_6 & 17. \\ \end{array}$.20 9.80 .51 8.39	9.86 9.98 10.27	13.27 11.43 13.77	7.63 7.29 7.06	19.20 18.03 18.08	1.74 1.57 1.95	0.26 0.24 0.28

using the finite strain theory.48 For cubic structure, the Born stability criteria is given as follows:49

$$C_{11} - C_{12} > 0, C_{11} + 2C > 120, C_{44} > 0$$
 (3)

The calculated results of three independent elastic constants are listed in Table 1. All the compounds satisfy the above Born stability criteria, indicating that they are mechanical stable. The bulk modulus (B) and shear modulus (G) can be obtained by using Hill approximations.50 The Young's modulus (E) and Poisson ratio (ν) can be calculated from the values of bulk

modulus and shear modulus by applying the following formula:51

$$E = 9BG/(3B + G), \nu = (3B - 2G)/(6B + 2G)$$
 (4)

In order to investigate the ductility and brittleness of the studied double perovskites, we calculated the Pugh's and Poisson ratios. The Pughs's ratio is the ratio between bulk modulus and shear modulus (B/G), which is proposed by Pugh. 52 The material is considered as ductile when the value of Pugh's ratio is larger than 1.75, otherwise it is brittle. The Poisson's ratio can also be used to separate the ductile materials from brittle materials. The ductile materials have the Poisson's ratio greater than 0.26, and it is smaller than 0.26 for brittle materials.⁵³ From Table 1, it can be seen that Cs2Te0.50Ti0.50I6 is a brittle material, while other four compounds are ductile materials. It should be noted that the Poisson's ratio values of the studied double perovskites are close to the required lowest limit. The smaller the value of Young's modulus, the better flexibility of a material. The results show that Young's modulus of Cs₂TeI₆ is the smallest among the five structures, which indicates that it is

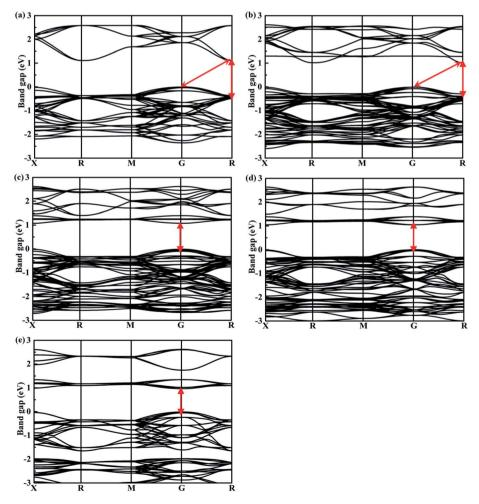


Fig. 5 Calculated band structures of double perovskites along the X-R-M-G-R path for (a) $Cs_2Te_{0.75}Ti_{0.25}I_{0}$, (c) $Cs_2Te_{0.50}Ti_{0.50}I_{0}$, (d) $\mathsf{Cs_2Te}_{0.25}\mathsf{Ti}_{0.75}\mathsf{I}_6$, and (e) $\mathsf{Cs_2TiI}_6$

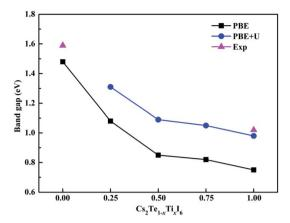


Fig. 6 Experimental and theoretical band gap trends with different methods of $Cs_2Te_{1-x}Ti_xl_6$.

the most flexible. Moreover, it is beneficial to form high quality film for ductile materials.

3.3 Electronic properties

The band structures calculated along high symmetry directions in the Brillouin zone are shown in Fig. 5. Cs_2TeI_6 has an indirect band gap between G and R point, and a direct band gap at R point. The indirect and direct band gaps of Cs_2TeI_6 are 1.12 and 1.48 eV, respectively. The previous reported band gap of Cs_2TeI_6 is about 1.5 eV, S_4 , S_5 and the recent experimentally observed

optical gap is 1.59 eV.29 The band gap of Cs2TiI6 with the PBE method is 0.75 eV, which is lower than its experimental value (1.02 eV).30 Therefore, the DFT+U method is employed to obtain accurate band gap of Cs2TiI6. The result shows that Cs2TiI6 possesses a direct band gap with 0.98 eV at the G point, which is in good agreement with its experimental value.30 The Spin-orbit coupling (SOC) effect on the electronic structures of Te- and Tibased perovskites is small.30,37 It is observed that Cs2Te0 50-Ti_{0.50}I₆ is a direct band gap semiconductor with the value of 1.09 eV, while Cs₂Te_{0.75}Ti_{0.25}I₆ is an indirect band gap semiconductor. The direct band gap of Cs2Te0.25Ti0.75I6 is 1.05 eV. The trend in band gap is displayed in Fig. 6. The band gap of Cs₂TeI₆ reduces gradually when the ratio of Ti⁴⁺ increases. The band gaps of the two calculations with PBE and PBE+U show the same tendency. The variation in band gap is only 0.11 eV when the concentration of Ti⁴⁺ changes from 0.50 to 1.00. It should be noted that the direct band gap of Cs2TeI6 is close to the experimental value. The direct band gap of Cs₂Te_{0.75}Ti_{0.25}I₆ is 1.31 eV, which is a potential candidate for single-junction solar cells according to the Shockley-Queisser theory.56 An indirect-todirect band gap transition can be observed when the doping content of Ti⁴⁺ increases from 0.25 to 0.50. Moreover, the direct band gap is significantly reduced by 0.22 eV. It can be seen that the band gaps of the Cs2Te1-xTixI6 solid solutions are apparently underestimated at the PBE method, as shown in Fig. 6.

Fig. 7 shows the calculated density of states of the Cs_2 - $Te_{1-x}Ti_xI_6$ solid solutions. For Cs_2TeI_6 , the valence band maximum (VBM) is mainly contributed by the I-p orbitals, while

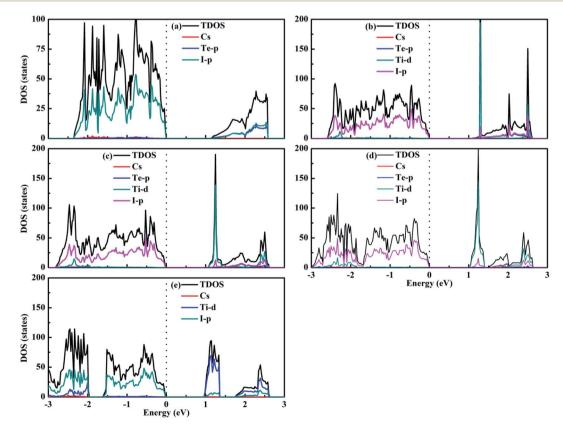


Fig. 7 Density of states of (a) Cs_2Tel_6 , (b) $Cs_2Te_{0.75}Ti_{0.25}l_6$, (c) $Cs_2Te_{0.50}Ti_{0.50}l_6$, (d) $Cs_2Te_{0.25}Ti_{0.75}l_6$, and (e) Cs_2Til_6 .

Paper **RSC Advances**

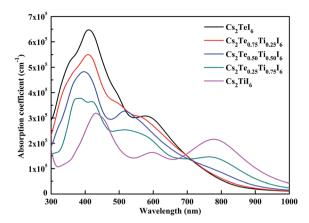


Fig. 8 The optical spectra of the Cs₂Te_{1-x}Ti_xI₆ solid solutions.

the conduction band minimum (CBM) is dominated by the Te-p orbitals along with the I-p orbitals. For Cs₂TiI₆, the VBM is mainly composed of the I-p orbitals, whereas the CBM is composed of the Ti-d orbitals. The similar situation is observed for the mixed Te-Ti double perovskites with respect to Cs₂TiI₆. It can be seen that Cs⁺ does not contribute to the band edge

Optical properties

The calculated optical absorption spectrum is given in Fig. 8. Cs₂TeI₆ shows a large absorption coefficient in the visible light region. The absorption coefficient of Cs₂TiI₆ is over 10⁻⁵ cm⁻¹ in the whole region, but it is lower than that of Cs₂TeI₆ in the range of 300-700 nm. For Cs₂TiI₆, two strong absorption peaks are located at about 450 and 800 nm, respectively. The optical absorption ability gradually increases when the proportion of Ti⁴⁺ decreases. In general, the Cs₂Te_{1-x}Ti_xI₆ solid solutions have strong and wide optical absorption in the visible spectrum. Cs2Te0.50Ti0.50I6 is the most promising candidate due to its superior stability, suitable direct band gap, and strong optical absorption.

Conclusions

In summary, the structural, mechanical, electronic and optical properties for the Cs2Te1-xTixI6 solid solutions have been investigated by using first-principles calculations for the first time. The calculated results show that Cs2TeI6 is an indirect band gap semiconductor, while Cs2TiI6 is a direct band gap semiconductor with the value of 0.98 eV. These compounds show good structural stability compared to CH₃NH₃PbI₃. An indirect-direct band gap transition can be observed when the doping concentration of Ti⁴⁺ is 0.50. Cs₂Te_{0.50}Ti_{0.50}I₆ has a suitable direct band gap (1.09 eV), which is considered as a promising photovoltaic material for single-junction solar cells. Further analysis reveals that all the structures are ductile materials except for Cs₂Te_{0.50}Ti_{0.50}I₆. Moreover, these materials have large optical absorption coefficients in the visible light region. We expect that this study can provide insights into

developing the stable, non-toxic, and high-efficiency perovskite materials for optoelectronic devices.

Conflicts of interest

There are no conflicts to declare.

Acknowledgements

This work was supported by the National Natural Science Foundation of China (No. 21872033), the Department of Fujian Science and Technology and Program for Innovative Research Team in Science and Technology in Fujian Province University (No. 2018N2001), and the Fujian Key Laboratory of Functional Marine Sensing Materials (No. MJUKFFMSM201909). The authors thank the Supercomputer environment of Fujian Provincial Key Laboratory of Information Processing and Intelligent Control.

References

- 1 A. Kojima, K. Teshima, Y. Shirai and T. Miyasaka, J. Am. Chem. Soc., 2009, 131, 6050-6051.
- 2 W. S. Yang, B.-W. Park, E. H. Jung, N. J. Jeon, Y. C. Kim, D. U. Lee, S. S. Shin, J. Seo, E. K. Kim, J. H. Noh and S. I. Seok, Science, 2017, 356, 1376-1379.
- 3 G. E. Eperon, T. Leijtens, K. A. Bush, R. Prasanna, T. Green, J. T.-W. Wang, D. P. McMeekin, G. Volonakis, R. L. Milot, R. May, A. Palmstrom, D. J. Slotcavage, R. A. Belisle, J. B. Patel, E. S. Parrott, R. J. Sutton, W. Ma, F. Moghadam, B. Conings, A. Babayigit, H.-G. Boyen, S. Bent, F. Giustino, L. M. Herz, M. B. Johnston, M. D. McGehee and H. J. Snaith, Science, 2016, 354, 861-865.
- 4 NREL, Photovoltaic Research. Best Research-Cell Efficiency Chart, 2019, https://www.nrel.gov/pv/cell-efficiency.html.
- 5 N. K. Noel, S. D. Stranks, A. Abate, C. Wehrenfennig, S. Guarnera, A.-A. Haghighirad, A. Sadhanala, G. E. Eperon, S. K. Pathak, M. B. Johnston, A. Petrozza, L. M. Herz and H. J. Snaith, Energy Environ. Sci., 2014, 7, 3061-3068.
- 6 F. Hao, C. C. Stoumpos, D. H. Cao, R. P. H. Chang and M. G. Kanatzidis, Nat. Photonics, 2014, 8, 489-494.
- 7 M. H. Kumar, S. Dharani, W. L. Leong, P. P. Boix, R. R. Prabhakar, T. Baikie, C. Shi, H. Ding, R. Ramesh, M. Asta, M. Graetzel, S. G. Mhaisalkar and N. Mathews, Adv. Mater., 2014, 26, 7122-7127.
- 8 T. Krishnamoorthy, H. Ding, C. Yan, W. L. Leong, T. Baikie, Z. Zhang, M. Sherburne, S. Li, M. Asta, N. Mathews and S. G. Mhaisalkar, J. Mater. Chem. A, 2015, 3, 23829–23832.
- 9 C. C. Stoumpos, L. Frazer, D. J. Clark, Y. S. Kim, S. H. Rhim, A. J. Freeman, J. B. Ketterson, J. I. Jang and M. G. Kanatzidis, J. Am. Chem. Soc., 2015, 137, 6804-6819.
- 10 M.-G. Ju, G. Sun, Y. Zhao and W. Liang, Phys. Chem. Chem. Phys., 2015, 17, 17679-17687.
- 11 L.-J. Chen, RSC Adv., 2018, 8, 18396-18399.
- 12 B. Yang, J. Chen, F. Hong, X. Mao, K. Zheng, S. Yang, Y. Li, T. Pullerits, W. Deng and K. Han, Angew. Chem., Int. Ed., 2017, 56, 12471-12475.

- 13 J. Zhang, Y. Yang, H. Deng, U. Farooq, X. Yang, J. Khan, J. Tang and H. Song, ACS Nano, 2017, 11, 9294–9302.
- 14 M. Leng, Y. Yang, K. Zeng, Z. Chen, Z. Tan, S. Li, J. Li, B. Xu, D. Li, M. P. Hautzinger, Y. Fu, T. Zhai, L. Xu, G. Niu, S. Jin and J. Tang, *Adv. Funct. Mater.*, 2018, 28, 1704446.
- 15 Y. Lou, M. Fang, J. Chen and Y. Zhao, *Chem. Commun.*, 2018, 54, 3779–3782.
- 16 J. Pal, A. Bhunia, S. Chakraborty, S. Manna, S. Das, A. Dewan, S. Datta and A. Nag, J. Phys. Chem. C, 2018, 122, 10643– 10649.
- 17 J. Pal, S. Manna, A. Mondal, S. Das, K. V. Adarsh and A. Nag, Angew. Chem., Int. Ed., 2017, 56, 14187–14191.
- 18 E. T. McClure, M. R. Ball, W. Windl and P. M. Woodward, Chem. Mater., 2016, 28, 1348–1354.
- 19 F. Wei, Z. Deng, S. Sun, F. Xie, G. Kieslich, D. M. Evans, M. A. Carpenter, P. D. Bristowe and A. K. Cheetham, Mater. Horiz., 2016, 3, 328-332.
- 20 G. Volonakis, A. A. Haghighirad, R. L. Milot, W. H. Sio, M. R. Filip, B. Wenger, M. B. Johnston, L. M. Herz, H. J. Snaith and F. Giustino, *J. Phys. Chem. Lett.*, 2017, 8, 772–778.
- 21 P. Cheng, T. Wu, Y. Li, L. Jiang, W. Deng and K. Han, New J. Chem., 2017, 41, 9598–9601.
- 22 C. Zhang, L. Gao, S. Teo, Z. Guo, Z. Xu, S. Zhao and T. Ma, *Sustainable Energy Fuels*, 2018, **2**, 2419–2428.
- 23 C. C. Stoumpos, C. D. Malliakas and M. G. Kanatzidis, *Inorg. Chem.*, 2013, 52, 9019–9038.
- 24 A. H. Slavney, T. Hu, A. M. Lindenberg and H. I. Karunadasa, J. Am. Chem. Soc., 2016, 138, 2138–2141.
- 25 H. Lin, C. Zhou, Y. Tian, T. Siegrist and B. Ma, *ACS Energy Lett.*, 2018, 3, 54–62.
- 26 X. Qiu, B. Cao, S. Yuan, X. Chen, Z. Qiu, Y. Jiang, Q. Ye, H. Wang, H. Zeng, J. Liu and M. G. Kanatzidis, Sol. Energy Mater. Sol. Cells, 2017, 159, 227–234.
- 27 M. Rasukkannu, D. Velauthapillai and P. Vajeeston, *Mater. Lett.*, 2018, 218, 233–236.
- 28 F. Funabiki, Y. Toda and H. Hosono, *J. Phys. Chem. C*, 2018, **122**, 10749–10754.
- 29 A. E. Maughan, A. M. Ganose, M. M. Bordelon, E. M. Miller, D. O. Scanlon and J. R. Neilson, *J. Am. Chem. Soc.*, 2016, **138**, 8453–8464.
- 30 M.-G. Ju, M. Chen, Y. Zhou, H. F. Garces, J. Dai, L. Ma, N. P. Padture and X. C. Zeng, ACS Energy Lett., 2018, 3, 297–304.
- 31 N. Hernández-Haro, J. Ortega-Castro, Y. B. Martynov, R. G. Nazmitdinov and A. Frontera, *Chem. Phys.*, 2019, **516**, 225–231.
- 32 K. Chakraborty, M. G. Choudhury and S. Paul, *Sol. Energy*, 2019, **194**, 886–892.

- 33 H. Yan, Y. Li, X. Li, B. Wang and M. Li, RSC Adv., 2020, 10, 958–964.
- 34 M. Tsuyama and S. Suzuki, J. Phys. Soc. Jpn., 2019, 88, 104802.
- 35 M. Chen, M.-G. Ju, A. D. Carl, Y. Zong, R. L. Grimm, J. Gu, X. C. Zeng, Y. Zhou and N. P. Padture, *Joule*, 2018, 2, 558– 570.
- 36 L. Zhou, J.-F. Liao, Z.-G. Huang, X.-D. Wang, Y.-F. Xu, H.-Y. Chen, D.-B. Kuang and C.-Y. Su, *ACS Energy Lett.*, 2018, 3, 2613–2619.
- 37 D. Ju, X. Zheng, J. Yin, Z. Qiu, B. Türedi, X. Liu, Y. Dang, B. Cao, O. F. Mohammed, O. M. Bakr and X. Tao, ACS Energy Lett., 2019, 4, 228–234.
- 38 D. Liu, Q. Li, Z. Zhang and K. Wu, New J. Chem., 2019, 43, 14892–14897.
- 39 G. Kresse and J. Furthmüller, *Comput. Mater. Sci.*, 1996, 6, 15–50.
- 40 P. E. Blöchl, *Phys. Rev. B: Condens. Matter Mater. Phys.*, 1994, **50**, 17953–17979.
- 41 J. P. Perdew, K. Burke and M. Ernzerhof, *Phys. Rev. Lett.*, 1996, 77, 3865–3868.
- 42 T. Thonhauser, V. R. Cooper, S. Li, A. Puzder, P. Hyldgaard and D. C. Langreth, *Phys. Rev. B: Condens. Matter Mater. Phys.*, 2007, **76**, 125112.
- 43 E. Finazzi, C. Di Valentin, G. Pacchioni and A. Selloni, *J. Chem. Phys.*, 2008, **129**, 154113.
- 44 H. J. Snaith, J. Phys. Chem. Lett., 2013, 4, 3623-3630.
- 45 Y. Zhao and K. Zhu, Chem. Soc. Rev., 2016, 45, 655-689.
- 46 R. Ali, G.-J. Hou, Z.-G. Zhu, Q.-B. Yan, Q.-R. Zheng and G. Su, *Chem. Mater.*, 2018, **30**, 718–728.
- 47 O. Hellman, I. A. Abrikosov and S. I. Simak, *Phys. Rev. B: Condens. Matter Mater. Phys.*, 2011, **84**, 180301.
- 48 F. D. Murnaghan, Am. J. Math., 1937, 59, 235-260.
- 49 M. Born, *Math. Proc. Cambridge Philos. Soc.*, 2008, **36**, 160–172.
- 50 R. Hill, Proc. Phys. Soc., 1952, 65, 349-354.
- 51 M. Roknuzzaman, K. Ostrikov, H. Wang, A. Du and T. Tesfamichael, *Sci. Rep.*, 2017, 7, 14025.
- 52 S. F. Pugh, London, Edinburgh Dublin Philos. Mag. J. Sci., 1954, 45, 823–843.
- 53 M. A. Hadi, M. Roknuzzaman, A. Chroneos, S. H. Naqib, A. K. M. A. Islam, R. V. Vovk and K. Ostrikov, *Comput. Mater. Sci.*, 2017, 137, 318–326.
- 54 E. Y. Peresh, V. I. Sidei, N. I. Gaborets, O. V. Zubaka, I. P. Stercho and I. E. Barchii, *Inorg. Mater.*, 2014, **50**, 101– 106.
- 55 E. Y. Peresh, O. V. Zubaka, V. I. Sidei, I. E. Barchii, S. V. Kun and A. V. Kun, *Inorg. Mater.*, 2002, 38, 859–863.
- 56 W. Shockley and H. J. Queisser, *J. Appl. Phys.*, 1961, **32**, 510–519.