RSC Advances



View Article Online

View Journal | View Issue

REVIEW



Cite this: RSC Adv., 2022, 12, 30436

Nitroenediamines (EDAMs), and *N*-methyl-1-(methylthio)-2-nitroethenamine (NMSM) derivatives: scaffolds for heterocycle molecular diversity (update from 2012 to 2021)

Fahimeh Abedinifar, 🗅 Bagher Larijani and Mohammad Mahdavi 🗅 *

Nitro-1,1-enediamines (EDAMs) and 1,1-bis(methylthio)-2-nitroethene (NMSN) have proven to be a class of attractive and useful synthetic building blocks for use in the synthesis of heterocyclic and fused heterocyclic compounds. The bicyclic or tricyclic heterocycles derived from these frames widely exist in natural and synthetic drugs. To comprehend the reaction properties of EDAMs and NMSN and to design other novel fused heterocycles with biological effects in the future, it is essential to investigate their recent reactions. The current review envisions highlighting some recent and remarkable examples of nitroenediamine reactions categorized by catalyst-assisted and catalyst-free reactions from 2012 onward.

Received 3rd September 2022 Accepted 14th October 2022

DOI: 10.1039/d2ra05547c

rsc.li/rsc-advances

1. Introduction

Nitro-1,1-enediamines (EDAMs) with the formula and structural features illustrated in Scheme 1, are fascinating and versatile building blocks that have been widely applied to synthesize a variety of functionalized fused heterocyclic compounds with diverse pharmacological activities including antitumor,^{1–3} antibacterial,⁴ and antileishmanial.⁵ EDAMs as bisnucleophilic reagents could react with various electrophiles to prepare highly functionalized heterocycles.

The reactant *N*-methyl-1-(methylthio)-2-nitroethenamine (NMSM) contains four active sites with three functional groups on an ethene motif, as shown in Scheme 1. A strongly electron-withdrawing nitro group makes the nitroethylene substructure a good Michael acceptor. Besides, the methylthio group acts as a leaving group and electron donor to make the C2 a good Michael donor. Also, the secondary amine group is an electron-donor. Overall, the ethylene moiety is a polarized push–pull alkene with C1 showing electrophilic character and C2 showing nucleophilic character. NMSM, with all these characteristics, is an important reactant that may cause the products more valuable as medical intermediates and in synthesizing a variety of oxygen and nitrogen-containing heterocyclic compounds.

Cyclic enediamine with a carbonyl group on α -carbon atom is known as heterocyclic ketene aminals (HAKs).⁶ These compounds are generally categorized as good nucleophiles in organic reactions. Furthermore, replacement of nitro group on α -carbon generates a new class of HKAs and will be discussed in this review.

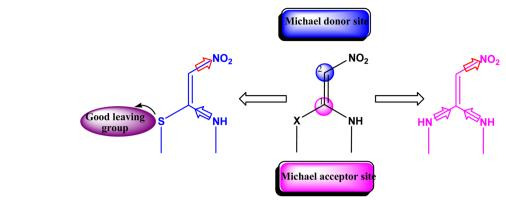
All of ketene aminals, keten thioacetals and nitroenediamines are interesting synthons and readily synthesized through the reaction have been summarized in Scheme 2. The most common method of synthesizing these compounds is the condensation of nitromethane 1 with carbon disulfide in the presence of KOH in ethanol solvent that makes compound 2. The reaction of compound 2 and dimethyl sulfate generates the nitro ketene dithioacetal-1-nitro-2,2-bis(methylthio)ethylene 3 that is a precursor in the synthesis of nitroenamine derivatives. The reaction of 3 with various amine (one equivalent or excess amounts) obtains the corresponding mono substituted 4 or keten aminals 5. Also, the elimination of two molecules of R¹SH from 1,1-bis (methylthio)-2-nitroethene 3 in reaction with diamines affords cyclic nitro-ene-1,1-diamine 6 (Scheme 2).^{7,8}

Work in the field of heterocyclic ketene aminals (HKAs) prior to 2014 was reviewed by Wang⁶ and in current review, we will investigate the relevant examples of heterocyclic ketene aminals containing nitro groups. This review summarizes the recent progress in heterocycle synthesis from 2012 to 2021. Its aim is to give an overview of the rich reactivity of nitroenediamines in multi-component reactions. This review is divided into two significant parts according to reagent and divided into subsections based on catalytic and non catalytic pathways for further clarification.

2. Nitroenediamine derivatives in heterocyclization

In this section, the reaction of cyclic and acyclic nitroenediamine have been described especially focusing on some

Endocrinology and Metabolism Research Center, Endocrinology and Metabolism Clinical Sciences Institute, Tehran University of Medical Sciences, Tehran 14176, Iran. E-mail: Momahdavi@sina.tums.ac.ir

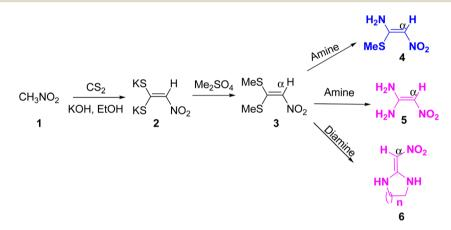


Scheme 1 Structure of nitro-1,1-enediamines and N-methyl-1-(methylthio)-2-nitroethenamine.

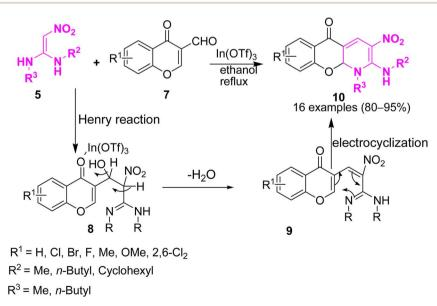
important mechanisms. Since cyclic nitroenediamine is obtained from reactions 1,1-bis(methylthio)-2-nitroethene and diamines, these reactions are also investigated in this section.

2.1. Catalysts-assisted approaches

Indium salts are considered a non-toxic valuable catalyst in organic transformations. An indium triflate-catalyzed reaction



Scheme 2 Synthesis of cyclic/acyclic nitro-1,1-enediamines and N-methyl-1-(methylthio)-2-nitroethenamine.



Scheme 3 Synthesis of azaxanthones 10 from via In(OTf)₃-catalyzed reaction.

of (*Z*)-*N*-methyl-1-(methylthio)-2-nitroethenamine **5** with 3-formylchromone **7** achieved the azaxanthone derivatives **10** in good yields (up to 88%).⁹ Mechanistically, $In(OTf)_3$ promotes the Henry reaction of 3-formylchromone **7** with *N*,*N*-dialkyl-2nitro-ethene-1,1-diamine **5** to generate intermediate **8**. In the following, the removal of water makes the intermediate **9** which undergoes 6π -electrocyclization to afford the final product **10** (Scheme 3).

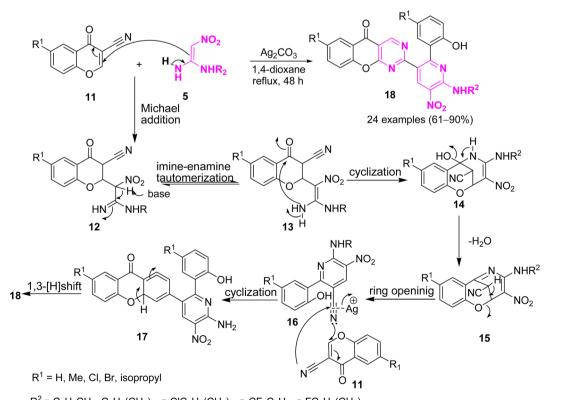
Xiao and coworkers reported the silver-catalyzed synthesis of 2-(pyridin-3-yl)-chromeno[2,3-d]pyrimidine derivatives **12** *via* electrocyclization cascade reaction of 3-cyanochromone **11** and 1,1-enediamines **5** under reflux in 1,4-dioxane for 48 hours. Importantly, one C–C bond and three C–N bonds were formed, and one bond was broken in one-pot organic transformation (Scheme 4).¹⁰

Based on proposed mechanism, the nucleophilic Michael addition of nitroenediamine 5 with 3-cyanochromone 11 forms the intermediate 12. The imine–enamine tautomerization of 12 and further intramolecular 1,2-addition involving the primary amine leads to cyclic intermediate 14. Water removal and ring opening of intermediate 15 is promoted by silver carbonate to afford intermediate 16. Finally, the electrocyclization reaction of intermediate 16 with another 3-cyanochromone molecule 11 gives intermediate 17 which undergoes a 1,3-migration of hydrogen to obtain 2-(pyridin-3-yl)-chromeno[2,3-*d*]pyrimidines 18.

A valuable and efficient reaction of isatins **19** and 1,1-enediamines **5** catalyzed by NH_2SO_3H to synthesize corresponding multisubstituted quinoline-4-carboxamides **26** was reported by Yan and co-workers (Scheme 5).¹¹ Mechanistically, the aza-ene reaction of EDAMs **5** with isatine **19** gives the intermediates **20**. Then, tautomerization followed by intramolecular cyclization makes intermediate **22**. Intermediate **22** is converted into intermediate **24** *via* two ring-opening reactions. The primary amino groups of intermediate **24** attacks the imine ion to produce the intermediate **25** which then undergoes a cyclization reaction and tautomerization to produce **26**.

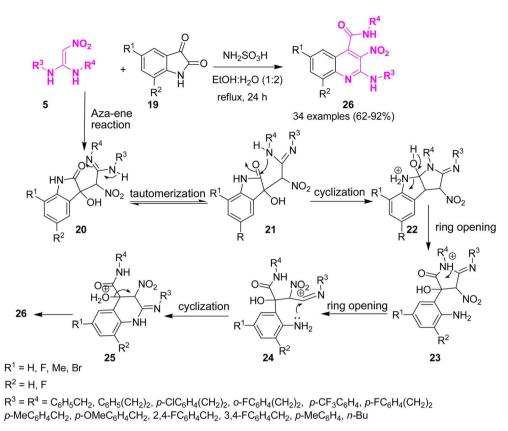
In 2021, Yan and colleagues disclosed the cascade reaction of the (*E*)-3-(2-oxo-2-phenylethylidene)indolin-2-one derivatives 27 and cyclic and acyclic EDAMs 5 and 6.¹² Applying acyclic EDAM substrates 5 in this reaction led to formation of 4-(2-oxoindolin-3-yl)-1*H*-pyrroles 28 *via* the selective nucleophilic attack of the amine on the more electron-deficient carbonyl (ArC=O) of compound 27 rather than the amide group (NHCO). The R1 group greatly affected the yields of 28, such that electron-withdrawing groups manifested higher yield of the products compared to electron-donating groups (Scheme 6).

The selective Michael addition of cyclic enediamine **6** to the unsaturated double bond of (*E*)-3-(2-oxo-2-phenylethyl-idene) indolin-2-one derivatives **27** in the presence of Cs_2CO_3 as the base at room temperature after **12** hours makes α -carboline **34** in excellent yields. To the surprise, the methodology for the same reactants in a longer time after **48** hours obtained the more stable α -carbolines **35**. Herein, tautomerization followed by intramolecular cyclization provides intermediate **31** that is

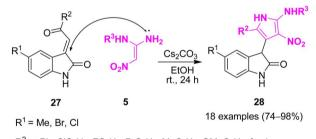


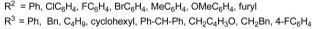
 $\begin{aligned} & \mathsf{R}^2 = \mathsf{C}_6\mathsf{H}_5\mathsf{CH}_2, \ \mathsf{C}_6\mathsf{H}_5(\mathsf{CH}_2)_2, \ \rho\text{-}\mathsf{ClC}_6\mathsf{H}_4(\mathsf{CH}_2)_2, \ p\text{-}\mathsf{CF}_3\mathsf{C}_6\mathsf{H}_4, \ \rho\text{-}\mathsf{FC}_6\mathsf{H}_4(\mathsf{CH}_2)_2 \\ & \rho\text{-}\mathsf{Me}\mathsf{C}_6\mathsf{H}_4(\mathsf{CH}_2)_2, \ \rho\text{-}\mathsf{O}\mathsf{Me}\mathsf{C}_6\mathsf{H}_4(\mathsf{CH}_2)_2, \ 2,4\text{-}\mathsf{FC}_6\mathsf{H}_4\mathsf{CH}_2, \ \rho\text{-}\mathsf{ClC}_6\mathsf{H}_4\mathsf{CH}_2, \end{aligned}$

Scheme 4 Ag₂CO₃-catalyzed reaction of 3-cyanochromone **11** and 1,1-enediamines **5**.



Scheme 5 Synthesis of multi-substituted quinoline-4-carboxamides 26





Scheme 6 Site-selective synthesis of highly functionalized pyrroles 28.

transform into **34** under oxygen and losing two water molecules (Scheme 7).

Yan *et al.* in 2019, explored the DBU-promoted tandem reaction of different Morita–Baylis–Hillman (MBH) acetates **36** with the different EDAMs **5** to access fully substituted-2-amino pyrroles **39**. The results revealed that the electron-withdrawing group (F and Cl)-substituted of the MBH acetates can achieve a higher yield than the electron-donating group (MeO) and the reaction with *N*-phenyl EDAMs and *N*-alkyl-EDAMs gives higher yields than *N*-benzyl-EDAMs (Scheme 8).¹³

The α -C of EDAMs 5 begins the nucleophilic Michael addition to MBH acetates 36 that is accompanied by the elimination of the acetate group through an $S_N 2'$ mechanism to generate

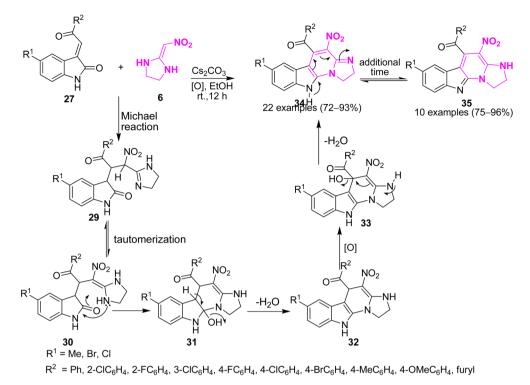
intermediate **37**. Imine–enamine tautomerization of intermediate **37** and further intramolecular aza-Michael addition promoted by DBU results in intermediate **38**. Finally, aromatization by elimination of HNO_2 yields fully substituted 2-aminopyrroles **39**.

Li *et al.* investigated the effect of 2,2,2-trifluoroethanol catalyst on the Mannich-like reaction of β -nitroenamines **6**, amines **41**, and aromatic aldehydes **40**. TFEA was added to establish the hydrogen bond with aromatic aldehydes to increase its electrophilicity (Scheme 9).¹⁴

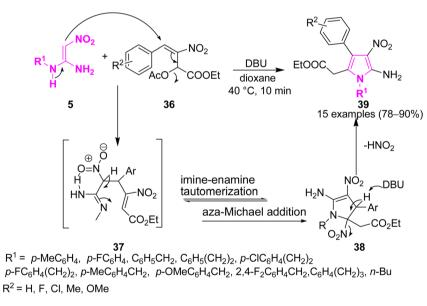
Hasaninejad *et al.* reported the preparation of pyrrolo[1,2-*a*] pyrimidine derivatives **28** *via* the reaction of bromoacetophenone **43** and 2-nitroethene-1,1-diamines **6** in the presence of K_2CO_3 (Scheme 10).¹⁵ The aza-ene reaction between bromoacetophenone **43** and 2-nitroethene-1,1-diamine **6** gives intermediate **44**, which is tautomerized and subsequent intramolecularly cyclized to produce **45**.

Shao and coworkers prepared bridged heterocycles **53** from one-pot reaction of ninhydrin **46**, malononitrile **47**, and nitro-endiamine **6** in high yields (Scheme 11).¹⁶

Knoevenagel condensation of malononitrile **47** with ninhydrin **46** forms intermediate **48** that undergoes Michael addition of the nitro ketene aminal (NKA) **6** to give intermediate **49**. The chemoselective nucleophilic attack of the NH of the resulted intermediate **50** at the carbonyl function affords intermediate **51**. Then, *O*-cyclization and tautomerization of imino group to amino group of **51** could lead to fused oxa-aza[3.3.3]propellanes **53**.



Scheme 7 Site-selective synthesis of highly functionalized 2,10-dihydro-1*H*-imidazo[1',2':1,6]pyrido[2,3-*b*]indoles 34 and pyrroles 35.



Scheme 8 DBU-promoted tandem reaction of (MBH) acetates 36 with the EDAMs 5.

The elimination of two molecules of \mathbb{R}^1 SH from 1,1-bis (methylthio)-2-nitroethene 3 in presence of diamine 32 affords cyclic nitro ene-1,1-diamine 6.⁸ Alizadeh's group developed an efficient route to synthesis of 1,4-dihydropyridine-fused-1,3-diazaheterocycle derivatives 58 by refluxing a mixture of 1,1-bis(methylthio)-2-nitroethylene 3, 1,*n*-diamine 32, arylaldehyde 54, and malononitrile 47 in ethanol and 10 mol% of piperidine as a basic catalyst (Scheme 12).¹⁷

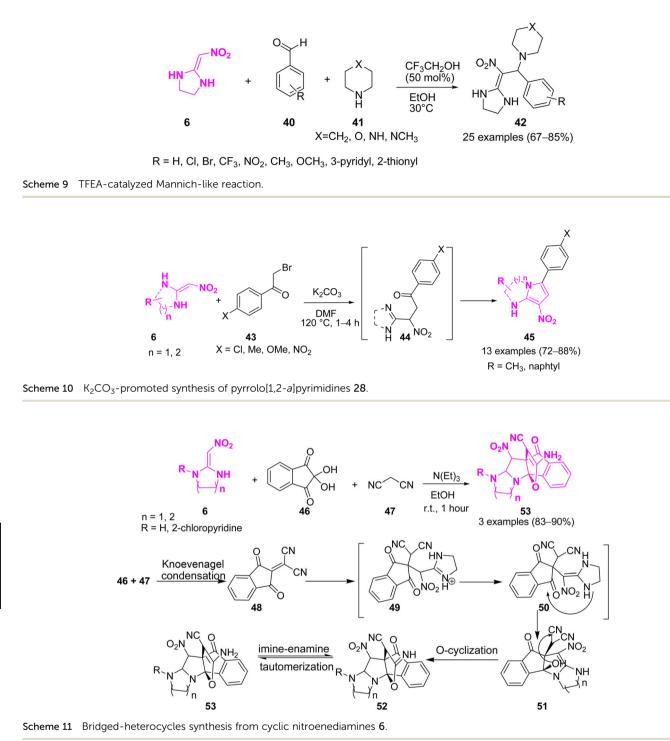
Rezvanian reported I₂-promoted reaction of aldehyde **61**, pyruvic acid **60**, aliphatic diamines **59**, and 1,1-bis(methylthio)-2-nitroethylene **3** in synthesis of 1,2,3,7-tetrahydroimidazo[1,2a]pyridine-5-carboxylic acids **65** (Scheme 13).¹⁸

Deep eutectic solvents (DES) consist of halide salt of a quaternary ammonium or phosphonium cation with a hydrogen bond donor (HBD), for example, urea, carboxylic acids, or ethylene glycol. DESs could be used as drug solubilization vehicles for drug delivery research. DES also possess

This article is licensed under a Creative Commons Attribution-NonCommercial 3.0 Unported Licence.

Open Access Article. Published on 26 ottobre 2022. Downloaded on 13/06/2025 16:37:42.

BY-NC

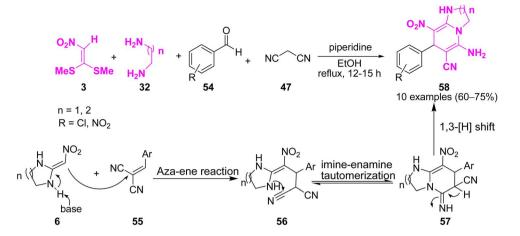


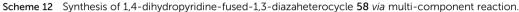
several key characteristics as liquids to support a wide variety of substrates and enzymes.¹⁹ Shaabani and co-workers used the DES by mixing choline chloride (ChCl) and urea to activate the carbonyl and cyano groups in a domino four-component reaction to get fully-substituted naphthyridines **69** (Scheme 14).²⁰

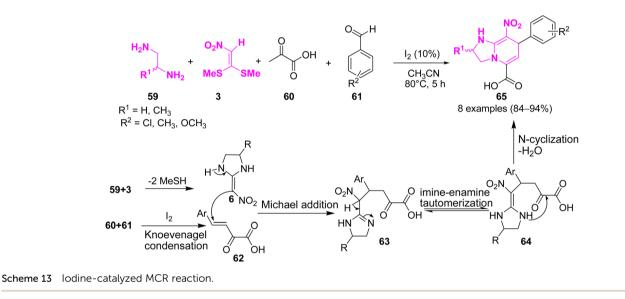
2.2. Catalyst-free approaches

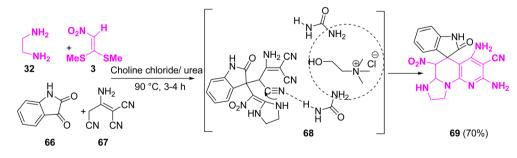
A novel approach was developed for the synthesis of 2-amino-4coumarinyl-5-arylpyrroles **73** through a metal-free cascade reaction of arylglyoxal monohydrates **71**, **1**,**1**-enediamines (EDAMs) **70** and 4-hydroxy-2*H*-chromen-2-ones **72** (Scheme 15).²¹

A cascade reaction of 1,1-enediamines 5 with benzylidene-1*H*-indene-1,3(2*H*)-diones 74 in ethanol without any catalysts obtained the products 79. In this reaction, EDAM 5 attacks the C=C bond of benzylidene to promote the Michael addition reaction. The imine–enamine tautomerization of intermediate 75 makes 76. Then, the intermediate 77 is obtained through the enol–keto tautomerization of intermediate 76. The







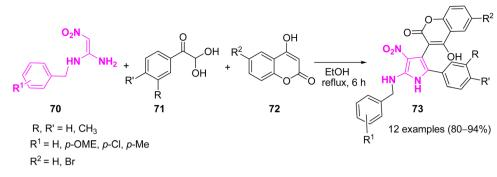


Scheme 14 Synthesis of fully-substituted naphthyridine 69 through domino four-component reaction in deep eutectic solvent.

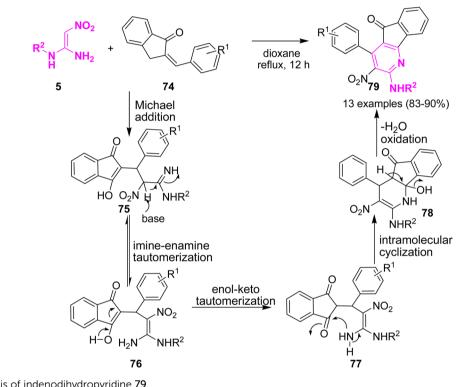
intramolecular cyclization of the intermediates 77 where the amino group attacks the carbonyl provides intermediate 78. Finally, water removal and oxidation of intermediate 78 affords target 79 (Scheme 16).²²

The aza-ene reaction of HKAs **6** and dioxopyrrolidines **80** without any catalysts in ethanol constructed imidazo[1,2-*a*]pyrrolo[3,4-*e*]pyridines **83** with good to excellent yield (Scheme 17).²³

Wang *et al.* devised the synthesis of perfluoroalkylsubstituted 2-oxopyridine-fused 1, 3-diazaheterocycles **88** *via* one-pot reaction of diamines **32**, ketene dithioacetals **3**, and 2perfluoroalkynoates **84**. Mechanistically, *in situ* cyclic ene-1,1diamine **6** participates in aza-ene reaction with 2-perfluoroalkynoate **84** to give **85**. An intramolecular imine-







Scheme 16 Synthesis of indenodihydropyridine 79.

enamine tautomerization followed by cyclization makes desired products **88** (Scheme 18).²⁴

Bayat *et al.* synthesized benzo[g]imidazo[1,2-*a*]quinolinedione derivatives **95** from the multi-component reaction of ethylenediamine **32**, 1,1-bis(methylthio)-2-nitroethene **3**, 2hydroxy-1,4-naphthoquinone **90** and aromatic aldehydes **89** (Scheme 19).²⁵ The proposed mechanism reveals that ketene aminal **6** from ethylenediamine **32** and 1,1-bis (methylthio)-2nitroethene **3** attacks Knoevenagel adduct of the aldehyde **89** and 2-hydroxy-1,4-naphthoquinone **90** to afford intermediate **92**. The intermediate **92** under imine–enamine tautomerization and nucleophilic addition of the secondary amino group to the more reactive carbonyl group gives product **94**.

In 2017, Bayat's group applied cyanoacetohydrazide **96** instead of naphthoquinone **90** in similar pathway to produce imidazo[1,2-a]pyridine-6-carbohydrazide derivatives **98** at a short time (Scheme 20).²⁶

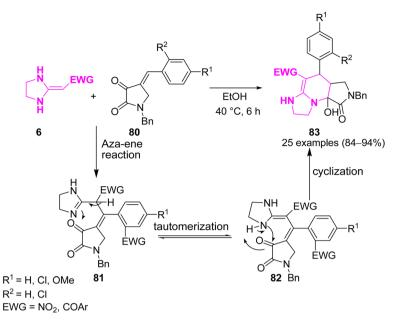
They also used this strategy in stereoselective synthesis of indenone-fused heterocycles **101** (Scheme 21).²⁷

In 2021, Ziyaei *et al.* utilized thioazlactones **102** and ketene aminals for the synthesis of bicyclic pyridone containing the dithiocarbamate group through domino amidation/ intramolecular 1,4-addition-type/Friedel–Crafts alkylation reactions (Scheme 22).²⁸

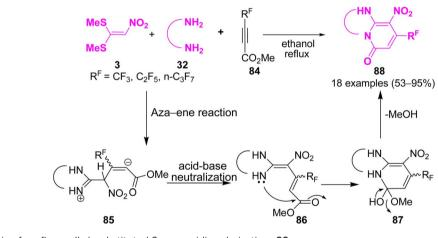
3. (Methylthio)-2-nitroethenamine derivatives (NMSM) in heterocyclization

3.1. Catalysts-assisted approaches

An indium triflate-catalyzed reaction of (Z)-*N*-methyl-1-(methylthio)-2-nitroethenamine **4** with 3-formylchromone **104** achieved the 2-pyridone analogues **109** in good yields (up to



Scheme 17 Catalyst-free synthesis of imidazo[1,2-*a*]pyrrolo[3,4-*e*]pyridines 84.



Scheme 18 Synthesis of perfluoroalkyl-substituted 2-oxopyridine derivatives 88.

88%). As mentioned earlier, $In(OTf)_3$ promotes the Henry reaction of 3-formylchromone **104** with (*E*)-*N*-methyl-1-(methylthio)-2-nitroethenamine **4** (NMSM) to give intermediate **105**. Water removal makes intermediate **106** that undertakes *N*-cyclization, followed by chromone ring opening to provide **108**. At sequence, the elimination of MeSH and In(OTf)₃ affords the target **109** (Scheme 23).⁹

Perumal *et al.* developed a novel procedure in spiroxindoles **115** *via* domino Knoevenagel condensation/Michael addition/ intramolecular *O*-cyclization reaction of isatins **110**, pyrazoles **111**, and (*E*)-*N*-methyl-1-(methylthio)-2-nitroethenamine **4** in the presence of InCl₃ as catalyst (Scheme 24).²⁹

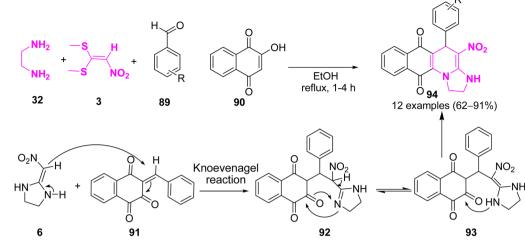
Rong and co-workers established copper-catalyzed construction of various isoxazolines **122** through the **1**,3-dipolar cycloaddition reaction of styrene derivatives **116** and 4*H*-1,2-oxazete **118** *in situ* resulting from *N*-alkyl(aryl)-1-

(methylthio)-2-nitroethenamine $4.^{30}$ The tautomerization and combination of substrate 4 with CuCl invited by the amino group generates intermediate **117** that smoothly transforms into intermediate **118**. Elimination of methanethion from intermediate **118** makes intermediate 4H-1,2-oxazete **119** which yields 1,3-dipolar cycloaddition reaction with olefin **116** to obtain target **122** (Scheme 25).

Perumal *et al.* applied 4-hydroxy-1-methylquinolin-2(1H)-one **123** in Knoevenagel condensation domino reaction of aldehydes and *N*,*S*-methylacetal in catalytic amount of ZnCl₂ (Scheme 26).³¹

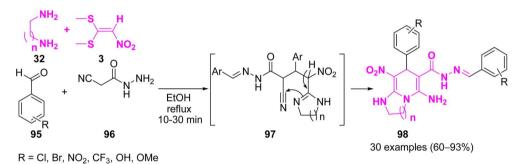
 $\rm ZnCl_2$ catalyst was also used in the synthesis of novel 2-methyl-6-(methylamino)-5-nitro-4-(4-aryl)-4H-pyran-3-

carboxylate derivatives 132. This domino, one-pot reaction was performed for β -ketoesters 131, aromatic aldehydes 130, and

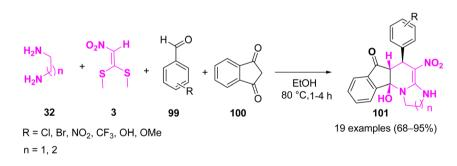


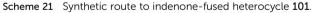
R = CI, Br, NO₂, CF₃, OH, OMe

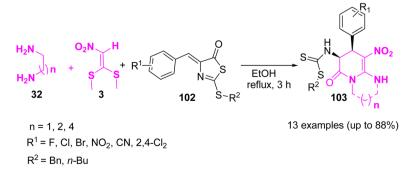
Scheme 19 One-pot synthesis of benzo[g]imidazo[1,2-a]quinolinedione derivatives 94.



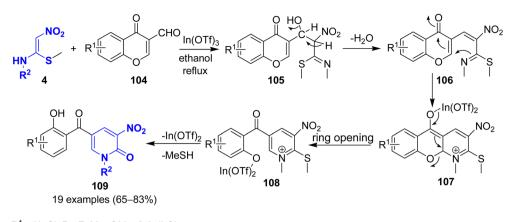








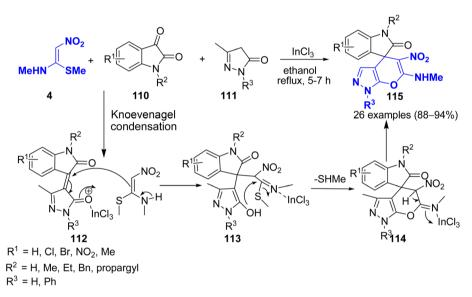
Scheme 22 Synthesis of bicyclic pyridones 103.



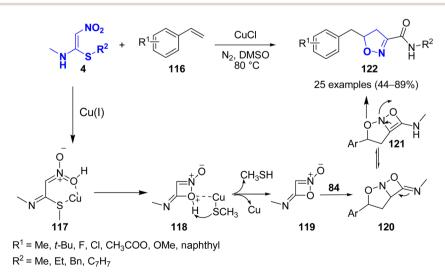
R¹ = H, Cl, Br, F, Me, OMe, 2,6-di-Cl

R² = Me, *n*-Propyl, *n*-Butyl, Benzyl, Cyclohexyl

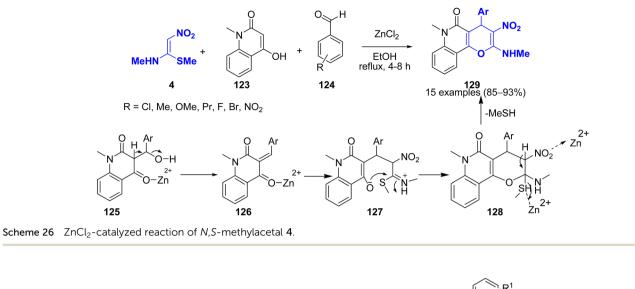
Scheme 23 In(OTf)₂-catalyzed Henry reaction of 4 and 3-formylchromone 104.

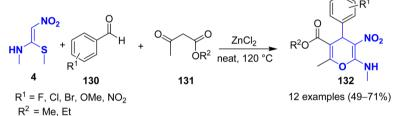


Scheme 24 Synthesis of spiroxindoles 115 through InCl₃-catalyzed reaction of N-methyl-1-(methylthio)-2-nitroethenamine.

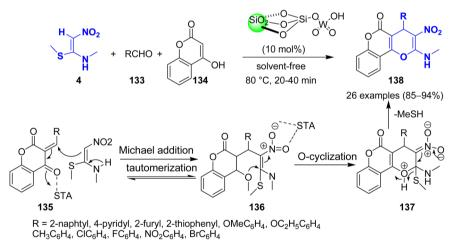


Scheme 25 CuCl-catalyzed reaction of styrene 116 and N-methyl-1-(methylthio)-2-nitroethenamine 4.









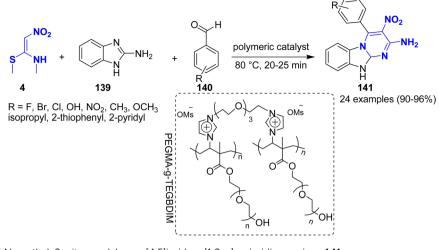
Scheme 28 Solvent-free synthesis of pyrano[3,2-c]chromen-5-ones 138

(*E*)-*N*-methyl-1-(methylthio)-2-nitroethenamine (NMSM) 4 under the neat condition (Scheme 27).³²

Jeong *et al.* applied silica-supported tungstic acid (STA) as a catalyst in multi-component reaction to obtain pyrano[3,2-*c*] chromen-5-ones **136** in green condition through Knoevenagel condensation, Michael addition, imine–enamine tautomerism, intramolecular *O*-cyclization, and elimination of MeSH (Scheme 28).³³

Kim's research group reported the synthesis of heterogeneous polymeric catalyst based on ion liquids. Polyethylene glycol methacrylate-grafted tetra-ethylene glycol-bridged dicationic imidazolium (POEGMA-g-TEGBDIM), with its terminal hydroxyl groups, not only generates hosting sites for the reactants but also activates the starting materials to promote a three-component reaction of 1*H*-benzo[*d*]imidazole-2-amine **139**, aryl aldehydes **140**, and (*E*)-*N*-methyl-1-(methylthio)-2nitroethenamine **4** to afford corresponding aryl-benzo[4,5]imidazo[1,2-*a*]pyrimidine amines **141** (Scheme 29).³⁴

The Pot, Atom, and Step Economy (PASE) approach leads to simplicity, high yields and low waste formation in MCR



Scheme 29 Synthesis of N-methyl-2-nitro-aryl-benzo[4,5]imidazo[1,2-a]pyrimidine amines 141.

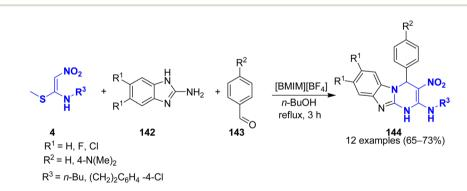
chemistry and in the synthesis of heterocycles.³⁵ This approach was adopted for the synthesis of benz[4,5]imidazo[1,2-*a*]purine derivatives **144** *via* consecutive reduction/auto-aromatization/ heterocyclization of 2-aminobenzimidazoles **142**, aromatic aldehydes **143**, and *N*-alkyl-1-(methylthio)-2-nitroethylene-1-amines **4** refluxing in *n*-BuOH for three hours in the presence of 10 mol% [BMIM][BF₄] (Scheme 30).³⁶

In 2012, chromen-5-ones **149** and pyrano[3,2-*c*]chromen-5-ones **147** were synthesized through tandem reaction of NMSM **4**, aromatic aldehydes **145**, and 4-hydroxycoumarin **148** or

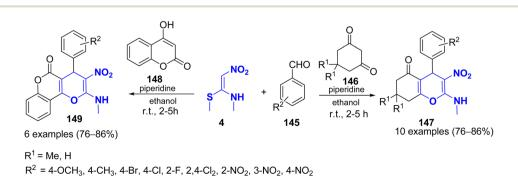
dimedone **146** in the presence of catalytic amount of piperidine in ethanol (Scheme 31).³⁷

In 2018, Khan and colleagues reported the similar reaction of cyclic-1,3-diketones, aromatic aldehydes, and NMSM in catalyst-free neat condition at 110 °C to generate 4H-chromen-5-one derivatives.³⁸

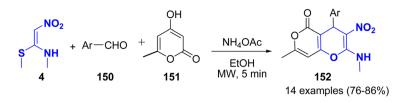
Microwave irradiation facilitated the reaction of aromatic aldehyde **150**, 4-hydroxy-6-methyl-2-pyrone **151** and *N*-methyl-1-(methylthio)-2-nitroethenamine **4** to produce pyrano[4,3-*b*] pyran-5-one derivatives **152**. Ammonium acetate catalyzed the



Scheme 30 [BMIM][BF₄]-assisted synthesis of 3-nitro-imidazo[1,2-a]pyrimidin-2-amine derivatives 144.

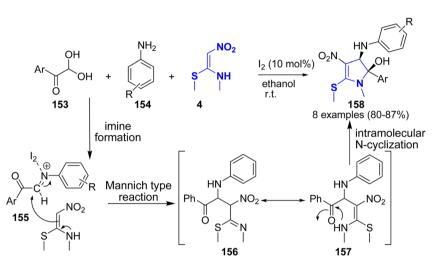


Scheme 31 Synthesis of chromen-5-ones 149 and pyrano[3,2-c]chromen-5-ones 147 in presence of piperidine catalyst.



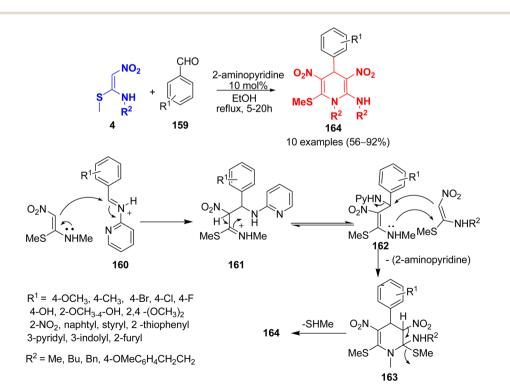
 $\begin{array}{l} \mathsf{Ar}=2\text{-}\mathsf{OCH}_3\mathsf{C}_6\mathsf{H}_4,\,4\text{-}\mathsf{OCH}_3\mathsf{C}_6\mathsf{H}_4,\,4\text{-}\mathsf{CH}_3\mathsf{C}_6\mathsf{H}_4,\,4\text{-}\mathsf{Br},\,4\text{-}\mathsf{ClC}_6\mathsf{H}_4,\,2\text{-}\mathsf{FC}_6\mathsf{H}_4,\,3\text{-}\mathsf{FC}_6\mathsf{H}_4,\\ 4\text{-}\mathsf{FC}_6\mathsf{H}_4,\,2\text{-}\mathsf{Cl}_2\mathsf{C}_6\mathsf{H}_3,\,2\text{-}\mathsf{4}\text{-}\mathsf{F}_2\mathsf{C}_6\mathsf{H}_3,\,1\text{-}\mathsf{C}_{10}\mathsf{H}_7,\,4\text{-}(\mathsf{CH}_3)_2\mathsf{NC}_6\mathsf{H}_4,\,2\text{-}\mathsf{thiophenyl},\,2\text{-}\mathsf{turyl}\end{array}$

Scheme 32 Preparation of pyranopyran derivatives 117 under MW irradiation.

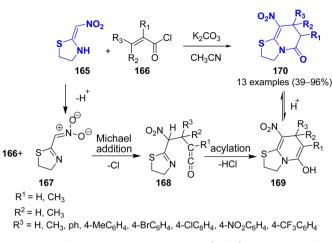


R = F, CI, Me, Et, OMe, isopropyl

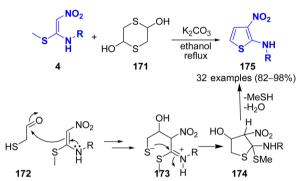
Scheme 33 Iodine-catalyzed reaction of N-methyl-1-(methylthio)-2-nitroethenamine, aromatic amines, and phenylglyoxal.



Scheme 34 Aminopyridine-catalyzed synthesis of highly functionalized dihydropyridines 164.



Scheme 35 Synthesis of tetrahydrothiazolo[3,2-a]pyridinones 170.



 $\label{eq:R} \begin{array}{l} \mathsf{R} = \mathsf{Me}, \ \mathsf{Pr}, \ \mathsf{Bu}, \ \mathsf{i}\text{-}\mathsf{Pr}, \ \mathsf{cyclohexyl}, \ \mathsf{cyclohexyl}, \ \mathsf{cyclohexyl}, \ \mathsf{Bn}, \ \mathsf{FC}_6\mathsf{H}_4, \ \mathsf{ClC}_6\mathsf{H}_4, \ \mathsf{IC}_6\mathsf{H}_4, \ \mathsf{IC}_6\mathsf{H}_4, \ \mathsf{ClC}_6\mathsf{H}_4, \ \mathsf{IC}_6\mathsf{H}_4, \ \mathsf{ClC}_6\mathsf{H}_4, \ \mathsf{IC}_6\mathsf{H}_4, \ \mathsf{ClC}_6\mathsf{H}_4, \ \mathsf{IC}_6\mathsf{H}_4, \ \mathsf{IC}_6$

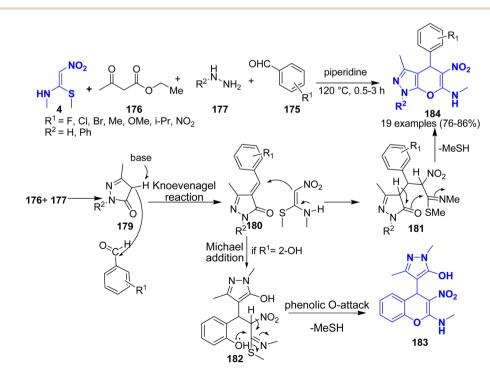
Scheme 36 Synthesis of thiophen derivatives 175 from *N*,*S*-alkyl amino acetals 4 and 1,4-dithiane-2,5-diol 171.

reaction in ethanol and the microwave power higher than 200 watts decomposed the substrates (Scheme 32).³⁹

N-Methyl-1-(methylthio)-2-nitroethenamine **4**, aromatic amines **154**, and phenylglyoxal monohydrate **153** reacted in the presence of 10 mol% of iodine as catalyst. Both electron donating and weak withdrawing groups on aromatic amines except for nitro group gave desired products **120** in excellent yields (Scheme 33).⁴⁰ At first, the reaction between aromatic amines **154** and phenylglyoxal monohydrate **153** leads to the imine **155** that is activated in presence of molecular iodine. Mannich type reaction between iodine activated imine **155** and NMSM **4** generates intermediate **156** which undergoes intramolecular cyclization to afford **158**.

Prakash Rao and Parthiban developed an easy route to highly functionalized hexa-substituted 1,4-dihydropyridines.41 They used one equivalent of aldehydes 159, two equivalents of NMSM 4, and 10 mol% of 2-aminopyridine as catalyst refluxing in ethanol (Scheme 34). Mechanistically, at the first step, benzaldehyde 159 reacts with aminopyridine to make the iminium ion 160. The reaction of the iminium ion 160 with one equivalent of NMSM generates intermediate 161, which quickly rearranges to the more stable intermediate 162. One more unit of NMSM reacts with intermediate 162 to generate intermediate 163 and 2-aminopyridine. Finally, an intramolecular elimination of methanethiol from 163 gives dihydropyridines 164. A similar designed to synthesize N-methyl-1,4approach was dihydropyridine derivatives in good yields under microwave irradiation without any solvents within 10 minutes.42

Aza-Michael annulation of 2-nitromethylene thiazolidine 165 with suitable Michael acceptors 166 using K_2CO_3 as the base afforded tetrahydrothiazolo[3,2-*a*]pyridinones 170 in good



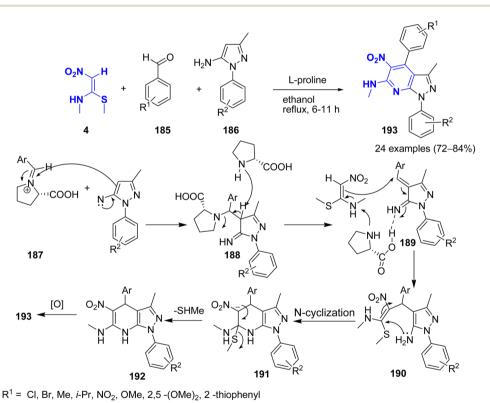
Scheme 37 Synthesis of pyranopyrazoles via multi-component reaction.

yields (Scheme 35).⁴³ Based on proposed mechanism, in the presence of K_2CO_3 , 2-nitromethylene thiazolidine **165** forms nitronic acid salt intermediate **167** by tautomerization. Next, Michael addition of **166** with the nitronic acid **167** gives imino-ketene intermediate **168**. Then an acylation of imine nitrogen followed by HCl removal results in ring closure and affords thiazolopyridinones **170**.

In 2015, Perumal *et al.* recorded the synthesis of 3-nitro-*N*-aryl/alkylthiophen-2-amines through the reactions of α -nitroketene *N*,*S*-alkyl amino acetals 4 and 1,4-dithiane-2,5-diol 171. Mechanistically, 1,4-dithiane-2,5-diol 171 is decomposed in the presence of K₂CO₃ to generate 2-mercaptoacetaldehyde 172. The nucleophilic addition of compounds 4 to the carbonyl of intermediate 172 followed by the addition of the thiolate anion makes the iminium intermediate 173. Addition of thiolate anion to the iminium functionality generates 174. Subsequent, elimination of methylmercaptan and water from 174 produces the thiophene derivatives 175 (Scheme 36).⁴⁴

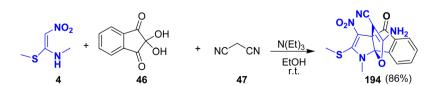
In 2013, Paramasivan et al. applied a catalytic amount of piperidine in the domino four-component reaction of ethyl acetoacetate 176, hydrazine hydrate 177, substituted aldehydes 178 with the NMSN 4 under solvent-free conditions at 120 °C to achieve pyranopyrazoles derivatives 184 or chromenopyrazoles 183.45 They proposed two different mechanisms for targets. The condensation of ethyl acetoacetate 176 with hydrazine hydrate 177 gives pyrazolone 179 that undergoes Knoevenagel reaction with aldehydes to give Michael acceptor 180. The adduct 180 immediately undergoes Michael-type addition with nitroketene-N,S-acetal (NMSM) 4 to generate the open chain intermediate 181 or 182. If the aldehyde is salicylaldehyde, the oxygen attack of phenol occurs to get 182. Otherwise, the oxygen of pyrazolone attacks imine to generate new intermediate. Finally, the elimination of MeSH from consistent intermediates leads to chromenopyrazoles 183 or pyranopyrazoles 184 (Scheme 37).

An equimolar mixture of dimethyl acetylenedicarboxylate (DMAD), hydrazine, aromatic aldehyde, and (E)-N-methyl-1-(methylthio)-2-nitroethenamine in the presence of N,N-



R² = H, Cl, Br, F, OMe

Scheme 38 Synthesis of *N*,3-dimethyl-5-nitro-1-aryl-1*H*-pyrazolo[3,4-*b*]pyridin-6-amines 193.

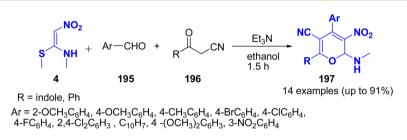


Scheme 39 Synthetic route to bridged-heterocycle-containing neonicotinoids 194.

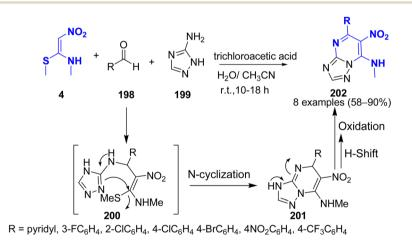
diisopropylethylamine(DIPEA) refluxing in ethanol generated the 1,4-dihydropyrano[2,3-c]pyrazol-6-amines *via* domino cyclization Knoevenagel condensation/Michael addition/tautomerism/ intramolecular *O*-cyclization/elimination sequences.⁴⁶

3-Methyl-1-phenyl-1*H*-pyrazol-5-amine **187** in the presence of green catalyst, L-proline, enabled to react with *N*-methyl-1-(methylthio)-2-nitroetheneamine **4**, and different aldehydes **186** to produce *N*,3-dimethyl-5-nitro-1-aryl-1*H*-pyrazolo[3,4-*b*] pyridin-6-amines **193** in good yields (Scheme 38).⁴⁷ The reaction of aromatic aldehyde **185** with L-proline generates the iminium species **187**. Then, the reaction between 3-methyl-1aryl-1*H*-pyrazol-5-amine **186** and the iminium species **187** provides pyrazoloheterodiene **189** *via* intermediate **188**. Subsequently, the Michael addition of the nitroketene *N*,*S*-acetal **4** to **189** produces the intermediate **190**, which under intramolecular annulation affords the tetrahydropyrazolopyridine intermediate **191**. Elimination of methanethiol from **191** results in the formation of dihydropyrazolopyridine, **192**, which undergoes air oxidation to obtain pyrazolopyridine **193**.

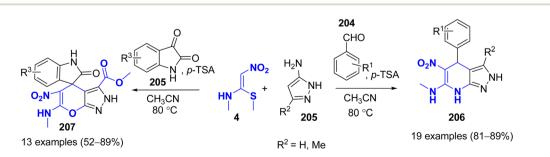
Shao and coworkers prepared bridged heterocycle **195** from one-pot reaction of ninhydrin **46**, malononitrile **47**, and 1-(methylthio)nitroenamine **4** under mild condition (Scheme **39**).¹⁶ The mechanism reaction has been mentioned earlier in Scheme **11**.



Scheme 40 Synthesis of penta-substituted 4H-pyrans 197.



Scheme 41 Brønsted-Lowry acid-promoted reaction of NMSN 4, aldehydes 198, and 3-amino-1,2,4-triazole 199.



 R^1 = F, Cl, 2,4-Cl₂, Br, 2-Br- 5-OMe, CH₃, CH(CH₃)₂, OCH₃, 2,5 -(OCH₃)₂, 3,4,5 -(OCH₃)₃, 2-thienyl, propionaldehyde, butyraldehyde, valeraldehyde

R³ = F, Cl, Br, I, CH₃, 5,7 -(CH₃)₂, OCH₃, NO₂, CF₃

Scheme 42 Synthesis of pyrazolo[3,4-b]pyridine 206 and pyrano[2,3-c]pyrazole 207 from N-methyl-1-(methylthio)-2-nitroethen-1-amine 4.

The mixture of benzoylacetonitrile 196, aromatic aldehyde 195 and (E)-N-methyl-1-(methylthio)-2-nitroethenamine 4 was refluxed in EtOH in the presence of triethylamine to obtain penta-substituted 4H-pyrans 197 in excellent yield (Scheme 40).48

The reaction of N-methyl-1-(methylthio)-2-nitroetheneamine 4, different aldehydes (benzaldehydes/heterocyclic aldehydes) 198 and 3-amino-1,2,4-triazole 199 under a mild condition in the presence of trichloroacetic acid (TCAA) as a Brønsted-Lowry acidic promoter generated N-alkyl-6-nitro-3,5-dihydro-[1,2,4] triazolo[1,5-a]pyrimidin-7-amine 202. The reaction followed via domino Mannich-type reaction, N-cyclization, and oxidation. Anti-tumor activity of the synthetic library was also evaluated (Scheme 41).49

In 2020, Rong et al. suggested a method for the synthesis of pyrazolo[3,4-b]pyridine 206 and pyrano[2,3-c]pyrazole 207 through multi-component condensation of benzaldehyde derivatives 204, isatins 205, N-methyl-1-(methylthio)-2nitroethen-1-amine 4, 3-aminopyrazole 203, and p-toluenesulfonic acid as the catalyst (Scheme 42).50

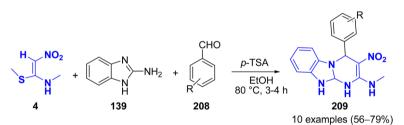
Jeong et al. designed three-component reaction of 2-aminobenzimidazole 139, aldehydes 208, and (E)-N-methyl-1-(methylthio)-2-nitroethenamine 4, in the presence of catalytic amount of p-toluenesulfonic acid (p-TSA) for the synthesis of Nmethyl-3-nitro-aryl-benzo[4,5]imidazo[1,2-a]pyrimidin-2-amine derivatives 209 (Scheme 43).51

Recently, Li et al. synthesized chromeno[2,3-b]pyridine derivatives 211 through the annulation of 2-amino-3formylchromones 210 and various 1-(methylthio)-2nitroenamines 4 in the presence of CF₃SO₃H an acidic catalyst (Scheme 44).52

3.2. Catalyst-free approaches

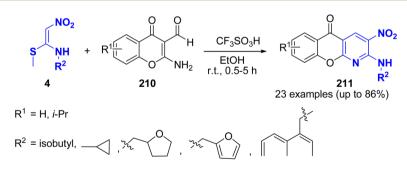
The multi-component coupling reaction of 2-hydroxy-1,4naphthoquinone 212, aromatic aldehydes 213 and (E)-Nmethyl-1-(methylthio)-2-nitroethenamine 4 led to 2-(methylamino)-3-nitro-4-aryl-4H-benzo[g]chromene-5,10-diones 214 in excellent yields (Scheme 45).46

The synthesis of dihydroxyoxoindeno[1,2-b]pyrrole derivatives 217 carried out by the simple reaction of ninhydrin 215, N-

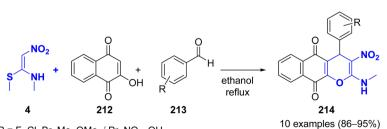


R = OMe, OC₂H₅, CH₃, CI, 4-F, NO₂, Br, thiophen -2-yl, furan-2-yl, pyridine-4-yl

Scheme 43 Synthesis of N-methyl-3-nitro-aryl-benzo[4,5]imidazo[1,2-a]pyrimidin-2-amine derivatives 209.

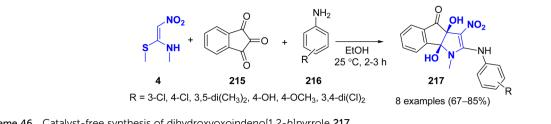




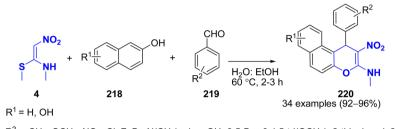


R = F, CI, Br, Me, OMe, *i*-Pr, NO₂, OH

Scheme 45 Catalyst-free synthesis of 3-nitro-benzo[g]chromene-5,10-diones 214.

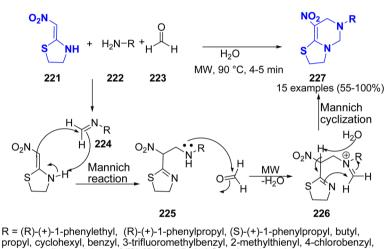


Scheme 46 Catalyst-free synthesis of dihydroxyoxoindeno[1,2-b]pyrrole 217



R² = CH₃, OCH₃, NO₂, Cl, F, Br, N(CH₃)₂, *i*-pr, OH -3,5-Br₂, 3,4,5-tri(OCH₃), 2-thiophenyl, 2-pyridyl

Scheme 47 Catalyst-free synthesis of N-methyl-2-nitro-aryl-1H-benzo[f]chromen-3-amine 220



isopropyl, diphenyl, benzo[d][1,3]dioxol-5-yl, 4-florophenyl, p-tolyl

methyl-1-(methylthio)-2-nitroethenamine 4, and various aromatic amines 216 in ethanol without any catalyst at room temperature (Scheme 46).53 The spatial relationship between two hydroxy groups was confirmed through NOE studies that revealed the desired 3,8-cis configuration of the substituents on the pyrrole ring.

A catalyst-free three-component reaction using naphthalene-2-ol 218, aromatic aldehydes 219 and (E)-N-methyl-1-(methylthio)-2-nitroethenamine 4 in water-ethanol medium was reported by Jeong and co-workers, leading to a highly functionalized N-methyl-2-nitro-aryl-1H-benzo[f]chromen-3amine derivatives 220 in excellent yields (Scheme 47).54

Novel tetrahydro-2H-thiazolo[3,2-c]pyrimidines 227 developed via microwave-mediated Mannich cyclization. The reaction of 2-(nitromethylene)thiazolidine 221, formaldehyde 223,

and various aliphatic or aromatic amines 222 in water using microwave irradiation and conventional heating was investigated. Higher yields and shorter reaction time obtained using microwave (Scheme 48).55

Conclusion 4.

Nitro-1,1-enediamines (EDAMs) and N-methyl-1-(methylthio)-2nitroethenamine (NMSM) have been applied as versatile synthetic building blocks to synthesize all sorts of heterocycles or fused heterocycles. Relevant contributions of the last ten years with respect the catalysts and catalyst-free approaches have been reviewed. Among these contributions, novel polymeric catalysts and green multi-component reactions for constructing all kinds of biologically active heterocycles have

Scheme 48 MW irradiation-assisted synthesis of tetrahydro-2H-thiazolo[3,2-c]pyrimidines 227

become of interest to more and more chemists. We believe that this review will stimulate further discussion and research on the synthesis of fused heterocycles.

Conflicts of interest

There are no conflicts to declare.

List of abbreviations

DBU	1,8-Diazabicyclo[5.4.0]undec-7-ene
DES	Deep eutectic solvents
DIPEA	N,N-Diisopropylethylamine
DMAD	Dimethyl acetylenedicarboxylate
EDA	Nitro-1,1-enediamines
HBD	Hydrogen bond donor
HAKs	Heterocyclic ketene aminals
MBH	Morita–Baylis–Hillman
NMSN	1,1-Bis(methylthio)-2-nitroethene
PTSA	<i>p</i> -Toluenesulfonic acid
POEGMA-g-	Polyethylene glycol methacrylate-grafted
TEGBDIM	dicationic imidazolium
STA	Silica-supported tungstic acid
TCAA	Trichloroacetic acid
TFEA	2,2,2-Trifluoroethanol

References

- 1 C. Huang, S.-J. Yan, X.-H. Zeng, X.-Y. Dai, Y. Zhang, C. Qing and J. Lin, Eur. J. Med. Chem., 2011, 46, 1172-1180.
- 2 S.-J. Yan, Y.-J. Liu, Y.-L. Chen, L. Liu and J. Lin, Bioorg. Med. Chem. Lett., 2010, 20, 5225-5228.
- 3 F.-C. Yu, X.-R. Lin, Z.-C. Liu, J.-H. Zhang, F.-F. Liu, W. Wu, Y.-L. Ma, W.-W. Qu, S.-J. Yan and J. Lin, ACS Omega, 2017, 2, 873-889.
- 4 H. Kondo, M. Taguchi, Y. Inoue, F. Sakamoto and G. Tsukamoto, J. Med. Chem., 1990, 33, 2012-2015.
- 5 S. N. Suryawanshi, S. Pandey, B. A. Bhatt and S. Gupta, Eur. J. Med. Chem., 2007, 42, 511-516.
- 6 K. M. Wang, S. J. Yan and J. Lin, Eur. J. Org. Chem., 2014, 2014, 1129-1145.
- 7 Y. Tominaga and Y. Matsuda, J. Heterocycl. Chem., 1985, 22, 937-949.
- 8 R. Gompper and H. Schaefer, Chem. Ber., 1967, 100, 591-604.
- 9 N. Poomathi, P. T. Perumal and S. Ramakrishna, Green Chem., 2017, 19, 2524-2529.
- 10 Q. Xiao, J. Liu, J. H. Nie, L. Bin Kong, J. Lin and S. J. Yan, Org. Chem. Front., 2020, 7, 2035-2039.
- 11 B. Q. Wang, C. H. Zhang, X. X. Tian, J. Lin and S. J. Yan, Org. Lett., 2018, 20, 660-663.
- 12 C. H. Zhang, R. Huang, Z. W. Zhang, J. Lin and S. J. Yan, J. Org. Chem., 2021, 86, 5744-5756.
- 13 J. Liu, Q. Li, Z.-M. Cao, Y. Jin, J. Lin and S.-J. Yan, J. Org. Chem., 2019, 84, 1797-1807.

- 14 L. Han, Y. Feng, M. Luo, Z. Yuan, X. Shao, X. Xu and Z. Li, Tetrahedron Lett., 2016, 57, 2727-2731.
- 15 S. Mojikhalifeh and A. Hasaninejad, Tetrahedron Lett., 2017, 58, 2574-2577.
- 16 N. Chen, S. Xia, M. Zou and X. Shao, Res. Chem. Intermed., 2015, 41, 5293-5300.
- 17 A. Alizadeh, T. Firuzyar and A. Mikaeili, J. Heterocycl. Chem., 2013, 50, 676-679.
- 18 A. Rezvanian, Tetrahedron, 2015, 71, 4752-4756.
- 19 B. B. Hansen, S. Spittle, B. Chen, D. Poe, Y. Zhang, J. M. Klein, A. Horton, L. Adhikari, T. Zelovich, B. W. Doherty, B. Gurkan, E. J. Maginn, A. Ragauskas, M. Dadmun, T. A. Zawodzinski, G. A. Baker, M. E. Tuckerman, R. F. Savinell and J. R. Sangoro, Chem. Rev., 2021, 121, 1232-1285.
- 20 A. Shaabani, S. E. Hooshmand and A. T. Tabatabaei, Tetrahedron Lett., 2016, 57, 351-353.
- 21 Q. Zi, C. Yang, K. Li, Q. Luo, J. Lin and S. Yan, J. Org. Chem., 2020, 85, 327-338.
- 22 Q. Luo, R. Huang, Q. Xiao, L. Kong, J. Lin and S. Yan, ACS Omega, 2019, 4, 6637-6646.
- 23 X. Chen, L. Zhu, L. Fang, S. Yan and J. Lin, RSC Adv., 2014, 4, 9926.
- 24 Z. Wang, T. Sun, J. Chen, H. Deng, M. Shao, H. Zhang and W. Cao, Tetrahedron, 2013, 69, 4270-4275.
- 25 M. Bayat, F. Hosseini and B. Notash, Tetrahedron Lett., 2016, 57, 5439-5441.
- 26 M. Bayat and F. S. Hosseini, Tetrahedron Lett., 2017, 58, 1616-1621.
- 27 M. Bayat, F. S. Hosseini and B. Notash, Tetrahedron, 2017, 73, 1196-1204.
- 28 M. Saeedi, M. Khoshdoun, S. Taheri, A. Ziyaei Halimehjani, A. Mohammadi, M. R. Halvagar and V. Amani, SynOpen, 2021, 5, 108-113.
- 29 N. Poomathi, I. Kamalraja, S. Mayakrishnan, D. Muralidharan and P. Perumal, Synlett, 2014, 25, 708-712.
- 30 Z. Pan, K. Mao, G. Zhu, C. Wang, J. Zhang and L. Rong, J. Org. Chem., 2020, 85, 3364-3373.
- 31 P. Gunasekaran, P. Prasanna, S. Perumal and A. I. Almansour, Tetrahedron Lett., 2013, 54, 3248-3252.
- 32 M. M. Khan and S. Khan, J. Heterocycl. Chem., 2019, 56, 1020-1029.
- 33 A. M. Jadhav, S. K. Krishnammagari, J. T. Kim and Y. T. Jeong, Tetrahedron, 2017, 73, 5163-5169.
- 34 M. V. Reddy, K. R. Byeon, S. H. Park and D. W. Kim, Tetrahedron, 2017, 73, 5289-5296.
- 35 W. Zhang and W.-B. Yi, Applications of PASE Synthesis BT -Pot, Atom, and Step Economy (PASE) Synthesis, Springer International Publishing, Cham, 2019.
- 36 V. V. Fedotov, E. N. Ulomsky, K. V. Savateev, E. M. Mukhin, D. A. Gazizov, E. B. Gorbunov and V. L. Rusinov, Synth, 2020, 52, 3622-3631.
- 37 J. Kamalraja, D. Muralidharan and P. T. Perumal, Synlett, 2012, 23, 2894-2898.
- 38 M. M. Khan, B. Saigal, S. Shareef, S. Khan and S. C. Sahoo, Synth. Commun., 2018, 48, 2683-2694.

- 39 J. Mao, J. Wang, W. Zhang, Z. Li, J. Zhu and C. Guo, *Arkivoc*, 2016, **2016**, 171–186.
- 40 M. M. Khan, S. Khan and A. Singh, *Tetrahedron Lett.*, 2019, **60**, 150996.
- 41 H. Surya Prakash Rao and A. Parthiban, *Org. Biomol. Chem.*, 2014, **12**, 6223–6238.
- 42 M. M. Khan, S. Khan, S. Shareef and S. C. Sahoo, *RSC Adv.*, 2018, **8**, 41892–41903.
- 43 M. Yildirim, D. Çelikel, N. Evis, D. W. Knight and B. M. Kariuki, *Tetrahedron*, 2014, **70**, 5674–5681.
- 44 S. V. Kumar, S. Muthusubramanian, J. C. Menéndez and S. Perumal, *Beilstein J. Org. Chem.*, 2015, **11**, 1707–1712.
- 45 K. Jayabal and T. P. Paramasivan, *Tetrahedron Lett.*, 2014, 55, 2010–2014.
- 46 S. Kanchithalaivan, S. Sivakumar, R. Ranjith Kumar, P. Elumalai, Q. N. Ahmed and A. K. Padala, *ACS Comb. Sci.*, 2013, **15**, 631–638.

- 47 P. Gunasekaran, P. Prasanna and S. Perumal, *Tetrahedron Lett.*, 2014, 55, 329–332.
- 48 S. Sivakumar, S. Kanchithalaivan and R. R. Kumar, *RSC Adv.*, 2013, **3**, 13357–13364.
- 49 F. Safari, M. Bayat, S. Nasri and S. Karami, *Bioorg. Med. Chem. Lett.*, 2020, **30**, 127111.
- 50 Y. Ji, L. Li, G. Zhu, Y. Zhou, X. Lu, W. He, L. Gao and L. Rong, J. Heterocycl. Chem., 2020, 57, 1781–1796.
- 51 A. M. Jadhav, Y. Il Kim, K. T. Lim and Y. T. Jeong, *Tetrahedron Lett.*, 2018, **59**, 554–557.
- 52 H. Yang, L. Zhang, X. Xu, X. Shao and Z. Li, *Synlett*, 2022, **33**, 754–758.
- 53 F. Rahimi, H. Hosseini and M. Bayat, *Tetrahedron Lett.*, 2018, 59, 818–822.
- 54 M. V. Reddy, G. D. Reddy, J. T. Kim and Y. T. Jeong, *Tetrahedron*, 2016, **72**, 6484–6491.
- 55 D. W. Knight, Y. Muhammet, C. Derya and B. M. Kariuki, *Tetrahedron*, 2014, **70**, 2122–2128.