## ChemComm



COMMUNICATION

View Article Online View Journal | View Issue

Check for updates

Cite this: Chem. Commun., 2022, 58, 12172

Received 21st September 2022, Accepted 5th October 2022

DOI: 10.1039/d2cc05196f

rsc.li/chemcomm

## Photocatalytic deracemisation of cobalt(III) complexes with fourfold stereogenicity;

Tanno A. Schmidt and Christof Sparr 🕩 \*

The deracemisation of fourfold stereogenic cobalt(m) diketonates with a chiral photocatalyst is described. With only 0.5 mol% menthyl Ru(bpy)<sub>3</sub><sup>2+</sup> photocatalyst, an enantiomeric enrichment of up to 88:12 e.r. was obtained for the major meridional diastereomers. Moreover, a distribution of configurationally stable diastereomers distinct from the thermodynamic ratio was observed upon reaching the photostationary state.

Carbon stereocentres are found in a nearly endless number of organic molecules, rendering the efficient control of their configuration an important topic of research.<sup>1</sup> Besides the prototypical carbon-based stereogenic centres, tri- and tetracoordinated silicon, sulfur and phosphorus stereocentres were stereoselectively prepared by auxiliary and catalytic methods.<sup>2</sup> However, catalyst stereocontrol over high-valent stereocentres (Fig. 1A) that lead to more than two stereoisomers per stereocentre remained a fascinating challenge to be addressed. Notably, the foundations of high-valent stereoisomerism have already been laid over 100 years ago by Alfred Werner<sup>3</sup> and the stereochemistry of coordination compounds is now well established.<sup>4</sup> For instance, while the octahedral complex  $Co(acac)_3$  (acac = acetylacetonate) exists in two C3 symmetric enantiomeric forms  $\Lambda$  and  $\Delta$ , the homoleptic Co(tfac)<sub>3</sub> (tfac = 1,1,1-trifluoroacetylacetonate) with a reduced symmetry of the ligand gives rise to four stereoisomers, the two enantiomeric pairs ( $\Lambda$  and  $\Delta$ ) of  $C_3$ and  $C_s$  symmetric diastereomers (mer = meridional and fac = facial isomers; Fig. 1B). These complexes are hence characterised by irreducible stereogenic units with higher-order stereogenicity, each giving rise to more than two stereoisomers  $(s_1^{n1} \times s_2^{n2}, ...)^5$ Moreover, the stereochemical complexity can be further increased in heteroleptic complexes, for example in Co(acac)(tfac)<sub>2</sub> with six stereoisomers.6

To control the absolute configuration of metal stereocentres, various methods were developed tailored to specific metal-ligand

combinations. Aside from complexes where the configuration of the metal atom is directly controlled by configurationally welldefined stereogenic units in the ligands,<sup>7</sup> complexes with the metal centre as the only stereogenic element are of particular interest and their application as efficient catalysts was demonstrated with impressive versatility in stereoselective synthesis.<sup>8</sup> The use of chiral counterions has been long-known as a viable method to obtain cationic complexes in enantioenriched form by crystallisation.<sup>3,9</sup> While the use of chiral auxiliaries, which thermodynamically or kinetically control the configuration of an intermediate<sup>10</sup> or allow for the separation of diastereomers by column chromatography,11 has over the last years become a practical method to isolate isomers with stereogenic Fe-, Ru-, Rh- and Ir-centres, this strategy not only requires the introduction of an auxiliary, but also the subsequent stereospecific substitution by an achiral ligand (Fig. 1C). Progress has been made towards a more direct kinetic resolution, which in turn still requires the half-stoichiometric use of a chiral additive.<sup>12</sup> These methods allow for enantiocontrol over a range of hexavalent stereocentres and pioneering examples of a catalytic process were established for stereocentres with twofold stereogenicity (enantiomers).<sup>13</sup> Interestingly, the Shinkai group<sup>14</sup> examined the interconversion between stereodynamic cobalt(II) and configurationally stable cobalt(III) species as promising concept for controlling the configuration of cobalt(m) with  $C_{2v}$  symmetric ligands to differentiate enantiomers with boronate-bound saccharides as auxiliaries, providing  $[Co(bpy)_3](NO_3)_3$  (bpy = 2,2'bipyridine) with up to 89:11 e.r. (Fig. 1C). After equilibrating the respective cobalt(II) complexes by auxiliary control to diastereomerically enriched mixtures, the cobalt(II) complexes were oxidised to the configurationally stable cobalt(m) analogues, followed by an auxiliary cleavage to yield complexes with the metal centre as only stereogenic element. Remarkably, Ohkubo et al. developed a photocatalytic strategy by the stereoselective oxidation of Co(acac)2, making use of auxiliary-supported chiralat-metal  $\Delta$ -[Ru(L-menbpy)<sub>3</sub>]Cl<sub>2</sub> ( $\Delta$ -L-PC) to yield Co(acac)<sub>3</sub> with up to 55:45 e.r. (Fig. 1D).<sup>15</sup> A related copper(1) catalysed photooxidation provided [Co(EDTA)]<sup>-</sup> (EDTA = ethylenediaminetetraacetate)

Department of Chemistry, University of Basel, St. Johanns-Ring 19, Basel CH-4056, Switzerland. E-mail: christof.sparr@unibas.ch

<sup>†</sup> Electronic supplementary information (ESI) available. See DOI: https://doi.org/ 10.1039/d2cc05196f

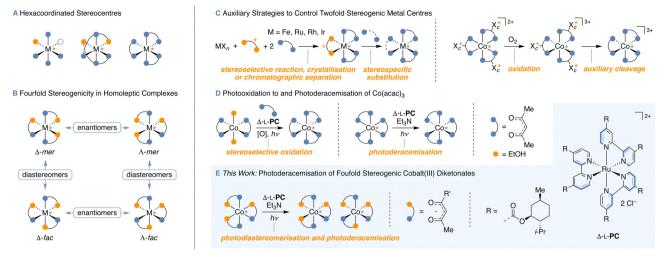


Fig. 1 Static and dynamic stereochemistry of hexacoordinated stereocentres: (A) common types of hexacoordinated stereocentres, (B) stereoisomers of homoleptic complexes with fourfold stereogenicity bearing three bidentate ligands, (C) auxiliary-based stereoselective synthesis of twofold stereogenic hexacoordinated stereocentres, (D) photocatalytic access to enantioenriched  $Co(acac)_3 using \Delta_{-L}$ -**PC**, (E) photocatalytic stereoisomerisation reactions described in this work.

with up to 54:46 e.r.<sup>16</sup> The former process was later coupled with the photoreduction/kinetic resolution of  $Co(acac)_3$ ,<sup>17</sup> eventually resulting in the photoderacemisation of  $Co(acac)_3$  giving rise to an e.r. of up to 75:25.<sup>18</sup> It was proposed that enantioinduction of this process results from different stabilities of diastereomeric cobalt( $\pi$ )-ruthenium( $\pi$ ) contact ion pairs, in which the cobalt centre is stereodynamic allowing for the equilibration between its  $\Delta$ - and  $\Lambda$ -enantiomers.<sup>18</sup> When the ruthenium( $\pi$ ) re-oxidises the cobalt( $\pi$ ), the equilibrium constant of the  $\Delta$ -Ru<sup>III</sup>– $\Delta/\Lambda$ -Co<sup>II</sup> pair is reflected by the enantioenrichment of the resulting cobalt( $\pi$ ) complex. However, the application of this highly efficient and elegant method to complexes other than Co(acac)<sub>3</sub> was yet to be explored and the intricate stereocontrol for systems with higherorder stereogenicity remained unprecedented.

As the use of photocatalysts in diastereomerisation,<sup>19</sup> racemisation<sup>20</sup> and deracemisation reactions<sup>21</sup> has drawn the attention of many organic chemists, we anticipated that photocatalytic reactions allow to control the configuration of high-valent stereocentres with more than two states, such as fourfold stereogenic cobalt centres (Fig. 1E). Furthermore, a photoderacemisation would grant most direct access to stereoisomerically enriched material from a racemate. Our interest in catalyst stereocontrol over higher-order stereogenicity<sup>5,22</sup> ultimately motivated us to investigate the possibility of photocatalysts to stereoisomerise fourfold stereogenic cobalt(m) diketonate complexes. Strikingly, governing the stereocentre configuration of Co(tfac)<sub>3</sub> and related coordination compounds requires catalytic stereoselectivity for both the photoderacemisation and the diastereoisomerisation.

We thus initiated our studies of the photocatalytic stereoisomerisation of cobalt(m) diketonates with the homoleptic  $Co(tfac)_3$  (1a). To our delight, the determination of its thermal stereoisomerisation barriers at 90 °C in heptane revealed that the cobalt(m) complex is particularly configurationally stable, with all macroscopically observable stereoisomerisation processes having activation barriers greater than 113 kJ mol<sup>-1</sup>

(see ESI<sup>†</sup>). In accord with the proposed mechanisms for the stereoisomerisation of octahedral complexes with bidentate ligands,<sup>23</sup> no interconversion between  $\Lambda$ -mer-1a and  $\Delta$ -fac-1a nor  $\Delta$ -mer-1a and  $\Lambda$ -fac-1a was found. The thermal stereoisomerisation reached its endpoint in a racemic mixture of mer- and fac-1a within 3.5 hours at 90 °C. As the high stereoisomerisation barriers suggest that thermal isomerisation is not to be expected under ambient conditions, we turned our attention to other factors potentially impacting the stereoisomer interconversion of 1a. Since additional diketone ligand and organic bases have been employed in the photoderacemisation of Co(acac)<sub>3</sub>,<sup>18</sup> we studied their impact on the thermal stereoisomerisation. At room temperature, neither the presence of ligand and base nor ligand or base alone led to significant stereoisomerisation within 24 h (see ESI<sup>†</sup>). Also, no significant acceleration of the mer/fac-diastereomerisation in the presence of 1,1,1-trifluoroacetylacetone (tfacH) was observed after irradiating CHCl<sub>3</sub> solutions of mer-1a with blue light for 10 h, further substantiating the feasibility of a catalytic deracemisation of 1a.

Aiming at the most direct access to single stereoisomers of cobalt(III) diketonates, racemic mer-Co(tfac)<sub>3</sub> (rac-mer-1a) was subjected to deracemisation conditions. Irradiating 1a in presence of  $\Delta$ -L-PC,<sup>18</sup> tfacH and Et<sub>3</sub>N with blue LED light resulted in complete decomposition of the cobalt(III) complex, possibly because the re-oxidation of the cobalt(II) intermediate is hampered by the electron-withdrawing CF<sub>3</sub> groups as reflected by the high reduction potential of  $Co(tfac)_3$  (1a).<sup>24</sup> A similar outcome was observed for phenyl substituted 1b (Table 1, entries 1 and 2). However, to our delight, introducing a cyclohexyl moiety to the diketonate ligand yielded the  $\Lambda$ -mer-stereoisomer of 1c with 79:21 d.r. and an e.r. of 84:16 (entry 3), while the minor facisomer showed reduced enantiocontrol with an e.r. value of 69:31  $(\Lambda/\Delta)$ . In contrast, cobalt(m) complex **1d** bearing a sterically demanding tert-butyl group provided higher enantioselectivity for the fac- than for the mer-isomer (entry 4). Surprisingly, the

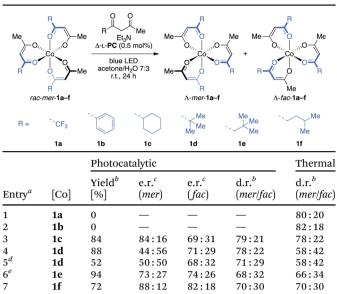
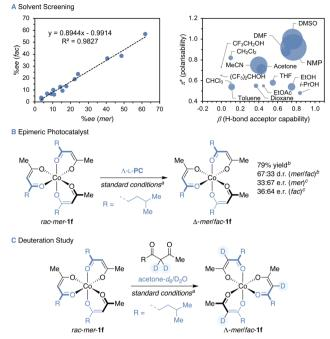


Table 1 Scope of the photoderacemisation of fourfold stereogenic cobalt()) diketonates

ChemComm

<sup>*a*</sup> Reaction conditions: *rac-mer*-1 (10.0 μmol, 1.0 equiv.), diketone (10 equiv.), Et<sub>3</sub>N (10 mol%), Δ-L-PC (0.5 mol%), acetone/H<sub>2</sub>O 7:3 (5 mmol/L), Ar, blue LED (456 nm, 13 W), r.t., 24 h. <sup>*b*</sup> Determined by HPLC. <sup>*c*</sup> Determined by HPLC on a chiral stationary phase after isolation, given as Λ:Δ. <sup>*d*</sup> After 48 h of irradiation, starting from *rac-fac*-1d. <sup>*e*</sup> Performed at 2.5 mmol L<sup>-1</sup>.

 $\Delta$ -enantiomer of *mer*-1d was enriched after 24 h, whereas it was the  $\Lambda$ -enantiomer of *fac*-1d and all other substrates in this study. As a kinetic resolution effect was also considered as potential reason for the  $\Delta$ -mer-enrichment,<sup>17</sup> the photoderacemisation was repeated starting from rac-fac-1d with a prolonged irradiation time to ensure that the photostationary state (PSS) was reached (entry 5). Nonetheless, a similar e.r. was measured for the facdiastereomer after 48 h and the d.r. was only slightly altered from 78:22 to 71:29 (mer/fac), while mer-1d was obtained in racemic form. Comparing the photostationary and thermodynamic d.r. values revealed that the photostereoisomerisation with  $\Delta$ -L-PC drives the d.r. away from the thermodynamic value (71:29 vs. 58:42 mer/fac). The insertion of a methylene group as a spacer between the *tert*-butyl group and the diketonate motif in substrate 1e further provided increased enantiocontrol for both diastereomers (73:27 and 74:26 e.r. for  $\Lambda$ -mer- and  $\Lambda$ -fac-1e respectively) with a d.r. similar to the thermodynamic value (entry 6). Constitutional isomer 1f showed the highest enantiomeric excess in this study with an e.r. of 88:12 for the major  $\Lambda$ -mer-diastereomer (70:30 d.r.), whereas the enantioselectivity of  $\Lambda$ -fac-1f was slightly decreased to 82:18 e.r. (entry 7). Larger alkyl groups possibly give rise to higher enantioinduction due to stronger attractive dispersive or increased repulsive steric interactions in the postulated ruthenium(m)-cobalt(n) ion pair. To gain further insight into the interactions governing stereocontrol in the PSS, a solvent screening was conducted starting from a diastereomeric mixture of substrate 1f (69:31 mer/fac) in the presence of photocatalyst  $\Delta$ -L-PC (Fig. 2A), and a linear correlation between the *ee* of the mer- and fac-diastereomers was found for all solvents



**Fig. 2** Insights into the photoderacemisation of **1f**: (A) solvent screening, (B) photoderacemisation with Ru-epimeric photocatalyst  $\Lambda$ -L-**PC** and (C) in the presence of C3-deuterated diketone ligand. <sup>*a*</sup> Reaction conditions: see ESI.† <sup>*b*</sup> Determined by HPLC. <sup>*c*</sup> Determined by HPLC on a chiral stationary phase after isolation, given as  $\Lambda$ : $\Delta$ .

(Pearson's correlation coefficient  $\rho = 0.991$ ). While the e.r. values showed strong variance, all d.r. values were in the range between 68:32 and 72:28 (mer/fac). To identify the solvent properties favouring high enantioselectivity, the ee of the mer-isomer was correlated with the Kamlet–Taft solvent parameters  $\pi^*$  and  $\beta$ corresponding to the solvent polarisability and H-bond acceptor capability. Enantioselectivities comparable to those in a 7:3 acetone/water mixture were obtained for solvents with high  $\pi^*$ and β values, such as dimethylsulfoxide (DMSO) and N-methyl-2pyrrolidone (NMP). Furthermore, employing the Ru-epimeric photocatalyst  $\Lambda$ -[Ru(L-menbpy)<sub>3</sub>]Cl<sub>2</sub> ( $\Lambda$ -L-PC) in the photoderacemisation of *mer*-1f yielded enantioenriched  $\Delta$ -1f in comparable 79% yield and 67:33 d.r. (mer/fac) but with decreased enantiocontrol (Fig. 2B). Intriguingly, the enantioselectivity was inverted to yield  $\Delta$ -mer-1f and  $\Delta$ -fac-1f in 33:67 and 36:64 e.r., respectively when  $\Lambda$ -L-PC was employed, highlighting the impact of the ruthenium stereocentre on the configuration of the stereogenic cobalt, while the menthyl auxiliaries likely hold a minor role. Control experiments confirmed the necessity of all reaction components (see ESI<sup>†</sup>) and further insights into the dynamics of the cobalt(II) intermediates were gained when conducting the photoderacemisation of mer-1f in the presence of C3-deuterated diketone ligand in a mixture of acetone- $d_6$  and  $D_2O$ , yielding fully C3-deuterated mer- and fac-1f (Fig. 2C). Full or partial dissociation-association of the diketonate ligands potentially provide a means for the stereoisomerisation of the cobalt(II) diketonate intermediates. The option of forming heteroleptic cobalt(III) diketonates would therefore not only allow to explore control over a dramatically increased stereochemical space, a captivating

endeavour for which photocatalysts need yet to be designed, but also to unveil further intricacies of the mechanism.

In conclusion, we describe the feasibility of photocatalytic stereocontrol over fourfold stereogenic metal centres of cobalt(m) diketonates. The deracemisation allowed an enantioenrichment of up to 88:12 e.r. with 0.5 mol% of a chiral photocatalyst under irradiation with blue LED light. A notable impact of steric factors on the enantioenrichment for either the *mer*- or *fac*-diastereomer was thereby revealed. Moreover, configurationally stable cobalt(m) complexes with a diastereomeric distribution distinct from the thermodynamic ratio were isolated.

We gratefully acknowledge the Swiss National Science Foundation (175746), the University of Basel and the NCCR Molecular Systems Engineering (182895) for financial support. This project has received funding from the European Research Council (ERC) under the European Union's Horizon 2020 research and innovation programme (grant agreement No. 101002471). We thank Prof. Dr Oliver Wenger for helpful discussions.

## Conflicts of interest

There are no conflicts to declare.

## Notes and references

- 1 E. N. Jacobsen, A. Pfaltz and H. Yamamoto, *Comprehensive Asymmetric Catalysis*, Springer, Berlin, Heidelberg, 1999, vol. I–III.
- (a) R. Shintani, Asian J. Org. Chem., 2015, 4, 510–514; (b) L.-W. Xu, L. Li, G.-Q. Lai and J.-X. Jiang, Chem. Soc. Rev., 2011, 40, 1777–1790; (c) J. Han, V. A. Soloshonok, K. D. Klika, J. Drabowicz and A. Wzorek, Chem. Soc. Rev., 2018, 47, 1307–1350; (d) S. Lemouzy, L. Giordano, D. Hérault and G. Buono, Eur. J. Org. Chem., 2020, 3351–3366; (e) J. Diesel and N. Cramer, ACS Catal., 2019, 9, 9164–9177.
- 3 A. Werner, Ber. Dtsch. Chem. Ges., 1911, 44, 1887.
- 4 (a) A. von Zelewsky, Stereochemistry of Coordination Compounds, John Wiley & Sons Inc., 1996; (b) C. J. Hawkins, Absolute Configuration of Metal Complexes, Wiley-Interscience, 1971.
- 5 T. A. Schmidt and C. Sparr, *Acc. Chem. Res.*, 2021, **54**, 2764–2774; the stereogenicity of (irreducible) stereogenic units allows the prediction of the number of stereoisomers according to an extended Le Bel–Van't Hoff rule, as:  $s_1^{n_1} * s_2^{n_2}$ ... (s: stereogenicity, *n*: number of stereogenic units with the specific stereogenicity).<sup>22b</sup> See compound **2e** in ref. 22*a* for an example with six- and twofold stereogenicity.
- 6 H. Sato, H. Uno and H. Nakano, *Dalton Trans.*, 2011, **40**, 1332–1337. 7 A. Ehnhom, S. K. Ghosh, K. G. Lewis and L. A. Gladwar, *Cham. Soc.*
- 7 A. Ehnbom, S. K. Ghosh, K. G. Lewis and J. A. Gladysz, *Chem. Soc. Rev.*, 2016, 45, 6799–6811.
   8 (a) P. Dev. P. Bai and B. Maii. ACS Org. Inorg. Au, 2022. 2, 00–125.
- 8 (a) P. Dey, P. Rai and B. Maji, ACS Org. Inorg. Au, 2022, 2, 99–125;
  (b) V. A. Larionov, B. L. Feringa and Y. N. Belokon, Chem. Soc. Rev., 2021, 50, 9715–9740;
  (c) L. Zhang and E. Meggers, Acc. Chem. Res., 2017, 50, 320–330.

- 9 (a) A. Werner, Ber. Dtsch. Chem. Ges., 1912, 45, 121–130;
  (b) M. Chavarot, S. Ménage, O. Hamelin, F. Charnay, J. Pécaut and M. Fontecave, Inorg. Chem., 2003, 42, 4810–4816; (c) J. Lacour, C. Goujon-Ginglinger, S. Torche-Haldimann and J. J. Jodry, Angew. Chem., Int. Ed., 2000, 39, 3695–3697; (d) J. Lacour and D. Moraleda, Chem. Commun., 2009, 7073–7089; see also, Pfeiffer effect: (e) P. Pfeiffer and K. Quehl, Chem. Ber., 1931, 64, 2667–2671.
- (a) L. Gong, S. P. Mulcahy, D. Devarajan, K. Harms, G. Frenking and E. Meggers, *Inorg. Chem.*, 2010, **49**, 7692–7699; (b) Z. Lin, L. Gong, M. A. Celik, K. Harms, G. Frenking and E. Meggers, *Chem. – Asian J.*, 2011, **6**, 474–481; (c) M. Kraack, K. Harms and E. Meggers, *Organometallics*, 2013, **32**, 5103–5113.
- 11 (a) L. Gong, M. Wenzel and E. Meggers, Acc. Chem. Res., 2013, 46, 2635–2644; (b) M. Helms, Z. Lin, L. Gong, K. Harms and E. Meggers, Eur. J. Inorg. Chem., 2013, 4164–4172; (c) C. Wang, L.-A. Chen, H. Huo, X. Shen, K. Harms, L. Gong and E. Meggers, Chem. Sci., 2015, 6, 1094–1100; (d) Y. Hong, L. Jarrige, K. Harms and E. Meggers, J. Am. Chem. Soc., 2019, 141, 4569–4572.
- 12 R. Manguin, D. Pichon, R. Tarrieu, T. Vives, T. Roisnel, V. Dorcet, C. Crévisy, K. Miqueu, L. Favereau, J. Crassous, M. Mauduit and O. Baslé, *Chem. Commun.*, 2019, 55, 6058–6061.
- 13 L. Gong, Z. Lin, K. Harms and E. Meggers, Angew. Chem., Int. Ed., 2010, 49, 7955–7957.
- (a) T. Mizuno, M. Takeuchi, I. Hamachi, K. Nakashima and S. Shinkai, *Chem. Commun.*, 1997, 1793–1794; (b) T. Mizuno, M. Takeuchi, I. Hamachi, K. Nakashima and S. Shinkai, *J. Chem. Soc., Perkin Trans.* 2, 1998, 2281–2288.
- 15 (a) K. Ohkubo, T. Hamada and M. Watanabe, J. Chem. Soc., Chem. Commun., 1993, 1070–1072; (b) O. Katsutoshi, H. Taisuke, W. Megumi and F. Mitsuhiro, Chem. Lett., 1993, 1651–1654.
- 16 S. Shigeyoshi, H. Rikihisa, K. Koichi and H. Taisuke, *Chem. Lett.*, 1998, 827–828.
- (a) K. Ohkubo, T. Hamada and H. Ishida, *J. Chem. Soc., Chem. Commun.*, 1993, 1423–1425; (b) K. Ohkubo, M. Fukushima, H. Ohta and S. Usui, *J. Photochem. Photobiol.*, *A*, 1996, **98**, 137–140; (c) T. Hamada, B. S. Brunschwig, K. Eifuku, E. Fujita, M. Körner, S. Sakaki, R. van Eldik and J. F. Wishart, *J. Phys. Chem. A*, 1999, **103**, 5645–5654.
- 18 (a) T. Hamada, H. Ohtsuka and S. Sakaki, *Chem. Lett.*, 2000, 364–365; (b) T. Hamada, H. Ohtsuka and S. Sakaki, *J. Chem. Soc.*, *Dalton Trans.*, 2001, 928–934.
- (a) Y. Wang, H. M. Carder and A. E. Wendlandt, *Nature*, 2020, 578, 403–408; (b) C. J. Oswood and D. W. C. MacMillan, *J. Am. Chem. Soc.*, 2022, 144, 93–98; (c) T. Neveselý, M. Wienhold, J. J. Molloy and R. Gilmour, *Chem. Rev.*, 2022, 122, 2650–2694.
- 20 K. Makino, K. Tozawa, Y. Tanaka, A. Inagaki, H. Tabata, T. Oshitari, H. Natsugari and H. Takahashi, J. Org. Chem., 2021, 86, 17249–17256.
- 21 (a) A. Holzl-Hobmeier, A. Bauer, A. V. Silva, S. M. Huber, C. Bannwarth and T. Bach, *Nature*, 2018, 564, 240–243; (b) N. Y. Shin, J. M. Ryss, X. Zhang, S. J. Miller and R. R. Knowles, *Science*, 2019, 366, 364–369; (c) C. Zhang, A. Z. Gao, X. Nie, C.-X. Ye, S. I. Ivlev, S. Chen and E. Meggers, *J. Am. Chem. Soc.*, 2021, 143, 13393–13400; (d) X. Li, R. J. Kutta, C. Jandl, A. Bauer, P. Nuernberger and T. Bach, *Angew. Chem., Int. Ed.*, 2020, 59, 21640–21647.
- 22 (a) X. Wu, R. M. Witzig, R. Beaud, C. Fischer, D. Häussinger and C. Sparr, *Nat. Catal.*, 2021, 4, 457–462; (b) T. A. Schmidt and C. Sparr, *Angew. Chem.*, *Int. Ed.*, 2021, 60, 23911–23916.
- 23 R. C. Fay and T. S. Piper, Inorg. Chem., 1964, 3, 348-356.
- 24 A. D. Jannakoudakis, C. Tsiamis, P. D. Jannakoudakis and E. Theodoridou, *J. Electroanal. Chem.*, 1985, **184**, 123–133.