ORGANIC CHEMISTRY

FRONTIERS







View Article Online
View Journal | View Issue

RESEARCH ARTICLE



Cite this: *Org. Chem. Front.*, 2015, **2**, 372

Synthesis of monolateral and bilateral sulfurheterocycle fused naphthalene diimides (NDIs) from monobromo and dibromo NDIs†

Bing Leng,*a Dong Lu,a,b Xueshun Jia,b Xiaodi Yang and Xike Gao*a

Monolateral and bilateral sulfur-heterocycle fused naphthalene diimides (NDIs) are successfully synthesized from monobromo and dibromo NDIs via nucleophilic aromatic substitution reactions (S_NAr) and the subsequent oxidative aromatization processes. The bromo-substituted monolateral fused NDI can be further functionalized with other aromatic or heteroaromatic rings to construct new electron-deficient π -functional materials with fine-tuned molecular orbital energy levels. The low-lying LUMO levels of these materials afford them great potential as n-type organic semiconductors.

Received 21st September 2014, Accepted 6th February 2015 DOI: 10.1039/c4qo00252k

rsc.li/frontiers-organic

The unique delocalized π -electron structure of organic π -conjugated molecules endows them with unique optoelectronic properties, like strong absorption, light emission and charge carrier transport. Such π -conjugated molecules have been widely investigated for their academic values and potential applications in the field of organic electronics. For example, they can act as hole and/or electron transport semiconductors in organic thin film transistors (OTFTs), light-harvesting and charge conductive materials in organic photovoltaics (OPVs), and electronic conduction and light emission agents in organic light emitting diodes (OLEDs).

Among organic semiconductors (OSCs) studied, most are electron-rich π -systems and serve as electron donors with hole transport (p-type) behaviors in organic electronic devices. However, the development of electron-deficient π -functional materials that act as electron acceptors with electron conductive properties (n-type) lag far behind their p-type counterparts, which limit their real applications in complementary logic circuits and OPVs (as electron acceptors). Therefore, it is highly required to develop electron-deficient π -materials with novel designed structures and/or new synthetic methods.

Naphthalene diimide (NDI) is a widely studied prototypical π -core that possesses a planar aromatic scaffold. The structure of a parent NDI comprises a naphthalene core which bears two

Fig. 1 The strategies for core-modifications of NDIs.

electron-withdrawing imide groups at its four α -positions. Diverse substituents at the imide position can alter the solubility and self-assembly of NDI derivatives, but have a little effect on their optical and electrochemical properties. Tuning of the absorption, emission and electronic properties which correlate to structures of π -scaffolds are achievable by substitution at the 2, 3, 6 and 7 core positions. Great progress has been made on the synthesis and applications of NDIs. Due to their electrondeficient nature, NDIs have been used extensively as electron acceptors, n-type OSCs and intercalators in aromatic donoracceptor complexes. 6 As a result of the two annulated electronwithdrawing imide groups, NDIs have low-lying LUMO levels, which facilitate electron transport and stable device performance. 6a, 7, As shown in Fig. 1, further modifications of the NDI-cores could fine tune the electronic structures and molecular orbital energy levels according to the methodology investigated, including electron-withdrawing moieties substitution,8 core-expanded by heterocycles fusion^{9,10} and incorporation of

R = CI, Br, CN, etc.

^aKey Laboratory of Synthetic and Self-Assembly Chemistry for Organic Functional Molecules, Shanghai Institute of Organic Chemistry, Chinese Academy of Sciences, 345 Lingling Road, Shanghai 200032, China. E-mail: gaoxk@mail.sioc.ac.cn, lengbing@sioc.ac.cn

^bDepartment of Chemistry, Shanghai University, 99 Shangda Road, Shanghai 200444, China

^cLaboratory of Advanced Materials, Fudan University, Shanghai 200433, China †Electronic supplementary information (ESI) available. See DOI: 10.1039/c4q000252k

electron-donor units to form donor-acceptor (D-A) structures. 11 Gao and co-workers have developed a series of NDIbased OSCs, through NDI core-expansion with sulfur-containing heterocycles bearing terminal electron-withdrawing groups. The expanded π -conjugation promotes intermolecular interaction, and the low-lying LUMO is profitable for facile electron injection and stable electron transport. Therein, OTFTs based on core-expanded NDIs fused with two 2-(1,3dithiol-2-ylidene)malononitrile (DTYM) moieties exhibited good device stability and high electron mobility (maximum electron mobility can reach 3.5 cm² V⁻¹ s⁻¹), ¹² which is among the best performances of solution-processed n-channel OTFTs.

The annulation of heterocyclic rings on one side (monolateral fusion)^{10,13} or both sides (bilateral fusion)^{9,10,11d} of the NDI core have been reported. The bilaterally extended NDIs were usually synthesized from dibromo or tetrabromo NDIs, having centrosymmetric or axisymmetric π -conjugation structures. In contrast, monolateral fused NDIs bear an asymmetric π -core along the naphthalene axis. The symmetric structures were often used to design OSCs for their more efficient and facile synthesis processes, while some of the asymmetric OSCs were proved to have comparable or even better performance in comparison with their symmetric counterparts.¹⁴ In addition, asymmetric materials may have unique characteristics; the investigation of their molecular packing in thin films and their device performance could afford us more helpful insights into molecular structure-film morphology-device performance relationship.15

Being inspired by the excellent device performance of NDI-DTYM2 derivatives, 9,12 we naturally speculate about the characteristics and potential application of monolateral substituted NDI analogues with the same sulfur-heterocycles as n-type OSCs. In this paper, monobromo and dibromo NDIs were used as the initial materials to synthesize the one-side annulated derivatives 1 and 2 (Scheme 1). The optical and electrochemical properties of both objective compounds were investigated. Besides, the reactive site of bromo on the NDI core of 2 enabled substitution by aromatic or heteroaromatic rings to construct new π -conjugation materials with fine-tuned molecular orbital energy levels.

According to the synthesis of bilateral analogue NDI-D-TYM2, 9a,b we initially used the nucleophilic aromatic substitution reaction (S_NAr) of the corresponding 2,3,6,7tetrabromonaphthalene diimide (TBNDI) and sodium 1,1dicyanoethylene-2,2-dithiolate (Na2(i-mnt)) to produce the monolateral derivative, but unfortunately, we could not obtain the desired product in spite of several attempts under different reaction conditions. As per our previous findings on the onepot synthesis of NDI-DTYM2, 9c we proposed that the monolateral fused intermediate 5 (Scheme 2) was produced at first via one side S_NAr reaction, which might be more electron deficient than its precursor TBNDI and hence more prone to perform a subsequent nucleophilic substitution with another Na₂(i-mnt), affording both sides substituted compound 3 as the only isolated product. To obtain the desired monolateral product, less reactive reagents would be favorable for avoiding the two side

Scheme 1 Structures and synthesis of monolateral/bilateral sulfurheterocycle fused NDIs (1, 2 and 3) and A-D-A type NDI derivative 4.

$$\begin{array}{c} R_2 \\ R_2 \\ R_3 \\ R_2 \end{array}$$

$$\begin{array}{c} R_2 \\ R_2 \\ R_3 \end{array}$$

$$\begin{array}{c} R_2 \\ R_2 \\ R_3 \end{array}$$

$$\begin{array}{c} R_2 \\ R_2 \\ R_3 \end{array}$$

$$\begin{array}{c} R_2 \\ R_3 \\ R_4 \end{array}$$

$$\begin{array}{c} R_2 \\ R_2 \\ R_3 \end{array}$$

$$\begin{array}{c} R_2 \\ R_3 \end{array}$$

$$\begin{array}{c} R_3 \\ R_4 \end{array}$$

$$\begin{array}{c} R_2 \\ R_4 \end{array}$$

$$\begin{array}{c} R_3 \\ R_4 \end{array}$$

$$\begin{array}{c} R_3 \\ R_4 \end{array}$$

$$\begin{array}{c} R_2 \\ R_3 \end{array}$$

$$\begin{array}{c} R_3 \\ R_4 \end{array}$$

$$\begin{array}{c} R_4 \\ R_5 \end{array}$$

$$\begin{array}{c} R_5 \\ R_5 \end{array}$$

$$\begin{array}{c} R_5 \\ R_5 \end{array}$$

Scheme 2 Proposed reaction process of Na₂(i-mnt) with TBNDI.

substitution reaction. Through trial and error, we found that monobromo and dibromo NDIs are adequate to synthesize one side fused 1 and 2 that are stable enough to avoid further reaction and can be isolated.

Compound 1 was synthesized by addition of 2 equiv. of Na₂(i-mnt) to a solution of monobromo NDI in DMF at room temperature under ambient conditions, giving the desired product in 47% yield. Changing solvents, temperatures, or appending more nucleophilic sodium salts did not achieve higher yields. Batch-wise addition of 1.5 equiv. of Na₂(i-mnt) to a solution of dibromo NDI in THF in the presence of tetrabutylammonium bromide (TBAB) as the phase-transfer catalyst affords product 2 in 33% yield. It should be noted that the solvents polarity and water miscibility are considerable factors in producing 2 in view of an appropriate reactivity between hydrophilic salts and hydrophobic molecules. For example, bilateral derivative 3 instead of monolateral fused 2 was synthesized as the only product when carrying out the reaction in DMF, while in the case of dichloromethane, reaction did not proceed even

in the presence of TBAB. For comparison, bilateral counterpart 3 was synthesized using dibromo NDI as the starting material with a yield of 27%, which is lower than that achieved from TBNDI (over 50%), 9a indicating a relatively lower reactivity of dibromo NDIs than that of tetrabromo ones. The acceptordonor-acceptor (A-D-A) type derivative 4 was prepared in excellent yield of 85% via palladium-catalyzed Stille coupling between distannyl bithiophene and 2. The reaction was performed in a Schlenk flask under a nitrogen atmosphere by using 5 mol% Pd(PPh₃)₂Cl₂ as the catalyst.

The reaction processes of Na₂(i-mnt) with monobromo and tetrabromo NDIs are obviously diverse. According to previous reports, we propose that the reaction mechanism should involve an intermolecular nucleophilic attack at the C-Br position initially, followed by an intramolecular Michael addition process (Scheme 3). 10e,11d,13c,16 The resulting intermediate may undergo an oxidative aromatization process with the elimination of hydride anions to form the desired products. Note that oxidants involved in the last step could probably be O2, H₂O (from air) or NDI itself. 10e,11d In order to gain further insights, comparative experiments were performed to clarify the effects of O2 and H2O by conducting the reactions with/

Scheme 3 Proposed reaction mechanism of Na₂(i-mnt) with monobromo NDI.

without N2 protection and using super dry DMF (moisture content <50 ppm, J&K Corporation). As a result, a 51% yield of 1 was obtained under an N2 atmosphere and by using super dry DMF, which approximates to that (1, 47%) performed under ambient conditions, indicating that O2 and H2O may not be essential elements for the oxidation process. In addition, when a trace of water was added to the reaction mixture, the yield of 1 decreased significantly to 32%, demonstrating a somewhat negative effect of H2O. Although the participation of H₂O could not be fully excluded even use super dry DMF, NDI itself more probably serves as an electrophile and an oxidant to accept the hydrogen anion. Zhang's and Takimiya's groups also proposed similar oxidative processes in synthesizing thiazole-fused NDIs^{10e} and thiophene-fused NDIs^{11d} respectively. Since separation of the NDI reductive byproduct is unsuccessful because of the complex impurities, the reaction mechanism needs to be further investigated.

Thermogravimetric analyses (TGA) and differential scanning calorimetry (DSC) analyses of 1, 2, 3 and 4 were carried out under a nitrogen atmosphere. TGA analyses (Fig. S1†) of 1, 2, 3 and 4 exhibit thermolysis onset temperatures of 401, 313, 396, 410 °C, respectively. The similar onset decomposition temperatures (T_d) of 1 and 3 indicate high thermal stability of both monolateral and bilateral DTYM-fused NDIs. DSC measurements (Fig. S2-5†) displayed the melting points of 273 and 211 °C for 1 and 2, respectively, while the melting points of 3 and 4 were undetectable in our measurement range up to 300 °C. A lower T_d and melting points of 2 bearing a bromosubstituent demonstrate a relatively low thermal stability and weak intermolecular interaction.

To estimate the position and energies of frontier molecular orbitals of 1, 2, 3 and 4, density functional theory (DFT) calculations were performed using Gaussian 09 at the B3LYP/6-31G-(d,p) level. All alkyl chains were replaced by methyl groups to reduce the time required for calculations. HOMO and LUMO wave function distributions are depicted in Fig. 2. The largest

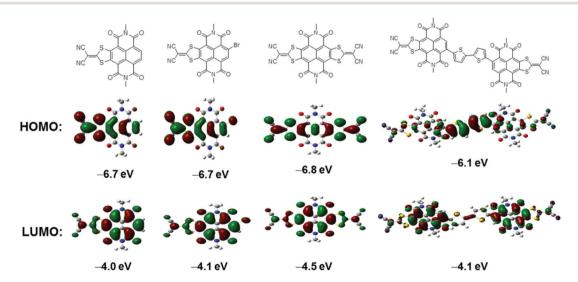


Fig. 2 Frontier molecular orbitals and HOMO/LUMO levels of N,N'-bis(methyl)-substituted model molecules of 1, 2, 3 and 4 estimated by DFT calculations.

Table 1 Thermal, optical, and electrochemical properties of compounds 1, 2, 3 and 4

Compound	$T_{\mathrm{d}}^{a}\left(^{\circ}\mathrm{C}\right)$	$\lambda_{max}^{abs} (nm)/\varepsilon \times 10^{-3} (L \text{ mol}^{-1} \text{ cm}^{-1})$	$\lambda_{\mathrm{max}}^{\mathrm{em}}\mathrm{(nm)}/\Phi_{\mathrm{F}}$	$HOMO^{c}$ (eV)	$LUMO^{b}$ (eV)	Egopt (eV)
1 2 3 4	401 313 396 410	492/32.8, 409/32.8, 386/20.6 503/37.4, 401/23.6, 388/15.6 573/101.6, 531/50.6, 433/25, 408/13.8 598/38, 488/48.6, 411/51.8, 388/51	529/0.032 539/0.014 593/0.019	$ \begin{array}{l} -6.4 (-6.7)^d \\ -6.3 (-6.7)^d \\ -6.4 (-6.8)^d \\ -5.8 (-6.1)^d \end{array} $	$\begin{array}{c} -4.0 \ (-4.0)^d \\ -4.0 \ (-4.1)^d \\ -4.3 \ (-4.5)^d \\ -4.1 \ (-4.1)^d \end{array}$	$2.37 (2.74)^d$ $2.30 (2.67)^d$ $2.07 (2.33)^d$ $1.69 (1.95)^d$

^a Onset decomposition temperature measured by TGA under a nitrogen flow with a heating rate of 10 °C min⁻¹. ^b Estimated from the equation: LUMO = $-(E_{\text{red1}}^{1/2} - E_{(\text{Fc/Fc})}^{1/2} + 4.8)$ eV. ^c Estimated from the equation: HOMO = LUMO $-E_{\text{g}}^{\text{opt}}$. ^d The HOMO or LUMO energy values that were optimized by simulation with DFT calculation, $E_{\text{g}} = \text{LUMO} - \text{HOMO}$.

coefficients in the HOMO orbitals of 1, 2 and 3 possess similar distributive characteristics and are delocalized along the entire lateral axis of the conjugation skeleton. The HOMO wave functions of 4 are localized on the central electron-rich bithiophene unit, demonstrating that the HOMO energy distribution is dominated by the donor moiety. 11c,17 The electron density of the LUMO orbitals of all four compounds are mainly positioned on the NDI units, of which the LUMO wave functions of 4 are almost entirely localized on the two NDI segments. The result indicates that the LUMO energy distribution is primarily determined by the acceptor moiety. 11c,17 HOMO and LUMO energies of 1-4 are also estimated by DFT calculations (Table 1). In comparison with 1, a slightly reduced band gap of 2 is ascribed to the bromo substituent. The lower LUMO level of 3 is derived from the strong electron-withdrawing ability of another DTYM unit, while HOMO energy of 4 is effectively increased after incorporation of the bithiophene donor moiety, giving rise to narrower band gaps.

The UV-Vis spectrum of 1 shows a maximum absorption at 492 nm, and the two sides annulated 3 exhibits a bathochromic-shifted absorption band at 573 nm resulting from a more expanded π -conjugated system (Fig. 3). Compound 2 displays an 11 nm red shift relative to 1 due to the bromo-substitution, in line with a previous finding that the four bromo substituted NDIs showed a more red-shifted absorption than that of unsubstituted NDIs. For compound 4, in addition to a typical rigid-core absorption peak at 488 nm, a broad band centered at 598 nm is ascribed to the intramolecular charge transfer (ICT) between bithiophene and NDI moieties. 11c

Optical energy gaps ($E_{\rm g}^{\rm opt}$) for 1, 2, 3 and 4, estimated from the onset of absorption in the solution, are 2.37, 2.3, 2.07 and 1.69 eV, respectively. The sequential long wavelength shifts of absorption and degressive band gaps are in good agreement with molecular simulation through theoretical calculations (Fig. S6† and Table 1). Fluorescence spectra were investigated and demonstrated in Fig. S7.† Compound 1 displayed a greenyellow emission centered at 529 nm with a rather low quantum yield of 0.032, an even depressed emission yield was obtained in the case of 2 due to the heavy atom effect¹⁹ with a fluorescence band at 539 nm. A more red-shifted emission spectrum of 3 centered at 593 nm is attributed to the extended conjugated backbone. The fluorescence of 4 is totally quenched through the incorporation of a bithiophene donor unit.

Cyclic voltammetry (CV) measurements were performed with 0.1 M $\mathrm{Bu_4NPF_6}$ in dichloromethane solution to investigate the electrochemical properties of NDI derivatives (Fig. 4). In the case of 1, 2 and 3, two reversible reduction processes are observed. The first half-wave reductive potentials ($E_{\mathrm{red1}}^{1/2}$) for each compound are about -0.35, -0.3 and -0.06 V, respectively. In comparison with 1, a slightly positive shift of 2 (0.05 V) is assigned to weak electron withdrawing ability of the bromine atom. By fusion with another heterocyclic ring, the enlarged electronic orbital delocalization and strong electron withdrawing ability of the DTYM unit lead to a larger positive shift of 3 relative to 1 (about 0.3 V). The bithiophene-bridged derivative 4 shows three unexpected reversible reduction waves with a first half-wave reductive potential of approximately -0.25 V, which is anodically shifted by 0.1 V compared to that

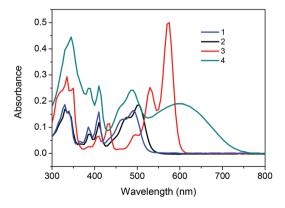


Fig. 3 $\,$ UV-Vis spectra of compounds 1, 2, 3 and 4 in dichloromethane solution at 5.0×10^{-6} M.

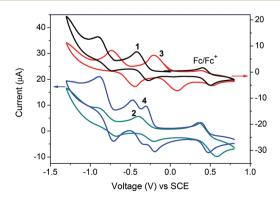


Fig. 4 Cyclic voltammograms of compounds 1, 2, 3 and 4 with 0.1 M Bu_4NPF_6 in dichloromethane solution under a scan rate of 50 mV s⁻¹.

of 1, indicating a moderate influence of the bithiophene bridge on the molecular LUMO energy level. Based on the respective currents associated with the three waves, the first and second waves are rationally assigned to successive reduction of each NDI moiety to their radical anions to give a molecular dianion and the final feature is assigned to the second reductions of both NDIs to give a tetraanion. 11c,20 The LUMO energies of 1, 2, 3 and 4 estimated from CV are -4.0, -4.0, -4.3 and -4.1 eV, respectively. The CV results are in accordance with DFT calculations and indicate that all the compounds are typical electron acceptors, making them potential n-type semiconducting materials. It is worth noting that the incorporation of the electron-donor bithiophene unit did not lead to any oxidative process during CV measurements of 4. However, according to the literature, 11c donor-induced reversible oxidative waves were observed for similar A-D-A type NDI-based derivatives and shifted to a positive direction with increasing the electron-richness of the bridging groups. These results illustrate that our monolateral heterocycle fused NDI is more electron-deficient and easier to be reduced than the unsubstituted NDI and therefore is more favorable to exhibit pure n-channel behavior. 11c,20

Conclusions

Research Article

In summary, monolateral and bilateral sulfur-heterocycle fused NDIs have been successfully synthesized from the monobromo and dibromo NDIs via S_NAr reactions and subsequent oxidative aromatization processes. Their thermal, optical and electrochemical properties have been investigated and compared with each other. The results reveal that the monolateral derivative has comparable thermal stability with the bilateral counterpart and low-lying LUMO energy (about -4.0 eV), which make it a favourable candidate for n-type OSCs. In addition, through incorporation of different aromatic or heteroaromatic rings with the monolateral fused NDI, diversatile π -conjugation materials could be constructed with finetuned molecular orbital energy levels that favor carrier conduction. Ongoing studies focus on their molecular stacking patterns in thin films, their device performances, and the molecular structure-device performance relationship.

Acknowledgements

We thank the National Natural Science Foundation of China (21302212, 51173200 and 201103023) and the "Strategic Priority Research Program" (XDB12010100) for funding this work.

Notes and references

- 1 J. Zaumseil and H. Sirringhaus, Chem. Rev., 2007, 107, 1296.
- 2 (a) J. E. Anthony, A. Facchetti, M. Heeney, S. R. Marder and X. Zhan, Adv. Mater., 2010, 22, 3876; (b) H. Usta,

- A. Facchetti and T. J. Marks, Acc. Chem. Res., 2011, 44, 501; (c) C. Wang, H. Dong, W. Hu, Y. Liu and D. Zhu, Chem. Rev., 2012, 112, 2208; (d) Y. Zhao, Y. Guo and Y. Liu, Adv. Mater., 2013, 25, 5372; (e) J. Mei, Y. Diao, A. Appleton, L. Fang and Z. Bao, J. Am. Chem. Soc., 2013, 135, 6724; (f) C. B. Nielsen, M. Turbiez and I. McCulloch, Adv. Mater., 2013, 25, 1859; (g) H. Sirringhaus, Adv. Mater., 2014, 26, 1319; (h) Z. Liu, G. Zhang, Z. Cai, X. Chen, H. Luo, Y. Li, J. Wang and D. Zhang, Adv. Mater., 2014, 26, 6965.
- 3 (a) Y. Li, Acc. Chem. Res., 2012, 45, 723; (b) Y. Lin, Y. Li and X. Zhan, Chem. Soc. Rev., 2012, 41, 4245.
- 4 C. Ego, D. Marsitzky, S. Becker, J. Zhang, A. Grimsdale, K. Müllen, J. MacKenzie, C. Silva and R. Friend, J. Am. Chem. Soc., 2003, 125, 437.
- 5 B. A. Jones, A. Facchetti, M. R. Wasielewski and T. J. Marks, J. Am. Chem. Soc., 2007, 129, 15259.
- 6 (a) H. E. Katz, A. J. Lovinger, J. Johnson, C. Kloc, T. Siegrist, W. Li, Y.-Y. Lin and A. Dodabalapur, Nature, 2000, 404, 478; (b) N. Sakai, J. Mareda, E. Vauthey and S. Matile, Chem. Commun., 2010, 46, 4225; (c) X. Zhan, A. Facchetti, S. Barlow, T. J. Marks, M. A. Ratner, M. R. Wasielewski and S. R. Marder, Adv. Mater., 2011, 23, 268; (d) F. Würthner and M. Stolte, Chem. Commun., 2011, 47, 5109; (e) Q. Meng and W. Hu, Phys. Chem. Chem. Phys., 2012, 14, 14152; (f) S. V. Bhosale, S. V. Bhosale and S. K. Bhargava, Org. Biomol. Chem., 2012, 10, 6455; (g) F. Doria, M. Nadai, G. Sattin, L. Pasotti, S. N. Richter and M. Freccero, Org. Biomol. Chem., 2012, 10, 3830; (h) F. Doria, C. M. Gallati and M. Freccero, Org. Biomol. Chem., 2013, 11, 7838; (i) F. Doria, I. Manet, V. Grande, S. Monti and M. Freccero, J. Org. Chem., 2013, 78, 8065; (j) X. Gao and Y. Hu, J. Mater. Chem. C, 2014, 2, 3099; (k) S.-L. Suraru and F. Würthner, Angew. Chem., Int. Ed., 2014, 53, 7428; (l) A. Das and S. Ghosh, Angew. Chem., Int. Ed., 2014, 53, 2038.
- 7 (a) B. J. Jung, N. J. Tremblay, M.-L. Yeh and H. E. Katz, Chem. Mater., 2011, 23, 568; (b) M. Sommer, J. Mater. Chem. C, 2014, 2, 3088.
- 8 (a) J. Chang, Q. Ye, K.-W. Huang, J. Zhang, Z.-K. Chen, J. Wu and C. Chi, Org. Lett., 2012, 14, 2964; (b) T. He, M. Stolte and F. Würthner, Adv. Mater., 2013, 25, 6951.
- 9 (a) X. Gao, C.-an Di, Y. Hu, X. Yang, H. Fan, F. Zhang, Y. Liu, H. Li and D. Zhu, J. Am. Chem. Soc., 2010, 132, 3697; (b) Y. Hu, X. Gao, C.-an Di, X. Yang, F. Zhang, Y. Liu, H. Li and D. Zhu, Chem. Mater., 2011, 23, 1204; (c) Y. Hu, Y. Qin, X. Gao, F. Zhang, C.-an Di, Z. Zhao, H. Li and D. Zhu, Org. Lett., 2012, 14, 292.
- 10 (a) S.-L. Suraru, U. Zschieschang, H. Klauk and F. Würthner, Chem. Commun., 2011, 47, 11504; (b) C. Li, C. Xiao, Y. Li and Z. Wang, Org. Lett., 2013, 15, 682; (c) J. Gao, Y. Li and Z. Wang, Org. Lett., 2013, 15, 1366; (d) L. Tan, Y. Guo, Y. Yang, G. Zhang, D. Zhang, G. Yu, W. Xu and Y. Liu, Chem. Sci., 2012, 3, 2530; (e) X. Chen, Y. Guo, L. Tan, G. Yang, Y. Li, G. Zhang, Z. Liu, W. Xu and D. Zhang, J. Mater. Chem. C, 2013, 1, 1087.
- 11 (a) H. Yan, Z. Chen, Y. Zheng, C. Newman, J. R. Quinn, F. Dötz, M. Kastler and A. Facchetti, Nature, 2009, 457, 679;

(b) Z. Chen, Y. Zheng, H. Yan and A. Facchetti, J. Am. Chem. Soc., 2009, 131, 8; (c) L. E. Polander, S. P. Tiwari, L. Pandey, B. M. Seifried, Q. Zhang, S. Barlow, C. Risko, J.-L. Brédas, B. Kippelen and S. R. Marder, Chem. Mater., 2011, 23, 3408; (d) Y. Fukutomi, M. Nakano, J.-Y. Hu, I. Osaka and K. Takimiya, J. Am. Chem. Soc., 2013, 135, 11445; (e) R. Steyrleuthner, R. D. Pietro, B. A. Collins, F. Polzer, S. Himmelberger, M. Schubert, Z. Chen, S. Zhang, A. Salleo, H. Ade, A. Facchetti and D. Neher, J. Am. Chem. Soc., 2014, 136, 4245.

Organic Chemistry Frontiers

- 12 F. Zhang, Y. Hu, T. Schuettfort, C.-an Di, X. Gao, C. R. McNeill, L. Thomsen, S. C. B. Mannsfeld, W. Yuan, H. Sirringhaus and D. Zhu, J. Am. Chem. Soc., 2013, 135,
- 13 (a) F. Doria, M. di Antonio, M. Benotti, D. Verga and M. Freccero, J. Org. Chem., 2009, 74, 8616; (b) H. Langhals and S. Kinzel, J. Org. Chem., 2010, 75, 7781; (c) C. Zhou, Y. Li, Y. Zhao, J. Zhang, W. Yang and Y. Li, Org. Lett., 2011, 13, 292.

- 14 (a) M. L. Tang, T. Okamoto and Z. Bao, J. Am. Chem. Soc., 2006, 128, 16002; (b) M. L. Tang, M. E. Roberts, J. J. Locklin, M. M. Ling, H. Meng and Z. Bao, Chem. Mater., 2006, 18, 6250.
- 15 C. Du, Y. Guo, Y. Liu, W. Qiu, H. Zhang, X. Gao, Y. Liu, T. Oi, K. Lu and G. Yu, Chem. Mater., 2008, 20, 4188.
- 16 D. S. Baranov, B. Gold, S. F. Vasilevsky and I. V. Alabugin, J. Org. Chem., 2013, 78, 2074.
- 17 X. Guo, F. S. Kim, M. J. Seger, S. A. Jenekhe and M. D. Watson, Chem. Mater., 2012, 24, 1434.
- 18 X. Gao, W. Qiu, X. Yang, Y. Liu, Y. Wang, H. Zhang, T. Qi, Y. Liu, K. Lu, C. Du, Z. Shuai, G. Yu and D. Zhu, Org. Lett., 2007, 9, 3917.
- 19 T. D. Hudnall and F. P. Gabbai, Chem. Commun., 2008, 4596
- 20 D. K. Hwang, R. R. Dasari, M. Fenoll, V. Alain-Rizzo, A. Dindar, J. W. Shim, N. Deb, C. Fuentes-Hernandez, S. Barlow, D. G. Bucknall, P. Audebert, S. R. Marder and B. Kippelen, Adv. Mater., 2012, 24, 4445.