# **Chemical Science**



## **EDGE ARTICLE**

View Article Online



Cite this: Chem. Sci., 2024, 15, 5525

d All publication charges for this article have been paid for by the Royal Society of Chemistry

Received 24th December 2023 Accepted 5th March 2024

DOI: 10.1039/d3sc06925a

rsc.li/chemical-science

# The superiority of Pd<sup>2+</sup> in CO<sub>2</sub> hydrogenation to formic acid†

Yanyan Wang, ab Minghua Dong, bc Shaopeng Li, bc Bingfeng Chen, bb Huizhen Liu b\*bc and Buxing Han b\*bc

The hydrogenation of CO<sub>2</sub> to formic acid is an essential subject since formic acid is a promising hydrogen storage material and a valuable commodity chemical. In this study, we report for the first time the hydrogenation of CO<sub>2</sub> to formic acid catalyzed by a Pd<sup>2+</sup> catalyst, Pd-V/AC-air. The catalyst exhibited extraordinary catalytic activity toward the hydrogenation of CO2 to formic acid. The TON and TOF are up to 4790 and 2825 h<sup>-1</sup>, respectively, representing the top level among reported heterogeneous Pd catalysts. By combining a study of first-principles density functional theory with experimental results, the superiority of Pd<sup>2+</sup> over Pd<sup>0</sup> was confirmed. Furthermore, the presence of V modified the electronic state of Pd<sup>2+</sup>, thus promoting the reaction. This study reports the effect of metal valence and electronic state on the catalytic performance for the first time and provides a new prospect for the design of an efficient heterogeneous catalyst for the hydrogenation of CO<sub>2</sub> to formic acid.

## Introduction

Nowadays, carbon dioxide chemistry has attracted extensive attention in academic and industrial communities, 1-3 since the greenhouse effect is becoming more and more serious. The catalytic hydrogenation of CO<sub>2</sub> to useful chemicals is one of the most effective measures to alleviate climate change and assist carbon recycling.4-8 Among all products from CO2 hydrogenation, formic acid (FA) is a valuable commodity chemical.9-11 As a less-toxic, nonflammable liquid with 4.4 wt% hydrogen, it is also regarded as a promising hydrogen storage material<sup>12,13</sup> since the chemically stored H2 in formic acid can be liberated in a controlled manner in the presence of appropriate catalysts, even at room temperature. 14-16 Moreover, the hydrogenation of CO<sub>2</sub> to FA is the first and an indispensable step in the reduction of CO2 to other chemicals, such as methanol and hydrocarbons. 17 There is no doubt that research on CO<sub>2</sub> hydrogenation to FA is an essential and promising subject.18

The hydrogenation of CO2 to FA involves a positive free energy ( $\Delta G = 33 \text{ kJ mol}^{-1}$ ), while the same reaction can proceed more readily in water with a negative free energy ( $\Delta G$  = −4 kJ mol<sup>-1</sup>). Similarly, the addition of a base can change the

equilibrium and significantly promote the reaction. Various catalysts have been reported for the hydrogenation of CO<sub>2</sub> to FA.20-28 Homogeneous metal complexes, especially Ru and Ir, 29-31 have been extensively studied and show excellent activity toward the hydrogenation of CO<sub>2</sub> to FA. However, the activity of heterogeneous catalysts lags a lot in spite of it showing obvious advantages in product separation and catalyst recycling.18 Therefore, there is great demand for heterogeneous catalysts with excellent activity, and it is certainly desirable to find special properties of heterogenous catalysts that affect the performance and study of the structure-activity relationship.

For the hydrogenation of CO<sub>2</sub> to FA, the most widely researched heterogeneous catalysts are supported Pd catalysts.32-36 As we all know, the catalytic performance of supported metal catalysts is largely determined by the electronic properties of the catalyst surface.37-39 The modification of the metal center40 and support41 can change the electronic properties of the catalyst surface. The introduction of a second metal could greatly improve the catalytic performance because of the electronic effect between two metals.42,43 Electron-rich Pd centers are created with the aid of neighboring Ag atoms in a PdAg catalyst, which boost the electronegativity of dissociated hydride species and thus facilitate the reaction. 44 A Pd@Ag alloy exhibited a turnover number of 2496 based on the quantity of all employed Pd atoms. A zeolite-encaged metallic PdMn catalyst exhibited extraordinary catalytic activity and durability in CO2 hydrogenation into formate due to ultrasmall metal clusters and electron-rich Pd surface resulting from the synergistic effect between Pd and Mn components, and the formate generation rate during CO<sub>2</sub> hydrogenation reached 2151 mol<sub>formate</sub> mol<sub>Pd</sub> h<sup>-1</sup> at 353 K.<sup>45</sup> It has been demonstrated that the introduction

<sup>&</sup>lt;sup>a</sup>National Narcotics Laboratory Beijing Regional Center, Beijing 100164, P. R. China <sup>b</sup>Beijing National Laboratory for Molecular Sciences, Key Laboratory of Colloid and Interface and Thermodynamics, CAS Research/Education Center for Excellence in Molecular Sciences, Institute of Chemistry, Chinese Academy of Sciences, Beijing 100190, China. E-mail: liuhz@iccas.ac.cn; hanbx@iccas.ac.cn

<sup>&#</sup>x27;School of Chemical Science, University of Chinese Academy of Sciences, Beijing 100049, China

<sup>†</sup> Electronic supplementary information (ESI) available. DOI: https://doi.org/10.1039/d3sc06925g

of an amine group to the support could also promote the reaction rate toward the hydrogenation of  $\mathrm{CO}_2$  to FA.  $^{46-48}$  The introduction of amine could increase the adsorption capacity of the catalyst to  $\mathrm{CO}_2$ . More importantly, it can change the electronic structure of the Pd center and put Pd into a positive state. Although it has been recognized that Pd in a positive state is beneficial to the reaction, reported catalysts are often prereduced to zero-valent palladium prior to use. It is unknown for the catalytic performance of Pd in a positive state, especially for divalent palladium.

In this study, we have synthesized Pd-V/AC-air through calcination of the Pd precursor supported on activated carbon (AC) in air, in which Pd is in divalent state. It exhibited extraordinary catalytic activity toward the hydrogenation of  $\rm CO_2$  to FA. The TON and TOF can be up to 4790 and 2825 h<sup>-1</sup>, respectively, both representing the top level among all the heterogeneous Pd catalysts. First-principles density functional theory (DFT) calculations show that the energy barrier for the reaction over PdO is lower than that over Pd<sup>0</sup>, which demonstrates the superiority of Pd<sup>2+</sup> for the hydrogenation of  $\rm CO_2$  to FA.

### Results and discussions

#### Synthesis and characterization of the catalyst

The Pd–V/AC–air catalyst was prepared by an impregnation method. It was obtained by impregnation of palladium(II) acetylacetonate and vanadium(IV)oxy acetylacetonate on AC and later calcined in air at 300 °C. The preparation of the Pd–V/AC–  $\rm H_2$  catalyst is similar except that the precursor was reduced in  $10\%H_2/Ar$  at 300 °C. The details and preparation of other catalysts are shown in the ESI.†

Fig. 1a shows the transmission electron microscopy (TEM) image of prepared Pd-V/AC-air, where the mean particle size is about 10 nm, similar to that of prepared Pd/AC-air, Pd/AC-H $_2$  and Pd-V/AC-H $_2$  (Fig. S1 $\dagger$ ). The crystalline structures of

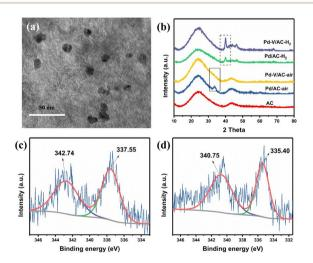


Fig. 1 (a) TEM image of the Pd-V/AC-air catalyst. (b) XRD patterns of various Pd heterogeneous catalysts. (c) XPS spectra of Pd for the Pd-V/AC-air catalyst. (d) XPS spectra of Pd for the Pd-V/AC-H<sub>2</sub> catalyst.

prepared Pd heterogeneous catalysts were characterized by Xray diffraction (XRD), and the results are displayed in Fig. 1b. The PdO diffraction peak at 33.7 is clearly visible for the Pd/ACair catalyst (PDF# 46-1107). The disappearance of the PdO diffraction peak in the Pd-V/AC-air catalyst may result from the partial occupation of oxygen by the introduced V. Pd-V/AC-H<sub>2</sub> and Pd/AC-H<sub>2</sub> catalysts show a Pd diffraction peak at 40.1 (PDF# 46-1043). X-ray photoelectron spectroscopy (XPS) measurements were used to study the surface electronic state of the Pd-V/AC-air and the Pd-V/AC-H<sub>2</sub> catalysts. For Pd-V/AC-air, peaks at 337.55 eV and 342.74 eV are attributed to  $Pd^{2+} 3d_{5/2}$  and  $Pd^{2+}$ 3d<sub>3/2</sub>, respectively (Fig. 1c).49 For Pd-V/AC-H<sub>2</sub>, peaks at 335.40 eV and 340.75 eV are attributed to  $Pd^0 3d_{5/2}$  and  $Pd^0 3d_{3/2}$ 2, respectively (Fig. 1d). These illustrate that Pd species in Pd-V/ AC-air exist in the state of Pd<sup>2+</sup>, whereas most palladium species have been reduced to Pd<sup>0</sup> in the Pd-V/AC-H<sub>2</sub> catalyst.<sup>49</sup> The XPS of Pd/AC-air and Pd/AC-H<sub>2</sub> were also analysed, and the results are displayed in Fig. S2.† Similar results were obtained, where the Pd species in Pd/AC-air exist in the state of Pd<sup>2+</sup>, whereas they are Pd<sup>0</sup> in the Pd/AC-H<sub>2</sub> catalyst. The ICP-AES suggests that the contents of palladium and vanadium in Pd-V/AC-air are 0.61% and 0.49%, respectively.

#### The superiority of Pd<sup>2+</sup>

The hydrogenation of CO2 to FA was carried out in a basic aqueous solution containing 1.0 M Na<sub>2</sub>CO<sub>3</sub> under a total pressure of 6.0 MPa  $(H_2/CO_2 = 1:1)$  at 120 °C over 12 h (Table 1). Pd-V/AC-air exhibited excellent catalytic performance. The TON and TOF of the FA can be up to 4790 and 2825  $h^{-1}$ , respectively (Table 1, entry 2). Both these values are superior to those of the reported heterogeneous Pd catalysts for the hydrogenation of CO<sub>2</sub> to FA (Table S1†). The catalytic performance of Pd/AC-air was also tested, and it showed much lower catalytic activity than Pd-V/AC-air, where the TON of FA is 2968 and the TOF is only 983  $h^{-1}$  (Table 1, entry 1). This shows that the introduction of V could improve the catalytic activity and enhance the reaction rate a lot in spite of the low activity of V/AC itself (Table 1, entry 6). Compared with the Pd/AC-H<sub>2</sub> catalyst, Pd/AC-air showed higher activity (Table 1, entries 1 and 3). Furthermore, the activity of Pd-V/AC-air is more than 20 times that of the Pd-V/AC-H<sub>2</sub> catalyst (Table 1, entries 2 and 4). These results demonstrate the superiority of Pd<sup>2+</sup> compared to the Pd<sup>0</sup> catalyst for the hydrogenation of CO2 to FA. Besides, we calcined Pd-V/AC-H<sub>2</sub> and obtained the catalyst Pd-V/AC-H<sub>2</sub>-air, and

Table 1 Hydrogenation of CO<sub>2</sub> to FA over various catalysts<sup>a</sup>

N $TOF^b$ Sel. (%)	TON	Pd valence	Catalyst	Entry
i8 983 >99	2968	+2	Pd/AC-air	1
0 2825 >99	4790	+2	Pd-V/AC-air	2
3 0 >99	143	0	Pd/AC-H <sub>2</sub>	3
.3 164 ≥99	143	0	Pd-V/AC-H <sub>2</sub>	4
7 — >99	2047	_	Pd-V/AC-H <sub>2</sub> -air	5
0 — —	0	_	V/AC	6
.3 0 >99 .3 164 ≥9 .7 — >99	143 143 2047	0	$\begin{array}{c} \text{Pd/AC-H}_2\\ \text{Pd-V/AC-H}_2\\ \text{Pd-V/AC-H}_2\text{-air} \end{array}$	3 4 5

 $<sup>^</sup>a$  Reaction conditions: catalyst (5 mg), 1.0 M Na<sub>2</sub>CO<sub>3</sub> (2 mL),  $P_{\rm H_2}$  (3 MPa),  $P_{\rm CO_2}$  (3 MPa), T (120 °C), t (12 h).  $^b$  TOF was calculated at 0.5 h.

**Edge Article Chemical Science** 

Pd-V/AC-H<sub>2</sub>-air exhibited much better catalytic performance than Pd-V/AC-H2 and the TON of HCOOH increased to 2047 (Table 1, entry 5), which identifies the active site for this catalytic system as Pd<sup>2+</sup>. For all the heterogeneous Pd catalysts tested in this research, the selectivity for FA was more than 99%, and no other product was detected in the reaction system.

Considering the good performance of Pd-V/AC-air, other reaction conditions were optimized. Na<sub>2</sub>CO<sub>3</sub> was proved to be the best additive base among those bases we checked (Table S2†). The effect of total pressure and pressure ratio of H<sub>2</sub>/CO<sub>2</sub> was also studied. When H<sub>2</sub> pressure is greater than 3 MPa, CO<sub>2</sub> pressure has little effect on the TON and TOF values. 3 MPa H<sub>2</sub> and 1 MPa CO2 are enough to obtain a satisfactory TON for FA (Table S3†).

To investigate electronic and structural information of the Pd species in heterogeneous Pd catalysts, X-ray absorption nearedge structure spectroscopy (XANES) and extended X-ray absorption fine structure spectroscopy (EXAFS) of Pd/AC-air, Pd-V/AC-air and Pd-V/AC-H2 were measured, and EXAFS fitting data are listed in Table S6.† As shown in Fig. 2a, the Kedge XANES spectra of Pd/AC-air and Pd-V/AC-air were found to resemble that of PdO. In the Pd K-edge Fourier-transformed EXAFS spectra, a peak at about 1.6 Å attributed to the Pd-O bond was observed for the Pd/AC-air and Pd-V/AC-air catalysts (Fig. 2c). Nevertheless, the K-edge XANES spectrum of the Pd-V/ AC-H<sub>2</sub> catalyst is similar to that of Pd foil (Fig. 2a), and the peak at about 2.5 Å, attributed to the Pd-Pd bond in the Pd K-edge Fourier-transformed EXAFS spectrum, was obvious (Fig. 2c). These results illustrate that the Pd species exist as Pd2+ in the Pd/AC-air and Pd-V/AC-air catalysts and as Pd<sup>0</sup> in the Pd-V/AC-H<sub>2</sub> catalyst, consistent with XPS results. It is noteworthy that there is a slight difference in the Pd white-line intensity between Pd/AC-air and Pd-V/AC-air (Fig. 2b). The Pd white-line intensity for Pd-V/AC-air is slightly lower than that for Pd/AC-air, which indicates a higher electron density of the Pd species in the Pd-V/

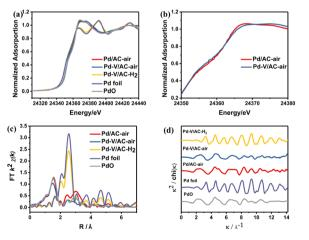


Fig. 2 (a) Normalized Pd K-edge XANES spectra of Pd/AC-air, Pd-V/ AC-air, Pd-V/AC-H2, Pd foil and PdO. (b) Extended spectra of normalized Pd K-edge XANES spectra of Pd/AC-air and Pd-V/AC-air. (c) Fourier transform of k<sup>2</sup>-weighted EXAFS spectra and (d) EXAFS oscillations of Pd/AC-air, Pd-V/AC-air, Pd-V/AC-H<sub>2</sub>, Pd foil and PdO at the Pd K-edge.

AC-air catalyst. The EXAFS fitting data of the Pd-V/AC-air catalyst demonstrates that there exists a Pd-O-V structure, which may result in the slightly higher electron density of the Pd species (Table S6 and Fig. S3†). The introduction of the second metal V modified the electronic environment of the Pd<sup>2+</sup> species and thus improved the catalytic performance toward the hydrogenation of CO2 to FA since V/AC has no catalytic activity (Table 1, entry 6).

#### DFT study

To better understand the superiority of the Pd<sup>2+</sup> catalyst over the Pd<sup>0</sup> catalyst, DFT calculations were performed. The most stable Pd (111) slab was chosen as the structural model for the Pd<sup>0</sup> catalyst, and the Pd<sup>2+</sup> catalyst was represented by the PdO (101) slab since the PdO (101) facet possesses the lowest surface energy among the four possible PdO facets (Fig. S4†).

Next, we probed the reaction energetics of the hydrogenation of CO<sub>2</sub> to FA, and the resulting potential energy diagram and schematic diagrams of transition states are shown in Fig. 3. The energies of studied intermediates and transition states are tabulated in Table S7.† In the case of the PdO (101) slab, the heterolytic dissociation of H2 occurs via TS1 with a barrier of 0.32 eV. Following this step, the adsorbed CO<sub>2</sub> is attacked by the hydride through TS2 with a barrier of 0.43 eV. Next, the adsorbed proton is transferred to the oxygen of the adsorbed HCOO\* and forms the adsorbed HCOOH\* through TS3. Finally, HCOOH\* desorbs from the PdO surface. In the case of the Pd (111) slab, the reaction pathway is similar except that the dissociation of H2 is neglected since the dissociation of H2 on the Pd surface is so easy that hydrogen atoms are assumed to adsorb on the surface directly.50 The results show that the ratedetermining step of the hydrogenation of CO2 to FA is the attack of the hydride on the adsorbed CO2. The barrier of the ratedetermining step on the PdO (101) slab (0.43 eV) is much lower than that on the Pd (111) slab (1.48 eV), and it is noticeable that the potential energy diagram of PdO (101) (Fig. 3, blue lines) is flatter than that of Pd (111) (Fig. 3, red lines). In this way, the hydrogenation of CO2 to FA is proved to be more efficient on PdO, and it further illustrates the superiority of Pd<sup>2+</sup> for the hydrogenation of CO<sub>2</sub> to FA.

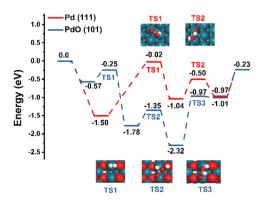


Fig. 3 Potential energy profiles for the hydrogenation of CO<sub>2</sub> to FA on the PdO (101) slab and Pd (111) slab. Structures of transition states are shown in insets. Blue: Pd; red: O; grey: C; white: H.

### Conclusions

In summary, we prepared a Pd2+ catalyst, Pd-V/AC-air, and it exhibited excellent catalytic performance toward the hydrogenation of CO<sub>2</sub> to FA. The TON and TOF can be up to 4790 and 2825 h<sup>-1</sup>, respectively, both of which are higher than those of the reported heterogeneous Pd catalysts. Furthermore, Pd-V/AC-air showed much higher activity than Pd-V/AC-H<sub>2</sub>, indicating the superiority of Pd2+ over Pd0. DFT calculations displayed that the rate-determining step of hydrogenation of CO2 to FA was the attack of the hydride on the adsorbed CO2, and the barrier of this step over PdO is much lower than that over Pd. In addition, the EXAFS illustrates that the introduction of V modifies the electronic structure of the Pd species and thus improves the catalytic performance. To the best of our knowledge, the important role of Pd<sup>2+</sup> in the hydrogenation of CO<sub>2</sub> to FA was demonstrated for the first time. This study provides guidelines for the design of a heterogeneous catalyst and a direction for further research into the hydrogenation of CO<sub>2</sub> to FA via heterogeneous catalyst.

## Data availability

Essential data are fully provided in the main text and ESI.† Further data in this study are available from corresponding authors upon a reasonable request.

## **Author contributions**

Yanyan Wang conceived and designed the project, which was supervised by Huizhen Liu and Buxing Han. Yanyan Wang conducted the majority of the experimental work. Minghua Dong designed and carried out all DFT calculations. The EXAFS measurement and data analysis were done by Minghua Dong, Shaopeng Li and Bingfeng Chen. Yanyan Wang and Minghua Dong prepared the manuscript. All authors discussed, commented on, and revised the manuscript.

#### Conflicts of interest

There are no conflicts to declare.

## Acknowledgements

This work was supported by the National Key Research and Development Program of China (2023YFA1506804) and the National Natural Science Foundation of China (22293012, 22179132, 22121002, and 22302209).

## Notes and references

- 1 R.-P. Ye, J. Ding, W. Gong, M. D. Argyle, Q. Zhong, Y. Wang, C. K. Russell, Z. Xu, A. G. Russell, Q. Li, M. Fan and Y.-G. Yao, CO<sub>2</sub> hydrogenation to high-value products *via* heterogeneous catalysis, *Nat. Commun.*, 2019, **10**, 5698–5712.
- 2 X. Jiang, X. Nie, X. Guo, C. Song and J. G. Chen, Recent Advances in Carbon Dioxide Hydrogenation to Methanol via Heterogeneous Catalysis, *Chem. Rev.*, 2020, **15**, 7984–8034.

- 3 W. Zhou, K. Cheng, J. Kang, C. Zhou, V. Subramanian, Q. Zhang and Y. Wang, New horizon in C1 chemistry: breaking the selectivity limitation in transformation of syngas and hydrogenation of CO<sub>2</sub> into hydrocarbon chemicals and fuels, *Chem. Soc. Rev.*, 2019, 48, 3193–3228.
- 4 X. Ye, C. Yang, X. Pan, J. Ma, Y. Zhang, Y. Ren, X. Liu, L. Li and Y. Huang, Highly Selective Hydrogenation of CO<sub>2</sub> to Ethanol via Designed Bifunctional Ir<sub>1</sub>-In<sub>2</sub>O<sub>3</sub> Single-Atom Catalyst, *J. Am. Chem. Soc.*, 2020, **142**, 19001–19005.
- 5 L. Ding, T. Shi, J. Gu, Y. Cui, Z. Zhang, C. Yang, T. Chen, M. Lin, P. Wang, N. Xue, L. Peng, X. Guo, Y. Zhu, Z. Chen and W. Ding, CO<sub>2</sub> Hydrogenation to Ethanol over Cu@Na-Beta, *Chem*, 2020, 6, 2673–2689.
- 6 C. Wang, E. Guan, L. Wang, X. Chu, Z. Wu, J. Zhang, Z. Yang, Y. Jiang, L. Zhang, X. Meng, B. C. Gates and F. S. Xiao, Product Selectivity Controlled by Nanoporous Environments in Zeolite Crystals Enveloping Rhodium Nanoparticle Catalysts for CO<sub>2</sub> Hydrogenation, *J. Am. Chem. Soc.*, 2019, 141, 8482–8488.
- 7 L. Wang, E. Guan, Y. Wang, L. Wang, Z. Gong, Y. Cui, X. Meng, B. C. Gates and F. S. Xiao, Silica accelerates the selective hydrogenation of CO<sub>2</sub> to methanol on cobalt catalysts, *Nat. Commun.*, 2020, 11, 1033–1041.
- 8 K. W. Ting, T. Toyao, S. M. A. H. Siddiki and K.-I. Shimizu, Low-Temperature Hydrogenation of CO<sub>2</sub> to Methanol over Heterogeneous TiO<sub>2</sub>-Supported Re Catalysts, *ACS Catal.*, 2019, **9**, 3685–3693.
- 9 G. H. Gunasekar, K. Park, K.-D. Jung and S. Yoon, Recent developments in the catalytic hydrogenation of CO<sub>2</sub> to formic acid/formate using heterogeneous catalysts, *Inorg. Chem. Front.*, 2016, 3, 882–895.
- 10 Y. Wang, Y. Liu, L. Tan, X. Lin, Y. Fang, X. F. Lu, Y. Hou, G. Zhang and S. Wang, Confining ultrafine Pt nanoparticles on In2O3 nanotubes for enhanced selective methanol production by CO<sub>2</sub> hydrogenation, *J. Mater. Chem. A*, 2023, 11, 26804–26811.
- 11 X. Lin, S. Wang, W. Tu, Z. Hu, Z. Ding, Y. Hou, R. Xu and W. Dai, MOF-derived hierarchical hollow spheres composed of carbon-confined Ni nanoparticles for efficient CO<sub>2</sub> methanation, *Catal. Sci. Technol.*, 2019, **9**, 731–738.
- 12 K. Sordakis, C. Tang, L. K. Vogt, H. Junge, P. J. Dyson, M. Beller and G. Laurenczy, Homogeneous Catalysis for Sustainable Hydrogen Storage in Formic Acid and Alcohols, Chem. Rev., 2018, 118, 372-433.
- 13 Z. Li and Q. Xu, Metal-Nanoparticle-Catalyzed Hydrogen Generation from Formic Acid, *Acc. Chem. Res.*, 2017, **50**, 1449–1458.
- 14 D. Mellmann, P. Sponholz, H. Junge and M. Beller, Formic acid as a hydrogen storage material development of homogeneous catalysts for selective hydrogen release, *Chem. Soc. Rev.*, 2016, 45, 3954–3988.
- 15 J.-M. Yan, S.-J. Li, S.-S. Yi, B.-R. Wulan, W.-T. Zheng and Q. Jiang, Anchoring and Upgrading Ultrafine NiPd on Room-Temperature-Synthesized Bifunctional NH<sub>2</sub>-N-rGO toward Low-Cost and Highly Efficient Catalysts for Selective Formic Acid Dehydrogenation, *Adv. Mater.*, 2018, 30, 1703038.

- 16 W. Hong, M. Kitta, N. Tsumori, Y. Himeda, T. Autrey and Q. Xu, Immobilization of highly active bimetallic PdAu nanoparticles onto nanocarbons for dehydrogenation of formic acid, *J. Mater. Chem. A*, 2019, 7, 18835–18839.
- 17 M. D. Porosoff, B. Yan and J. G. Chen, Catalytic reduction of CO<sub>2</sub> by H<sub>2</sub> for synthesis of CO, methanol and hydrocarbons: challenges and opportunities, *Energy Environ. Sci.*, 2016, 9, 62–73.
- 18 Q. Liu, X. Yang, L. Li, S. Miao, Y. Li, Y. Li, X. Wang, Y. Huang and T. Zhang, Direct catalytic hydrogenation of CO<sub>2</sub> to formate over a Schiff-base-mediated gold nanocatalyst, *Nat. Commun.*, 2017, 8, 1407.
- 19 S. Moret, P. J. Dyson and G. Laurenczy, Direct synthesis of formic acid from carbon dioxide by hydrogenation in acidic media, *Nat. Commun.*, 2014, 5, 4017–4023.
- 20 T. Zhao, X. Hu, Y. Wu and Z. Zhang, Hydrogenation of CO<sub>2</sub> to Formate with H<sub>2</sub>: Transition Metal Free Catalyst Based on a Lewis Pair, *Angew. Chem., Int. Ed.*, 2019, **58**, 722–726.
- 21 H.-K. Lo, I. Thiel and C. Coperet, Efficient CO<sub>2</sub> Hydrogenation to Formate with Immobilized Ir-Catalysts Based on Mesoporous Silica Beads, *Chem.-Eur. J.*, 2019, **25**, 9443–9446.
- 22 Z. Li, T. M. Rayder, L. Luo, J. A. Byers and C.-K. Tsung, Aperture-Opening Encapsulation of a Transition Metal Catalyst in a Metal-Organic Framework for CO<sub>2</sub> Hydrogenation, J. Am. Chem. Soc., 2018, 140, 8082–8085.
- 23 J. A. Laureanti, G. W. Buchko, S. Katipamula, Q. Su, J. C. Linehan, O. A. Zadvornyy, J. W. Peters and M. O'Hagan, Protein Scaffold Activates Catalytic CO<sub>2</sub> Hydrogenation by a Rhodium Bis(diphosphine) Complex, ACS Catal., 2019, 9, 620–625.
- 24 G. Liu, P. Poths, X. Zhang, Z. Zhu, M. Marshall, M. Blankenhorn, A. N. Alexandrova and K. H. Bowen, CO<sub>2</sub> Hydrogenation to Formate and Formic Acid by Bimetallic Palladium-Copper Hydride Clusters, *J. Am. Chem. Soc.*, 2020, 142, 7930–7936.
- 25 S. Coufourier, Q. G. Gaillard, J.-F. Lohier, A. Poater, S. Gaillard and J.-L. Renaud, Hydrogenation of CO<sub>2</sub>, Hydrogenocarbonate, and Carbonate to Formate in Water using Phosphine Free Bifunctional Iron Complexes, ACS Catal., 2020, 10, 2108–2116.
- 26 K. Niu, L. Chen, J. Rosen and J. Björk, CO<sub>2</sub> Hydrogenation with High Selectivity by Single Bi Atoms on MXenes Enabled by a Concerted Mechanism, *ACS Catal.*, 2024, 14, 1824–1833.
- 27 G. Ji, C. Li, B. Fan, G. Wang, Z. Sun, M. Jiang, L. Ma, L. Yan and Y. Ding, Single Ru-P Site Catalyst Coupling N Sites in a Flexible Polymeric Framework for Efficient CO<sub>2</sub> Hydrogenation to Formate, ACS Catal., 2024, 14, 1595–1607.
- 28 V. Mehar, W. Liao, M. Mahapatra, R. Shi, H. Lim, I. Barba-Nieto, A. Hunt, I. Waluyo, P. Liu and J. A. Rodriguez, Morphology Dependent Reactivity of CsOx Nanostructures on Au(111): Binding and Hydrogenation of CO<sub>2</sub> to HCOOH, ACS Nano, 2023, 17, 22990–22998.
- 29 D. P. Estes, M. Leutzsch, L. Schubert, A. Bordet and W. Leitner, Effect of Ligand Electronics on the Reversible Catalytic Hydrogenation of CO<sub>2</sub> to Formic Acid Using

- Ruthenium Polyhydride Complexes: A Thermodynamic and Kinetic Study, *ACS Catal.*, 2020, **10**, 2990–2998.
- 30 R. Kanega, N. Onishi, D. J. Szalda, M. Z. Ertem, J. T. Muckerman, E. Fujita and Y. Himeda, CO<sub>2</sub> Hydrogenation Catalysts with Deprotonated Picolinamide Ligands, ACS Catal., 2017, 7, 6426–6429.
- 31 A. Weilhard, M. I. Qadir, V. Sans and J. Dupont, Selective CO<sub>2</sub> Hydrogenation to Formic Acid with Multifunctional Ionic Liquids, *ACS Catal.*, 2018, **8**, 1628–1634.
- 32 Z. Zhang, L. Zhang, M. J. Hülsey and N. Yan, Zirconia phase effect in Pd/ZrO<sub>2</sub> catalyzed CO<sub>2</sub> hydrogenation into formate, *Mol. Catal.*, 2019, 475, 110461.
- 33 C. Mondelli, B. Puertolas, M. Ackermann, Z. Chen and J. Perez-Ramirez, Enhanced Base-Free Formic Acid Production from CO<sub>2</sub> on Pd/g-C<sub>3</sub>N<sub>4</sub> by Tuning of the Carrier Defects, *ChemSusChem*, 2018, **11**, 2859–2869.
- 34 Y. Wu, Y. Zhao, H. Wang, B. Yu, X. Yu, H. Zhang and Z. Liu, 110th Anniversary: Ionic Liquid Promoted CO<sub>2</sub> Hydrogenation to Free Formic Acid over Pd/C, *Ind. Eng. Chem. Res.*, 2019, **58**, 6333–6339.
- 35 J. F. Qu, S. Q. Li, Z. Y. Deng, J. D. Hu, X. G. Yang, Y. H. Cai, F. Du, B. L. Zhong, C. M. Li and Q. M. Sun, Charge polarization-modulated Pd-Ni(OH)<sub>2</sub> hybrids in mesoporous silica SBA-15 for efficient low-temperature CO<sub>2</sub> hydrogenation to formate, *Chem. Eng. J.*, 2023, **467**, 143405.
- 36 X. Xiao, J. J. Gao, S. B. Xi, S. Lim, A. K. W. Peng, A. Borgna, W. Chu and Y. Liu, Experimental and in situ DRIFTs studies on confined metallic copper stabilized Pd species for enhanced CO<sub>2</sub> reduction to formate, *Appl. Catal., B*, 2022, 309, 121239.
- 37 W. Zhang, L. Wang, H. Liu, Y. Hao, H. Li, M. U. Khan and J. Zeng, Integration of Quantum Confinement and Alloy Effect to Modulate Electronic Properties of RhW Nanocrystals for Improved Catalytic Performance toward CO<sub>2</sub> Hydrogenation, *Nano Lett.*, 2017, 17, 788–793.
- 38 S. Bai, Q. Shao, Y. Feng, L. Bu and X. Huang, Highly Efficient Carbon Dioxide Hydrogenation to Methanol Catalyzed by Zigzag Platinum-Cobalt Nanowires, *Small*, 2017, 131604311.
- 39 K. Mori, T. Taga and H. Yamashita, Isolated Single-Atomic Ru Catalyst Bound on a Layered Double Hydroxide for Hydrogenation of  ${\rm CO_2}$  to Formic Acid, *ACS Catal.*, 2017, 7, 3147–3151.
- 40 K. Mori, H. Hata and H. Yamashita, Interplay of Pd ensemble sites induced by GaOx modification in boosting CO<sub>2</sub> hydrogenation to formic acid, *Appl. Catal., B*, 2023, 320, 122022.
- 41 J. Zhang, W. Liao, H. Zheng, Y. Zhang, L. Xia, B.-T. Teng, J.-Q. Lu, W. Huang and Z. Zhang, Morphology-engineered highly active and stable Pd/TiO<sub>2</sub> catalysts for CO<sub>2</sub> hydrogenation into formate, *J. Catal.*, 2022, **405**, 152–163.
- 42 C. Wu, M. W. Luo, Y. J. Zhao, S. P. Wang, A. Zavabeti, P. Y. Xiao and G. K. Li, CO<sub>2</sub> hydrogenation using MOFs encapsulated PdAg nano-catalysts for formate production, *Chem. Eng. J.*, 2023, 475, 146411.
- 43 S. Li, M. Dong, M. Peng, Q. Mei, Y. Wang, J. Yang, Y. Yang, B. Chen, S. Liu, D. Xiao, H. Liu, D. Ma and B. Han, Crystal-phase engineering of PdCu nanoalloys facilitates selective

hydrodeoxygenation at room temperature, Innovation, 2022, 3, 100189.

**Chemical Science** 

- 44 K. Mori, T. Sano, H. Kobayashi and H. Yamashita, Surface Engineering of a Supported PdAg Catalyst for Hydrogenation of CO<sub>2</sub> to Formic Acid: Elucidating the Active Pd Atoms in Alloy Nanoparticles, J. Am. Chem. Soc., 2018, 140, 8902-8909.
- 45 Q. Sun, B. W. J. Chen, N. Wang, Q. He, A. Chang, C. M. Yang, H. Asakura, T. Tanaka, M. J. Hulsey, C. H. Wang, J. Yu and N. Yan, Zeolite-Encaged Pd-Mn Nanocatalysts for CO2 Hydrogenation and Formic Acid Dehydrogenation, Angew. Chem., Int. Ed., 2020, 59, 20183-20191.
- 46 S. Masuda, K. Mori, Y. Kuwahara and H. Yamashita, PdAg nanoparticles supported on resorcinol-formaldehyde polymers containing amine groups: the promotional effect of phenylamine moieties on CO2 transformation to formic acid, J. Mater. Chem. A, 2019, 7, 16356-16363.

- 47 S. Masuda, K. Mori, Y. Futamura and H. Yamashita, PdAg Nanoparticles Supported on Functionalized Mesoporous Carbon: Promotional Effect of Surface Amine Groups in Reversible Hydrogen Delivery/Storage Mediated by Formic Acid/CO<sub>2</sub>, ACS Catal., 2018, 8, 2277-2285.
- 48 K. Mori, S. Masuda, H. Tanaka, K. Yoshizawa, M. Che and H. Yamashita, Phenylamine-functionalized mesoporous silica supported PdAg nanoparticles: a dual heterogeneous catalyst for formic acid/CO2-mediated chemical hydrogen delivery/storage, Chem. Commun., 2017, 53, 4677-4680.
- 49 Y. Wang, B. Chen, S. Liu, X. Shen, S. Li, Y. Yang, H. Liu and B. Han, Methanol Promoted Palladium-Catalyzed Amine Formylation with CO2 and H2 by the Formation of HCOOCH<sub>3</sub>, ChemCatChem, 2018, 10, 5124-5127.
- 50 W. Dong, G. Kresse and J. Hafner, Dissociative adsorption of H<sub>2</sub> on the Pd(111) surface, J. Mol. Catal. A: Chem., 1997, 119, 69-76.