# Chemical Science

# **EDGE ARTICLE**

Check for updates

Cite this: Chem. Sci., 2021, 12, 7758

o All publication charges for this article have been paid for by the Royal Society of Chemistry

## Nickel-catalyzed asymmetric reductive crosscoupling of $\alpha$ -chloroesters with (hetero)aryl iodides\*

Travis J. DeLano,<sup>a</sup> Sara E. Dibrell, 🗅 ‡<sup>a</sup> Caitlin R. Lacker, 🗅 ‡<sup>a</sup> Adam R. Pancoast, 🗅 <sup>b</sup> Kelsey E. Poremba,<sup>a</sup> Leah Cleary,<sup>a</sup> Matthew S. Sigman <sup>b</sup> and Sarah E. Reisman <sup>b</sup>\*<sup>a</sup>

An asymmetric reductive cross-coupling of  $\alpha$ -chloroesters and (hetero)aryl iodides is reported. This nickelcatalyzed reaction proceeds with a chiral BiOX ligand under mild conditions, affording *a*-arylesters in good yields and enantioselectivities. The reaction is tolerant of a variety of functional groups, and the resulting products can be converted to pharmaceutically-relevant chiral building blocks. A multivariate linear regression model was developed to quantitatively relate the influence of the  $\alpha$ -chloroester substrate and ligand on enantioselectivity.

### Introduction

Received 9th February 2021

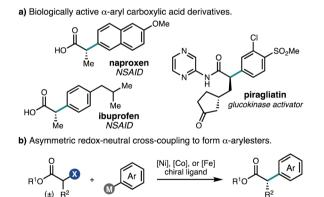
Accepted 24th April 2021

DOI: 10.1039/d1sc00822f

rsc.li/chemical-science

Carboxylic acid derivatives containing  $\alpha$ -aryl stereogenic centers are useful synthetic building blocks and are found in a number of biologically active compounds, including non-steroidal antiinflammatory drugs such as naproxen and ibuprofen (Fig. 1a). Often these compounds are synthesized in enantioenriched form by chiral resolution or through the use of chiral auxiliaries.<sup>1</sup> In order to streamline the synthesis of such compounds, there has been significant effort aimed at the development of enantioselective transition metal-catalyzed enolate arylation reactions.<sup>2</sup> A challenge of this approach is the need for a strong base, which can give rise to racemization of the newly formed stereocenter under the reaction conditions. To address this challenge, several teams have investigated the cross-coupling of α-halo carbonyl compounds with aryl nucleophiles using chiral Ni, Co, or Fe catalysts,3-5 which can proceed under mild conditions to give products with good levels of enantiomeric excess (Fig. 1b).

As an alternative approach to enantioenriched  $\alpha$ -aryl carboxylic acids, we envisioned developing a Ni-catalyzed asymmetric reductive cross-coupling of a-chloroesters with (hetero)aryl iodides. Such cross-electrophile couplings have emerged as versatile methods for  $C(sp^2)-C(sp^3)$  bond formation. One advantage over traditional cross-coupling reactions is that no pre-generated organometallic reagents are required, which can improve the functional group tolerance. In this context, our laboratory has developed Ni-catalyzed enantioselective crosselectrophile couplings for a range of electrophile pairs.<sup>6</sup> In the racemic sense, early studies by Durandetti and coworkers established that Ni catalyzes the reductive cross-coupling of achloroesters and aryl iodides using either Mn<sup>0</sup> or electrochemical reduction to turn over the catalyst;<sup>7,8</sup> however, the scope of investigations were limited to methyl 2-chloropropanoate and methyl 2-chloroacetate. As we were completing our own investigations,9 Mao, Walsh, and





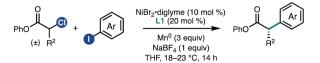


Fig. 1 Enantioenriched  $\alpha$ -aryl carboxylic acid derivatives.

X = CI, Br



View Article Online

View Journal | View Issue

<sup>&</sup>quot;The Warren and Katharine Schlinger Laboratory for Chemistry and Chemical Engineering, Division of Chemistry and Chemical Engineering, California Institute of Technology, Pasadena, California 91125, USA. E-mail: reisman@caltech.edu

<sup>&</sup>lt;sup>b</sup>Department of Chemistry, University of Utah, 315 South 1400 East, Salt Lake City, Utah 84112, USA

<sup>(</sup>ESI) available. † Electronic supplementary information See DOI: 10.1039/d1sc00822f

<sup>‡</sup> These authors contributed equally to this manuscript.

#### **Edge Article**

coworkers reported a Ni-catalyzed asymmetric coupling of  $\alpha$ chloroesters and aryl iodides using a metallaphotoredox approach.<sup>10</sup> Here, we report the development of a nickelcatalyzed enantioselective reductive cross-coupling between  $\alpha$ chloroesters and a variety of aryl and heteroaryl iodides (Fig. 1c). This system performs particularly well for  $\beta$ -branched substrates, providing access to  $\alpha$ -aryl carboxylic acid derivatives that are both difficult to prepare and underrepresented in reported methods. Additionally, multivariate linear regression (MLR) informs how steric matching between the ligand and substrate controls the enantioselectivity observed for the reaction.

#### **Results and discussion**

We began our study by investigating the coupling between phenyl 2-chloropropanoate (1a) and pyridyl iodide 2a. An initial evaluation of reaction parameters identified the BiOX family of ligands as most promising for this transformation, using NiBr<sub>2</sub>·diglyme as the Ni source, THF as the solvent, and Mn<sup>0</sup> as the terminal reductant (Table 1, entry 1). The use of NaBF<sub>4</sub> (1.0 equiv.) as an additive was found to be critical for the formation

Table 1 Effects of reaction parameters <sup>a</sup>			
PhO'	OMe Me (10 mol %) L1 (20 mol %) L1 (20 mol %) Mn <sup>0</sup> (3 equiv) NaBF <sub>4</sub> (1 equiv) NaBF <sub>4</sub> (1 equiv) THF, 18–23 °C, 14 h	PhO i Me 3a	OMe N
Entry	Deviation from standard conditions	$\operatorname{Yield}^{b}(\%)$	ee <sup>c</sup> (%)
1	None	92	86
2	No NaBF <sub>4</sub>	0	_
3	L2 instead of L1	62	76
4	L3 instead of L1	89	70
5	L4 instead of L1	0	_
6	10 mol% <b>L1</b>	81	83
7	12 mol% L1	83	85
8	Zn <sup>0</sup> instead of Mn <sup>0</sup>	29	81
9	TDAE instead of Mn <sup>0</sup>	0	—
10	DMA instead of THF	67	84
11	1,4-Dioxane instead of THF	0	—
12	Methyl ester	40	84
13	<i>t</i> -Butyl ester	20	89
14	1 equiv. 2a	85	84
15	4 instead of 2a	10	84
16	5 instead of 1a	0	—
17	No NiBr₂∙diglyme	0	—
18	No L1	0	—
19	No Mn <sup>0</sup>	0	—
F	$ \begin{array}{c} \begin{array}{c} \begin{array}{c} \\ \\ \end{array} \\ \end{array} \\ \begin{array}{c} \\ \end{array} \\ \end{array} \\ \begin{array}{c} \\ \\ \end{array} \\ \end{array} \\ \begin{array}{c} \\ \\ \\ \end{array} \\ \end{array} \\ \begin{array}{c} \\ \\ \\ \\ \end{array} \\ \begin{array}{c} \\ \\ \\ \\ \\ \end{array} \\ \begin{array}{c} \\ \\ \\ \\ \\ \\ \end{array} \\ \begin{array}{c} \\ \\ \\ \\ \\ \\ \\ \end{array} \\ \begin{array}{c} \\ \\ \\ \\ \\ \\ \\ \end{array} \\ \begin{array}{c} \\ \\ \\ \\ \\ \\ \\ \\ \end{array} \\ \begin{array}{c} \\ \\ \\ \\ \\ \\ \\ \\ \end{array} \\ \begin{array}{c} \\ \\ \\ \\ \\ \\ \\ \\ \end{array} \\ \begin{array}{c} \\ \\ \\ \\ \\ \\ \\ \\ \end{array} \\ \begin{array}{c} \\ \\ \\ \\ \\ \\ \\ \\ \end{array} \\ \begin{array}{c} \\ \\ \\ \\ \\ \\ \\ \\ \end{array} \\ \begin{array}{c} \\ \\ \\ \\ \\ \\ \\ \\ \end{array} \\ \begin{array}{c} \\ \\ \\ \\ \\ \\ \\ \end{array} \\ \begin{array}{c} \\ \\ \\ \\ \\ \\ \\ \\ \end{array} \\ \begin{array}{c} \\ \\ \\ \\ \\ \\ \\ \\ \end{array} \\ \begin{array}{c} \\ \\ \\ \\ \\ \\ \\ \\ \end{array} \\ \begin{array}{c} \\ \\ \\ \\ \\ \\ \\ \end{array} \\ \begin{array}{c} \\ \\ \\ \\ \\ \\ \\ \end{array} \\ \begin{array}{c} \\ \\ \\ \\ \\ \\ \end{array} \\ \begin{array}{c} \\ \\ \\ \\ \\ \\ \end{array} \\ \begin{array}{c} \\ \\ \\ \end{array} \\ \end{array} \\ \begin{array}{c} \\ \\ \\ \end{array} \\ \begin{array}{c} \\ \\ \\ \end{array} \\ \end{array} \\ \begin{array}{c} \\ \\ \\ \end{array} \\ \end{array} \\ \begin{array}{c} \\ \\ \\ \end{array} \\ \end{array} \\ \begin{array}{c} \\ \\ \end{array} \\ \end{array} \\ \begin{array}{c} \\ \\ \\ \end{array} \\ \end{array} \\ \begin{array}{c} \\ \\ \\ \end{array} \\ \end{array} \\ \end{array} \\ \begin{array}{c} \\ \\ \end{array} \\ \end{array} \\ \end{array} \\ \begin{array}{c} \\ \\ \end{array} \\ \end{array} \\ \end{array} \\ \begin{array}{c} \\ \\ \end{array} \\ \end{array} \\ \end{array} \\ \end{array} \\ \begin{array}{c} \\ \\ \end{array} $	OMe PhO 5	, Br le

<sup>*a*</sup> Reactions conducted in duplicate on 0.2 mmol scale. <sup>*b*</sup> Determined by <sup>1</sup>H NMR analysis using 1,1,2,2-tetrachloroethane as an internal standard. <sup>*c*</sup> Determined by SFC using a chiral stationary phase. TDAE = tetrakis(dimethylamino)ethylene.

of **3a** (entry 2).<sup>11</sup> BiOX ligands with branched alkyl substituents were found to perform best, with 4-heptylBiOX (**L1**) giving the highest combination of yield and enantioselectivity (entries 3 and 4). Replacing the BiOX alkyl substituent with a phenyl (**L4**) resulted in loss of reactivity (entry 5).<sup>12</sup> The ligand loading could be lowered with a modest reduction in both yield and ee (entries 6 and 7).

 $Zn^{0}$  proved less effective than  $Mn^{0}$  as a reductant (entry 8) and use of TDAE failed to afford any of the desired product (entry 9). Whereas the reaction performed reasonably well in DMA, no reaction was observed in 1,4-dioxane, a solvent previously applied to other [L1·Ni]-catalyzed asymmetric reductive coupling reactions (entries 10 and 11).6d,e Use of the methyl or tert-butyl esters instead of the phenyl ester gave coupled product in similar enantioselectivity but reduced yields (entries 12 and 13). The amount of 2a could be reduced to 1.0 equiv. with only a slight decrease in the yield of 3a (entry 14). When pyridyl bromide 4 was employed instead of 2a, substantially lower yields of 3a were obtained (entry 15), while use of  $\alpha$ -bromoester 5 failed to give any of the desired product and was recovered unreacted (entry 16). Control experiments confirmed that nickel, ligand, and Mn<sup>o</sup> are all required for product formation (entries 17-19). We note that these conditions offer some potential advantages over the metallaphotoredox reductive coupling:10 (1) the use of only 1.5 equiv. of aryl halide coupling partner (vs. 3.0 equiv.); (2) the use of an easy-tofunctionalize ester derived from inexpensive phenol (vs. 2,2,3trimethylbutanol); (3) the use of an inexpensive terminal reductant (Mn<sup>0</sup> vs. Hantzsch ester); and (4) shorter reaction times (14 vs. 48 h).

To investigate the scope of the reaction, a series of aryl iodides were coupled with **1a** under standard conditions (Fig. 2). The reaction tolerates both electron-rich (**3g** and **3k**) and electron-poor (**3c** and **3e**) aryl iodides, as well as heteroaryl iodides (**3a**, **3d**, and **3j**). Protected heteroatoms (**3j** and **3k**) and an aryl chloride (**3i**) were tolerated, giving enantioenriched products poised for further elaboration. Whereas *para*- and *meta*-tolyl substrates **3g** and **3h** coupled efficiently, *ortho*-tolyl iodide resulted in significantly reduced yield and enantioselectivity.<sup>13</sup> Analysis of this series of substrates suggests that the reaction is relatively insensitive to the electronic properties of the arene.

In contrast to the aryl iodides, the enantioselectivity of the reaction was found to be quite sensitive to the structure of the  $\alpha$ -chloroesters (Fig. 3). For a series of substrates where the  $\alpha$ -substituent is changed from methyl (**3a**) to ethyl (**6a**) to isopropyl (**6b**), the ee of the product increased from 85% to 88% to 96%, respectively. A similar trend was observed in the formation of **3b**, **6c**, and **6d**. The  $\alpha$ -iso-propyl chloroester **1c** can be coupled with a variety of aryl iodides to give the corresponding  $\alpha$ -arylesters in good yield and uniformly high ee (**6b**, **6d**, **6e**, **6k**, and **6l**). Similar yields and ee were obtained with the  $\alpha$ -cyclopentyl and  $\alpha$ -cyclohexyl substituents (**6g** and **6h**). Using the  $\alpha$ -chloroester derived from L-isoleucine (**1f**), either the *S*,*S*-or *R*,*S*-diastereomer (**6i** and **6j**) could be obtained simply by changing the enantiomer of **L1** that was used, demonstrating that products with vicinal stereogenic centers can be prepared

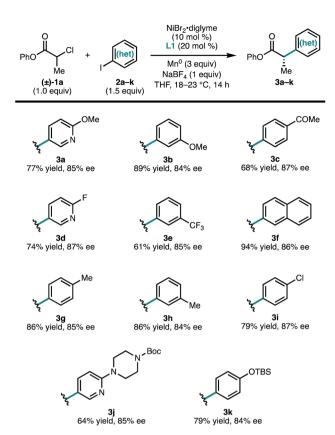


Fig. 2 Scope of (hetero)aryl iodides. Reactions conducted on 0.2 mmol scale. Isolated yields are provided; ee was determined by SFC using a chiral stationary phase.

with catalyst control over the configuration of the  $\alpha$ -carbon. We note that, qualitatively, the increase in enantioselectivity moving from  $\alpha$ -methyl to  $\alpha$ -iso-propyl does not come at the expense of yield, in contrast to related transformations.<sup>6d,14</sup> However, this trend did not hold true for the  $\alpha$ -*tert*-butyl- $\alpha$ chloroester: in this case, the cross-coupled product **6f** was not observed when **L1** was employed. By using **L2**, a ligand with a smaller steric profile, **6f** could be formed in 16% yield and 89% ee. We note that in the related photoredox coupling reported by Walsh and Mao, the introduction of  $\beta$ -branching did not lead to higher enantioselectivity.<sup>10</sup>

Given that the enantioselectivity improves as a function of the size of the  $\alpha$ -substituent, we hypothesized that a synergistic interaction between the substrate and the ligand may be at play. In order to quantify this, we used statistical modelling of substrate/ligand features with the observed enantioselectivity by evaluating a matrix of six  $\alpha$ -chloroesters with five BiOX ligands.<sup>15</sup> Utilizing a workflow previously reported by one of our labs,<sup>16,17</sup> conformers with a 2.4 kcal mol<sup>-1</sup> energy range were identified *via* a conformational search using the OPLS3e force field (see ESI for details<sup>†</sup>).<sup>18</sup> Each conformer was then submitted to DFT level geometry optimization, followed by single point energy calculations of the optimized structures at the M06-2x/ def2-TZVP level of theory.<sup>19,20</sup> Various molecular features, including Boltzmann-weighted descriptors, were acquired from these optimized structures.<sup>16</sup> The ensuing library was then split

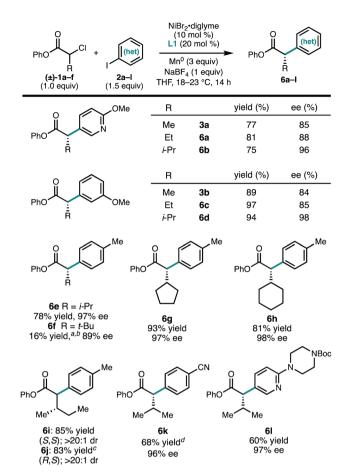
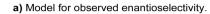


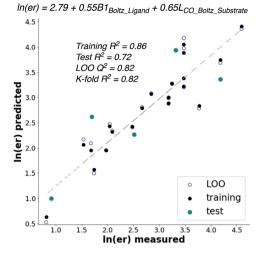
Fig. 3 Scope of  $\alpha$ -chloroesters. Reactions were conducted on 0.2 mmol scale. Isolated yields are provided; ee was determined by SFC using a chiral stationary phase. <sup>a</sup>Determined by <sup>1</sup>H NMR. <sup>b</sup>L2 was used. <sup>c</sup>(S,S)-L1 was used. <sup>d</sup>Reaction time was 48 h.

into a training set (20 points) and a test set (5 points) by an automated process<sup>21</sup> using a test ratio of 0.20. Using both the experimental ee (expressed as ln(er)) and the computationally derived molecular features, a forward stepwise linear regression algorithm was used to yield a statistical model (Fig. 4a).<sup>22</sup>

The resulting statistical model reveals a clear correlation between the observed enantioselectivity and the Boltzmannweighted minimum width (*B*1) of the ligand and the Boltzmann-weighted length (*L*, down the C–CO axis) of the substrate (Fig. 4b). The statistics of the model indicate a high level of accuracy ( $R^2 = 0.86$ ) and the model robustness is also high as indicated by cross-validations (leave-one-out (LOO)  $Q^2 =$ 0.82 and K-fold = 0.82). The model indicates that steric matching between the catalyst and substrate is responsible for high selectivity, as evidenced by the fact that the ligand with the largest Boltzmann *B*1 value (**L**1) and the  $\alpha$ -chloroester with the largest Boltzmann *L* value (**6h**) give the best selectivity while those with the smallest values give poorer selectivity. This simple model should be highly predictive if either a new catalyst or a new substrate is considered for application of this reaction.

To demonstrate the utility of this method to access pharmaceutically-relevant  $\alpha$ -aryl carboxylic acids, we prepared the non-steroidal anti-inflammatory drug (*S*)-naproxen (9,





**b)** Relevant molecular features.

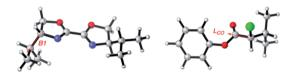
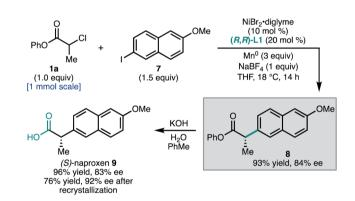


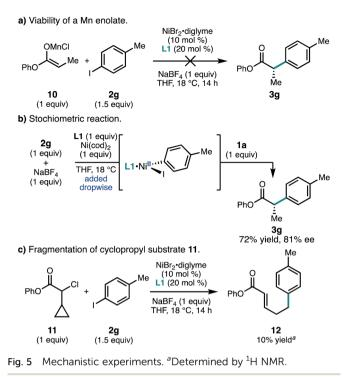
Fig. 4 Multivariate linear regression shows that the ee depends on the size of both ligand and  $\alpha$ -chloroester.



Scheme 1 Product elaboration to naproxen.

Scheme 1). Coupling of  $\alpha$ -chloroester **1a** with napthyl iodide 7 under standard conditions afforded ester **8** in 93% yield and 84% ee on 1.0 mmol scale. Hydrolysis of the phenyl ester gave **9** in 83% ee. The ee of **9** could be further enriched to 92% by recrystallization as its octylammonium salt (76% recovery). This synthesis allowed the unambiguous assignment of the configuration of **8** as *S*.<sup>23</sup>

It is has become accepted that many Ni-catalyzed crosscoupling reactions of alkyl halides involve oxidative addition by a radical mechanism.<sup>24</sup> However,  $\alpha$ -chloroesters such as **1** could potentially react *via* an *in situ*-generated manganese enolate. To investigate this possibility, Mn enolate **10** was prepared and subjected to aryl iodide **2g** under the standard



reaction conditions; however, no product **3g** was observed (Fig. 5a). Control experiments determined that the reductive cross-coupling could still proceed in 73% yield and 81% ee when the byproducts from Mn enolate formation were doped into the standard reaction (LiCl, hexanes, and  ${}^{\rm i}{\rm Pr_2NH}$ ).<sup>25</sup> No consumption of **1a** was observed under standard conditions in the absence of Ni and **2g**. A stoichiometric experiment was carried out in which pre-complexed [L1·Ni<sup>0</sup>] was added dropwise to aryl iodide **2g**; subsequent addition of chloroester **1a** afforded **3g** in 72% yield and comparable ee to the catalytic reaction (Fig. 5b).

Taken together, these experiments do not support the formation of a Mn enolate, but do indicate that product formation does not require reduction of  $[L1 \cdot Ni^{II}ArX]$ .<sup>26</sup> Similar studies were used by Weix and coworkers to implicate oxidative addition of the alkyl halide by a radical chain mechanism in the coupling between aryl halides and unactivated alkyl halides.<sup>27</sup> Consistent with a possible radical-type oxidative addition, use of  $\alpha$ -chloro- $\alpha$ -cyclopropylester **11** failed to give the desired product, but instead provided ring opened product **12** in 10% yield.<sup>13</sup>

#### Conclusions

In conclusion, we have developed a nickel-catalyzed asymmetric reductive cross-coupling of  $\alpha$ -chloroesters and (hetero)aryl iodides. The transformation is enabled by a chiral BiOX ligand previously developed by our group, and forms  $\alpha$ -arylated esters in good yields and enantioselectivities under mild conditions. These products are useful chiral building blocks with potential applications in pharmaceuticals, agrochemicals, and materials. The reaction proves especially selective when  $\beta$ -branched

substrates are employed; a trend not observed in prior art from Walsh and Mao.<sup>10</sup> An MLR model has been developed to quantitatively demonstrate the cooperative influence of the substrate and ligand steric profiles on enantioselectivity.

#### Author contributions

S. E. R., L. C., K. E. P., and T. J. D. conceptualized the project. T. J. D., S. E. D., C. R. L., K. E. P., and L. C. carried out the experimental investigations. A. R. P. carried out the MLR modeling studies. M. S. S. supervised the modeling studies. S. E. R. supervised the experimental investigations. T. J. D., S. E. D., C. R. L., K. E. P., A. R. P., M. S. S. and S. E. R. wrote and edited the manuscript.

#### Conflicts of interest

There are no conflicts to declare.

#### Acknowledgements

Dr Scott Virgil and the Caltech Center for Catalysis and Chemical Synthesis are gratefully acknowledged for access to analytical equipment. We thank Yoshihiro Ogura for early studies and Raymond Turro for the preparation of L1. M. S. S. thanks the NIH (R35GM136271) for support. Fellowship support was provided by the NSF (T. J. D., S. E. D., C. R. L., K. E. P., Grant No. DGE-1144469). S. E. R. is a Heritage Medical Research Institute Investigator, and acknowledges financial support from the NIH (R35GM118191).

#### Notes and references

- 1 P. J. Harringto and E. Lodewijk, *Org. Process Res. Dev.*, 1997, 1, 72.
- 2 Y.-J. Hao, X.-S. Hu, Y. Zhoo, J. Zhao and J.-S. Yu, *ACS Catal.*, 2020, **10**, 955.
- 3 X. Dai, N. A. Strotman and G. C. Fu, *J. Am. Chem. Soc.*, 2008, **130**, 3302.
- 4 J. Mao, F. Liu, M. Wang, L. Wu, B. Zheng, S. Liu, J. Zhong, Q. Bian and P. J. Walsh, *J. Am. Chem. Soc.*, 2014, **136**, 17662.
- 5 M. Jin, L. Adak and M. Nakamura, *J. Am. Chem. Soc.*, 2015, 137, 7128.
- 6 (a) K. E. Poremba, S. E. Dibrell and S. E. Reisman, ACS Catal., 2020, 10, 8237; (b) A. H. Cherney, N. T. Kadunce and S. E. Reisman, J. Am. Chem. Soc., 2013, 135, 7442; (c) A. H. Cherney and S. E. Reisman, J. Am. Chem. Soc., 2014, 136, 14365; (d) N. T. Kadunce and S. E. Reisman, J. Am. Chem. Soc., 2015, 137, 10480; (e) K. E. Poremba, N. T. Kadunce, N. Suzuki, A. H. Cherney and S. E. Reisman, J. Am. Chem. Soc., 2017, 139, 5684; (f) T. J. DeLano and S. E. Reisman, ACS Catal., 2019, 9, 6751.
- 7 M. Durandetti, C. Gosmini and J. Périchon, *Tetrahedron*, 2007, 63, 1146.

- 8 (a) M. Durandetti, J.-Y. Nédélec and J. Périchon, J. Org. Chem., 1996, 61, 1748; (b) M. Durandetti and J. Périchon, Synthesis, 2004, 18, 3079.
- 9 Disclosure of this study was delayed by the COVID-19 pandemic. The use of L1 for this transformation was disclosed in 2019 in the following thesis: K. E. Poremba, Development of Nickel-Catalyzed Asymmetric Reductive Cross-Coupling Reactions, PhD Thesis, California Institute of Technology, Pasadena, CA, 2019, https://resolver.caltech.edu/CaltechTHESIS:05222019-135022700.
- 10 H. Guan, Q. Zhang, P. J. Walsh and J. Mao, *Angew. Chem., Int. Ed.*, 2020, **59**, 5172.
- 11 G. A. Molander, K. M. Traister and B. T. O'Neill, *J. Org. Chem.*, 2014, **79**, 5771.
- 12 Whereas 5-iodo-2-methoxypyridine failed to give **3a** when **L4** was used, 1-iodo-4-methylbenzene could be coupled in 41% yield and 80% ee with **L4** as the ligand.
- 13 See ESI.†
- 14 J. L. Hofstra, A. H. Cherney, C. M. Ordner and S. E. Reisman, J. Am. Chem. Soc., 2018, **140**, 139.
- 15 A. Verloop, W. Hoogenstraaten and J. Tipker, *Development* and Application of New Steric Substituent Parameters in Drug Design, Academic Press, New York, 1976, vol. VII.
- 16 M. S. Sigman, K. C. Harper, E. N. Bess and A. Milo, *Acc. Chem. Res.*, 2016, **49**, 1292.
- 17 C. B. Santiago, J.-Y. Guo and M. S. Sigman, *Chem. Sci.*, 2018, 9, 2398.
- 18 K. Roos, C. Wu, W. Damm, M. Reboul, J. M. Stevenson, C. Lu, M. K. Dahlgren, S. Mondal, W. Chen, L. Wang, R. Abel, R. A. Friesner and E. D. Harder, *J. Chem. J. Chem. Theory Comput.*, 2019, **15**, 1863.
- 19 Y. Zhao and D. G. Truhlar, Theor. Chem. Acc., 2008, 120, 215.
- 20 F. Weigend and R. Ahlrichs, *Phys. Chem. Chem. Phys.*, 2005, 7, 3297.
- 21 The *y* equidistant method of splitting the data into training and test sets was chosen based on the observation that this method resulted in the best spread of data for the test set. This method chooses points that evenly span the experimental output of the dataset. However, other methods of splitting the data resulted in models with similar statistics. The reader is directed to Fig. S4 in the ESI<sup>†</sup> for examples of said models.
- 22 J.-Y. Guo, Y. Minko, C. B. Santiago and M. S. Sigman, ACS Catal., 2017, 7, 4144.
- 23 Assignment of configuration of the products in Fig. 2–4 are made in analogy based on the configuration of product **9**.
- 24 J. Gu, X. Wang, W. Xue and H. Gong, Org. Chem. Front., 2015, 2, 1411.
- 25 The reactivity of the Mn enolate was confirmed in a standard alkylation reaction. See ESI.†
- 26 Since  $[L1 \cdot Ni^{II}ArX]$  could not be cleanly isolated and independently subjected to **1a**, we cannot rule out radical generation by Ni<sup>I</sup> species formed through a comproportionation mechanism.
- 27 S. Biswas and D. J. Weix, J. Am. Chem. Soc., 2013, 135, 16192.