ORGANIC CHEMISTRY





FRONTIERS

RESEARCH ARTICLE

View Article Online View Journal | View Issue



Cite this: Org. Chem. Front., 2025,

Charge transfer complex enabled mechanochemical synthesis of chalcogenoacetylenes via alkynyl radicals†

Fang Tan, ‡^{a,b} Chang-Zhen Fang, ‡^b Bing-Sheng Qiu, ‡^b He Sheng, *^{b,c} Yong-Liang Tu*^b and Xiang-Yu Chen 🕩 *^{b,c}

Mechanochemistry has become an appealing strategy to enable numerous organic transformations. While significant advancements have been achieved, radical coupling reactions under mechanochemical conditions are still in their infancy. In this study, a charge transfer complex enabled mechanochemical generation of alkynyl radicals from alkynyl sulfonium salts is reported. This method provides a convenient pathway to achieve alkynyl selenides and alkynyl tellurides under much simpler conditions, without inert gas protection.

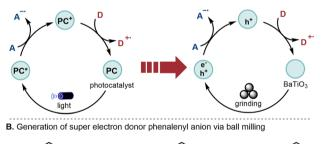
Received 28th September 2024, Accepted 4th November 2024 DOI: 10.1039/d4qo01827c

rsc.li/frontiers-organic

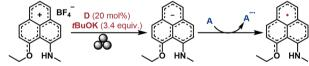
Introduction

In the past decades, mechanochemistry has emerged as a powerful technique with significance across a range of multiscale applications in chemical synthesis and materials science.1 The solvent-free properties and mechanical activation mode not only make this technique compatible with the concept of green chemistry,2 but more importantly, can also provide higher and even completely new reactivities compared to solution-based methods. Recently, mechanochemistry has come to be considered a valuable potential synthetic technology for various synthetically important bond formations.³ However, the application of mechanochemical processes in radical chemistry is quite limited due to the inherent unpredictable nature of highly reactive radical intermediates.⁴ Only recently, seminal studies using piezoelectric materials⁵ as ideal photoredox catalyst mimics have been accomplished by the groups of Ito and Bolm,6 opening up new avenues for the generation of radicals (Fig. 1A). Since then, several radical transformations have been reported under ball milling conditions.7 However, most of them employed diazonium salts as aryl radical precursors.7b,e,l,m Recently, Mandal, Bhunia, and co-workers developed an interesting solid-state method for the

generation of the super electron donor phenlenyl anion under ball milling conditions for the single electron reduction of arvl halides (Fig. 1B).8 Compared with these developed alkyl and aryl radicals under mechanochemical conditions, radical reactions involving alkynyl radicals under ball milling conditions remain unexplored. Given the importance of the alkyne func-



A. Piezoelectric material-catalyzed radical reactions via ball milling



C. CTC strategy enabled generation of alkynyl radicals via ball milling (This work)

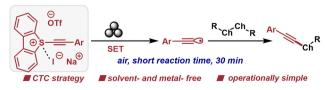


Fig. 1 (A) Piezoelectric material-catalyzed radical reactions via ball milling (B) generation of the super electron donor phenlenyl anion via ball milling, and (C) this work: charge transfer complex enabled radical alkynylations via ball milling.

^aSchool of Chemical Engineering, Guizhou Minzu University, Guiyang 550025, China ^bSchool of Chemical Sciences, University of Chinese Academy of Sciences, Beijing

^{100049,} China. E-mail: shenghe@ucas.ac.cn, tuyongliang@ucas.ac.cn, chenxiangyu20@ucas.ac.cn

^cBinzhou Institute of Technology, Weiqiao-UCAS Science and Technology Park, Binzhou, Shandong Province, 256606, China

[†] Electronic supplementary information (ESI) available. See DOI: https://doi.org/ 10.1039/d4qo01827c

[‡]These authors contributed equally to this work.

tionalities in organic synthesis9 and the inherent advantages of mechanical techniques, investigating new mechanochemistry strategies for the generation of alkynyl radicals is imperative.

Recently, the photoactive charge transfer complex (CTC) strategy has emerged as an additional approach to photoredox catalysis, eliminating the need for photocatalysts. 10 However, the applications of this strategy under ball milling conditions remain underdeveloped. In 2022, we discovered that alkynyl sulfonium salts could generate alkynyl radicals by a single electron transfer (SET) process via chalcogen bonding under blue light irradiation. 11 Based on these results, we wondered whether the CTC strategy could be applied in mechanochemistry to generate alkynyl radicals under much simpler conditions without inert gas protection (Fig. 1C).

Results and discussion

Research Article

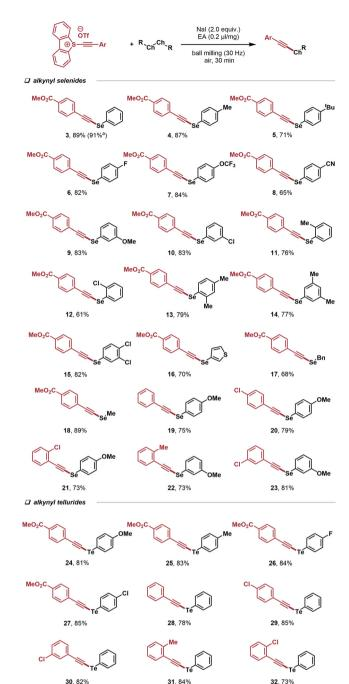
To test our hypothesis, initial experiments were conducted with the alkynyl sulfonium salt 1 12 and diphenyl diselenide 2. We were pleased to find that NaI as the electron donor and ethyl acetate (EA) as the liquid-assisted grinding (LAG) additive afforded alkynyl selenide 3 13 in 95% yield, as determined by GC-MS using *n*-hexadecane as the internal standard (Table 1, entry 1). Screening LAG additives showed that EA was the best choice (entries 2-4). Control experiments demonstrated the importance of the electron donor and the LAG additive (entries 5-7).

With the optimal conditions in hand, we first evaluated the substrate scope of various diphenyl diselenides. As shown in Scheme 1, diphenyl diselenides with both electron-donating (4-Me and 4-tBu) and electron-withdrawing (4-F, 4-OCF₃, and 4-CN) groups on the aryl ring were suitable for this transformation, giving the corresponding products 4-8 in good to high

Table 1 Optimization of the reaction conditions^a

Entry	Variation from standard conditions	$Yield^{b}$ (%)
1	None	89
2	DMF instead of EA	63
3	DCM instead of EA	76
4	THF instead of EA	72
5	Without Nal	Trace
6	Without EA	47
7	Without Nal and EA	Trace

^a Reaction conditions: 1 (0.4 mmol, 2.0 equiv.), 2 (0.2 mmol), NaI (0.4 mmol, 2.0 equiv.), and EA (0.2 μL mg⁻¹) were added to a stainlesssteel jar (5 mL) with nine stainless steel balls (each stainless steel ball had a diameter of 5 mm and weighed ca. 0.6 g) under air and milled at 30 Hz for 30 min. ^bGC-MS yields with n-hexadecane as the internal



Scheme 1 Reaction scope. Reaction conditions: alkynyl sulfonium salts (0.4 mmol, 2.0 equiv.), diselenides or ditellurides (0.2 mmol), Nal (0.4 mmol, 2.0 equiv.), and EA (0.2 μ L mg⁻¹) were added to a stainless steel jar (5 mL) with nine stainless steel balls (each stainless steel ball had a diameter of 5 mm and weighed ca. 0.6 g) under air conditions and milled at 30 Hz for 30 min. Yields of the isolated products are given beside the desired products; trace amounts of diynes were detected as by-products. a 1.0 mmol.

yields. Moreover, the reaction was compatible with substrates containing -OMe, -Cl, and -Me at the meta-position and the ortho-position, providing 9-12 in 61-83% yields. The disubstituted substrates also reacted smoothly, giving products

13–15 in moderate to high yields. Notably, 1,2-di(thiophen-3-yl) diselane was also compatible and provided 16 in 70% yield. Based on the success with diphenyl diselenides, we attempted to apply this strategy to alkyl diselenide substrates. It was found that dibenzyl diselenide and dimethyl diselenide underwent smooth transformation to give the corresponding products 17 and 18 in 68% and 89% yields, respectively. Then, various alkynyl sulfonium salts were examined and all of them performed admirably (19–23).

Considering the medical applications of tellurides, ¹⁴ we further evaluated the corresponding tellurylation reactions under the same reaction conditions. The ditellurides containing electron-donating or electron-withdrawing substituents attached to the phenyl ring, such as 4-methoxyl, 4-methyl, 4-fluro, and 4-chloro, all reacted well with 1 to produce the corresponding products 24–27 in high to excellent yields. In addition, several alkynyl sulfonium salts were examined as well, and all reactions proceeded well, affording the corresponding products 28–32 in high yields.

To obtain a deeper insight into the mechanism of this transformation, a series of mechanistic experiments were carried out, and the results are shown in Fig. 2. First, the

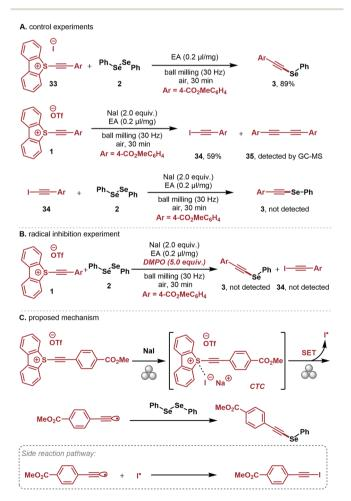


Fig. 2 (A) Control experiments, (B) radical inhibition experiment, and (C) proposed mechanism.

alkynyl sulfonium salts containing an iodide anion instead of a trifluoromethanesulfonate anion reacted well with diphenyl diselenide 2 in the absence of NaI, affording product 3 in 89% yield (Fig. 2A, top), which demonstrated the importance of the iodide anion as the electron donor. Then, the reaction was performed in the absence of diphenyl diselenide 2, leading to iodoethynylbenzene 34 in a yield of 59%; meanwhile, the dimer of phenylacetylene 35 was detected by GC-MS (Fig. 2, middle), which indicated the generation of the alkynyl radical. Next, iodoethynylbenzene 34 and diphenyl diselenide 2 were milled under the standard reaction conditions and product 3 was not detected, which ruled out the possible pathway between the iodoethynylbenzene and diselenide (Fig. 2A, bottom). Moreover, the radical pathway of this reaction was further confirmed by a radical inhibition experiment. When 5.0 equiv. of 5,5-dimethyl-1-pyrroline-N-oxide (DMPO) was subjected to the standard reaction conditions, product formation was inhibited (product 3 was not detected) and iodoethynylbenzene 34 was also not formed (Fig. 2B). These results suggested that radicals may be involved in the process.

On the basis of the above experimental results and our previous studies, ¹⁵ we proposed a possible mechanism for this mechanochemical alkynylation of alkynyl sulfonium salts (Fig. 2C). After the formation of a charge transfer complex between the alkynyl sulfonium salt and NaI, the cleavage of the C–S bond occurred under ball milling conditions, leading to the generation of the alkynyl radical and the iodine radical; the former then reacts with diselenide to give the final product. Additionally, the alkynyl radical would be coupled with the iodine radical to give iodoethynylbenzene, which is supported by the results of the control experiment (Fig. 2A, middle).

Conclusions

In summary, we have developed a new CTC strategy for synthesizing chalcogenoacetylenes from alkynyl sulfonium salts using NaI as the electron donor under mechanochemical conditions. The reactions are easy to perform, solvent- and metalfree, and proceed in a short reaction time (30 min) to provide products in good to excellent yields. The utilization of NaI as the electron donor and EA as the liquid-assisted grinding additive was identified as the key factor for this transformation. Further exploration on using the CTC strategy with mechanical techniques to develop new reaction modes is currently underway in our laboratory.

Data availability

The authors confirm that the data underlying this study are available within the article and its ESI.†

Conflicts of interest

Research Article

There are no conflicts to declare.

Acknowledgements

The authors are thankful for the support provided by the National Natural Science Foundation of China (21773240 and 22173103), the Postdoctoral Fellowship Program of CPSF (Grant number GZC20232603), the China Postdoctoral Science Foundation Funded Project (2024M753178), the Shandong Provincial Natural Science Foundation (ZR2024QB080) and the Fundamental Research Funds for the Central Universities and the University of the Chinese Academy of Sciences and Beijing National Laboratory for Molecular Sciences (BNLMS2023014).

References

- 1 (a) S. L. James, C. J. Adams, C. Bolm, D. Braga, P. Collier, T. Friščić, F. Grepioni, K. D. M. Harris, G. Hyett, W. Jones, A. Krebs, J. Mack, L. Maini, A. G. Orpen, I. P. Parkin, W. C. Shearouse, J. W. Steed and D. C. Waddell, Mechanochemistry: opportunities for new and cleaner synthesis, Chem. Soc. Rev., 2012, 41, 413-447; (b) E. Boldyreva, Mechanochemistry of inorganic and organic systems: what is similar, what is different?, Chem. Soc. Rev., 2013, 42, 7719-7738; (c) J. Li, C. Nagamani and J. S. Moore, Polymer mechanochemistry: from destructive to productive, Acc. Chem. Res., 2015, 48, 2181-2190; (d) J.-L. Do and T. Friščić, Mechanochemistry: A Force of Synthesis, ACS Cent. Sci., 2017, 3, 13-19; (e) J. G. Hernández and C. Bolm, Altering Product Selectivity by Mechanochemistry, J. Org. Chem., 2017, 82, 4007-4019; (f) J. L. Howard, Q. Cao and D. L. Browne, Mechanochemistry as an emerging tool for molecular synthesis: what can it offer?, Chem. Sci., 2018, 9, 3080-3094; (g) C. Bolm and J. G. Hernández, Mechanochemistry of Gaseous Reactants, Angew. Chem., Int. Ed., 2019, 58, 3285-3299; (h) T. Friščić, C. Mottillo and H. M. Titi, Mechanochemistry for Synthesis, Angew. Chem., Int. Ed., 2020, 59, 1018-1029; (i) K. Kubota and H. Ito, Mechanochemical Cross-Coupling Reactions, Chem., 2020, 2, 1066-1081; (j) V. Martinez, T. Stolar, B. Karadeniz, I. Brekalo and K. Užarević, Advancing mechanochemical synthesis by combining milling with different energy sources, Nat. Rev. Chem., 2023, 7, 51-65; (k) K. J. Ardila-Fierro and J. G. Hernández, Intermediates in Mechanochemical Reactions, Angew. Chem., Int. Ed., 2024, 63, e202317638.
- 2 K. J. Ardila-Fierro and J. G. Hernández, Sustainability Assessment of Mechanochemistry by Using the Twelve Principles of Green Chemistry, *ChemSusChem*, 2021, 14, 2145–2162.
- 3 (a) B. Rodríguez, A. Bruckmann, T. Rantanen and C. Bolm, Solvent-Free Carbon-Carbon Bond Formations in Ball

Mills, Adv. Synth. Catal., 2007, 349, 2213-2233; (b) D. Tan and T. Friščić, Mechanochemistry for Organic Chemists: An Update, Eur. J. Org. Chem., 2018, 18-33; (c) I. N. Egorov, S. Santra, D. S. Kopchuk, I. S. Kovalev, G. V. Zyryanov, A. Majee, B. C. Ranu, V. L. Rusinov and O. N. Chupakhin, Ball milling: an efficient and green approach for asymmetric organic syntheses, Green Chem., 2020, 22, 302-315; (d) A. Porcheddu, E. Colacino, L. de Luca and F. Delogu, Metal-Mediated and Metal-Catalyzed Reactions Under Mechanochemical Conditions, ACS Catal., 2020, 10, 8344-8394; (e) D. Virieux, F. Delogu, A. Porcheddu, F. García and E. Colacino, Mechanochemical Rearrangements, J. Org. Chem., 2021, 86, 13885-13894; (f) E. Juaristi and C. G. Avila-Ortiz, Salient Achievements in Synthetic Organic Chemistry Enabled by Mechanochemical Activation, Synthesis, 2023, 2439-2459; (g) R. Liu, X. He, T. Liu, X. Wang, Q. Wang, X. Chen and Z. Lian, Organic Reactions Enabled by Mechanical Force-Induced Single Electron Transfer, Chem. - Eur. J., 2024, 30, e202401376; (h) J. F. Reynes, F. Leon and F. García, Mechanochemistry for Organic and Inorganic Synthesis, ACS Org. Inorg. Au, 2024, 4, 432-470.

- 4 A. Studer and D. P. Curran, Catalysis of Radical Reactions: A Radical Chemistry Perspective, *Angew. Chem., Int. Ed.*, 2016, 55, 58–102.
- 5 Z. Ren, Y. Peng, H. He, C. Ding, J. Wang, Z. Wang and Z. Zhang, Piezoelectrically Mediated Reactions: From Catalytic Reactions to Organic Transformations, *Chin. J. Chem.*, 2023, 41, 111–128.
- 6 (a) K. Kubota, Y. Pang, A. Miura and H. Ito, Redox reactions of small organic molecules using ball milling and piezoelectric materials, *Science*, 2019, 366, 1500–1504;
 (b) Y. Pang, J. W. Lee, K. Kubota and H. Ito, Solid-State Radical C-H Trifluoromethylation Reactions Using Ball Milling and Piezoelectric Materials, *Angew. Chem., Int. Ed.*, 2020, 59, 22570–22576; (c) C. Schumacher, J. G. Hernández and C. Bolm, Electro-Mechanochemical Atom Transfer Radical Cyclizations using Piezoelectric BaTiO₃, *Angew. Chem., Int. Ed.*, 2020, 59, 16357–16360.
- 7 Recent examples of mechanochemical radical reactions using piezoelectric materials: (a) H. Lv, X. Xu, J. Li, X. Huang, G. Fang and L. Zheng, Mechanochemical Divergent Syntheses of Oxindoles and α-Arylacylamides via Controllable Construction of C-C and C-N Bonds by Copper and Piezoelectric Materials, Angew. Chem., Int. Ed., 2022, **61**, e202206420; (b) F. Liu, L.-N. Chen, A.-M. Chen, Z.-P. Ye, Z.-W. Wang, Z.-L. Liu, X.-C. He, S.-H. Li and P.-J. Xia, Mechanochemical Synthesis of 2-Arylquinoxalines and 3-Arylquinoxalin-2(1H)-ones via Aryldiazonium Salts, Adv. Synth. Catal., 2022, 364, 1080-1084; (c) G. Wang, J. Jia, D. Wie, M. Song, L. Zhang, G. Li, H. Li and B. Yuan, Solidstate molecular oxygen activation using ball milling and a piezoelectric material for aerobic oxidation of thiols, RSC Adv., 2022, 12, 18407-18411; (d) M. M. Amer, R. Hommelsheim, C. Schumacher, D. Kong and C. Bolm, Electro-mechanochemical approach towards the chloro sul-

foximidations of allenes under solvent-free conditions in a ball mill, Faraday Discuss., 2023, 241, 79-90; (e) X. Wang, X. Zhang, L. Xue, Q. Wang, F. You, L. Dai, J. Wu, S. Kramer and Z. Lian, Mechanochemical Synthesis of Aryl Fluorides by Using Ball Milling and a Piezoelectric Material as the Redox Catalyst, Angew. Chem., Int. Ed., 2023, 62, e202307054; (f) R. Qu, S. Wan, X. Zhang, X. Wang, L. Xue, Q. Wang, G.-J. Cheng, L. Dai and Z. Lian, Mechanical-Force-Induced Non-spontaneous Dehalogenative Deuteration of Aromatic Iodides Enabled by Using Piezoelectric Materials as a Redox Catalyst, Angew. Chem., Int. Ed., 2024, 63, e202400645; (g) X. Wang, X. Zhang, X. He, G. Guo, Q. Huang, F. You, Q. Wang, R. Qu, F. Zhou and Z. Lian, Triphasic Hydroxysilylation of Alkenes by Mechanically Piezoelectric Catalysis, Angew. Chem., Int. Ed., 2024, e202410334. Recent examples of mechanochemical radical reactions without using piezoelectric materials: (h) M. Jakubczyk, S. Mkrtchyan, M. Shkoor, S. Lanka, Š. Budzák, M. Iliaš, M. Skoršepa and V. O. Iaroshenko, Mechanochemical Conversion of Aromatic Amines to Aryl Trifluoromethyl Ethers, J. Am. Chem. Soc., 2022, 144, 10438-10445; (i) S. Min, B. Park, J. Nedsaengtip and S. Hyeok Hong, Mechanochemical Direct Fluorination of Unactivated C(sp³)-H Bonds, Adv. Synth. Catal., 2022, 364, 1975–1981; (*j*) D. Kong, M. M. Amer and C. Bolm, Stainless steel-initiated chloro sulfoximidations of allenes under solvent-free conditions in a ball mill, Green Chem., 2022, 24, 3125-3129; (k) D. Kong and C. Bolm, Stainless steelinitiated thiosulfonylations of unactivated alkenes under solvent-free conditions in a mixer mill, Green Chem., 2022, 24, 6476-6480; (l) S. Andrejčák, P. Kisszékelyi, M. Májek and R. Šebesta, Eur. J. Org. Chem., 2023, e202201399; (m) X. Yang, H. Wang, Y. Zhang, W. Su and J. Yu, Generation of aryl radicals from in situ activated homolytic scission: driving radical reactions by ball milling, Green Chem., 2022, 24, 4557-4565; (n) W. R. C. N. Silva, J. E. Hellmann and J. Mack, Radical Reduction of Alkyl and Aryl Halides under Mechanochemical Conditions, ACS Sustainable Chem.Eng., 2023, 11, 14895-14900; (o) K. Kubota, J. Jiang, Y. Kamakura, R. Hisazumi, T. Endo, D. Miura, S. Kubo, S. Maeda and H. Ito, Using Mechanochemistry to Activate Commodity Plastics as Initiators for Radical Chain Reactions of Small Organic Molecules, J. Am. Chem. Soc., 2024, 146, 1062-1070; (p) S. Mkrtchyan, V. B. Purohit, O. Shalimov, J. Zapletal, S. Sarfaraz, K. Ayub, J. Filo, M. Sillanpää, M. Skoršepa and O. Iaroshenko, Mechanochemical Synthesis of Trifluoromethyl Arenes: Nanocellulose-Supported Deaminative Trifluoromethylation of Aromatic Amines, ACS Sustainable Chem. Eng., 2024, 12, 8980-8989; (q) S. Patra, V. Valsamidou, B. N. Nandasana and D. Katayev, Merging Iron-Mediated Radical Ligand Transfer (RLT) Catalysis and Mechanochemistry for Facile Dihalogenation of Alkenes, ACS Catal., 2024, 14, 13747–13758; (r) Y. Zhao, Z. Yang, X. Wang, Q. Kang, B. Wang, T. Wu, H. Lei, P. Ma, W. Su,

- Mechanochemical Synthesis of α -halo Alkylboronic Esters, *Adv. Sci.*, 2024, **11**, 2404071.
- 8 A. Biswas, A. Bhunia and S. K. Mandal, Mechanochemical solid state single electron transfer from reduced organic hydrocarbon for catalytic aryl-halide bond activation, *Chem. Sci.*, 2023, **14**, 2606–2615.
- 9 (a) P. Boutillier and S. Z. Zard, Synthetic equivalents of alkynyl and propargyl radicals, *Chem. Commun.*, 2001, 1304–1305; (b) D. Listunov, V. Maraval, R. Chauvin and Y. Génisson, Chiral alkynylcarbinols from marine sponges: asymmetric synthesis and biological relevance, *Nat. Prod. Rep.*, 2015, 32, 49–75.
- 10 (a) A. Postigo, Electron Donor-Acceptor Complexes in Perfluoroalkylation Reactions, Eur. J. Org. Chem., 2018, 6391-6404; (b) G. E. M. Crisenza, D. Mazzarella and Melchiorre, Synthetic Methods Driven by the Photoactivity of Electron Donor-Acceptor Complexes, J. Am. Chem. Soc., 2020, 142, 5461-5476; (c) Y. Yuan, S. Majumder, M. Yang and S. Guo, Recent advances in catalyst-free photochemical reactions via electron-donor-acceptor (EDA) complex process, Tetrahedron Lett., 2020, 61, 151506; (d) Z. Yang, Y. Liu, K. Cao, X. Zhang, H. Jiang and J. Li, Synthetic reactions driven by electron-donor-acceptor (EDA) complexes, Beilstein J. Org. Chem., 2021, 17, 771-799; (e) L. Zheng, L. Cai, K. Tao, Z. Xie, Y.-L. Lai and W. Guo, Progress in Photoinduced Radical Reactions using Electron Donor-Acceptor Complexes, Asian J. Org. Chem., 2021, 10, 711–748; (f) A. Dewanji, L. van Dalsen, J. A. Rossi-Ashton, E. Gasson, G. E. M. Crisenza and D. J. Procter, A general arene C-H functionalization strategy via electron donoracceptor complex photoactivation, Nat. Chem., 2023, 15, 43-52; (g) A. K. Wortman and C. R. J. Stephenson, EDA Photochemistry: Mechanistic Investigations and Future Opportunities, Chem, 2023, 9, 2390-2415.
- 11 Y. Lu, Q. Liu, Z.-X. Wang and X.-Y. Chen, Alkynyl Sulfonium Salts Can Be Employed as Chalcogen-Bonding Catalysts and Generate Alkynyl Radicals under Blue-Light Irradiation, Angew. Chem., Int. Ed., 2022, 61, e202116071.
- 12 (a) B. Waldecker, F. Kraft, C. Golz and M. Alcarazo, 5-(Alkynyl)dibenzothiophenium Triflates: Sulfur-Based Reagents for Electrophilic Alkynylation, Angew. Chem., Int. Ed., 2018, 57, 12538-12542; (b) B. Waldecker, Preparation of 5-(Triisopropylalkynyl) dibenzo[b,d]thiophenium triflate, Org. Synth., 2019, 96, 258-276; (c) K. Kafuta, C. J. Rugen, T. Heilmann, T. Liu, C. Golz and M. Alcarazo, Reactivity of 5-(Alkynyl)dibenzothiophenium Salts: Synthesis of Diynes, Vinyl Sulfones, and Phenanthrenes, Eur. J. Org. Chem., 2021, 4038-4048; (d) J. Sun, H. Tong, Y. Yan, Z. Huang, Chen and Y. Huang, Cu-Promoted Divergent Phosphination of Alkynylsulfonium Salts with Diarylphosphines, Org. Lett., 2024, 26, 7414-7418.
- (a) B. Mohan, J. C. Park and K. H. Park, Mechanochemical Synthesis of Active Magnetite Nanoparticles Supported on Charcoal for Facile Synthesis of Alkynyl Selenides by C-H Activation, *ChemCatChem*, 2016, 8, 2345–2350; (b) A. A. Heredia and A. B. Peñéñory, Transition-metal-free

S. Wang, Z. Wu, X. Huang, C. Fan and X. Wei,

Research Article

one-pot synthesis of alkynyl selenides from terminal alkynes under aerobic and sustainable conditions, Beilstein J. Org. Chem., 2017, 13, 910-918; (c) S. Kodama, T. Saeki, K. Mihara, S. Higashimae, S.-I. Kawaguchi, M. Sonoda, A. Nomoto and A. Ogawa, A Benzoyl Peroxide/Diphenyl Diselenide Binary System for Functionalization of Alkynes Leading to Alkenyl and Alkynyl Selenides, J. Org. Chem., 2017, 82, 12477-12484; (d) G. Wu, L. Min, H. Li, W. Gao, J. Ding, X. Huang, M. Liu and H. Wu, Metal-free synthesis of alkynyl alkyl selenides via three-component coupling of terminal alkynes, Se, and epoxides, Green Chem., 2018, 20, 1560-1563; (e) Y. Yao, C. Wang, Y. Ma, J. Zhang, D. Sun, L. Chen, L. Huang and G. Wu, Copper-Catalyzed Decarboxylative Alkylselenation of Propiolic Acids with Se Powder and Epoxides, Adv. Synth. Catal., 2021, 363, 1930-1934.

14 (a) C. Li, F. Gao, Y. Wang, L. Zhao, H. Li and Y. Jiang, Advances of bioactive tellurium nanomaterials in anticancer phototherapy, Mater. Adv., 2022, 3, 6397-6414;

- (b) B. Banerjee, A. Sharma, G. Kaur, A. Priya, M. Kaur and A. Singh, Latest developments on the synthesis of bioactive organotellurium scaffolds, Phys. Sci. Rev., 2023, 8, 4611-4629.
- 15 (a) Q. Liu, Y. Lu, H. Sheng, C.-S. Zhang, X.-D. Su, Z.-X. Wang and X.-Y. Chen, Visible-Light-Induced Selective Photolysis of Phosphonium Iodide Salts Monofluoromethylations, Angew. Chem., Int. Ed., 2021, 60, 25477-25484; (b) F. Tan, P. Zheng, Q. Liu and X.-Y. Chen, Charge transfer complex enabled photoreduction of Wittig phosphonium salts, Org. Chem. Front., 2022, 9, 5469-5472; (c) X. Ren, O. Liu, Z. Wang and X. Chen, Visible-lightinduced direct hydrodifluoromethylation of alkenes with difluoromethyltriphenylphosphonium iodide salt, Chin. Chem. Lett., 2023, 34, 107473; (d) S. Qiao, K. Chen, Q. Liu, Z. Wang and X. Chen, Charge transfer complex enabled photoreduction of ether phosphonium salts for the selective oxyalkylation of enamides, Chin. Chem. Lett., 2024, 35, 108979.