Chemical Science

EDGE ARTICLE

Check for updates

Cite this: Chem. Sci., 2018, 9, 8951

o All publication charges for this article have been paid for by the Royal Society of Chemistry

Received 14th August 2018 Accepted 28th September 2018

DOI: 10.1039/c8sc03606c

rsc.li/chemical-science

Introduction

Aldehydes are among the most versatile functional groups in organic synthesis. However, their high reactivity and weak coordinating ability have rendered them recalcitrant directing groups in C-H functionalization reactions.1 In recent years, significant progress has been made to leverage this commonplace functional group as the directing element to promote the metalation and subsequent functionalizations of proximal C-H bonds.² Nevertheless, missing from this repertoire is a general platform for the direct ortho C-H alkylations³ of (hetero) aromatic aldehydes. While related methods have been reported on the ortho C-H alkylations of aromatic ketones and aldehydes,⁴ β C-H alkylations of α , β -unsaturated ketones and aldehydes,⁵ as well as α C-H alkylations of aliphatic ketones,⁶ the coupling reagents were largely restricted to electronically activated alkenes in most cases, such as acrylates, styrenes and vinyl silanes.7 To further expand the utility of such transformations in synthesis, it would be ideal to develop aldehydedirected C(sp²)-H alkylation reactions using versatile alkylating reagents.[‡]

Our laboratory recently described a family of reactions to hydroxylate, methylate and fluorinate the ortho C-H bonds of benzaldehydes featuring Pd catalysis and the directivity of a structural element that arises in the course of the reaction through a reversible condensation.8 The 'transient directing group (TDG)' in these reactions is a putative Schiff base that is integral to catalyst binding and the subsequent palladation of

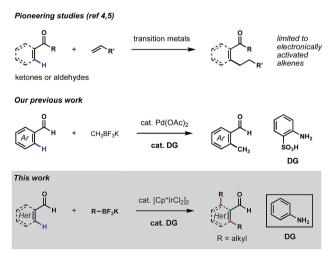
Ir(III)-catalyzed ortho C–H alkylations of (hetero) aromatic aldehydes using alkyl boron reagents[†]

Xiao-Yang Chen ()* and Erik J. Sorensen ()*

Transition-metal-catalyzed C-H alkylation reactions directed by aldehydes or ketones have been largely restricted to electronically activated alkenes. Herein, we report a general protocol for the Ir(III)-catalyzed ortho C-H alkylations of (hetero)aromatic aldehydes using alkyl boron reagents as the coupling partner. Featuring aniline as an inexpensive catalytic ligand, the method was compatible with a wide variety of benzaldehydes, heterocyclic aldehydes, potassium alkyltrifluoroborates as well as a few α,β -unsaturated aldehydes. An X-ray crystal structure of a benzaldehyde ortho C-H iridation intermediate was also successfully obtained

> a flanking arene C-H bond; this later chemical event initiates the process that replaces the ortho hydrogen with a new substituent group.⁹ Pioneered by the Yu group,¹⁰ this appealing concept for expanding the potential of group-directed C-H functionalizations in organic synthesis is amenable to a wide variety of aldehydes, ketones and amines.¹¹ Our continued focus on C-H functionalizations mediated by TDGs prompted us to develop a new catalytic method for achieving direct ortho C-H alkylations of aromatic aldehydes. Unfortunately, in the evolution of this chemistry, we were unable to extend our successful, Pd-catalyzed ortho C-H methylation process to higher homologs (e.g. ethyl, propyl, etc.) due to the occurrence of undesired β-hydride eliminations (Scheme 1).^{8b}

> We reasoned that it might be possible to suppress β -hydride elimination if the coordination sites on the transition metal



Scheme 1 Ir(III)-catalyzed, site-selective alkylations of (hetero) aromatic and α , β -unsaturated aldehydes using aniline as the catalytic ligand.

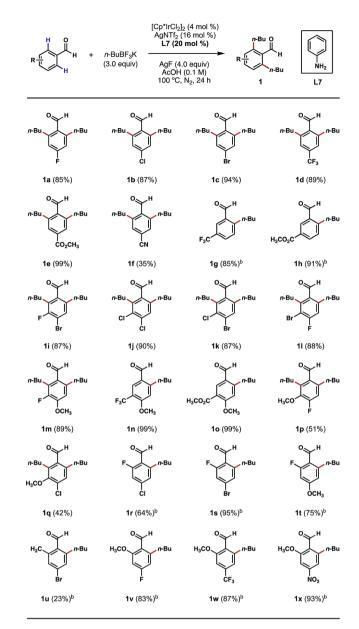


View Article Online

View Journal | View Issue

Frick Chemistry Laboratory, Department of Chemistry, Princeton University, Princeton, New Jersey 08544, USA. E-mail: xc3@princeton.edu; ejs@princeton.edu; Web: http:// chemists.princeton.edu/sorensen/

[†] Electronic supplementary information (ESI) available: Experimental procedures, spectral data, and crystallographic data (CIF). CCDC 1861852. For ESI and crystallographic data in CIF or other electronic format see DOI: 10.1039/c8sc03606c



Scheme 2 Scope of substituted benzaldehydes. ^aThe reactions were performed on a 0.3 mmol scale, and yields are reported as isolated yields. ^bn-BuBF₃K (2 equiv.) and AgF (3 equiv.) were used.

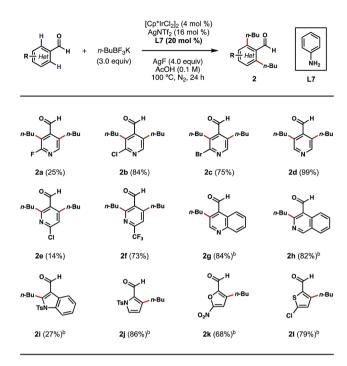
were fully saturated during the $C(sp^3)-C(sp^2)$ reductive elimination step. Inspired by the recent success of TDG-enabled *ortho* C–H amidation of benzaldehydes *via* Ir(III) catalysis,^{10d,11d,11e} we envisioned that the well-established [Cp*IrCl₂]₂ pre-catalyst might be suitable for a successful C–H alkylation reaction,¹² as coordinative saturation is enforced by the Cp* and the cyclometalated groups. The Cp*Ir(TDG-Ar)(alkyl) species could undergo selective $C(sp^2)-C(sp^3)$ reductive elimination, followed by re-oxidation of Ir(1) to Ir(III) to complete the catalytic cycle. Herein, we describe the first examples of Ir(III)-catalyzed, mono- and bis-alkylations of the *ortho* C–H bonds of a range of substituted (hetero)aromatic aldehydes using potassium alkyltrifluoroborates as the source of the alkyl groups and aniline as the catalytic ligand (Scheme 1). The combination of reagents allowing these transformations also permit β C–H alkylations of α , β -unsaturated aldehydes, albeit in low yields.

Results and discussion

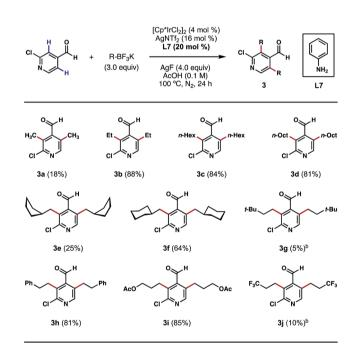
We began our studies by treating 4-bromobenzaldehyde with an excess of *n*-BuBF₃K in the presence of $[Cp*IrCl_2]_2$, silver additives, anilines and oxidants in various solvents under an inert atmosphere at elevated temperatures. After an extensive screening and optimization effort, we were pleased to find that the desired *ortho* bis-alkylation reaction took place in a nearly quantitative yield after a 24 h reaction that employed 4 mol% of $[Cp*IrCl_2]_2$ as the catalyst, 16 mol% of AgNTf₂ as the chloride scavenger, 20 mol% of aniline as the catalytic ligand, 3.0 equivalents of *n*-BuBF₃K as the alkylating reagent, 4.0 equivalents of AgF as the oxidant and acetic acid (0.1 M) as the solvent at 100 °C (see ESI† for a complete list of optimization experiments).

With an effective procedure in hand, we investigated the reactions of various substituted benzaldehydes to probe the scope of this C-H alkylation process. As depicted in Scheme 2, a number of electron-withdrawing groups, such as halogens, trifluoromethyl, ester and nitrile groups, were well tolerated at the para position, delivering the desired products mostly in excellent yields (1a-1f). Interestingly, with meta-trifluoromethyl and ester-substituted benzaldehydes as the substrates, the alkylation only took place at the less sterically crowded ortho position (Scheme 2, 1g, 1h, 1n and 1o). However, when smaller meta-substituents, such as halogens and methoxy groups were present, it was possible to introduce a second alkyl group even at the more crowded ortho position (Scheme 2, 1i-1m, 1p and 1q). This result also stands contrast to our previous Pd-catalyzed ortho C-H methylation reaction,^{8b} which only afforded monomethylated products with meta-substituents on the substrates. Mono-alkylation was also successful in the presence of an ortho substituent on the substrate, such as fluoro, methyl and methoxy groups. In most cases, the reactions proceeded without any erosions in performance (Scheme 2, 1r-1x). The current limitations of this method are (1) ortho-chlorinated or brominated substrates were incompatible with this process; and (2) mono-alkylations can be challenging to achieve on sterically unbiased substrates even with 1 equivalent of the coupling reagent.

Encouraged by these outcomes, we next sought to apply this process to the *ortho*-alkylations of heterocyclic aldehydes. Traditionally, alkylations of N-heterocycles were realized through the venerable Friedel–Crafts and Minisci reactions.¹³ However, in these processes, alkylations typically occur at the most electron-rich and electron-poor sites of the heterocycles, respectively. We questioned if this electronic preference could be overridden by a TDG on the aldehyde component, so that the desired alkylation process would occur exclusively at the *ortho* positions of the substrates. Indeed, with nicotinaldehydes or isonicotinaldehydes as the substrates, the *ortho* C–H bisalkylation process proceeded efficiently in most cases (Scheme 3, **2a–2f**). While the reaction yields tended to vary with different substitution patterns, the regioselectivity was unaffected in all



Scheme 3 Scope of heterocyclic aldehydes. ^aThe reactions were performed on a 0.3 mmol scale, and yields are reported as isolated yields. ^bn-BuBF₃K (2 equiv.) and AgF (3 equiv.) were used.



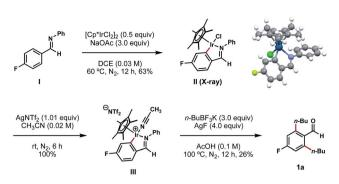
Scheme 4 Scope of potassium alkyltrifluoroborates. ^aThe reactions were performed on a 0.3 mmol scale, and yields are reported as isolated yields. ^bDCE (0.1 M) was used as the reaction solvent and the reaction temperature was 80 °C.

cases. Quinoline- and isoquinoline-carboxaldehydes were also amenable to this process, providing the *ortho* C–H alkylation products in greater than 80% yields (Scheme 3, 2g and 2h). Other five-membered heterocycles, such as indole, pyrrole, furan and thiophene were also viable substrates (Scheme 3, 2i– 2l). Interestingly, alkylation only occurred at the 2' position of the indole nucleus, a result that contrasts with the previous Pdcatalyzed *ortho* C–H arylation reaction (Scheme 3, 2i).^{10d}

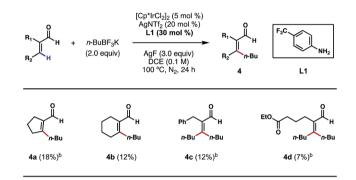
Having shown that direct ortho alkylations of diverse (hetero) aromatic aldehydes are possible, we evaluated the couplings of structurally diverse potassium alkyltrifluoroborates with 2chloroisonicotinaldehyde. While the attempted ortho bismethylations were disappointing (Scheme 4, 3a), to the best of our knowledge, this is the first example of directly transforming the ortho C-H bonds of a heterocyclic aldehyde into methyl groups, a challenging process that is unattainable using our previous Pd-catalyzed C-H methylation protocol.8b Gratifyingly, good reactivity was restored with other alkylation processes, such as ethylation, n-hexylation and n-octylation (Scheme 4, 3b-3d). The reaction can also affix branched alicyclic groups (e.g. cyclopentylmethyl and cyclohexylmethyl) to the pyridine nucleus (Scheme 4, 3e and 3f). Chains terminating in *tert*-butyl groups may also be introduced, albeit in a low yield (Scheme 4, 3g). We were also pleased to find that chains terminating in phenyl, acetoxy, and trifluoromethyl groups may also be introduced via this alkylation process (Scheme 4, 3h-3j). While reaction efficiency was not completely satisfactory in certain cases, these examples demonstrate the generality of this method in introducing structurally diverse alkyl groups to the ortho position of a heterocyclic aldehyde regardless of their lengths, bulkiness and the functionalities that they contain. For certain potassium alkyltrifluoroborates that are labile at high temperatures or under acidic conditions, dichloroethane (DCE) was used as the reaction solvent and a lowered reaction temperature was employed (Scheme 4, 3g and 3j). In its current state of development, this method does not permit the use of secondary potassium alkyltrifluoroborates.

To gain mechanistic insights into this process, aldimine I (synthesized by a condensation reaction between 4-fluorobenzaldehyde and aniline; see ESI† for details) was exposed to a stochiometric amount of [Cp*IrCl₂]₂ and an excess of NaOAc in DCE at 60 °C (Scheme 5).^{11d} In the wake of this reaction, we isolated a stable C-H iridacycle II; the structure of this complex was confirmed by X-ray crystallography (Scheme 5). This outcome provides a direct crystallographic evidence for an Ir(III) C-H insertion mechanistic pathway in this reaction instead of a simple conjugative addition of the Ir(m) catalyst to the electron-deficient arene. Further elaboration of complex II with AgNTf₂ in acetonitrile results in the formation of cationic Ir complex III in a quantitative yield.^{11d} To our delight, this airstable cationic Ir species proved to be a competent intermediate in the bis-alkylation process and underwent conversion to compound 1a upon treatment with n-BuBF₃K and AgF at 100 °C (Scheme 5).

Motivated by the above studies, we next explored the possibility of alkylating vinylic C–H bonds in α , β -unsaturated aldehydes; this would be a unique and desirable transformation in synthesis. In comparison to the plethora of research on arene C–H functionalizations, activation of non-aromatic, vinylic C–H bonds using transition metals poses a steeper challenge and is still underdeveloped. While a number of C(sp²)–C(sp³) bond



Scheme 5 Isolation and X-ray characterization of iridacycle II and its subsequent transformations. ^aAll yields are reported as isolated yields.



Scheme 6 Preliminary studies on the β C–H alkylations of α , β -unsaturated aldehydes. ^aThe reactions were performed on a 0.3 mmol scale, and yields are reported as isolated yields. ^bCrotonic acid (30 mol%) was an additive.

forming reactions were achieved primarily through C–H additions to carbonyls, imines and related, polarized π bonds,¹⁴ the direct coupling of vinylic C–H bonds with versatile alkyl boron reagents remains an unsolved problem in cross-coupling chemistry. With 4-trifluoromethylaniline (L1) as a key catalytic ligand and under the conditions shown in Scheme 6, a number of cyclic and acyclic α , β -unsaturated aldehydes were successfully alkylated at the β position (4a–4d). The exact role of crotonic acid is unclear at present, although it was found to be critical to reactivity in most cases. Surprisingly, both vinylic C–H bonds of acrolein substrates, either *cis* or *trans* to the formyl group, are alkylated under the conditions shown (Scheme 6, 4c and 4d); despite its modest efficiencies, this interesting and potentially important reaction type clearly merits further development.

Conclusions

In summary, a convenient method was developed for the *ortho* $C(sp^2)$ –H alkylations of (hetero)aromatic aldehydes as well as β C–H alkylation of α , β -unsaturated aldehydes using potassium alkyltrifluoroborates as versatile alkylating reagents. The key to these transformations was the use of $[Cp^*IrCl_2]_2$ as a precatalyst, which, in combination with aniline as the catalytic ligand, promotes the desired $C(sp^3)$ – $C(sp^2)$ reductive

elimination without β -hydride elimination. This method offers an attractive, new approach to the late stage C(sp²)–H alkylations of aldehyde-containing substrates.

Conflicts of interest

There are no conflicts to declare.

Acknowledgements

We thank Philip Provencher for generously providing the acrolein substrates, Dan Novoa for his suggestions on reaction engineering and other Sorensen group members for helpful discussions. We also thank the MacMillan and Chirik group at Princeton University for generously providing IrCl₃ and the Cp* ligand. Dr Istvan Pelczer, Dr Ken Conover, Dr John Eng and Dr Phil Jeffrey at Princeton University are gratefully acknowledged for their assistance with our NMR, mass spectrometric and X-ray crystallographic analyses. This work was supported by the National Science Foundation (USA) under the CCI Center for Selective C-H Functionalization (CHE-1700982) and Princeton University.

Notes and references

‡ General experimental procedure for the *ortho* C–H alkylations of (hetero) aromatic aldehydes: a 20 mL oven-dried scintillation vial equipped with a cross-shaped stir bar was charged with an aromatic aldehyde (0.30 mmol), $[Cp*IrCl_2]_2$ (9.6 mg, 0.012 mmol), AgF (0.152 g, 1.20 mmol) and *n*-BuBF₃K (0.147 g, 0.9 mmol). The vial was transferred to a glovebox filled with N₂, wherein AgNTf₂ (18.6 mg, 0.048 mmol) and aniline (5.6 µL, 0.060 mmol) were added. The vial was capped tightly with a PTFE-lined green cap and taken out of the glovebox. Degassed AcOH (3 mL) was added through a syringe, and the vial was heated in a pie-block at 100 °C under vigorous stirring for 24 h. After cooling to r.t., the reaction mixture was filtered through a pad of Celite® and washed with EtOAc (15 mL). The filtrate was then concentrated *in vacuo* and the resulting residue was purified by flash silica gel column chromatography.

- (a) X. Chen, K. M. Engle, D.-H. Wang and J.-Q. Yu, Angew. Chem., Int. Ed., 2009, 48, 5094–5115; (b) L. Ackermann, Chem. Commun., 2010, 46, 4866–4877; (c) D. A. Colby, R. G. Bergman and J. A. Ellman, Chem. Rev., 2010, 110, 624–655; (d) T. W. Lyons and M. S. Sanford, Chem. Rev., 2010, 110, 1147–1169; (e) K. M. Engle, T.-S. Mei, M. Wasa and J.-Q. Yu, Acc. Chem. Res., 2012, 45, 788–802; (f) J. He, M. Wasa, K. S. L. Chan, Q. Shao and J.-Q. Yu, Chem. Rev., 2017, 117, 8754–8786.
- 2 (a) N. Gürbüz, I. Özdemir and B. Çetinkaya, *Tetrahedron Lett.*, 2005, 46, 2273–2277; (b) K. Padala and M. Jeganmohan, Org. Lett., 2012, 14, 1134–1137; (c) V. Lanke and K. Ramaiah Prabhu, Org. Lett., 2013, 15, 6262–6265; (d) F. Z. Yang, K. Rauch, K. Kettelhoit and L. Ackermann, Angew. Chem., Int. Ed., 2014, 53, 11285–11288; (e) R. Santhoshkumar, S. Mannathan and C.-H. Cheng, J. Am. Chem. Soc., 2015, 137, 16116–16120.
- 3 (a) S. J. Tremont and H. U. Rahman, *J. Am. Chem. Soc.*, 1984, 106, 5759–5760; (b) X. Chen, C. E. Goodhue and J.-Q. Yu, *J. Am. Chem. Soc.*, 2006, 128, 12634–12635; (c) X. Chen, J.-J. Li, X.-S. Hao, C. E. Goodhue and J.-Q. Yu, *J. Am. Chem.*

Soc., 2006, 128, 78-79; (d) L. Ackermann, P. Novák, R. Vicente and N. Hofmann, Angew. Chem., Int. Ed., 2009, 48, 6045-6048; (e) Y.-H. Zhang, B.-F. Shi and J.-Q. Yu, Angew. Chem., Int. Ed., 2009, 48, 6097-6100; (f) D. Shabashov and O. Daugulis, J. Am. Chem. Soc., 2010, 132, 3965-3972; (g) Q. Chen, L. Ilies and E. Nakamura, J. Am. Chem. Soc., 2011, 133, 428-429; (h) Y. Zhao and G. Chen, Org. Lett., 2011, 13, 4850-4853; (i) Y. Aihara and N. Chatani, J. Am. Chem. Soc., 2013, 135, 5308-5311; (j) K. Chen, F. Hu, S.-Q. Zhang and B.-F. Shi, Chem. Sci., 2013, 4, 3906-3911; (k) S. R. Neufeldt, C. K. Seigerman and M. S. Sanford, Org. Lett., 2013, 15, 2302-2305; (l) P. S. Thuy-Boun, G. Villa, D. Dang, P. Richardson, S. Su and J.-Q. Yu, J. Am. Chem. Soc., 2013, 135, 17508-17513; (m) S.-Y. Zhang, G. He, W. A. Nack, Y. Zhao, O. Li and G. Chen, J. Am. Chem. Soc., 2013, 135, 2124-2127; (n) S.-Y. Zhang, Q. Li, G. He, W. A. Nack and G. Chen, J. Am. Chem. Soc., 2013, 135, 12135-12141; (o) K. Chen and B.-F. Shi, Angew. Chem., Int. Ed., 2014, 53, 11950-11954; (p) L. Ilies, T. Matsubara, S. Ichikawa, S. Asako and E. Nakamura, J. Am. Chem. Soc., 2014, 136, 13126-13129; (q) R.-Y. Zhu, J. He, X.-C. Wang and J.-Q. Yu, J. Am. Chem. Soc., 2014, 136, 13194-13197; (r) H. Wang, S. Yu, Z. Qi and X. Li, Org. Lett., 2015, 17, 2812-2815; (s) J. Wippich, I. Schnapperelle and T. Bach, Chem. Commun., 2015, 51, 3166-3168; (t) S.-Y. Zhang, Q. Li, G. He, W. A. Nack and G. Chen, J. Am. Chem. Soc., 2015, 137, 531-539; (u) K. Chen, X. Li, S.-Q. Zhang and B.-F. Shi, Chem. Commun., 2016, 52, 1915-1918; (v) G. Cera, T. Haven and L. Ackermann, Angew. Chem., Int. Ed., 2016, 55, 1484-1488; (w) P. Peng, J. Wang, H. Jiang and H. Liu, Org. Lett., 2016, 18, 5376-5379; (x) J. M. Wiest, A. Pothig and T. Bach, Org. Lett., 2016, 18, 852-855; (y) Z. Chen, L. a. Hu, F. Zeng, R. Zhu, S. Zheng, Q. Yu and J. Huang, Chem. Commun., 2017, 53, 4258-4261; (z) Q. Shao, J. He, Q.-F. Wu and J.-Q. Yu, ACS Catal., 2017, 7, 7777-7782.

4 (a) S. Murai, F. Kakiuchi, S. Sekine, Y. Tanaka, A. Kamatani, M. Sonoda and N. Chatani, Nature, 1993, 366, 529-531; (b) F. Kakiuchi, M. Yamauchi, N. Chatani and S. Murai, Chem. Lett., 1996, 25, 111-112; (c) C. P. Lenges and M. Brookhart, J. Am. Chem. Soc., 1999, 121, 6616–6623; (d) C.-H. Jun, J.-B. Hong, Y.-H. Kim and K.-Y. Chung, Angew. Chem., Int. Ed., 2000, 39, 3440-3442; (e) Y.-G. Lim, J.-S. Han, S.-S. Yang and J. H. Chun, Tetrahedron Lett., 2001, 42, 4853-4856; (f) R. K. Thalji, K. A. Ahrendt, R. G. Bergman and J. A. Ellman, J. Am. Chem. Soc., 2001, 123, 9692-9693; (g) C.-H. Jun, C. W. Moon, J.-B. Hong, S.-G. Lim, K.-Y. Chung and Y.-H. Kim, Chem.-Eur. J., 2002, 8, 485-492; (h) R. K. Thalji, J. A. Ellman and R. G. Bergman, J. Am. Chem. Soc., 2004, 126, 7192–7193; (i) R. Martinez, R. Chevalier, S. Darses and J.-P. Genet, Angew. Chem., Int. Ed., 2006, 45, 8232-8235; (j) A. Watzke, R. M. Wilson, S. J. O'Malley, R. G. Bergman and Ellman, Synlett, 2007, 2007, 2383–2389; (k) Α. J. K. Tsuchikama, M. Kasagawa, Y.-K. Hashimoto, K. Endo and T. Shibata, J. Organomet. Chem., 2008, 693, 3939-3942; (1) F. Kakiuchi, T. Kochi, E. Mizushima and S. Murai, J. Am. *Chem. Soc.*, 2010, **132**, 17741–17750; (*m*) G. E. M. Crisenza, N. G. McCreanor and J. F. Bower, J. Am. Chem. Soc., 2014,

136, 10258–10261; (*n*) N. Kimura, T. Kochi and F. Kakiuchi, *J. Am. Chem. Soc.*, 2017, **139**, 14849–14852.

- 5 (a) F. Kakiuchi, Y. Tanaka, T. Sato, N. Chatani and S. Murai, *Chem. Lett.*, 1995, 24, 679–680; (b) B. M. Trost, K. Imi and I. W. Davies, *J. Am. Chem. Soc.*, 1995, 117, 5371–5372; (c) T. Sato, F. Kakiuchi, N. Chatani and S. Murai, *Chem. Lett.*, 1998, 27, 893–894; (d) F. Kakiuchi, T. Sato, K. Igi, N. Chatani and S. Murai, *Chem. Lett.*, 2001, 30, 386–387; (e) C.-H. Jun, C. W. Moon, Y.-M. Kim, H. Lee and J. H. Lee, *Tetrahedron Lett.*, 2002, 43, 4233–4236; (f) D. A. Colby, R. G. Bergman and J. A. Ellman, *J. Am. Chem. Soc.*, 2006, 128, 5604–5605.
- 6 (*a*) Z. Wang, B. J. Reinus and G. Dong, *J. Am. Chem. Soc.*, 2012, **134**, 13954–13957; (*b*) F. Mo and G. Dong, *Science*, 2014, **345**, 68–72.
- 7 Z. Dong, Z. Ren, S. J. Thompson, Y. Xu and G. Dong, *Chem. Rev.*, 2017, **117**, 9333–9403.
- 8 (a) X.-Y. Chen, S. Ozturk and E. J. Sorensen, *Org. Lett.*, 2017, 19, 6280–6283; (b) X.-Y. Chen and E. J. Sorensen, *J. Am. Chem. Soc.*, 2018, 140, 2789–2792.
- 9 (a) Q. Zhao, T. Poisson, X. Pannecoucke and T. Besset, Synthesis, 2017, 49, 4808-4826; (b) P. Gandeepan and L. Ackermann, Chem, 2018, 4, 1-24; (c) S. St John-Campbell and J. A. Bull, Org. Biomol. Chem., 2018, 16, 4582-4595.
- 10 (a) F.-L. Zhang, K. Hong, T.-J. Li, H. Park and J.-Q. Yu, *Science*, 2016, 351, 252–256; (b) Y. Wu, Y.-Q. Chen, T. Liu, M. D. Eastgate and J.-Q. Yu, *J. Am. Chem. Soc.*, 2016, 138, 14554–14557; (c) K. Hong, H. Park and J.-Q. Yu, *ACS Catal.*, 2017, 7, 6938–6941; (d) X.-H. Liu, H. Park, J.-H. Hu, Y. Hu, Q.-L. Zhang, B.-L. Wang, B. Sun, K.-S. Yeung, F.-L. Zhang and J.-Q. Yu, *J. Am. Chem. Soc.*, 2017, 139, 888–896; (e) H. Park, P. Verma, K. Hong and J.-Q. Yu, *Nat. Chem.*, 2018, 10, 755–762.
- 11 (a) F. Ma, M. Lei and L. Hu, Org. Lett., 2016, 18, 2708–2711; (b) Y. Xu, M. C. Young, C. Wang, D. M. Magness and G. Dong, Angew. Chem., Int. Ed., 2016, 55, 9084-9087; (c) R. Yang, Q. Li, Y. Liu, G. Li and H. Ge, J. Am. Chem. Soc., 2016, 138, 12775-12778; (d) Y.-F. Zhang, B. Wu and Z.-J. Shi, Chem.-Eur. J., 2016, 22, 17808-17812; (e) D. L. Mu, X. M. Wang, G. Chen and G. He, J. Org. Chem., 2017, 82, 4497-4503; (f) X.-Y. Chen, S. Ozturk and E. J. Sorensen, Org. Lett., 2017, 19, 1140-1143; (g) Y. Liu and H. Ge, Nat. Chem., 2017, 9, 26-32; (h) S. St John-Campbell, A. J. P. White and J. A. Bull, Chem. Sci., 2017, 8, 4840-4847; (i) J. Xu, Y. Liu, Y. Wang, Y. Li, X. Xu and Z. Jin, Org. Lett., 2017, 19, 1562-1565; (j) A. Yada, W. Liao, Y. Sato and M. Murakami, Angew. Chem., Int. Ed., 2017, 56, 1073-1076; (k) Q.-J. Yao, S. Zhang, B.-B. Zhan and B.-F. Shi, Angew. Chem., Int. Ed., 2017, 56, 6617-6621; (l) B. Li, K. Seth, B. Niu, L. Pan, H. Yang and H. Ge, Angew. Chem., Int. Ed., 2018, 57, 3401-3405; (m) D. Mu, G. He and G. Chen, Chem.-Asian J., 2018, 13, 2423-2426; (n) F. Li, Y. Zhou, H. Yang, D. Liu, B. Sun and F.-L. Zhang, Org. Lett., 2018, 20, 146-149; (o) G. Liao, Q. J. Yao, Z. Z. Zhang, Y. J. Wu, D. Y. Huang and B. F. Shi, Angew. Chem., Int. Ed., 2018, 57, 3661-3665; (p) X. Liu, Z. Wang, Q. Chen, M.-y. He and L. Wang, Appl. Organomet. Chem., 2018, 32, e4039; (q) L. Pan, K. Yang, G. Li and

H. Ge, Chem. Commun., 2018, 54, 2759-2762; (r) J. Xu, Y. Liu, J. Zhang, X. Xu and Z. Jin, Chem. Commun., 2018, 54, 689-692; (s) D.-Y. Wang, S.-H. Guo, G.-F. Pan, X.-Q. Zhu, Y.-R. Gao and Y.-Q. Wang, Org. Lett., 2018, 20, 1794-1797; (t) O. K. Rasheed, Synlett, 2018, 29, 1033-1036; (u) X. Wang, S. Song and N. Jiao, Chin. J. Chem., 2018, 36, 213-216.

12 (a) J. Wencel-Delord, F. W. Patureau and F. Glorius, in C-H Bond Activation and Catalytic Functionalization I, ed. P. H. Dixneuf and H. Doucet, Springer International Publishing,

Cham, 2016, pp. 1–27; (b) J. G. Kim, K. Shin and S. Chang, in C-H Bond Activation and Catalytic Functionalization I, ed. P. H. Dixneuf and H. Doucet, Springer International Publishing, Cham, 2016, pp. 29-51.

- 13 (a) M. Rueping and B. J. Nachtsheim, Beilstein J. Org. Chem., 2010, 6, 6; (b) M. A. J. Duncton, MedChemComm, 2011, 2, 1135-1161.
- 14 J. R. Hummel, J. A. Boerth and J. A. Ellman, Chem. Rev., 2017, 117, 9163-9227.

Chemical Science