Journal of Materials Chemistry A



PAPER

View Article Online
View Journal | View Issue



Cite this: J. Mater. Chem. A, 2023, 11, 14860

Selective conversion of CO₂ to CH₄ enhanced by WO₃/In₂O₃ S-scheme heterojunction photocatalysts with efficient CO₂ activation[†]

Ying He,^a Zhengpeng Yang,^a Jiaguo Yu, ^b a Difa Xu,^b Chengyuan Liu,^c Yang Pan, ^b c Wojciech Macyk ^d and Feiyan Xu ^b *

Solar-powered CO_2 reduction is a promising approach for mitigating the energy crisis and environmental issues. However, its efficiency is hindered by challenges including difficult CO_2 activation, rapid charge recombination, and uncontrollable selectivity. Here, we develop WO_3/In_2O_3 S-scheme heterojunction photocatalysts by depositing In_2O_3 nanoparticles onto WO_3 nanosheets for CO_2 photoreduction. The Fermi level difference triggers electron transfer upon coupling, generating an internal electric field pointing from In_2O_3 to WO_3 at the interface. This impels oriented charge transfer and effective separation of the powerful photoinduced carriers. With the unique S-scheme mechanism and the efficient activation of CO_2 molecules on the In_2O_3 surface, the resulting WO_3/In_2O_3 heterostructures exhibit enhanced CO_2 photoreduction performance with $\sim 53.7\%$ selectivity for CH_4 , without any molecule cocatalyst or scavenger. *In situ* irradiation X-ray photoelectron spectroscopy, *in situ* diffuse reflectance infrared Fourier transform spectroscopy, along with density functional theory simulations are conducted to elucidate the photocatalytic and CO_2 -reduction mechanism, and the enhanced CH_4 -selectivity.

Received 18th May 2023 Accepted 7th June 2023

DOI: 10.1039/d3ta02951d

rsc.li/materials-a

1. Introduction

Recently, the incessant combustion of fossil fuels has led to a substantial increase in atmospheric carbon dioxide (CO₂) concentration, causing grave environmental pollution and concerns about energy scarcity.¹⁻⁹ To tackle these issues, a promising strategy is the photocatalytic reduction of CO₂ to valuable solar fuels driven by abundant, clean, and inexhaustible sunlight.^{10,11} Nevertheless, the linear CO₂ molecules exhibit thermodynamic stability with a high dissociation energy of the C=O bond (~750 kJ mol⁻¹), making their adsorption and activation onto the catalyst surface challenging.^{12,13} Additionally, the CO₂ photoreduction process is intricate and involves multiple photoelectron transfer, which leads to diverse reduction products, including CO, CH₄, CH₃OH, *etc.*, with unpredictable selectivity. Although CH₄, the major component of

natural gas, has the lowest reduction potential among all the

Indium oxide (In_2O_3) is a popular reduction photocatalyst with a high conduction band level, narrow band gap (\sim 2.8 eV) and visible light absorption. ^{22,23} It has been reported that stable CO_2 molecules can be highly activated on the In_2O_3 surface to enhance CO_2 photoreduction activity, but the selectivity of CH_4 has not been modulated. ²² In addition, the recombination of photogenerated carriers in unitary In_2O_3 occurs more readily than transferring to the catalyst surface to participate in photoreactions, leading to poor photocatalytic performance. ^{24,25} Therefore, the development of In_2O_3 -based heterojunction photocatalysts that enable efficient spatial separation of electron/hole pairs and selective CO_2 -to- CH_4 conversion enhancement is desirable but challenging.

Coupling two semiconductors to fabricate an S-scheme heterojunction offers tremendous potential in augmenting photoactivity, owing to the effective separation of photogenerated carriers and their robust redox capability. Separation and reduction photocatalysts. The variance in their Fermi levels

products (-0.24 V vs. NHE), it requires eight photoelectrons, making it more difficult to produce than others from a kinetic perspective. Although a variety of photocatalysts have been reported for CO_2 reduction to CH_4 , $^{14\text{-}21}$ most still suffer from uncontrollable selectivity and low conversion efficiency. Thus, designing highly active photocatalysts with efficient CO_2 activation and high CH_4 selectivity is still a daunting task. Indium oxide (In_2O_3) is a popular reduction photocatalyst

^eLaboratory of Solar Fuel, Faculty of Materials Science and Chemistry, China University of Geosciences, 68 Jincheng Street, Wuhan 430078, P. R. China. E-mail: xufeiyan@cug.edu.cn

^bHunan Key Laboratory of Applied Environmental Photocatalysis, Changsha University, Changsha, 410022, P. R. China

^{*}National Synchrotron Radiation Laboratory, University of Science and Technology of China, Hefei, 230026, P. R. China

^dFaculty of Chemistry, Jagiellonian University, ul. Gronostajowa 2, Kraków 30-387, Poland

[†] Electronic supplementary information (ESI) available. See DOI: https://doi.org/10.1039/d3ta02951d

elicits electron transfer upon contact, thereby resulting in the bending of energy bands and the creation of an internal electric field (IEF) at their interface. As a consequence of the bent bands, IEF, and coulombic attraction, the futile photogenerated electrons in the oxidation photocatalyst and the holes in the reduction photocatalyst amalgamate, accomplishing the efficient spatial separation of charge carriers with adequate redox ability to boost the photocatalytic performance.²⁹⁻³² Tungsten trioxide (WO3) is an oxidation photocatalyst that exhibits visible-light response and potent oxidizing ability, attributable to its narrow band gap (2.4-2.8 eV) and positive valence band position.33,34 Given the interweaved band structures and disparity in work functions, the combination of In₂O₃ with WO₃ might engender a desirable S-scheme heterojunction photocatalyst with anticipated charge separation, strong redox ability, and heightened CO₂ activation, thereby enhancing CO₂ photoreduction performance. 22,35,36

Herein, we synthesized WO₃/In₂O₃ S-scheme heterojunction photocatalysts by depositing In₂O₃ nanoparticles on WO₃ nanosheets through an immersion-annealing technique. Compared to pure WO₃, the resulting WO₃/In₂O₃ heterostructures revealed elevated selectivity in the conversion of CO₂ into CH₄ (53.7%) and enhanced CO₂ reduction efficiency without any molecular cocatalyst or scavenger. Such superior performance was ascribed to the S-scheme charge transfer mechanism and the effective CO2 activation on the In2O3 surface, which were verified through in situ irradiation X-ray photoelectron spectroscopy (XPS), time-resolved luminescence spectroscopy (TRPL), density functional theory (DFT) calculation and temperature-programmed desorption of CO2 (CO2-TPD). In situ diffuse reflectance infrared Fourier transform spectroscopy (DRIFTS) and theoretical simulations were also employed to elucidate the CO₂ reduction mechanism and the potential causes for the high selectivity of CH4. Our work may present a novel perspective for designing exceptional S-scheme heterojunction photocatalysts that facilitate efficient CO₂ activation and improved selective CO₂-to-CH₄ conversion.

2. Experimental details

2.1 Synthesis of WO₃·H₂O nanosheets

Typically, a total of 3.6 mmol of sodium tungstate dihydrate (Na₂WO₄·2H₂O) and 3.0 mL of tetrafluoroboric acid (HBF₄, 40 wt%) were dissolved in 60 mL of deionized water. The resulting light-yellow solution was transferred to a 100 mL Teflon-lined stainless autoclave and reacted at 100 °C for 12 h. Upon completion of the reaction, yellow precipitates were centrifuged and washed with deionized water and ethanol for three times, followed by drying at 80 °C in an oven to obtain the WO₃·H₂O nanosheets.

2.2 Preparation of WO₃/In₂O₃ heterostructures

A certain amount of indium nitrate (In(NO₃)₃·4H₂O) was added to a 30 mL aqueous solution containing 200 mg of WO₃·H₂O nanosheets. The mixture was magnetically stirred for 2 h, followed by drying in an oven at 90 °C. The resulting solid products

were annealed in air at 500 °C for 2 h, with a heating rate of 2 °C min $^{-1}$. The obtained WO $_3$ /In $_2$ O $_3$ heterostructures were labelled as WI $_3$ (x=5,10 and 15), where W and I represent WO $_3$ and In $_2$ O $_3$ respectively; x is the molar ratio of In $_2$ O $_3$ in WO $_3$ /In $_2$ O $_3$ nanohybrids.

Results and discussion

3.1 Activation and photoreduction of CO_2 over WO_3/In_2O_3 heterojunctions

The adsorption and activation of CO2 molecules on catalysts were first investigated by DFT calculations since they are essential steps for CO₂ photoreduction. Fig. 1a and b show that when CO2 is adsorbed onto the In2O3 surface, the O=C=O bond is visibly bent at an angle of 129.33°, and the bond length is stretched in comparison with free CO₂ molecules (1.16 Å). Both the C and O atoms of CO₂ form chemical bonds with the O and In atoms of In₂O₃. Moreover, In₂O₃ donates 0.2 electrons to CO₂ when CO₂ adsorbs on In₂O₃ (Fig. 1c), which is further supported by the planar-averaged charge density difference along the Z direction as shown in Fig. S1.† The investigation of the CO₂ adsorption capability reveals that pure In₂O₃ and WI10 exhibit stronger CO₂ adsorption compared to pristine WO₃, following the same trend as the N2 adsorption (Fig. S2 and Table S1†). The CO₂-TPD results demonstrate that pure WO₃, In₂O₃ and WI10 all display desorption peaks at 80-200 °C assigned to the physical adsorption of CO₂ (Fig. 1d).³⁷⁻³⁹ In the temperature range of 400-800 °C, no significant signals are detected over pristine WO₃. However, both pure In₂O₃ and WI10 reveal three prominent desorption peaks corresponding to the decomposition of b-CO₃²⁻ (\sim 450 °C) and m-CO₃²⁻ (550-750 °C) species, suggesting strong chemisorption interactions between CO2 molecules and In₂O₃.40-42 Furthermore, in situ DRIFTS spectra obtained after adsorption of CO2 for 15, 30, 45, and 60 min exhibit distinct peaks of formaldehyde (HCHO) (1750 and 1770 cm^{-1}), monodentate carbonate (m-CO₃²⁻) (1590, 1560 and 1540 cm⁻¹), bidentate carbonate (b-CO₃²⁻) (1425, 1410, 1380, and 1340 cm^{-1}), and bicarbonate (HCO₃⁻) (1180, 1110 and 1030 cm⁻¹) over In₂O₃ and WI10 (Fig. S3†). These results indicate that CO₂ can be chemisorbed and activated by In₂O₃, and In₂O₃ is the preferable active site for CO₂ photoreduction in the heterojunctions.

The photocatalytic performance toward CO₂ reduction was evaluated in an online closed gas-circulation system (OLPCRS-2, Shanghai Boyi Scientific Instrument Co., Ltd) with a quartz reactor under visible light irradiation (Fig. S4†). CO and CH₄ were identified as the reduction products, and O₂ was determined as the oxidation product. Control experiments revealed that no product can be detected in the dark or in the absence of CO₂. As shown in Fig. 1e and f, pristine WO₃ and In₂O₃ both reveal lower production yields of CO and CH₄ due to the rapid recombination of photogenerated charge carriers within the unitary photocatalyst. After coupling WO₃ with In₂O₃, the CO₂ reduction efficiency is enhanced, reaching the highest evolution yield of 6.6 and 5.4 μmol g⁻¹ for CO and CH₄ over WI10. Excessive loading of In₂O₃ nanoparticles on WO₃ nanosheets, *i.e.*, WI15, deteriorates the photocatalytic performance owing to

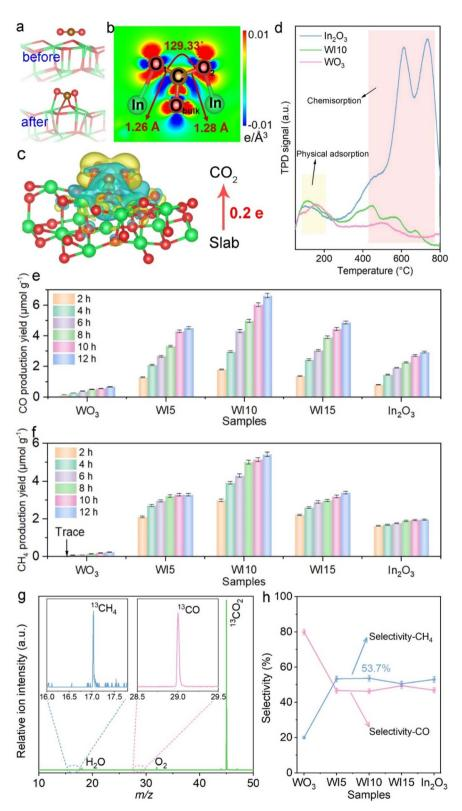


Fig. 1 (a and b) Optimized structure and (c) the corresponding charge density difference images of the CO₂ molecule adsorbed on the In_2O_3 (111) surface. (d) CO_2 -TPD spectra of In_2O_3 , WI10 and WO₃. Photocatalytic CO_2 reduction activities over WO₃, WIx, and In_2O_3 during the 12 h experiment performed under visible light irradiation: time course of (e) CO and (f) CH_4 production yields. (g) SVUV-PIMS spectra of the products collected after $^{13}CO_2$ photoreduction for WI10 at $h\nu=14.2$ eV. (h) The selectivity of CO and CH_4 over WO₃, WIx, and In_2O_3 samples.

the light shielding effect. During CO2 photoreduction, the photogenerated holes oxidize H₂O to produce O₂ in the absence of sacrificial agents, and the evolution rate of O2 (Fig. S5†) follows the same tendency as that of CO and CH₄. The apparent quantum efficiency (AQE) of CO₂ photoreduction was measured at different monochromatic wavelengths including 365, 380, 400, 420, 450, and 500 nm over WO₃/In₂O₃ nanohybrids. Clearly, the trend of AQE matches well with the light absorption spectrum of WI10 (Table S2, Fig. S6†), affirming the photocatalytic nature of CO_2 reduction. The synchrotron-radiation vacuum ultraviolet photoionization mass spectrometry (SVUV-PIMS) was employed to disclose the origin of the products by using isotope-labeled carbon dioxide (13CO₂) as the substitute source gas. At a photon energy of 14.2 eV, the WO₃/In₂O₃ heterojunctions yield a mixture of 13 CH₄ (m/z=17) and 13 CO (m/z= 29) as shown in Fig. 1g, which confirms that the evolved reduction products indeed originate from the photoreduction of CO₂ rather than any carbonaceous impurities.⁴⁶

Notably, the selectivity of CH₄ over WO₃/In₂O₃ nanohybrids is higher than that of CO and reaches the maximum of 53.7% over WI10 as revealed in Fig. 1h. In order to uncover the underlying reasons for the high selectivity of CH₄, as well as the reaction mechanism, in situ DRIFTS experiments along with DFT calculations were carried out. As shown in Fig. 2a, when CO₂/H₂O is introduced into the system in the dark, peaks of HCHO, m-CO₃²⁻, b-CO₃²⁻ and HCO₃⁻ are detected, strongly remanifesting the chemisorption of CO2 on the catalyst surface.47,48 Under light irradiation, new adsorption peaks assigned to *COOH (1669 cm⁻¹), *CO (2079 cm⁻¹), *CHO (1012 cm⁻¹), *CH₂O (2855 cm⁻¹) and *CH₃O (1042 and 1181 cm⁻¹) are observed, which are significant intermediates in the conversion of CO₂ to CH₄. 49-51 Accordingly, a probable CO₂ photoreduction mechanism over WO₃/In₂O₃ composites is proposed as follows, where * stands for the active sites on WO₃/ In₂O₃ heterojunctions.

$$* + CO_2 \rightarrow *CO_2 \tag{1}$$

$$*CO_2 + H^+ + e^- \rightarrow *COOH$$
 (2)

$$*COOH + H^+ + e^- \rightarrow *CO$$
 (3)

$$*CO + H^+ + e^- \rightarrow *CHO \text{ or } *CO \rightarrow CO + *$$
 (4)

$$*CHO + H^{+} + e^{-} \rightarrow *CH_{2}O$$
 (5)

$$*CH_2O + H^+ + e^- \rightarrow *CH_3O$$
 (6)

$$*CH_3O + H^+ + e^- \rightarrow CH_4 + *O$$
 (7)

$$*O + H^+ + e^- \rightarrow *OH$$
 (8)

$$*OH + H^{+} + e^{-} \rightarrow * + H_{2}O$$
 (9)

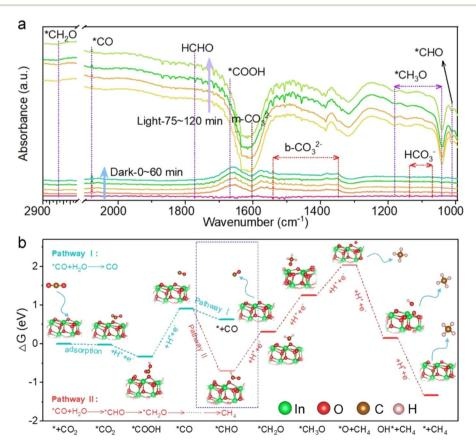


Fig. 2 (a) In situ DRIFT spectra of WI10 after adsorption of CO₂/H₂O for 15, 30, 45, and 60 min in the dark, and then under light irradiation for 75, 90, 105, and 120 min. (b) Gibbs free energy diagram of CO₂ photoreduction over the In₂O₃ (111) slab.

Gibbs free energy (ΔG) calculation of CO_2 photoreduction over the In_2O_3 surface was further conducted to confirm the reaction pathway described above, and the results are presented in Fig. 2b. It is worth noting that the change in ΔG for the protonation of *CO to *CHO (pathway II, -1.61 eV) is much smaller than that for CO desorption form the catalyst surface (pathway I, -0.28 eV), providing a reasonable explanation for the high selectivity of CH_4 during CO_2 photoreduction. Overall, the strong adsorption and activation of CO_2 molecules on the In_2O_3 surface are critical factors contributing to the enhanced CH_4 selectivity and CO_2 reduction performance.

3.2 Characterization of WO₃/In₂O₃ heterojunctions

Structural characterization studies provide additional insights into understanding the boosted photocatalytic activity. The X-

ray diffraction (XRD) pattern of pure WO3 is consistent with the standard monoclinic phase (JCPDS No. 20-1324), and pristine In₂O₃ is indexed to the cubic phase (JCPDS No. 71-2195), respectively (Fig. S7†). In the WIx nanohybrids, the intensity of diffraction peaks attributed to In2O3 increases with its content (x), indicating the synthesis of WO_3/In_2O_3 heterojunctions. The precursor WO₃·H₂O exhibits uniform square nanosheets with a smooth surface as revealed in the field emission scanning electron microscopy (FESEM) image (Fig. S8†). After dehydration, pristine WO3 maintains its nanosheet microscopy with some tiny surface wrinkles (Fig. 3a).53 In FESEM and transmission electron microscopy (TEM) images of WO₃/In₂O₃ nanohybrids (WI10) (Fig. 3b and c), In₂O₃ nanoparticles are clearly observed to be deposited on the surface of WO3 nanosheets. The high-resolution TEM image of WI10 (Fig. 3d) reveals distinct lattice fringes with spacings of 0.292 and 0.375 nm,




Fig. 3 (a) FESEM image of pure WO_3 nanosheets. (b) FESEM, (c) TEM and (d) HRTEM images of WO_3/ln_2O_3 nanostructures (WI10). (e) EDX elemental mappings of W, O, and In elements in WO_3/ln_2O_3 nanohybrids.

corresponding to In₂O₃ (222) and WO₃ (020) planes, respectively. The energy-dispersive X-ray spectroscopy (EDX) elemental mappings of WI10 confirm the existence of W, O and In elements, further affirming the formation of WO₃/In₂O₃ nanohybrids. The phase and morphology of spent WI10 were also evaluated, and there are no detectable changes compared with the fresh sample, indicating substantial photostability of the catalysts (Fig. S9†).

UV-vis diffuse reflectance spectroscopy (DRS) was employed to investigate the optical absorption properties of WO₃, In₂O₃ and WI10. The absorption edges of pure WO3 and In2O3 are located at 470 and 465 nm, respectively, corresponding to the bandgap energies of 2.81 and 2.97 eV (Fig. S10†). The light harvesting of WI10 is slightly improved compared to pristine WO₃, indicating the successful hybridization of WO₃ and In₂O₃. XPS was carried out to analyze the chemical states and surface

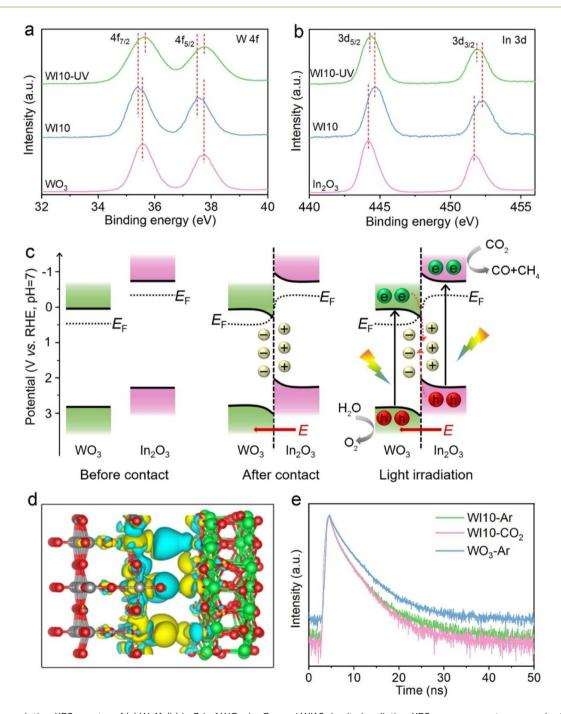


Fig. 4 High-resolution XPS spectra of (a) W 4f, (b) In 3d of WO₃, In₂O₃, and WI10. In situ irradiation XPS measurement was conducted under UV light irradiation. (c) Schematic illustration of the formation and charge separation of the WO₃/In₂O₃ S-scheme heterojunction. (d) The charge density difference of the WO₃/In₂O₃ heterojunctions; cyan and yellow regions represent electron depletion and accumulation, respectively; grey, green, and red spheres represent W, In and O atoms, respectively. (e) TRPL spectra of WO₃ and WI10 in different atmospheres.

compositions of the resultant samples. The survey spectrum of WI10 demonstrates the presence of the In element, as well as W and O elements derived from the WO3 matrix (Fig. S11a†). The W 4f XPS spectra (Fig. 4a) exhibit two distinct peaks at 35.6 and 37.7 eV, corresponding to hexavalent W⁶⁺.54,55 The binding energies (BEs) of In 3d_{5/2} and In 3d_{3/2} are observed to be 444.2 and 451.7 eV, respectively, confirming the existence of trivalent In³⁺ (Fig. 4b).^{56,57} After the photoreaction, the chemical states of WO₃/In₂O₃ heterojunctions exhibit imperceptible changes as manifested by the W 4f and In 3d XPS spectra (Fig. S12†), further confirming the stability of catalysts. The O 1s XPS spectra (Fig. S11b-d†) reveal the presence of lattice oxygen (530.5 eV), adsorbed oxygen (533.2 eV), and surface hydroxyls (531.9 eV) in the samples.58 Notably, the BEs of W 4f in WI10 display negative shifts in comparison with those in pure WO₃, while the peaks of In 3d in WI10 shift positively relative to pure In₂O₃. Such an intriguing phenomenon suggests the migration of electrons from In₂O₃ to WO₃ upon hybridization, creating an IEF with the direction from In₂O₃ to WO₃ at their interface to facilitate the efficient separation of photogenerated charge carriers (as discussed below).

3.3 Insights into the S-scheme charge separation mechanism

The band structure of WO₃ and In₂O₃ was first investigated to unravel the charge transfer and separation mechanism over WO₃/In₂O₃ heterojunctions. The potentials of the VB maximum and CB minimum of WO₃ and In₂O₃ are calculated to be 2.88 and 0.07 V, as well as 2.28 and -0.69 V (vs. RHE), respectively, based on Mott-Schottky plots, valence band XPS spectra (Fig. S13†) and the band gap (Fig. S10b†). According to the electrostatic potentials along the z-axis of WO₃ (001) and In₂O₃ (111) (Fig. S14†), the work function (Φ) of WO₃ and In₂O₃ is estimated to be 6.54 and 5.87 eV, respectively, indicating that In_2O_3 has a higher Fermi level (E_F) than WO₃. Additionally, the contact potential difference (CPD) between the samples and the standard gold tip of the Kelvin probe instrument reveals that the calculated Φ level of WO₃ is larger than that of In₂O₃ (Fig. S15†), aligning with the DFT results. As a consequence, electrons in In2O3 will spontaneously diffuse to WO3 upon contact until reaching the same $E_{\rm F}$ at their interface, which will lead to the bending of their energy bands and the creation of an IEF pointing from In₂O₃ to WO₃ (Fig. 4c). The charge density difference of DFT simulation (Fig. 4d) shows that In₂O₃ donates electrons (cyan area) while WO₃ gains electrons (yellow area) at their interface, further confirming the above electron transfer pathway between WO₃ and In₂O₃.

Under light irradiation, the electrons in WO_3 and In_2O_3 VBs are initially photoexcited to their CBs. Due to the bent bands and IEF, the photogenerated electrons in the WO_3 CB tend to transfer to the In_2O_3 VB and recombine with its holes, indicating the formation of S-scheme heterojunctions between WO_3 and In_2O_3 . Ultimately, the powerful photoelectrons in the In_2O_3 CB and photoholes in the WO_3 VB are reserved to participate in photocatalytic reactions (Fig. 4c). Such an S-scheme charge transfer route not only efficiently separates photoinduced

carriers, but also preserves the strong redox ability of surviving electrons and holes, thereby definitely enhancing CO_2 photoreduction performance and selectively producing CH_4 .

In situ irradiation XPS was carried out to verify the proposed S-scheme charge transfer pathway within the WO₃/In₂O₃ heterostructure. As presented in Fig. 4a and b, the BEs of W 4f shift positively under illumination, while the In 3d BEs show negative shifts with reference to their respective values measured in the dark. These results support the transfer of photogenerated electrons from WO3 to In2O3 and validate the suggested Sscheme photocatalytic mechanism. To gain a better understanding of how charge carriers are transferred in WO₃/In₂O₃ heterostructures, TRPL spectra of pure WO₃ and WI10 were collected under different atmospheres. As shown in Fig. 4e and Table S3,† the shorter lifetime (τ_1) of WI10 is only 0.76 ns in an Ar atmosphere, which is shorter than that of pure WO_3 (0.96 ns). This suggests that the photoexcited electrons in WO₃ transfer to In₂O₃ and the radiative recombination is retarded. Consequently, only a small fraction of photoelectrons of WI10 engage in the photocarrier recombination to emit fluorescence, resulting in shorter lifetimes of τ_2 and τ_3 . These results provide further evidence for the S-scheme charge separation mechanism in WO₃/In₂O₃ heterojunctions. In addition, the average lifetime (τ_a) of WI10 in a CO₂ atmosphere is shorter compared to that in an Ar atmosphere (3.38 vs. 3.56 ns), which indicates that a great deal of photoinduced electrons in the In₂O₃ CB are delivered to CO2 molecules for surface photoreduction and fewer photocarriers are involved in detectable recombination.59,60 Photoelectrochemical measurements were further conducted to analyze the charge separation efficiency. As shown in Fig. S16,† WI10 displays higher photocurrent density and smaller charge transfer resistance (R_{ct}) as compared with pristine WO₃, indicating superior electron/hole separation efficiency and lower resistance for charge transfer in the WO₃/In₂O₃ S-scheme heterojunctions. 33,61

Based on the aforementioned analyses, it is suggested that the combination of WO_3 and In_2O_3 to construct S-scheme heterojunctions can effectively promote charge transfer and reduce electron–hole recombination. In concert with the efficient adsorption and activation of CO_2 molecules on the In_2O_3 surface, the resulting WO_3/In_2O_3 S-scheme heterojunctions possess more photoelectrons with high reduction capacity to participate in the CO_2 photoreduction reaction and produce multi-electron products such as CH_4 .

4. Conclusion

To summarize, an S-scheme WO₃/In₂O₃ heterojunction photocatalyst was constructed by depositing In₂O₃ nanoparticles on WO₃ nanosheets *via* a facile immersion-annealing method. DFT calculations, CO₂-TPD and *in situ* DRIFTS revealed that the WO₃/In₂O₃ heterostructures displayed efficient chemisorption and activation of CO₂ molecules. The difference in Fermi levels caused electrons to transfer from In₂O₃ to WO₃, thus forming an IEF and bending the energy bands at the interface, as evidenced by XPS and DFT results. Under light irradiation, photoinduced electrons in the WO₃ CB recombined with the holes in the In₂O₃

VB, driven by the bent bands and IEF, following an S-scheme charge transfer pathway and achieving efficient separation efficiency of powerful photogenerated charge carriers. As a result, the optimized WO₃/In₂O₃ heterojunctions exhibited enhanced CO₂ photoreduction performance with ~53.7% selectivity for CH₄, in the absence of any molecule cocatalyst or scavenger. The CO₂ photoreduction mechanism and underlying reasons for high CH₄-selectivity were uncovered via in situ DRIFTS, along with Gibbs free-energy calculations. This work offers a perspective on designing novel S-scheme heterojunction photocatalysts for efficient CO₂ photoreduction and selective conversion of CO2 to CH4.

Author contributions

Y. H., J. Y., and F. X. conceived and designed the experiments. Y. H. and Z. Y. conducted material synthesis, the characterizations of the materials, and the photocatalytic test. C. L. and Y. P. performed the SVUV-PIMS test. Y. H., J. Y., D. X., W. M., and F. X. contributed to data analysis. Y. H. wrote the manuscript. F. X. supervised the project, performed DFT calculations, and revised the manuscript. All authors discussed the results and commented on the manuscript.

Conflicts of interest

There are no conflicts to declare.

Acknowledgements

This work was supported by the National Key Research and Development Program of China (2022YFE0115900), National Natural Science Foundation of China (52003213, 22238009, 51932007, and 22261142666), China Postdoctoral Science Foundation (2022M712958) and the Natural Science Foundation of Hubei Province of China (2022CFA001).

References

- 1 S. Patial, R. Kumar, P. Raizada, P. Singh, Q. Van Le, E. Lichtfouse, D. Le Tri Nguyen and V.-H. Nguyen, Boosting light-driven CO₂ reduction into solar fuels: Mainstream avenues for engineering ZnO-based photocatalysts, Environ. Res., 2021, 197, 111134.
- 2 J. Ma, X. Li, Y. Li, G. Jiao, H. Su, D. Xiao, S. Zhai and R. Sun, Single-atom zinc catalyst for co-production of hydrogen and fine chemicals in soluble biomass solution, Adv. Powder Mater., 2022, 1, 100058.
- 3 H. Zhao, R. Yu, S. Ma, K. Xu, Y. Chen, K. Jiang, Y. Fang, C. Zhu, X. Liu, Y. Tang, L. Wu, Y. Wu, Q. Jiang, P. He, Z. Liu and L. Tan, The role of Cu₁-O₃ species in singleatom Cu/ZrO2 catalyst for CO2 hydrogenation, Nat. Catal., 2022, 5, 818-831.
- 4 Y. Li, M. Zhang, L. Zhou, S. Yang, Z. Wu and Y. Ma, Recent Advances in Surface-Modified g-C₃N₄-Based Photocatalysts for H₂ Production and CO₂ Reduction, Acta Phys.-Chim. Sin., 2021, 37, 2009030.

- 5 W. Fu, J. Fan and Q. Xiang, Ag₂S Quantum Dots Decorated on Porous Cubic-CdS Nanosheets-assembled Flowers for Photocatalytic CO₂ Reduction, Chin. J. Struct. Chem., 2022, 41, 2206039-2206047.
- 6 X. Fei, H. Tan, B. Cheng, B. Zhu and L. Zhang, 2D/2D Black Phosphorus/g-C₃N₄ S-Scheme Heterojunction Photocatalysts for CO2 Reduction Investigated using DFT Calculations, Acta Phys.-Chim. Sin., 2021, 37, 2010027.
- 7 V. Hasija, A. Kumar, A. Sudhaik, P. Raizada, P. Singh, Q. Van Le, T. T. Le and V.-H. Nguyen, Step-scheme heterojunction photocatalysts for solar energy, water splitting, CO2 conversion, and bacterial inactivation: a review, Environ. Chem. Lett., 2021, 19, 2941-2966.
- 8 F. Xu, K. Meng, B. Cheng, S. Wang, J. Xu and J. Yu, Unique Sscheme heterojunctions in self-assembled TiO₂/CsPbBr₃ hybrids for CO₂ photoreduction, Nat. Commun., 2020, 11,
- 9 F. Xu, K. Meng, S. Cao, C. Jiang, T. Chen, J. Xu and J. Yu, Stepby-Step Mechanism Insights into the TiO₂/Ce₂S₃ S-Scheme Photocatalyst for Enhanced Aniline Production with Water as a Proton Source, ACS Catal., 2022, 12, 164-172.
- 10 B. Fang, Z. Xing, D. Sun, Z. Li and W. Zhou, Hollow semiconductor photocatalysts for solar energy conversion, Adv. Powder Mater., 2022, 1, 100021.
- 11 Z. Li, D. Wu, W. Gong, J. Li, S. Sang, H. Liu, R. Long and Y. Xiong, Highly Efficient Photocatalytic CO₂ Methanation over Ru-Doped TiO2 with Tunable Oxygen Vacancies, Chin. J. Struct. Chem., 2022, 41, 2212043-2212050.
- 12 R. Das, S. Sarkar, R. Kumar, S. D. Ramarao, A. Cherevotan, M. Jasil, C. P. Vinod, A. K. Singh and S. C. Peter, Noble-Metal-Free Heterojunction Photocatalyst for Selective CO₂ Reduction to Methane upon Induced Strain Relaxation, ACS Catal., 2022, 12, 687-697.
- 13 X. An, Q. Tang, H. Lan, H. Liu, X. Yu, J. Qu, H. Lin and J. Ye, Facilitating Molecular Activation and Proton Feeding by Dual Active Sites on Polymeric Carbon Nitride for Efficient CO₂ Photoreduction, Angew. Chem., Int. Ed., 2022, 61, e2022127.
- 14 Z. Miao, Q. Wang, Y. Zhang, L. Meng and X. Wang, In situ construction of S-scheme AgBr/BiOBr heterojunction with surface oxygen vacancy for boosting photocatalytic CO2 reduction with H₂O, Appl. Catal., B, 2022, 301, 120802.
- 15 Y. Wang, H. Huang, Z. Zhang, C. Wang, Y. Yang, Q. Li and D. Xu, Lead-free perovskite Cs₂AgBiBr₆@g-C₃N₄ Z-scheme system for improving CH₄ production in photocatalytic CO₂ reduction, Appl. Catal., B, 2021, 282, 119570.
- 16 M. Tahir and B. Tahir, Constructing S-scheme 2D/0D g-C₃N₄/ TiO₂ NPs/MPs heterojunction with 2D-Ti₃AlC₂ MAX cocatalyst for photocatalytic CO2 reduction to CO/CH4 in fixed-bed and monolith photoreactors, J. Mater. Sci. Technol., 2022, 106, 195-210.
- 17 L. Wang, B. Zhu, J. Zhang, J. Ghasemi, M. Mousavi and J. Yu, S-scheme heterojunction photocatalysts for CO₂ reduction, Matter, 2022, 5, 4187-4211.
- 18 X. Xiong, Y. Zhao, R. Shi, W. Yin, Y. Zhao, G. I. N. Waterhouse and T. Zhang, Selective photocatalytic CO2 reduction over Zn-based layered double hydroxides

- containing tri or tetravalent metals, *Sci. Bull.*, 2020, **65**, 987–994.
- 19 Z. Liu, S. Wu, M. Li and J. Zhang, Selective Photocatalytic ${\rm CO_2}$ Reduction to ${\rm CH_4}$ on Tri-s-triazine-Based Carbon Nitride via Defects and Crystal Regulation: Synergistic Effect of Thermodynamics and Kinetics, *ACS Appl. Mater. Interfaces*, 2022, **14**, 25417–25426.
- 20 S. Hu, Z. Deng, M. Xing, S. Wu and J. Zhang, Highly Dispersed Cobalt Centers on UiO-66-NH₂ for Photocatalytic CO₂ Reduction, *Catal. Lett.*, 2023, 153, 1475–1482.
- 21 S. Hu, Z. Deng, M. Xing, S. Wu and J. Zhang, Construction of Cu cocatalyst on TiO₂ for regulating the selectivity of photocatalytic CO₂ reduction, *Res. Chem. Intermed.*, 2022, 48, 3275–3287.
- 22 G. Han, C. Liu, Y. Pan, W. Macyk, S. Wageh, A. A. Al-Ghamdi and F. Xu, Artificial Photosynthesis over Tubular In₂O₃/ZnO Heterojunctions Assisted by Efficient CO₂ Activation and S-Scheme Charge Separation, *Adv. Sustain. Syst.*, 2023, 7, 2200381.
- 23 H. Xu, Y. Wang, X. Dong, N. Zheng, H. Ma and X. Zhang, Fabrication of In₂O₃/In₂S₃ microsphere heterostructures for efficient and stable photocatalytic nitrogen fixation, *Appl. Catal.*, *B*, 2019, 257, 117932.
- 24 L. Wang and J. Yu, CO₂ capture and in situ photocatalytic reduction, *Chem Catal.*, 2022, 2, 428–430.
- 25 L. Wang, C. Bie and J. Yu, Challenges of Z-scheme photocatalytic mechanisms, *Trends Chem.*, 2022, 4, 973–983.
- 26 S. Wageh, A. A. Al-Ghamdi and L. Liu, S-Scheme Heterojunction Photocatalyst for CO₂ Photoreduction, *Acta Phys.-Chim. Sin.*, 2021, 37, 2010024.
- 27 Z. Wang, B. Cheng, L. Zhang, J. Yu, Y. Li, S. Wageh and A. A. Al-Ghamdi, S-Scheme 2D/2D Bi₂MoO₆/BiOI van der Waals heterojunction for CO₂ photoreduction, *Chin. J. Catal.*, 2022, 43, 1657–1666.
- 28 K. Alkanad, A. Hezam, Q. A. Drmosh, S. S. G. Chandrashekar, A. A. AlObaid, I. Warad, M. A. Bajiri and L. N. Krishnappagowda, Construction of Bi₂S₃/TiO₂/MoS₂ S-Scheme Heterostructure with a Switchable Charge Migration Pathway for Selective CO₂ Reduction, *Sol. RRL*, 2021, 5, 2100501.
- 29 L. Zhang, J. Zhang, H. Yu and J. Yu, Emerging S-Scheme Photocatalyst, *Adv. Mater.*, 2022, 34, 2107668.
- 30 F. A. Qaraah, S. A. Mahyoub, A. Hezam, A. Qaraah, F. Xin and G. Xiu, Synergistic effect of hierarchical structure and Sscheme heterojunction over O-doped g-C₃N₄/N-doped Nb₂O₅ for highly efficient photocatalytic CO₂ reduction, Appl. Catal., B, 2022, 315, 121585.
- 31 Q. Xu, L. Zhang, B. Cheng, J. Fan and J. Yu, S-Scheme Heterojunction Photocatalyst, *Chem*, 2020, **6**, 1543–1559.
- 32 Z. Wang, B. Cheng, L. Zhang, J. Yu and H. Tan, BiOBr/NiO S-Scheme Heterojunction Photocatalyst for CO₂ Photoreduction, *Sol. RRL*, 2022, **6**, 2100587.
- 33 Y. Lin, G. Huang, L. Chen, J. Zhang and L. Liu, Enhanced CO₂ Photoreduction by Ni(OH)_{2-x}/WO₃ Nanofibers with Efficient CO₂ Activation and Charge Separation, Adv. Sustain. Syst., 2022, 7, 2200364.

- 34 W. Shi, X. Guo, C. Cui, K. Jiang, Z. Li, L. Qu and J. Wang, Controllable synthesis of Cu₂O decorated WO₃ nanosheets with dominant (001) facets for photocatalytic CO₂ reduction under visible-light irradiation, *Appl. Catal.*, *B*, 2019, 243, 236–242.
- 35 Y. Yang, Y. Pan, X. Tu and C. Liu, Nitrogen doping of indium oxide for enhanced photocatalytic reduction of CO₂ to methanol, *Nano Energy*, 2022, **101**, 107613.
- 36 S. Wang, B. Guan and X. Lou, Construction of ZnIn₂S₄-In₂O₃ Hierarchical Tubular Heterostructures for Efficient CO₂ Photoreduction, *J. Am. Chem. Soc.*, 2018, **140**, 5037–5040.
- 37 Z. Deng, S. Hu, J. Ji, S. Wu, H. Xie, M. Xing and J. Zhang, Deep insight of the influence of Cu valence states in cocatalyst on CO₂ photoreduction, *Appl. Catal.*, *B*, 2022, **316**, 121621
- 38 J. Li, X. Pei, Z. Wang, Y. Li and G. Zhang, Boosted charge transfer and selective photocatalytic CO₂ reduction to CH₄ over sulfur-doped K_{0.475}WO₃ nanorods under visible light: Performance and mechanism insight, *Appl. Surf. Sci.*, 2022, **605**, 154632.
- 39 M. Li, Z. Liu, S. Wu and J. Zhang, Advances for CO₂ Photocatalytic Reduction in Porous Ti-Based Photocatalysts, *ACS ES&T Eng.*, 2022, **2**, 942–956.
- 40 S. Hu, C. Dong, Z. Deng, M. Xing and J. Zhang, Tuning Reaction Pathway of CO₂ Photoreduction via PtRu Bimetallic Microstructure Regulation, *J. Phys. Chem. C*, 2021, **125**, 10406–10412.
- 41 Y. Pu, Y. Luo, X. Wei, J. Sun, L. Li, W. Zou and L. Dong, Synergistic effects of Cu₂O-decorated CeO₂ on photocatalytic CO₂ reduction: Surface Lewis acid/base and oxygen defect, *Appl. Catal.*, *B*, 2019, 254, 580–586.
- 42 J. Zhao, Y. Wang, Y. Li, X. Yue and C. Wang, Phase-dependent enhancement for CO₂ photocatalytic reduction over CeO₂/TiO₂ catalysts, *Catal. Sci. Technol.*, 2016, 6, 7967–7975.
- 43 A. Meng, B. Cheng, H. Tan, J. Fan, C. Su and J. Yu, TiO₂/polydopamine S-scheme heterojunction photocatalyst with enhanced CO₂-reduction selectivity, *Appl. Catal., B*, 2021, **289**, 120039.
- 44 S. Wageh, O. A. Al-Hartomy, M. F. Alotaibi and L. Liu, Ionized cocatalyst to promote CO₂ photoreduction activity over core-triple-shell ZnO hollow spheres, *Rare Met.*, 2022, 41, 1077–1079.
- 45 M. Sayed, F. Xu, P. Kuang, J. Low, S. Wang, L. Zhang and J. Yu, Sustained CO₂-photoreduction activity and high selectivity over Mn, C-codoped ZnO core-triple shell hollow spheres, *Nat. Commun.*, 2021, **12**, 4936.
- 46 X. Li, Y. Sun, J. Xu, Y. Shao, J. Wu, X. Xu, Y. Pan, H. Ju, J. Zhu and Y. Xie, Selective visible-light-driven photocatalytic CO₂ reduction to CH₄ mediated by atomically thin CuIn₅S₈ layers, *Nat. Energy*, 2019, 4, 690–699.
- 47 K. Wang, J. Lu, Y. Lu, C. Lau, Y. Zheng and X. Fan, Unravelling the C-C coupling in CO₂ photocatalytic reduction with H₂O on Au/TiO₂-x: Combination of plasmonic excitation and oxygen vacancy, *Appl. Catal., B*, 2021, 292, 120147.

- 48 Y. Zeng, Z. Tang, X. Wu, A. Huang, X. Luo, G. Q. Xu, Y. Zhu and S. L. Wang, Photocatalytic oxidation of methane to methanol by tungsten trioxide-supported atomic gold at room temperature, Appl. Catal., B, 2022, 306, 120919.
- 49 L. Liu, H. Zhao, J. M. Andino and Y. Li, Photocatalytic CO₂ Reduction with H₂O on TiO₂ Nanocrystals: Comparison of Anatase, Rutile, and Brookite Polymorphs and Exploration of Surface Chemistry, ACS Catal., 2012, 2, 1817-1828.
- 50 J. Sheng, Y. He, J. Li, C. Yuan, H. Huang, S. Wang, Y. Sun, Z. Wang and F. Dong, Identification of Halogen-Associated Active Sites on Bismuth-Based Perovskite Quantum Dots for Efficient and Selective CO2-to-CO Photoreduction, ACS Nano, 2020, 14, 13103-13114.
- 51 Y. Liu, D. Shen, Q. Zhang, Y. Lin and F. Peng, Enhanced photocatalytic CO₂ reduction in H₂O vapor by atomically thin Bi₂WO₆ nanosheets with hydrophobic and nonpolar surface, Appl. Catal., B, 2021, 283, 119630.
- 52 X. Yang, S. Wang, N. Yang, W. Zhou, P. Wang, K. Jiang, S. Li, H. Song, X. Ding, H. Chen and J. H. Ye, Oxygen vacancies induced special CO2 adsorption modes on Bi2MoO6 for highly selective conversion to CH₄, Appl. Catal., B, 2019, **259.** 118088.
- 53 H. Yu, M. Wang, J. Yan, H. Dang, H. Zhu, Y. Liu, M. Wen, G. Li and L. Wu, Complete mineralization of phenolic compounds in visible-light-driven photocatalytic ozonation with single-crystal WO3 nanosheets: Performance and mechanism investigation, J. Hazard. Mater., 2022, 433, 128811.
- 54 S. Cao, J. Yu, S. Wageh, A. A. Al-Ghamdi, M. Mousavi, J. B. Ghasemi and F. Xu, H2-production and electrontransfer mechanism of a noble-metal-free WO3@ZnIn2S4 S-

- scheme heterojunction photocatalys, J. Mater. Chem. A, 2022, 10, 17174-17184.
- 55 S. Li, M. Cai, Y. Liu, C. Wang, R. Yan and X. Chen, Constructing Cd_{0.5}Zn_{0.5}S/Bi₂WO₆ S-scheme heterojunction for boosted photocatalytic antibiotic oxidation and Cr(VI) reduction, Adv. Powder Mater., 2023, 2, 100073.
- 56 S. Han, B. Li, L. Huang, H. Xi, Z. Ding and J. Long, Construction of ZnIn₂S₄-CdIn₂S₄ Microspheres for Efficient Photo-catalytic Reduction of CO2 with Visible Light, Chin. J. Struct. Chem., 2022, 41, 2201007-2201013.
- 57 L. Yin, D. Chen, M. Hu, H. Shi, D. Yang, B. Fan, G. Shao, R. Zhang and G. Shao, Microwave-assisted growth of In₂O₃ nanoparticles on WO₃ nanoplates to improve H₂S-sensing performance, J. Mater. Chem. A, 2014, 2, 18867-18874.
- 58 B. Lei, W. Cui, P. Chen, L. Chen, J. Li and F. Dong, C-Doping Induced Oxygen-Vacancy in WO3 Nanosheets for CO2 Activation and Photoreduction, ACS Catal., 2022, 12, 9670-9678.
- 59 S. Nayak, L. Mohapatra and K. Parida, Visible light-driven novel g-C₃N₄/NiFe-LDH composite photocatalyst with enhanced photocatalytic activity towards water oxidation and reduction reaction, J. Mater. Chem. A, 2015, 3, 18622-18635.
- 60 Y. Hu, X. Hao, Z. Cui, J. Zhou, S. Chu, Y. Wang and Z. Zou, Enhanced photocarrier separation in conjugated polymer engineered CdS for direct Z-scheme photocatalytic hydrogen evolution, Appl. Catal., B, 2020, 260, 118131.
- 61 M. Sayed, B. Zhu, P. Kuang, X. Liu, B. Cheng, A. A. Al Ghamdi, S. Wageh, L. Zhang and J. Yu, EPR Investigation on Electron Transfer of 2D/3D g-C₃N₄/ZnO S-Scheme Heterojunction for Enhanced CO₂ Photoreduction, Adv. Sustain. Syst., 2022, 6, 2100264.