ORGANIC CHEMISTRY

FRONTIERS

HIGHLIGHT



View Article Online View Journal | View Issue



Cite this: Org. Chem. Front., 2016, 3, 1535

New strategies and applications using electrophilic cyanide-transfer reagents under transition metal-free conditions

The use of electrophilic cyanide-transfer reagents has become a versatile strategy to access important structural motives in a complementary way compared to other methods. Over the last few years a variety

of different reagents have been very successfully employed for the cyanation of different nucleophiles.

This article highlights some of the most recent impressive achievements in the field of transition metal-

free electrophilic cyanation reactions, which have now become a powerful synthetic tool even with

Johannes Schörgenhumer and Mario Waser*

respect to asymmetric transformations.

Johannes Schörgenhumer was

born in Wels, Austria, in 1990.

He started studying chemistry at

the Johannes Kepler University

Linz in 2010, Austria, where he

graduated in 2015 in Mario

master thesis, he investigated novel reactions using iodine(m)

reagents, such as the organocatalytic approach for asymmetric

electrophilic cyanation reactions.

Since November 2015, he contin-

ued his studies in the same

During

his

group.

Received 25th July 2016, Accepted 23rd August 2016 DOI: 10.1039/c6qo00390g

rsc.li/frontiers-organic

Introduction

The use of cyanides for the construction of carbon–carbon bonds is one of the fundamental strategies in organic chemistry.¹ The basic reactivity of simple cyanides (such as KCN)

Institute of Organic Chemistry, Johannes Kepler University Linz, Altenbergerstr. 69, 4040 Linz, Austria. E-mail: mario.waser@jku.at

that every undergraduate student learns in first year organic chemistry classes is that the inherent nucleophilicity of the cyanide ion CN⁻ allows for powerful nucleophilic substitution or addition reactions, resulting in such important transformations like the Strecker amino acid synthesis or the Kolbe nitrile synthesis.¹

On the other hand, inverting the reactivity of a cyanide reagent to obtain electrophilic formal CN⁺-transfer reagents



Johannes Schörgenhumer

group, currently working on his PhD with the main focus on asymmetric organocatalysis.

Waser's



Mario Waser was born in Steyr, Austria in 1977 and studied chemistry at the Johannes Kepler University Linz, Austria were he obtained his Ph.D. in 2005 in the group of Prof. Heinz Falk, working on the synthesis of hypericin-based photosensitizers. After a postdoctoral stay in the group of Prof. Alois Fürstner at the Max-Planck Institut für Kohlenforschung (Mülheim, Germany), where he was part of the team accomplishing the first

Mario Waser

total syntheses of iejimalide B and iejimalide A, he spent two years as an R&D chemist working for DSM Linz. In 2009 he started his independent career as an Assistant Professor at the JKU Linz. In 2014 he obtained his habilitation (venia docendi) and became Associate Professor. His main research interests are on the design and application of asymmetric organocatalysts like novel bifunctional phase-transfer catalysts, on ammonium enolatemediated reactions and on the use of hypervalente iodine-based reagents using asymmetric organocatalysis.

requires special reagents and strategies to achieve cyanation of classical pronucleophiles like *e.g.* enolates.^{2–8} Compared to the standard use of nucleophilic CN-reagents, this reactivity Umpolung provides a complementary synthesis strategy, giving access to structural motives that are only difficult to access with other methods.²⁻⁸ Over the years a variety of different electrophilic cyanation reagents have been developed. The most classical and simple cases are cyanogen bromide⁶ and chloride³ or dicyan. However, these compounds are highly toxic and also turned out to be of only limited applicability for more demanding (maybe even asymmetric) transformations. Thus, the development of better to handle and synthetically more versatile electrophilic CN-transfer reagents has been an important task. Seminal reports in their preparation date back to 1949 when Kurzer first described the synthesis of N-cyano sulfonamides² and an early report describing the use of tosylcyanide 1 for electrophilic cyanation reactions was reported in 1981 already.4 A variety of different reagents have been reported since and the designer reagents 1-7 depicted in Scheme 1 have found the most widespread use for a variety of demanding and in some cases even asymmetric target reactions so far.9

These reagents have been successfully reacted with a large variety of different nucleophilic reagents (*e.g.* heteroatoms, enolates, organometallic reagents,...) and reactions have either been reported under transition metal catalysis¹⁰ or under transition metal-free (sometimes organocatalytic) conditions,^{11–15} thus highlighting their diverse applicability. In addition, it should also be noted that there are several approaches that rely on the use of simple cyanides like Na(K)CN or TMSCN

Classical Strategy: Nucleophilic Cyanide Transfer Electrophile (E) + ^O CN
Inverted Strategy: Electrophilic Cyanide Transfer Nucleophile (Nu) + [⊕] CN> Nu-CN
$\begin{tabular}{ c c c c c c c c c c c c c c c c c c c$
(I) = (I)

Scheme 1 Nucleophilic vs. electrophilic cyanide transfer strategies and depiction of some of the most important electrophilic CN⁺ transfer reagents. TsCN (*p*-toluenesulfonyl cyanide, 1), NCTS (*N*-cyano-*N*-phenyl-*p*-toluenesulfonamide, 2), BtCN (1-cyanobenzotriazole, 3), ImCN (1-cyanoidzole, 4a), BiCN (1-cyanobenzimidazole, 4b) CBX (1-cyano-1,2-benziodoxol-3-(1*H*)-one, 5), CDBX (1-cyano-3,3-dimethyl-3-(1*H*)-1,2-benziodoxol, 6).

under oxidative conditions, which then results in the *in situ* formation of electrophilic CN^+ -species.¹⁶

Altogether it is therefore without doubt that electrophilic cyanation strategies either under metal-mediated or metal-free conditions became tremendously versatile, and the last years have seen an increasing number of highly spectacular reports that brought these approaches to a new level with respect to application scope and also with respect to the development of stereoselective protocols. Based on this recent boost in the field, especially with respect to transition metal-free approaches, we hereby wish to highlight some of the most actual developments describing the use of the electrophilic CN-transfer reagents 1–7 under transition metal-free conditions.

N-Cyano sulfonamides

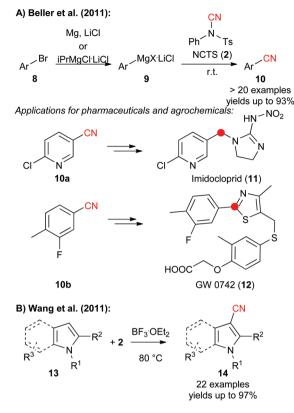
N-Cyano sulfonamides (*i.e.* TsCN **1** and NCTS **2**) have been known for decades² and belong to the most widely used electrophilic cyanide-transfer reagents. Especially NCTS became very often the reagent of choice in transition-metal catalysed cyanation reactions, which was impressively demonstrated by numerous groups recently.¹⁰ In addition, these *N*-cyanosulfonimides turned out to be very powerful in radical reactions.¹² Besides, these compounds can also be used very generally for reactions with a variety of nucleophiles under transition metal-free conditions, which was demonstrated by Kahne and Collum who used tosylcyanide **1** for the cyanation of ketone enolates in 1981 already.⁴

In 2011, Beller and co-worker reported the direct cyanation of aryl and heteroaryl Grignard reagents which gave access to a broad diversity of benzonitrile derivatives **10** in high yields (Scheme 2A).^{11*a*} To prove the potential of this robust method they also synthesized the more advanced derivatives **10a** and **10b** which serve as building blocks for the neo-nicotinioid insecticide Imidocloprid (**11**) and the PPARd agonist GW 0742 (**12**).^{11*a*} At the same time, Wang *et al.* showed that NCTS can be used to facilitate the high yielding and site-selective direct cyanation of pyrroles and indoles **13** under Lewis acid-catalysis (Scheme 2B).^{11*b*}

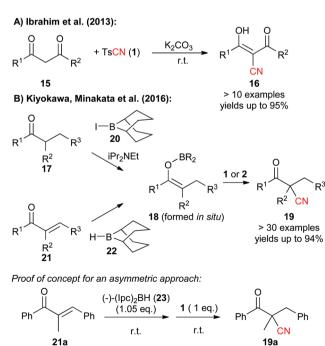
Besides cyanation of aromatic substrates, *N*-Cyano sulfonamides were recently also successfully used for the α -cyanation of carbonyl compounds. In 2013, Ibrahim *et al.* showed that tosylcyanide **1** can serve as the CN-transfer reagent of choice to facilitate the high yielding α -cyanation of **1**,3-dicarbonyl compounds **15** under operationally simple basic conditions (Scheme 3A).^{11c}

Very recently, the group of Minakata and Kiyokawa succeeded in lifting the use of these simple CN-transfer reagents to a new level with respect to its application scope by developing an elegant direct cyanation of boron enolates **18** under mild conditions (Scheme 3B).^{11*f*} This impressive protocol not only gives β -ketonitriles **19** in very high yields starting from simple ketone precursors **17** (which can be converted to **18** upon treatment with **20**) but can also be applied to the use of easily accessible α , β -unsaturated ketones **21**, which upon treatment with 9-BBN (**22**) give the enolates **18** that are then directly

Highlight

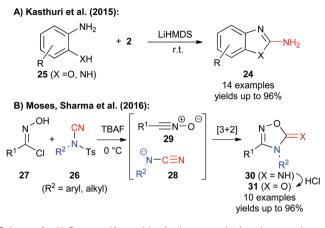


Scheme 2 NCTS (2) in the direct synthesis of aryl-carbonitriles.



Scheme 3 N-Cyano sulfonamides 1 and 2 for the α -cyanation of enolates.

17%, 94% ee





trapped by either TsCN (1) or NCTS (2). The authors also succeeded in providing a first proof of concept for an asymmetric variant of this strategy by using diisopinocampheylborane 23 to generate a chiral boron enolate. However, it is fair to say that this protocol is so far limited by its low yield (noteworthy 2 did not give any product 19a hereby!) but it seems very likely that the authors will find a solution to address this limitation soon.

In addition to the use of NCTS and TsCN for carboncarbon bond forming reactions (catalysed or uncatalysed) these reagents can also be used for the synthesis of highly functionalized heterocycles such as 2-amino-benzoxazoles or -benzimidazoles 24.^{11d} These targets are traditionally often accessed by reaction of aminophenols or aminoanilines 25 with cyanogen bromide under forcing conditions.¹⁷ In search for a safer and more practical approach, Kasthuri *et al.* found that reagent 2 can be successfully used to access a broad variety of these important target molecules and much milder and less toxic conditions (Scheme 4A).^{11d}

Very recently, the groups of Moses and Sharma found that a broad variety of NCTS derivatives **26** can also be employed very elegantly for so far unprecedented formal 1,3-dipolar [3 + 2]-cyclization reactions with nitrile oxides **27** in the presence of tetrabutyl ammonium fluoride (TBAF).^{11e} This new strategy is based on the cyclization of the *in situ* generated cyanamide anion **28** with nitrile oxide **29** to obtain the 1,2,4-oxadiazol-5-imines **30** in high yields. Such compounds or the analogous 1,2,4-oxadiazol-5-ones **31** (easily obtained by hydrolysis) are key-structural motives that are frequently found in pharmaceutically interesting targets and thus this recent strategy provides a very elegant alternative synthesis approach to access these valuable compounds in a straightforward manner.^{11e}

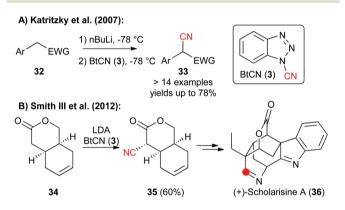
Cyanobenzotriazole and cyano(benz) imidazole

1-Cyanobenzotriazole (3) has been frequently used as an electrophilic cyanation reagent since the middle of the 1990s.⁵

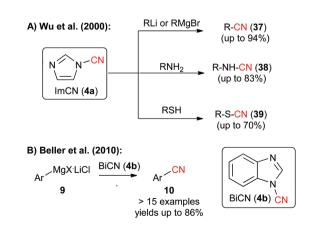
In general this reagent can as well be used for reactions with either heteroatom or with C-nucleophiles. For example, in 2007 the Katritzky group showed that **3** can be used for reactions with different *in situ*-formed Li-carbanions in good yields (Scheme 5A).^{13a} In 2012, the group of A. B. Smith III then relied on a diastereoselective early stage α -cyanation of the bicyclic lactone **34** in their impressive total synthesis of the monoterpenoid indole alkaloid scholarisine A (**36**) (Scheme 5B).^{13b}

Very recently Audisio and co-workers also showed that $[^{14}C]$ -radiolabelled BtCN can be formed *in situ* from $[^{14}C]$ -labelled KCN and *N*-chlorobenzotriazole. This $[^{14}C]$ -radiolabelled BtCN was then successfully reacted with aminophenols **25** to obtain labelled derivatives of **24** (compare with Scheme 4) that served as building blocks towards $[^{14}C]$ -radiolabelled herbicide agents.^{13c}

Besides the recently very frequently used BtCN (3) also 1-cyano(benz)imidazoles 4 were found to be highly interesting electrophilic CN-transfer agents. In 2000, Wu *et al.* have shown that 1-cyanoimidazole (4a) can be reacted with a variety of heteroatom or organometallic nucleophiles (Scheme 6A),^{9d} and in 2010, Beller's group reported the straightforward and high yielding electrophilic cyanation of a variety of aryl Grignard reagents **9** with *N*-cyanobenzimidazole (4b)



Scheme 5 BtCN-mediated α-cyanation reactions of enolates.

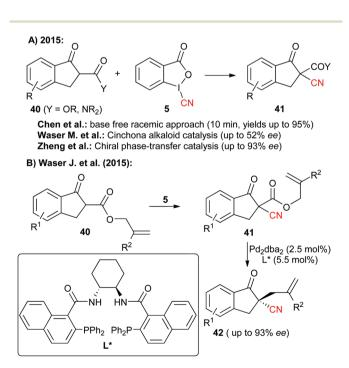


Scheme 6 Cyano(benz)imidazole mediated electrophilic cyanation reactions.

(Scheme 6B, please compare also with the alternative approach by the same group shown in Scheme 2A).^{9e}

Hypervalent iodine-based reagents

Hypervalent iodine-based reagents have become increasingly important electrophilic reagents allowing for the Umpolung of the inherent reactivity of a broad variety of different functionalities.¹⁸ In addition, the oxidation potential of hypervalent iodine reagents also allows for their use to generate highly reactive species in situ. The versatility of such a strategy for cyanation reactions was impressively demonstrated in the past using simple cyanides like TMSCN as the CN-source.16c,e Interestingly tough, cyanide-containing iodine reagents like compounds 5 and 6 have been known for more than 20 years.⁶ Surprisingly, their potential as electrophilic CN-transfer has been more or less neglected until two years ago.¹⁴ Worth to note, 2015 then saw an increasing interest in these compounds and within just a few months three independent reports describing the use of the benziodoxole 5 for the α -cyanation of β -ketoesters and amides 40 have been published (Scheme 7A).^{14a,d,e} Chen *et al.* first showed that a racemic version of this reaction proceeds within very short time (10 min) under ambient conditions for a variety of different nucleophiles.^{14a} They also demonstrated that for this reaction the benziodoxole 5 clearly outperforms other CN-reagents like 3, 6 or BrCN. Shortly after, our group showed that this transformation can be rendered enantioselective by using cinchona alkaloids as chiral organocatalysts.^{14d} However, the selectivities were only modest (less than 52% ee). Very impressively however, the group of Zheng soon afterwards found that the



Scheme 7 CBX (5)-mediated α -cyanation reactions of β -ketoesters.



Scheme 8 Hypervalent iodine reagents 4 and 5 for the synthesis of thiocyanates.

R-S-CN (39)

> 25 examples

vields up to 98%

combination of a chiral phase-transfer catalyst (based on cinchona alkaloids) with an organic base (DMAP) allows them to obtain these valuable target with good to excellent selectivities.^{14e}

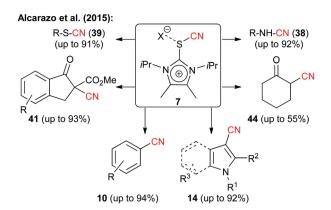
Also in 2015, Jerome Waser's group introduced an alternative strategy to access similar chiral cyano indanone derivatives **42** by first carrying out a racemic α -cyanation of allyl ketoesters and then controlling the decarboxylative allylation with asymmetric palladium catalysis to obtain the valuable chiral targets **42** with satisfying selectivities.^{14c}

The same group also succeeded in using the hypervalent iodine reagents 5 and 6 to facilitate the cyanation of thiols 43 to obtain the corresponding thiocyanates 39 with excellent yields (Scheme 8). Noteworthy, in this study they have not only shown that this method works very robust on broad substrate scope, but they also provide rather detailed mechanistic studies and also proved that the reaction can be expanded towards the analogous selenol derivatives.^{14b}

It is also worth to note that very recently Studer's group reported the use of aryl(cyano)iodonium triflates for the *syn*addition of a cyanide and a triflate group to alkynes.¹⁹ Although not perfectly within the intended scope of this article as the presence of Fe(OAc)₂ as a promoter was found to essential for this transformation, it clearly represents another highly spectacular example for the potential of these unique CN-transfer reagents.²⁰

Imidazolium thiocyanates

As mentioned already all the electrophilic CN-transfer reagents discussed so far have been known for quite a while, but it was only more recently that they found really widespread synthetic applications, as highlighted in the preceding subchapters. This is clearly different with the last class discussed herein, which is the new family of imidazolium thiocyanates 6, that was introduced by Alcarazo's group in 2015.15 These unique reagents (being isolobal to iodine(m) compounds) were accessed in multigram quantities and showed really spectacular cyanide transfer properties (as a short side note: the authors also demonstrated the high alkyne-transfer potential of analogous compounds in their seminal study¹⁵). As can be seen in Scheme 9, transfer reagent 7 could be successfully employed under either basic or Lewis acidic conditions (depending on the substrate) to facilitate enolate cyanations (even of simple ketones), to cyanate electron richer (hetero)aromatic compounds or to react with sulfides or amines. Thus it can be said without doubt that these reagents have the poten-



Scheme 9 Imidazolium thiocyanate 7 as an electrophilic CN-transfer reagent.

tial to really become a privileged scaffold for new electrophilic transfer reagents, and it should only be a matter of time before we will see more applications making use of this methodology and hopefully even in an asymmetric fashion.

Conclusions

The last years have seen very remarkable developments by making use of the unique reactivity of electrophilic cyanidetransfer reagents. New methods have appeared and the synthesis strategies that were introduced so far really provide exciting new tools for synthetic organic chemists, which was also already proven in some case studies towards the synthesis of biologically active structurally demanding target molecules. More recently, a new class of very promising transfer reagents, imidazolium thiocyanates 7, were introduced which will hopefully open further directions in the field. The last years have also seen the first reports of enantioselective electrophilic cyanation protocols and it is without question that also this, so far still more challenging task, will mature pretty soon, keeping in mind the enormous progress the whole field has made in just a few years now and thus we are confident that these cyanation strategies will soon find their way into the standard synthesis repertoire of organic chemists.

Notes and references

- For detailed overviews see: (a) Science of Synthesis, ed.
 S.-I. Murahashi, Thieme, 2004, vol. 19; (b) P. Merino, in Comprehensive Organic Synthesis II, ed P. Knochel and G. A. Molander, Elsevier, 2014, pp. 697–750; (c) J. Kim, H. J. Kim and S. Chang, Angew. Chem., Int. Ed., 2012, 51, 11948.
- 2 For the initial report describing the synthesis of *N*-cyanosulfonamides see: F. Kurzer, *J. Chem. Soc.*, 1949, 1034.
- 3 For a seminal report about enolate cyanation with cyanogen chloride see: M. E. Kuehne and J. A. Nelson, *J. Org. Chem.*, 1970, 35, 161.

- Highlight
- 4 For an early report describing the use of tosylcyanide for enolate cyanation see: D. Kahne and D. B. Collum, *Tetrahedron Lett.*, 1981, 22, 5011.
- 5 Seminal reports about the use of 1-cyanobenzotriazole as an electrophilic cyanation reagent: (a) S. Thambidura, K. Jeyasubramanian and S. K. Ramalingam, *Polyhedron*, 1996, 15, 4011; (b) T. V. Hughes, S. D. Hammond and M. P. Cava, *J. Org. Chem.*, 1998, 63, 401.
- 6 First reports of cyclic cyano-benziodoxoles:
 (a) V. V. Zhdankin, C. J. Kuehl, A. P. Krasutsky, J. T. Bolz,
 B. Mismash, J. K. Woodward and A. J. Simonsen, *Tetrahedron Lett.*, 1995, 36, 7975; (b) S. Akai, T. Okuno,
 M. Egi, T. Takada, H. Tohma and Y. Kita, *Heterocycles*, 1996, 42, 47.
- 7 V. Kumar, Synlett, 2005, 1638.
- 8 S. Mo, Synlett, 2014, 1337.
- 9 A variety of other derivatives have been reported in the past too and for some chosen examples please see:
 (a) J. Bergman and B. Pelcman, *Tetrahedron Lett.*, 1986, 27, 1939;
 (b) P. P. Purygin, S. V. Pan'kov, N. A. Belyakov and O. N. Labazova, *Russ. J. Gen. Chem.*, 2002, 72, 1286;
 (c) N. Sato and Q. Yue, *Tetrahedron*, 2003, 59, 5831;
 (d) Y.-Q. Wu, D. C. Limburg, D. E. Wilkinson and G. S. Hamilton, *Org. Lett.*, 2000, 2, 795;
 (e) P. Anbarasan, H. Neumann and M. Beller, *Chem. Eur. J.*, 2010, 16, 4725.
- 10 For some selected highly impressive examples using NCTS in transition metal-catalysed reactions please see:
 (a) P. Anbarasan, H. Neumann and M. Beller, Angew. Chem., 2011, 123, 539; (b) T.-J. Gong, B. Xiao, W.-M. Cheng, W. Su, J. Xu, Z.-J. Liu, L. Liu and Y. Fu, J. Am. Chem. Soc., 2013, 135, 10630; (c) M. Chaitanya, D. Yadagiri and P. Anbarasan, Org. Lett., 2013, 15, 4960; (d) Y. Yang and S. L. Buchwald, Angew. Chem., 2014, 126, 8821; (e) D.-G. Yu, T. Gensch, F. de Azambuja, S. Vasquez-Cespedes and F. Glorius, J. Am. Chem. Soc., 2014, 136, 17722; (f) J. Li and L. Ackermann, Angew. Chem., 2015, 127, 3706.
- N-Cyanosulfonamides: (a) P. Anbarasan, H. Neumann and M. Beller, *Chem. – Eur. J.*, 2011, **17**, 4217; (b) Y. Yang, Y. Zhang and J. Wang, *Org. Lett.*, 2011, **13**, 5608; (c) R. Akula, Y. Xiong and H. Ibrahim, *RSC Adv.*, 2013, **3**, 10731; (d) M. Kasthuri, H. S. Babu, K. S. Kumar, C. Sudhakar and P. V. N. Kumar, *Synlett*, 2015, 897; (e) S. V. Bhat, D. Robinson, J. E. Moses and P. Sharma, *Org.*

Lett., 2016, **18**, 1100; (f) K. Kiyokawa, T. Nagata and S. Minakata, Angew. Chem., Int. Ed., 2016, **55**, 10458.

- 12 Examples about the use of N-cyanosulfonimides in radical reactions: (a) S. Kim and C. J. Lim, Angew. Chem., Int. Ed., 2002, 41, 3265; (b) A.-P. Schaffner, V. Darmency and P. Renaud, Angew. Chem., Int. Ed., 2006, 45, 5847.
- 13 BtCN: (a) A. R. Katritzky, R. Akue-Gedu and A. V. Vakulenko, *ARKIVOC*, 2007, 5; (b) G. L. Adams, P. J. Carroll and A. B. Smith III, *J. Am. Chem. Soc.*, 2012, 134, 4037; (c) O. Loreau, N. Camus, F. Taran and D. Audisio, *Synlett*, 2016, 1798.
- 14 Hypervalent iodine reagents: (a) Y.-F. Wang, J. Qiu, D. Kong, Y. Gao, F. Lu, P. G. Karmaker and F.-X. Chen, Org. Biomol. Chem., 2015, 13, 365; (b) R. Frei, T. Courant, M. D. Wodrich and J. Waser, Chem. Eur. J., 2015, 21, 2662; (c) M. V. Vita, P. Caramenti and J. Waser, Org. Lett., 2015, 17, 5832; (d) R. Chowdhury, J. Schörgenhumer, J. Novacek and M. Waser, Tetrahedron Lett., 2015, 56, 1911; (e) M. Chen, Z.-T. Huang and Q. Y. Zheng, Org. Biomol. Chem., 2015, 13, 8812.
- 15 G. Talavera, J. Pena and M. Alcarazo, J. Am. Chem. Soc., 2015, 137, 8704.
- 16 For seminal and also more recent illustrative examples see:
 (a) K. Koyama, T. Susuki and S. Tsutsumi, *Tetrahedron Lett.*, 1965, 11, 627;
 (b) L. Eberson and F. Radner, *Acta Chem. Scand.*, 1992, 46, 312;
 (c) T. Dohi, K. Morimoto, N. Takenaga, A. Goto, A. Maruyama, Y. Kiyono, H. Tohma and Y. Kita, *J. Org. Chem.*, 2007, 72, 109;
 (d) C. Zhu, J.-B. Xia and C. Chen, *Org. Lett.*, 2014, 16, 247;
 (e) H. Shen, J. Li, Q. Liu, J. Pan, R. Huang and Y. Xiong, *J. Org. Chem.*, 2015, 80, 7212.
- 17 For an example see: J. P. Powers, S. Li, J. C. Jaen, J. Liu, N. P. C. Walker, Z. Wang and H. Wesche, *Bioorg. Med. Chem. Lett.*, 2006, 16, 2842.
- 18 For two recent reviews see: (a) A. Yoshimura and
 V. V. Zhdankin, *Chem. Rev.*, 2016, **116**, 3328; (b) Y. Li,
 D. P. Hari, M. V. Vita and J. Waser, *Angew. Chem., Int. Ed.*, 2016, **128**, 4512.
- 19 X. Wang and A. Studer, J. Am. Chem. Soc., 2016, 138, 2977.
- 20 It should however be mentioned that it was recently shown that reagent 5 cannot be used to cyanate Li-acetylides: J. Schörgenhumer and M. Waser, *Tetrahedron Lett.*, 2016, 57, 1678.