Chemical Science

Accepted Manuscript



This is an *Accepted Manuscript*, which has been through the Royal Society of Chemistry peer review process and has been accepted for publication.

Accepted Manuscripts are published online shortly after acceptance, before technical editing, formatting and proof reading. Using this free service, authors can make their results available to the community, in citable form, before we publish the edited article. We will replace this Accepted Manuscript with the edited and formatted Advance Article as soon as it is available.

You can find more information about *Accepted Manuscripts* in the **Information for Authors**.

Please note that technical editing may introduce minor changes to the text and/or graphics, which may alter content. The journal's standard <u>Terms & Conditions</u> and the <u>Ethical guidelines</u> still apply. In no event shall the Royal Society of Chemistry be held responsible for any errors or omissions in this *Accepted Manuscript* or any consequences arising from the use of any information it contains.



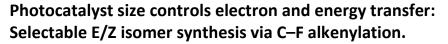
www.rsc.org/chemicalscience

ARTICLE

Received 00th January 20xx, Accepted 00th January 20xx

DOI: 10.1039/x0xx00000x

www.rsc.org/



A. Singh,^a C. J. Fennell^a and J. D. Weaver^a⁺

Photocatalytic alkene synthesis can involve electron and energy transfer processes. The structure of the photocatalyst can be used to control the rate of the energy transfer, providing a mechanistic handle over the two processes. Jointly considering catalyst volume and emissive energy provides a highly sensitive strategy for predicting which mechanistic pathway will dominate. This model was developed *en route* to a photocatalytic $C_{an/I-}F$ alkenylation reaction of alkynes and highly-fluorinated arenes as partners. By judicious choice of photocatalyst, access to *E*- or *Z*-olefins was accomplished, even in the case of synthetically challenging trisubstituted alkenes. The generality and transferability of this model was tested by evaluating established photocatalytic reactions, resulting in shortened reaction times and access to complimentary *Z*-cinnamylamines in the photocatalytic [2+2] and C-H vinylation of amines, respectively. These results show that taking into account the size of the photocatalyst provides predictive ability and control in photochemical quenching events.

Introduction

In recent years, the number of new photocatalytic methods has grown rapidly.¹ A key step in the vast majority of these methods is an electron transfer to or from an excited state photocatalyst and the substrate, reductant or oxidant. Under the right circumstances, however, the excited state of the same photocatalysts can undergo energy transfer to the substrate rather than electron transfer.² There are even fewer examples in which both electron- and energy-transfer both take place in the same reaction. One potential reason for this is that the factors that dictate these two fundamentally different processes are underexplored, and it is not well understood what causes one process to be dominant when both are possible. A clearer understanding of such factors would provide valuable insight for the further development of the field of photocatalysis.

For two reasons, we envisioned that the photocatalytic synthesis of alkenylated fluoroarenes via the formal hydrofluoroarylation of alkynes from perfluoroarenes would provide an ideal platform for exploring how the nature of the photocatalyst influences these processes (**Fig. 1a**). First, we have shown that the C–F bond of multifluorinated arenes can be functionalized via photocatalytic electron transfer.³ Secondly, we⁴ and others⁵ have shown that the same photocatalyst can engage in selective energy transfer, leading

to styrenes enriched in the thermodynamically less favorable *Z*-isomer.⁴ We performed gas-phase geometry optimizations of *E*-1a and *Z*-1a which revealed a significant difference in the dihedral angle between the pyridine ring and the double bond (Fig. 1b). In the B3LYP 6-31G* optimized structures shown, the steric clash between *o*-arene fluorines and the alkene chain in *Z*-1a significantly increases the dihedral angle and hinders extended conjugation. In our experience, the difference in dihedral angle has been a good indicator of the ability to achieve good photostaitionary state selectivity (i.e. high *Z*:*E* ratios).⁴

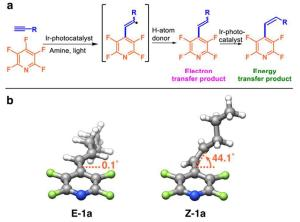


Figure 1 (a) The proposed reaction scheme. (b) Optimized gasphase geometries for *E*-1a and *Z*-1a from DFT calculations and the dihedral angle between alkene and arene, leading to differences in conjugation and photostationary states.

Consequently, we expected that the styrenyl-like product of electron transfer would also be a competent quencher of the

(AL SOCIETY **CHEMISTRY**

 ^{a.} Department of Chemistry, Oklahoma State University, Stillwater, OK 74078.
 † Corresponding author. Jimmie.Weaver@okstate.edu

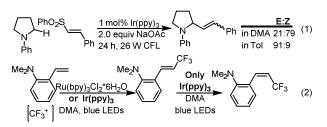
Electronic Supplementary Information (ESI) available: [details of any supplementary information available should be included here]. See DOI: 10.1039/x0xx00000x

excited state photocatalyst. Control of the rates of these fundamental photoquenching processes would be essential to both forming the product and controlling the double bond geometry.

ARTICLE

A survey of the literature for processes that might involve both electron and energy transfer provides some insight into how to control the olefin geometry. For instance, MacMillan showed that the rate of the isomerization of cinnamyl amines could be substantially reduced by changing from dimethylacetamide (DMA) to toluene as the solvent (eqn 1, Scheme 2).⁶ Alternatively, Qing⁵⁰ showed that electron rich styrenes could undergo an oxidative β trifluoromethylation and isomerization (eqn 2). In this case, the thermodynamic E-isomer is likely also the kinetic product. Consequently, the E/Z selectivity could be controlled by the choice of photocatalyst. Use of Ru(bpy)₃Cl₂*6H₂O whose excited state emissive energy is 46.5 kcal/mol^{1a} makes the energy transfer process substantially endergonic (53.2 kcal/mol for trans- β methylstyrene)⁷ and sufficiently slow that the isolation of the kinetic product is possible. In contrast, use of Ir(ppy)₃ whose emissive energy is 55.2 kcal/mol⁸ is of sufficient triplet state energy to isomerize the trans-styrenyl product selectively leading to an enrichment of the Z-isomer at the photostationary state.

Scheme 2| Strategies used to control energy transfer



For our proposed reaction system, both electron and energy transfer occur in the same solvent. Furthermore, the available photocatalysts which are sufficiently reducing to enable the C–F functionalization are also sufficiently energetic to facilitate the isomerization. Thus, we could not rely on either a solvent switch or the emissive energy of the photocatalyst to provide the needed control as has been done previously. A less explored facet of the energy transfer process in photocatalysis is the efficiency of energy transfer as a function of internuclear distance. Both the Förster⁹ and the Dexter¹⁰ energy transfer mechanisms show significant distant dependency in the rate of energy transfer, suggesting that the steric volume of the photocatalyst could potentially be used as a design element to turn on or off energy transfer despite its emissive energy.

Results and discussion

We began our investigation with conditions that had previously facilitated photocatalytic C–F functionalization.³ Our first objective was to find conditions that allowed the C–C bond formation, regardless of the olefin geometry, rather than the hydrodefluorinated product^{3a} (**2b**). In a solvent screen, MeCN proved to be the superior solvent with DMSO a close second (**Table 1**, entries 1-5). Next, a screening of the alkyne loading showed a direct correlation between the concentration of alkyne and the relative amount of product, **2a**, formed (entries 1 and 6-8) with 6 equivalents being optimal. While the reaction was not particularly sensitive to air (entry 9), it did require light, amine, and

photocatalyst (entry 10). Finally, we lowered the temperature and examined the effect of amine concentration (entries 11-14).¹¹ Decreasing the amount of amine gave a better **2a/2b** ratio but at the cost of conversion. However, the decreased yield could be overcome by adding the amine incrementally over time (entry 14) which resulted in 84% conversion to the product. In all cases the observed *Z:E* ratio never exceeded 1.3:1.

Table 1| Optimization of reaction conditions.

F F F F F F F F F F F F F F F F F F F	uiv) Ar		
1 equiv 6 equiv	,	2a	2b
		Conv. to	
Entry Modifications	2a/2b	2a ^{ac}	Time, h
1. None	4.9	65	17
THF, DCM, ether, toluene	na	na	17
instead of MeCN			
Acetone instead of MeCN	3.8	12	17
4. DMF, DMA, NMP	<0.6	<28	17 ^b
instead of MeCN 5. DMSO instead of MeCN	3.6	61	17 ^b
	3.6 1.5	44	17
		••	
7. 2.0 equiv. 4-octyne	2.2	29	15
8. 4.0 equiv. 4-octyne	4.0	44	15
9. w/o degassing	4.7	61	18
10. dark, no DIPEA, or no Ir(ppy) ₃	na	na	<14
11. at 0 °C with 0.25 equiv. DIPEA	8.7	30/36	15/35
12. at 0 °C with 1.0 equiv. DIPEA	6.0	41/72	15/35
13. at 0 °C with 2.0 equiv. DIPEA	3.9	55/70	15/35 ^b
14. at 0 °C with incremental addition	9.2	57/84	17/57
of DIPEA 0.5-0.75 equiv			

^aDetermined by 19F NMR. ^bFull conversion. ^cZ/E selectivity <1.3.

Using the optimal conditions found in Table 1 (entry 14) we sought to evaluate the effect of the catalyst on the E:Z selectivity. We chose t-butylacetylene because it was expected to have a strong kinetic preference for the *E*-isomer (**Fig 2a**),¹² which would allow us to determine whether isomerization occurs. Additionally, we postulated that the steric bulkiness of the *t*-butyl group would make the substrate more sensitive to changes in volume of the photocatalyst. Using our library of photocatalysts⁸ which met two of three criteria, we evaluated the ability to facilitate the electron transfer and isomerization. The criteria included a demonstrated ability in C-F functionalization, had a reduction potential of -1.5 V (v. SCE) or more negative from either their excited state or reduced ground state, and an emissive energy that was at least 51 kcal/mol. While the conversions varied depending on which catalyst was used,¹² the ratio of the isomers at the photostationary state were recorded.

A plot of emission energy of the photocatalyst vs. the log *Z:E* ratio showed no correlation (R = 0.30, **Fig. 2b**). For instance, the catalyst with the lowest emissive energy (**Cat 1**) gives the middle log *Z:E* value, while increases in emissive energy of the catalyst lead to both increased and decreased log *Z:E* values. This is somewhat surprising given classic studies involving the sensitized isomerization of stilbenes typically displayed a strong correlation with the energy of the sensitizer.¹³ However, in contrast to many of the classic sensitizers; benzophenone, xanthone, etc. which tend to be planar, structurally 2-dimensional in nature, the ligation of iridium with three bidentate ligands results in a 3-dimensional

molecule that is somewhat spherical. Therefore, it stood to reason that the sterics of the catalyst might be an important factor.

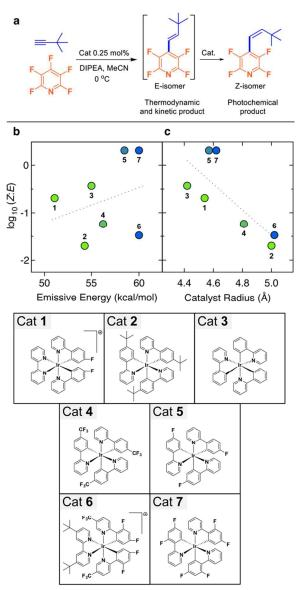


Figure 2 (a) The reaction scheme for the photocatalyst selectivity investigation, (b) scatter plot of the log (*Z*:*E*) as a function of the emissive energy of the labeled photocatalysts which were taken⁸ from the literature and correspond to the emission spectrum $\lambda_{max}^{}$ and (c) scatter plot of the log (*Z*:*E*) as a function of the effective radius of labeled photocatalysts, colored by the measured emissive energy. Conversion to the strained *Z*-isomer is increasingly less effective with increasing catalyst size, though catalysts with high emissive energies can deviate from this trend. Cationic catalysts are PF_6 salts.

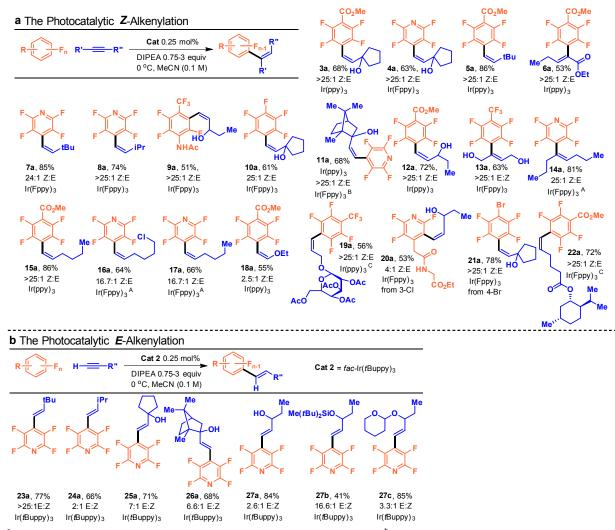
In order to assess the role of photocatalyst size, we performed TPSS density functional theory geometry optimizations of all the tested photocatalysts using the QZVP basis set,¹⁴ an accurate combination for treating noble metal complexes.¹⁵ We found the calculated geometry of *fac*-lr(ppy)₃ (*fac*-tris[2-phenylpyridinato- C^2 ,*N*]iridium(III)) to be in good agreement with a known gas-phase

electron diffraction (GED) structure and we expect a similar level of agreement to future GED structures for the other investigated photocatalysts.^{12, 16} The volume of each photocatalyst was determined from numerical integration of the 0.001 electrons/Å³ electron density isosurface, and we converted these volumes to an effective catalyst radius for simplicity by assuming a spherical shape. The plot of the log Z:E as a function of this radius, generally, shows a linear trend (R = -0.78, Fig 2c). As the steric volume of the photocatalyst increases, the propensity to undergo isomerization decreases. Deviations that favor conversion to the Z-isomer occur when high emissive energy photocatalysts are used. These deviations appear to correlate with the difference between the emissive energy of the photocatalyst and the perpendicular triplet state molecule (i.e. Et_p of 53 kcal/mol) which has undergone 90^c rotation about the former double bond.⁷ Higher emissive energy of a catalyst, such as that seen with $Ir(diFPhCF_3Pyr)_2dtbbpy^{\dagger}$ (Cat 6) (60.1 kcal/mol), can work to counter their bulk compared to also bulky Cat 2. Likewise, catalysts can be relatively inefficient at isomerization even though the steric volume is very small, such as in the case of $Ir(Fppy)_2bpy^+$ (Cat 1) where the energy transfer is endergonic. It should be noted that the increase in steric volume is coupled with an increase in degrees of freedom and corresponding modes for energy relaxation, and this may also play a role in the decrease in efficiency.

We next investigated whether this trend of selectivity as a function steric bulk could be used to control reactions across a wider variety of substrates. The extreme isomerization efficiency of fac-Ir(diFppy)₃ (Cat 7) resulted in product inhibition, making it a poor catalyst for the investigated C-F functionalization. However, by using photocatalysts with small volumes, such as $fac-Ir(ppy)_3$ (Cat **3**) or fac-Ir(Fppy)₃ (**Cat 5**), we were able to directly obtain the endergonic, less conjugated (usually Z-isomer) alkenylated product. Indeed, we observed that a variety of perfluoroarenes and alkynes could be coupled and isomerized in good yields and high selectivity (Table 2a). The standard conditions worked well to make a range of products, including sterically bulky products (3a-5a, 10a-11a, and 21a) and those with an adjacent methine (8a, 9a, 12a). These conditions also worked for some terminal alkynes that gave allylic methylenes (15a), but for some substrates we found that the isomerization was slow in MeCN. By simply performing a solvent switch to DMF the desired isomer was obtained in high selectivity (11a, 14a, 16a, and 17a).¹⁷ Single isomers of trisubstituted alkenes could be obtained by photocatalytic addition/isomerization of internal alkynes (6a, 13a, 14a). While the method proved regioselective with respect to the alkyne in the case of the electronically unsymmetric alkynes (6a), it was only marginally regioselective in the case of sterically unsymmetric internal alkynes.¹⁸ In general, selective production of the Z-isomer by using small photocatalysts appears be most useful for terminal, symmetric internal, or electronically differentiated internal alkynes. Electron rich ethoxyacetylene also underwent smooth addition, but resulted in a mixture of E/Z isomers (18a), potentially a result of a lowered triplet state energy or a decreased HOMO-LUMO gap. Nonetheless, if desired, both isomers can serve as a surrogate of an aldehyde via hydrolysis. Both 20a and 21a indicate the preference for fragmentation of C-Cl and C-Br over the C-F and illustrate how it can be used in a complimentary fashion to access alternative regioisomers. Current methods for vinylated multifluorinated arenes are generally more circuitous. The direct photocatalytic alkenylation of the C-F bond shortens the sequence necessary to

ARTICLE

Table 2| Photocatalytic C-F alkenylation/isomerization



^aThe volatiles were removed and DMF was added and the reaction irradiated. ^bThe product was chromatographed to remove original catalyst then resubjected to isomerization with new catalyst and DMF. ^cAlkyne was limiting reagent.

access this motif and significantly increases the accessible chemical space.

Under these conditions, in the highly fluorinated pyridine system, the C_2 -F is also labile under electron transfer conditions.^{3b} However, because of the increased propensity of the photocatalyst towards energy transfer which we used and the presence of the alkenylated product the energy transfer becomes the dominant pathway and can serve to protect functional groups sensitive to

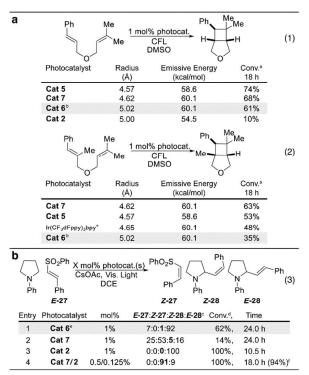
photochemical electron transfers (i.e. over reduction). Product **21a** serves as a dramatic example of this feature. With this product, no hydrodebromination is observed despite the sensitivity of C–Br to further reduction. This likely occurs because energy transfer to the alkene effectively outcompetes electron transfer needed for C–Br rupture. Finally, we have shown (**19a** and **22a**) that the alkyne can be used as the limiting reagent, albeit at the expense of excess perfluoroarene. It is expected that this will be useful in the case

that the alkyne is the valuable component, giving an added versatility to the method.

Next, we turned our attention to performing the coupling without subsequent isomerization (Table 2b). We expected that by utilizing fac-Ir(tBuppy)₃ (Cat 2), which has a relatively large volume and moderate emissive energy, the kinetic alkenylation product (Eisomer typically) should be selectively favored since isomerization would be slow. Indeed, for sterically larger alkynes, the selectivity ranges from excellent (23a) to good (25a and 26a), giving the transisomer as the major product. Less sterically demanding substrates show significantly diminished selectivities (24a and 27a), though it may be possible that the selectivity could be increased by considering H-atom sources with even greater steric bulk or lowering the temperature. Finally, given the importance of allylic alcohols in synthesis, we evaluated the effect of common protecting groups on the selectivity. While the tetrahydropyran protected alcohol (27c) resulted in only modest improvement over the unprotected alcohol, the bulky silyl protecting group (27b) resulted in excellent improvement to selectivity 16.1:1 E:Z. Thus, by simply switching to a highly reducing, but sterically large photocatalyst we can access the complimentary kinetic product.

Finally, having demonstrated catalyst control over product geometry in the photochemical C–F alkenylation, we wanted to probe the generality of our understanding towards other photocatalyzed processes. First, we examined Yoon's [2+2] cycloaddition reaction in which he demonstrated that energy transfer from **Cat 6** to non-polarized styrenes could yield cyclobutanes.^{2a} When we performed the reaction using several photocatalyst of varying volumes and emissive energies, we observed the expected trend for all the substrates we checked.

Table 3| Photocatalyzed [2+2] and C-H styrenylation of amines



^aDetermined by 1H NMR on reaction mixture after extraction and concentration. ^bYoon et al. conditions.¹⁹ ^cRatios determined by

This journal is $\ensuremath{\mathbb{C}}$ The Royal Society of Chemistry 20xx

ARTICLE

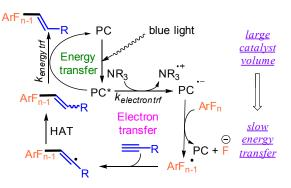
GCMS. ^dDetermined by H NMR. ^eMacMillan et al. conditions.⁶ ^fIsolated as a 82:18 *Z*:*E* mixture.

The smaller catalysts in these cases may also benefit from faster diffusion, resulting in increased conversion rates. Additionally, we saw that the sensitivity increased with the steric demand of the substrate (**Table 3**). Though we did not include $Ir(CF_3dFppy)_2bpy^+$ in our initial screen, which is similar in emissive energy to **Cat 6** but sterically less demanding (i.e. missing the *t*Bu groups), it outpaced catalyst (**Cat 6**) used by Yoon.

We next considered MacMillan's styrenylation of aniline derivatives. In this reaction, electron transfer is believed to give rise to the α -amino radical which then undergoes an attack on the vinyl sulfone, followed by fragmentation of the C-S bond to regenerate the double bond. The kinetic product of the elimination is the Ealkene. Our findings can also help explain seemingly contradictory results from the literature. Specifically, MacMillan observed⁶ that use of the $Ir(CF_3dFppy)_2dtbubpy^+$ (Cat 6) gave the *E*-product selectively, despite the favorable energetics (60.1 kcal/mol emissive energy)^{1a} for isomerization. However, despite its high energy, we would predict **Cat 6** would only inefficiently isomerize the product and therefore is ideal for electron transfer and thus would afford the E-product. After we confirmed MacMillan's result (entry 1, Table 3b), we attempted to directly access the Z-isomer. However, we found it was not feasible simply using a photocatalyst more capable of isomerization (Cat 7, entry 1). In this case, unproductive isomerization of the starting sulfone, E-27 is the dominant photoquenching pathway and thus an overall inefficient process. Given that isomerization of the starting material (E-27 to Z-28) is an energy wasting method in which Cat 6 may have engaged unnoticed, it not surprising that Cat 2 which is very inefficient at isomerization gave the trans-product E-28 exclusively at a considerably greater rate than Cat 6. Finally, by combining Cat 7 and Cat 2 we hoped to accomplish both photochemical processes (entry 4). Indeed, we were able to accomplish both the electron transfer and isomerization processes by using two different photocatalysts simultaneously. The loadings were adjusted to try to balance the rates and ultimately using just 0.5 mol% of Cat 7 and 0.125 mol% of Cat 2 we were able to isolate the Z-28 in high yield, 94%, and diastereoselectivity (82:18).

Our current understanding is shown in Scheme 3. In which absobtion gives rise to an excited state catalyst, PC*. In the absence of an isomerizable group, PC* may enter the electron transfer cycle. In which oxidative or reductive quenching may be at work depending on photocatalyst and substrate choice.^{3b} Ultimately, in the case of perfluoroarenes, gives electron transfer and leads to fluoride extrusion and formation of an multifluorinated aryl radical, ArF_{n-1}.

Scheme 3| Working mechanism



ARTICLE

This reactive radical will engage the alkyne to form a vinyl radical. The vinyl radical undergoes HAT with selectivity that depends upon the size of the R group to give a new styrenyl-like substrate. The trans-styrenyl motif can then engage the photocatalyst in an energy transfer mechanism leading to preferential isomerization to the cisalkene.⁴ Here, we have shown that the rate of isomerization strongly correlates to the catalyst volume and is easily exploited to manipulate the reaction.

Conclusions

We have observed that the size of a photocatalyst can be used as a sensitive control in determining the rate of energy transfer in photocatalytic C-F alkenylation as well as other photocatalyzed processes. While we are continuing to explore the limits and nature of this control, these findings can also help explain other seemingly contradictory results. For instance, in the styrenylation of amines, MacMillan observed that use of the Ir(CF₃dFppy)₂dtbubpy⁺ photocatalyst did not result in isomerization of the double bond, this despite the favorable energetics (60.1 kcal/mol emissive energy).^{1a} Based on the size of the photocatalyst, this result is expected. Sensitivity to the 3-dimensional structure of the catalyst is a relatively unexplored facet of photocatalysis. Given our observed distance dependence sensitivity, energy transfer from Irbased photocatalysts, which leads to isomerization seems consistent with a Dexter mechanism in which a simultaneous exchange of electrons demands good orbital overlap. The level of intimacy between the photocatalyst and substrate required for energy transfer to occur suggest an exciting future with further developments exploiting this distance dependence.

Acknowledgements

The research results discussed in this publication were made possible in total or in part by funding through the award for project number HR-14-072, from the Oklahoma Center for the Advancement of Science and Technology. We gratefully acknowledge NIH NIGMS (GM115697) for financial support of this work. The computing for this project was performed at the OSU High Performance Computing Center at Oklahoma State University supported in part through the National Science Foundation grant OCI–1126330.

Notes and references

- (a) C. K. Prier, D. A. Rankic and D. W. C. MacMillan, *Chem. Rev.*, 2013, **113**, 5322; (b) D. M. Schultz and T. P. Yoon, *Science*, 2014, **343**, 1239176; (c) J. M. R. Narayanam and C. R. J. Stephenson, *Chem. Soc. Rev.*, 2011, **40**, 102.
- (a) Z. Lu and T. P. Yoon, Angew. Chem., Int. Ed., 2012, 51, 10329; (b)
 J. B. Metternich and R. Gilmour, J. Am. Chem. Soc., 2015, 137, 11254; (c) E. Kumarasamy, R. Raghunathan, S. Jockusch, A. Ugrinov and J. Sivaguru, J. Am. Chem. Soc., 2014, 136, 8729; (d) R. Alonso and T. Bach, Angew. Chem., Int. Ed., 2014, 53, 4368; (e) E. P. Farney and T. P. Yoon, Angew. Chem., Int. Ed., 2013, 53, 793; (f) Y. Q. Zou, S. W. Duan, X. G. Meng, X. Q. Hu, S. Gao, J. R. Chen and W. J. Xiao, Tetrahedron, 2012, 68, 6914; (g) Y. Chen, A. S. Kamlet, J. B. Steinman and D. R. Liu, Nat. Chem., 2011, 3, 146.

- (a) S. M. Senaweera, A. Singh and J. D. Weaver, *J. Am. Chem. Soc.*, 2014, **136**, 3002; (b) A. Singh, J. J. Kubik and J. D. Weaver, *Chem. Sci.*, 2015, **6**, 7206; (c) S. M. Senaweera and J. D. Weaver, *J. Am. Chem. Soc.*, 2016, **138**, 2520.
- K. Singh, S. J. Staig and J. D. Weaver, J. Am. Chem. Soc., 2014, 136, 5275.
- (a) D. C. Fabry, M. A. Ronge and M. Rueping, *Chemistry- A European Journal*, 2015, **21**, 5350; (b) D. Rackl, P. Kreitmeier and O. Reiser, *Greem Chemistry*, 2016, **18**, 214; (c) Q.-Y. Lin, X.-H. Xu and F.-L. Qing, *J. Org. Chem.*, 2014, **79**, 10434.
- A. Noble and D. W. C. MacMillan, J. Am. Chem. Soc., 2014, 136, 11602.
- T. Ni, R. A. Caldwell and L. A. Melton, J. Am. Chem. Soc., 1989, 111, 457.
- A. Singh, K. Teegardin, M. Kelly, K. S. Prasad, S. Krishnan and J. D. Weaver, J. Organomet. Chem., 2015, 776, 51.
- 9. T. Förster, Ann. Phys., 1948, 437, 55.
- 10. D. L. Dexter, J. Phys. Chem., 1953, 21, 836.
- 11. A. Arora, K. A. Teegardin and J. D. Weaver, *Org. Lett.*, 2015, **17**, 3722.
- 12. L. N. Shchegoleva, I. I. Bilkis and P. V. Schastnev, *Chem. Phys.*, 1983, **82**, 343.
- G. S. Hammond, J. Saltiel, A. A. Lamola, N. J. Turro, J. S. Bradshaw, D. O. Cowan, R. C. Counsell, V. Vogt and C. Dalton, *J. Am. Chem. Soc.*, 1964, 86, 3197.
- (a) F. Weigend and R. Ahlrichs, *Physical Chemistry Chemical Physics*, 2005, **7**, 3297; (b) J. Tao, J. P. Perdew, V. N. Staroverov and G. E. Scuseria, *Phys. Rev. Lett.*, 2003, **91**, 146401; (c) Gaussian 09, Revision C.01.
- S. Goel, K. A. Velizhanin, A. Piryatinski, S. Tretiak and S. A. Ivanov, *Phys. Chem. Lett.*, 2010, 1, 927.
- 16. R. J. F. Berger, H.-G. Stammler, B. Neumann and N. W. Mitzel, *E. J. Inorg. Chem.*, 2010, **2010**, 1613.
- 17. V. I. Krasnov, V. E. Platonov, I. V. Beregovaya and L. N. Shohegoleva, *Tetrahedron*, 1997, **53**, 1797.
- 18. See supporting information for attempted coupling of unsymmetric internal alkyne.
- 19. Z. Lu and T. P. Yoon, Angew. Chem., Int. Ed., 2012, 51, 10329.

```
6 | J. Name., 2012, 00, 1-3
```

This journal is © The Royal Society of Chemistry 20xx