RSC Advances



This is an *Accepted Manuscript*, which has been through the Royal Society of Chemistry peer review process and has been accepted for publication.

Accepted Manuscripts are published online shortly after acceptance, before technical editing, formatting and proof reading. Using this free service, authors can make their results available to the community, in citable form, before we publish the edited article. This Accepted Manuscript will be replaced by the edited, formatted and paginated article as soon as this is available.

You can find more information about *Accepted Manuscripts* in the **Information for Authors**.

Please note that technical editing may introduce minor changes to the text and/or graphics, which may alter content. The journal's standard <u>Terms & Conditions</u> and the <u>Ethical guidelines</u> still apply. In no event shall the Royal Society of Chemistry be held responsible for any errors or omissions in this *Accepted Manuscript* or any consequences arising from the use of any information it contains.





Journal Name

ARTICLE

Poly(ionic liquid) Binders as Li⁺ Conducting Mediators for Enhanced Electrochemical Performance

Received 00th January 20xx, Accepted 00th January 20xx

DOI: 10.1039/x0xx00000x

www.rsc.org/

Jung-Soo Lee, a,† Ken Sakaushi, a,b,* Markus Antonietti, Jiayin Yuan Jiayin Yu

A series of Poly(ionic liquid)s (PILs) were used as binders for lithium-ion battery (LIB) with a LiFePO₄ cathode to explore their role and benefits in a model electrochemical energy storage system. The PILs are imidazolium-based and bear different main chain structures and alkyl substituents. The results nicely show that PILs both improve the cycling stability and specific capacity. When carefully designed, they especially exhibited a usually high electrochemical stability against oxidative conditions (= 4.0 vs. Li/Li⁺). It is found that the PIL binders together with carbon additive form very effective Li⁺ and electron conducting pathways in the electrode. These finding illustrate that binder with carefully designed chemical structures can have a high potential to improve the electrochemical performance even of current rechargeable battery systems. A better Li⁺ and electron conduction is however of general importance for a wide spectrum of electrochemical devices.

1. Introduction

Electrochemical energy storage and conversion devices, such as batteries, fuel cells, supercapacitors, but also liquid solar cells and artificial photosynthesis are attracting tremendous attention due to their active role in solving global challenges such as the change towards sustainable energy and the coupled avoidance of pollution and climate change. 1 As a model, rechargeable lithium-ion batteries (LIBs) have gained extensive utilization in consumer electronics owing to their high power, energy density and low weight.² Expansion of LIBs for next-generation technology, such as electric vehicles and large-scale-electrochemical-energy-storage however relies on further developments towards higher energy density, but also longer life-time.^{3,4} Adding to the current focus on design of new electrode materials and stable electrolytes at harsh conditions in batteries, only little effort has been directed to polymer binder so far. Such binder material accounts for typically 10 wt% of the electrode mass, but it effectively

"glues" all powderous components, such as electrochemically active species and conductive additives, into a mechanically stable electrode to endure the operation conditions. The direct and indirect benefits of an improved binder thereby sum up easily to 10 % efficiency and a longer lifetime, an apparently small improvement which however has to be multiplied with the some billion battery systems produced and thrown away every year.

Through very limited but inspiring primary studies, 6-12 it is well known that even huger effects of polymer binders on the overall performance of many electrochemical devices can be expected, particularly with respect to the resulting mechanical properties and interactions with electrolytes and active material. PVDF has been extensively utilized as a standard choice for electrodes of, among many, LIBs due to its electrochemical inertness, especially for cathodes. The disadvantages of PVDF binders are its insulating character and a relatively large amount of electrolyte swelling. As a result, the adhesion of PVDF to electrode materials deteriorates under long operational run, and an increase in contact resistance between the active material and carbon material is found. 12 As lifetime enters directly the costs per stored kWh of a practical large-scale energy storage system, any lifetime improvement is valuable, and a stable operation for more than a decade is desired. 13 To overcome these drawbacks, newly designed binder materials are necessary. In our opinion, nextgeneration binders participating in the main electrochemical reactions, but being at same time electrochemically at least as stable as PVDF, can help address those problems.

Ionic liquids (ILs) are for a long time investigated for use in several electrochemical energy storage/conversion devices, due to their favorable physical properties such as negligible vapor pressure, high ion conductivity, chemical inertness and a

Max Planck Institute of Colloids and Interfaces, Colloid Chemistry Department Am Mühlenberg 1 OT Golm, D-14476 Potsdam, Germany E-mail: jiayin.yuan@mpikg.mpg.de.

National Institute for Materials Science, International Center for Materials Nanoarchitectonics (MANA) 1-1 Namiki, Tsukuba, 305-0044 Ibaraki, Japan

E-mail: sakaushi.ken@nims.go.jp

† Footnotes relating to the title and/or authors should appear here.

Present address

Chosun University, Department of Bio-chemical and polymer engineering 309 Pilmun-daero, Dong-gu, Gwangju 501-759, Korea

Electronic Supplementary Information (ESI) available: [details of any supplementary information available should be included here]. See DOI: 10.1039/x0xx00000x

^{a.} Dr. Jung-Soo Lee, Dr. Ken Sakaushi, Prof. Dr. Markus Antonietti, Dr. Jiayin Yuan

^{b.} Dr. Ken Sakaushi

ARTICLE Journal Name

broad electrochemical stability. 14-21 Recently, the interest on poly(ionic liquid)s (PILs) were found to be a highly attractive class of functional polymers. 22-27 To our knowledge, only in a recent paper a PIL copolymer in nanoparticulate form have been examined as binder for electrode of LIBs. 28 In spite of the exciting and encouraging progress reported when applied to the cathode, these nanoparticle binders were nevertheless claimed to decompose under operation. It should however be possible to avoid this degradation when the binders are correctly designed by polymer chemistry. In our recent attempt, via modifying the building unit of PIL nanoparticles, we were able to extend the cycling stability of LIBs far beyond that based on PVDF binder. Nevertheless, the complicated synthetic chemistry to PIL nanoparticles not only makes the large-scale production unconventional but also restricts a deep insight in the electrochemical process of how these binders improve the electrode performance.²⁹

Here, we demonstrate the good performance and high stability of more easy-to-synthesize linear chain PIL binders, while trying to describe mechanistically how they assist the electrochemical reactions in LIBs. The data can be described by formation of a favorable Li⁺ conducting polymer interface which acts as a heterojunction at the storage material grains. At the same time, while stabilizing and connecting the carbon additives, it forms a convenient electron conductive network.

2. Experimental

2.1 Materials

1-Vinylimidazole, methylimidazole, 1,2-dimethylimidazole, ethylbromide, 4-vinylbenzyl chloride, water-soluble nonionic azo-initiator VA86 (Wake Chemicals), α,α'-azobisisobutyrobitrile (AIBN; Aldrich 99%;), and lithium bis(trifluoromethylsulfonyl)imide (TFSI; Aldrich 97%) were used as received without further purifications. All solvents used were of analytic grade.

2.2 Monomer synthesis

1-vinyl-3-ethylimidazolium bromide (M1)

1-vinylimidazole (47.3g, 0.5 M), ethylbromide (63.9g, 0.57M), and MeOH (50 mL) were mixed. The mixture was stirred at 40 $^{\circ}$ C for 24 hrs. After cooling down, the mixture was precipitated into diethyl-ether (4L). The solid product was filtered off and washed with diethyl-ether several times. Subsequently the product was dried at room temperature under high vacuum (1·10⁻³ mbar) till constant weight.

1-(4-vinylbenzyl)-3-methylimidazolium TFSI (M2)

4-Vinylbenzyl chloride (40g, 0.26M), methylimidazole (21.34g, 0.28M), and Acetonitrile (100mL) were mixed. The mixture was stirred at 45 °C for 24 hrs. After cooling down, the product was precipitated and washed with an excess of diethyl ether and dried in vacuum at room temperature to give a viscous liquid of 1-(4-vinylbenzyl)-3-methylimidazolium chloride (VBmMCl). The product VBmMCl (54g) was dissolved in D.I water (400mL). Lithium bis(trifluoromethylsulfonyl)imide (61.26g, 0.2M) was added to the aqueous solution, and an oily liquid was instantly visible at the bottom of the flask. The

reaction was allowed to stir for 24 hrs at room temperature. Then, the oil was taken up in ethyl acetate and washed with D.I. water several times. Excess solvent was removed in vacuum to give a very viscous liquid.

1-(4-vinylbenzyl)-2,3-dimethylimidazolium TFSI (M3)

4-Vinylbenzyl chloride (22g, 0.14M), 1,2-dimethylimidazole (15g, 0.154M), and Acetonitrile (100mL) were mixed. This monomer synthesis follow the same method as mentioned above.

2.3 Polymer synthesis

Poly(1-vinyl-3-ethylimidazolium TFSI) (P1)

The purified monomer product M1 (50g) was transferred in D.I. water (500 mL). 2.5 wt% VA86 (1.25g) was then added. The mixture was degassed with argon for 30 min and then stirred at 85 °C for 24 h. After cooling down, the mixture was precipitated into ice cooled THF (200 mL). The beige solid was filtered off and washed with THF several times (400 mL in total). The product was dried at 80 °C under high vacuum. The anion exchange was then performed by adding an aqueous solution of LiTFSI into an aqueous solution of the polymer to replace Br by TFSI. The glass transition temperature is measured to be ~90°C.

Poly(1-(4-vinylbenzyl)-3-methylimidazolium TFSI)(P2)

The purified monomer product M2 (10g) was transferred in DMF (15mL). 2 wt% AIBN (50mg) was then added. The mixture was degassed with argon for 30 min and then stirred at 85 °C for 24 h. After cooling down, the mixture was precipitated into ice cooled water/MeOH (v/v = 6:1). The beige solid was filtered off and washed with water/MeOH several times (400 mL in total). The product was dried at 80 °C under high vacuum. This monomer based-binder is anion exchanged after polymerization with same method.

Poly(1-(4-vinylbenzyl)-2,3-dimethylimidazolium TFSI)(P3)
This polymer synthesis from monomer M3 follows the same method as P2 mentioned above.

2.4 Characterization methods

Thermal gravimetric analyses (TGA) were performed on a Netzsch TG209-F1 apparatus at a heating rate of 10 °C min⁻¹. FT-IR spectra were recorded on a Varian1000 FT-IR spectrometer. Gel permeation chromatography (GPC) was performed using NOVEMA-column using a mixture of 80% of aqueous acetate buffer solution and 20% of methanol (flow rate 1.00 mL min⁻¹, PEO standards using RI detector - Optilab-DSP-Interferometric Refractometer (Wyatt-Technology). P1 paired with Br as counter anion was measured directly by GPC, while P2 and P3 bearing TFSI as counter anion underwent an anion exchange to replace TFSI with Br counter anion before measurements by GPC. For the anion exchange reaction, a solution of P2 and P3 bearing TFSI as counter anion was added dropwise into a 1M solution of tetrabutylammonium bromide in acetone. The precipitate was soluble in water for GPC measurements.

2.5 Electrochemical analysis

Journal Name ARTICLE

The electrodes were prepared by spreading on aluminium foil current collector with slurry of acetylene black (AB), PILs binders and lithium iron phosphate (LiFePO₄) in N-Methylpyrrolidone (NMP). The ratio was kept constant in all 80% LiFePO₄, 10% AB and 10% binder material. The electrodes were dried at 80 $^{\circ}\text{C}$ for 3hr and 120 $^{\circ}\text{C}$ for 24 hrs. The loading of mixture was controlled at ~2.5 mg. The electrodes were assembled in two-electrode Swagelok-type Cells in an argon filled glove box (MBraun). Lithium foil was used counter electrode and glass fiber membrane was used as separator. The electrolyte solution was 1M lithium hexafluorophosphate (LiPF₆) in mixture of ethylene carbonate (EC) and dimethyl carbonate (DMC) (1:1 v/v). The cells were cycled in potential window between 2.0 and 4.0 V vs Li/Li⁺ using multichannel potentiostatic / galvanostatic system (Bio-Logic). The C-rate was calculated on the basis of LiFePO₄ assuming a theoretical specific capacity of 170 mAh/g. The corrosion test for PILs binders was performed at constant potential of 4.0 V Li/Li⁺ for 2 weeks using ~2 mg of binders. Electrochemical impedance spectroscopy (EIS) measurements were carried out with a frequency range from 100 mHz to 20 kHz with an amplitude of 25 mV. The fit of the experimental EIS data was carried out by using EC-Lab.

3. Results and Discussion

Fig. 1 Chemical structures of three PIL binders used in this study. TFSI denotes the counter anion, bis(trifluoromethane sulfonyl)imide.

The chemical structures of linear PIL binders tested in this study are shown in Fig. 1 and the synthetic details were given in the Supporting Information. P1 was prepared via conventional free radical polymerization of an ionic liquid monomer (M1) with Br as counter anion, followed by an anion exchange reaction of the polymer to replace Br- with an electrochemically inert anion, bis(trifluoromethane sulfonyl)imide (TFSI). P2 and P3 were directly obtained via conventional free radical polymerization of the corresponding imidazolium ionic liquid monomers (M2 and M3) with TFSI as counter anion. TFSI was also chosen to match the applied conduction salt of the testing set-up. Since the free radical polymerization method is widely employed in industry for production of commercial polymers, the synthetic route

chosen for these binder polymers thus advantageously allows for large-scale synthesis for their potential commercialization.

The success in the monomer and PIL synthesis was confirmed by proton nuclear magnetic resonance (¹H-NMR) spectra and Fourier transform infrared spectroscopy (FT-IR) in Fig. S1 and S2. Gel permeation chromatography was performed to determine the number-average apparent molecular weight of the PILs, which are 130, 85 and 37 kDa, respectively (Fig. S3). These PILs feature a high density of IL species, i.e. one per unit, as well as a multivalent binding power via the linear connection of the IL species into a polymer backbone. The polymers are expected to possess a broad electrochemical window and enhanced surface activity, two of the key requirements for binder materials. In the specific design of this work, 3 different PILs in terms of the backbone structure and substitution pattern on the imidazolium ring were chosen and are denoted as P1, P2, and P3, respectively. P1 has a polyvinylimidazolium-based backbone while P2 and P3 have a polystyrene-based one. Additionally, P2 and P3 differentiate in terms of blocking the alkalinity of the C2 position with a methyl unit.

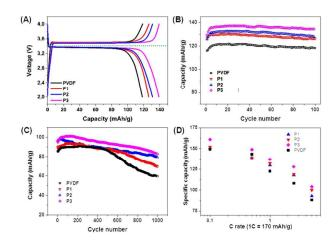


Fig. 2 Electrochemical properties of LiFePO $_4$ electrodes using different PIL binders. (A) Charge-discharge curves at a current density of 1C (= 170 mA/g). (B) Cycling performance up to 100 cycles at 1C. (C) Cycling performance up to 1000 cycles at 5C (= 850 mA/g). (D) Rate capability for PIL binders and PVDF. The rate capability data of PVDF (the black line in Fig. a, B and C) was taken from ref. 29. (active materials loading 2.5mg)

The electrochemical properties of the PIL binders were investigated by several electrochemical techniques. First of all, we examined our binders using LiFePO₄ as a model cathode material (a redox potential at 3.4 V vs. Li/Li⁺; a theoretical specific capacity of 170 mAh/g) with a current density of 1C, which will assumes fully charge or discharge in one hour (= 170 mA/g). 30-32 The charge-discharge curves show that PIL binders P1, P2 and P3 favorably delivered a higher specific capacity of 126, 132 and 137 mAh/g, respectively, higher than the PVDF binder with 120 mAh/g. This result indicates that PILs can make a higher specific capacity of the material accessible. In

ARTICLE Journal Name

parallel, the electrodes with P1, P2 and P3 were proven stable until 100 cycles at the same current density (Fig. 2B).

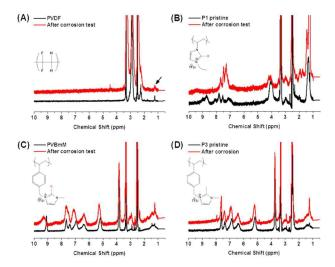


Fig. 3 ¹H-NMR spectra of PVDF and 3 PIL binders to track changes of the chemical structure before and after the electrochemical corrosion test. (A) PVDF, (B) P1, (C) P2 and (D) P3. The black arrow in a point out a peak assigned to a grease residue involved in all samples.

Further investigations on the PIL binders were executed by a higher current density of 5C (= 850 mA/g), which is harsh and provides accelerated ageing of all involved materials (Fig. 2C). The cathodes using PVDF, P1, P2 and P3 show at these high currents initial discharge capacities of 85, 90, 96 and 101 mAh/g, respectively. P1 exhibits the lowest specific capacity, while P3 presents both a highest specific capacity and the best cycling stability, with around 86% retention of the initial specific capacity after 1000 cycles (Fig. 3C). This is the highest value of the tested binders in this work. Also the rate capability suggests that P3 is the best structure among the three tested PIL binders (Fig. 3D).

To track the chemical alterations being potentially responsible for the different behaviors of these binders in the electrode operation, H-NMR (Fig. 3) and FT-IR (Fig. S5) spectroscopies were employed to analyze the chemical structure for all binders before and after a 2-week corrosion test at 4.0 V vs. Li/Li⁺ (see SI for details). In Fig. 3A, the ¹H-NMR spectra of PVDF appear identical before and after the test, indicating that PVDF is inert during this well-define process. In comparison in Fig. 3B of P1, peaks between 7 and 9.5 ppm assigned to the imidazolium protons have changed significantly. The protic α -H (marked in red) at C2 position vanished after the test. It is known that the $\alpha\text{-H}$ due to its acidity may become invisible due to proton exchange with protic NMR solvents. In the current case, a non-protic NMR solvent, DMSO-d₆ was used for these two samples under identical conditions, and the signal of $\alpha\text{-H}$ in P1 disappeared only in the sample after the corrosion test. This comparison thus supports unambiguously the occurrence of side reactions at the C2 position. Additionally, in the FT-IR spectrum of the P1 binder, the bands at 2950 cm⁻¹ assigned to -CH₃ stretching models (Fig. S5B) disappeared completely at their original position and a set of new bands were observed at 3150 cm⁻¹, implying that the α -H elimination may form the imidazol-2ylidene persistent carbene under the electrochemical condition.³³ Furthermore, the appearance of multiple peaks from 1600 to 1725 cm⁻¹ in P1 after the corrosion test is indicative of the oxidation of the ethyl substituent into several types of carbonyl functions, such as aldehyde, ketone or carboxylic acids, which cannot be specifically distinguished at present. Bearing this observation in mind, we concluded that P1, though delivers a high specific capacity in the initial runs (Fig. 2B), is intrinsically unstable during the long term chargingrecharging process. In the case of P2 (Fig. 3C), less changes were observed in the ${}^{1}\text{H-NMR}$ spectra. The change in $\alpha\text{-H}$ signal was nevertheless spotted by a slight shift from 9.2 to 9.5 ppm, a sign that α -H elimination takes place only partially. Affected by this side reaction, the other 2 imidazolium protons deform their signals around 7.5 ppm. The two FTIR spectra did not present detectable variation before and after the corrosion tests. A close view on the chemical structures of P1 and P2 implies that the large phenyl ring attached to the imidazolium unit via a methylene bridge exerts a positive effect, which is possibly related to the sterical hindrance that minimizes the attack to the imidazolium ring. In the case of P3, the basic C2 position was blocked by a methyl group. No change was identified at all in both ¹H-NMR and FTIR spectra (Fig. 3D and Fig. S5C and S5D). P3 is intrinsically the most inert among the three PILs in a harsh electrochemical environment and maintains its glueing and conducting power.

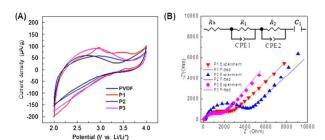


Fig. 4 Electrochemical characterization for the PIL binders and PVDF. (A) cyclic voltammograms, and (B) electrochemical impedance spectra at room temperature.

Further investigations were carried out to explain the exact functions of PIL binders to deliver higher specific capacities than PVDF. In our previous report, the PIL nanoparticle binders were discussed to reduce the interfacial charge transfer resistance, being a major part of resistance in Li⁺ intercalation mechanism.²⁹ In order to give a deeper insight in this phenomenon of the current linear PIL system, we build up the cathodes made of only binders (the cell configuration is PIL/liquid electrolyte/Li) and measured cyclic voltammograms (CVs) and electrochemical impedance spectra (EIS) at room temperature (Fig. 4). We applied an equivalent circuit based

Journal Name ARTICLE

on half-blocking cell to fit the EIS which is constituted of an electrolyte resistance (Rs), charge transfer resistance (R₁ and R_2), constant phase element (CPE₁ and CPE₂), and capacitance at the blocking electrode (C_1). For PVDF, P2, and P3, the CVs exhibited similar specific capacitance and showed no redox peak for all samples, which means that there is no electrochemical transition/energy storage function for the PIL binders (Fig. 4A). Only P1 shows small anodic peak suggesting formation of decomposition as shown by the ¹H-NMR spectrum (Fig. 3B). However, the EIS show that the PIL binders are Li⁺ conductors in the presence of electrolyte (LiPF₆ in EC/DMC) while PVDF is not (Fig. 4B, Fig. S6, and Table 1). A high Li⁺ conductivity of PILs is found in general in the presence of Li salts, which was also well studied by Ohno and other researchers. 23,34,35 The pristine PIL phase doesn't contain any Li[†] and is not a Li[†] conductor. The Li[†] conductivity in the cell occurred after a formation of PIL/liquid electrolyte swollen layer phase, where the lithium salt starts to diffuse into the PIL phase and turns it into a Li⁺ conductor. Worth mentioning, the binder P3 outperforms all other systems already in this short term experiment, i.e. it provides the lowest ion and current flux resistance.

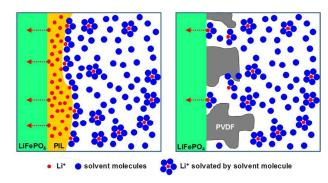


Fig. 5 Hypothetic schematic illustration of effect on PIL/electrolyte heterophase for high Li⁺ conductivity (left). On the other hand, PVDF blocks the Li⁺ transport (right), therefore, it shows a higher resistance (=low Li⁺ flux) compared to the cathode composed with the PIL binders. For the simplification, carbon additives are not described in the figure.

Considering these results, we can propose an overall mechanism for high electrochemical performance where the PIL binders do not only glue the particles, but actively contribute to the high ion conductivity in a two-phase nanoheterojunction system. The PIL binders absorb the organic electrolyte in their chain structures, building up a nanometer thick layer with a higher concentration of Li⁺ at the interface to the active battery material (here LiFePO₄) of PIL binder and bulk electrolyte (Fig. 5). It must be underlined that the build-up of an (inhibitive) Maxwell-Wagner polarization sensitively depends on the charge concentrations at the interface. The applied equivalent circuit model for the Li⁺-cathode containing two semi-circles to fit the experimentally obtained impedance signal (Fig. 4B inset): the first semi-circle is related to Li⁺ transfer resistance from a bulk liquid electrolyte to the

heterophase associated with the desolvation process (R_1), and the second semi-circle described the Li⁺ transfer resistance in the LiFePO₄ heterophase (R_2). From a view of chemistry, the data describe an enhanced electrochemical reactions via high ion conductivity and high electrochemical stability of an enriched electrolyte nanophase, as the concentration of Li+ in the PIL-stabilization layer is higher than in the bulk because the PILs are favorably polarized media.

In the EIS measurements. P3 showed both the lowest R_1 and R_2 among the three PILs (Fig. 4B and Table S1). We can only speculate why P3 is most favourable, but it is to be assumed that the 3 solvophilic substituents on the charged imidazolium ring prohibit the known interface packing ⁴¹ and thereby give the space to embed mobile Li-ions. From this point of view, PVDF is in any case an undesired choice, as it forms an insulation layer, independent of the presence of electrolyte (Fig. 5 and Fig. S6).

Also for interaction with the conductive carbon additive, the formation of interfacial space Li⁺ charging layer will promote ionic character and conduction. The well-known charge transfer interaction between PILs to carbons making them perfect nanocarbon stabilizers^{42,43} is not only creating a favourable structural electron pathway due to a strong interaction between carbon and PILs, but at the same time will also increase the number of charge carriers by charge transfer effects.

Conclusions

In conclusion, our results, using a LiFePO₄ – cathode of a LIB as a model electrochemical system, show that already linear PIL binders following specific structure designs can significantly improve the electrochemical performance of even current daily systems. This could be related to improved charge transfer processes between solvent/salt and binder and binder/salt and active material, while the creation of a new inter-phase improves both the ion and electron conductions. To our opinion, the use of such functional binder with adopted mediator function is a new strategy to impact electrochemical heterophase reactions in general, tackling both a slightly higher capacity, but essentially a better rate behavior and longer lifetimes of the resulting overall systems. We believe that different choices of polymer moieties would give more stable binders in high voltage region in order to apply to cathode materials such as LiCoPO₄.

Acknowledgements

The authors would like to thank the Max-Planck Society (MAXNET Energy program) for the financial support, and M&T Olivine Co., LTD for providing high-quality LiFePO $_4$.

References

- 1 M. Armand, J. M. Tarascon, Nature 2008, 451, 652-657.
- 2 J.-M. Tarascon, Phil. Trans. R. Soc. A 2010, **368**, 3227-3241.

ARTICLE Journal Name

- 3 Y.-C. Lu, B. M. Gallant, D. G. Kwabi, J. R. Harding, R. R. Mitchell, M. S. Whittingham, Y. Shao-Horn, Energy Environ. Sci. 2013, **6**, 750.
- 4 N. Yabuuchi, K. Kubota, M. Dahbi, S. Komaba, Chem. Rev. 2014, **114**, 11636.
- 5 M. Winter, R. J. Brodd, Chem. Rev. 2004, 104, 4245.
- 6 J. Li, R. B. Lewis, J. R. Dahn, Electrochem. Solid-State Lett. 2007, 10, A17.
- I. Kovalenko, B. Zdyrko, A. Magasinski, B. Hertzberg, Z. Milicev, R. Burtovyy, I. Luzinov, G. Yushin, Science 2011, 334, 75
- S. Komaba, Y. Matsuura, T. Ishikawa, N. Yabuuchi, W. Murata,
 S. Kuze, Electrochem. Commun. 2012, 21, 65.
- 9 C. V. Amanchukwu, J. R. Harding, Y. Shao-Horn, P. T. Hammond, Chem. Mater. 2014, 27, 550.
- 10 S.-J. Park, H. Zhao, G. Ai, C. Wang, X. Song, N. Yuca, V. S. Battaglia, W. Yang, G. Liu, J. Am. Chem. Soc. 2015, 137, 2565.
- 11 M. Wu, X. Xiao, N. Vukmirovic, S. Xun, P. K. Das, X. Song, P. Olalde-Velasco, D. Wang, A. Z. Weber, L.-W. Wang, V. S. Battaglia, W. Yang, G. Liu, J. Am. Chem. Soc. 2013, 135, 12048.
- 12 S. S. Zhang, T. R. Jow, J. Power Sources 2002, 109, 422-426.
- 13 IEA, World Energy Outlook 2014, IEA.
- 14 J. Yuan, M. Antonietti, Polymer 2011, 52, 1469-1482.
- 15 M. Armand, F. Endres, D. R. MacFarlane, H. Ohno, B. Scrosati, Nat. Mater. 2009, **8**, 621.
- 16 G. Gebresilassie Eshetu, M. Armand, B. Scrosati, S. Passerini, Angew. Chem. Int. Ed. 2014, **53**, 13342.
- 17 K. Sakaushi, M. Antonietti, Bull. Chem. Soc. Jpn. 2015, 88, 386
- 18 K. Kishimoto, M. Yoshio, T. Mukai, M. Yoshizawa, H. Ohno, T. Kato, J. Am. Chem. Soc. 2003, 125, 3196
- 19 J. Ranke, S. Stolte, R. Störmann, J. Arning, B. Jastorff, Chem.
- Rev. 2007, **107**, 2183. 20 A. Fernicola, F. Croce, B. Scrosati, T. Watanabe, H. Ohno, J.
- Power Sources 2007, **174**, 342. 21 K. Sakaushi, T.-P. Fellinger, M. Antonietti, ChemSusChem,
- 21 K. Sakaushi, T.-P. Fellinger, M. Antonietti, ChemSusChem 2015, 8, 1156.
- 22 J. Yuan, M. Antonietti, Macromolecules 2011, 44, 744-750.
- 23 H. Ohno, Electrochim. Acta 2001, **46**, 1407.
- 24 G. B. Appetecchi, G. T. Kim, M. Montanino, M. Carewska, R. Marcilla, D. Mecerreyes, I. De Meatza, J. Power Sources 2010, 195, 3668.
- 25 H. Hu, W. Yuan, Z. Jia and G. L. Baker, RSC Adv., 2015, 5, 3135.
- 26 H. Hu, W. Yuan, L. Lu, H. Zhao, Z. Jia and G. L. Baker, J. Polym. Sci. A Polym. Chem., 2014, 52, 2104.
- 27 Z. Jia, W. Yuan, C. Sheng, H. Zhao, H. Hu and G. L. Baker, J. Polym. Sci. A Polym. Chem., 2015, 53, 1339.
- 28 J. von Zamory, M. Bedu, S. Fantini, S. Passerini, E. Paillard, J. Power Sources 2013, **240**, 745.
- 29 J. Yuan, S. Prescher, K. Sakaushi, M. Antonietti, J. Mater. Chem. A 2015, **3**, 7229.
- 30 A. K. Padhi, K. S. Nanjundaswamy, J. B. Goodenough, J. Electrochem. Soc. 1997, **144**, 1188.
- 31 A. Yamada, S. C. Chung, K. Hinokuma J. Electrochem. Soc.
- 2001, **148**, A224. 32 Y. Wang, Y. Wang, E. Hosono, K. Wang, H. Zhou, Angew.
- Chem. Int. Ed. 2008, **47**, 7461. 33 A. J. Arduengo, H. V. R. Dias, R. L. Harlow, M. Kline, J. Am.
- Chem. Soc. 1992, **114**, 5530.
- 34 H. Sakaebe, H. Matsumoto, K. Tatsumi, J. Power Sources 2005, 146, 693
- 35 A. Fernicola, B. Scrosati, H. Ohno, Ionics 2006, 12, 95.
- 36 J. Maier, Progress in Solid State Chemistry 1995, 23, 171
- 37 J. Maier, Nat. Mater. 2005, **4**, 805.
- 38 P. G. Bruce, M. Y. Saidi, J. Electroanal. Chem. 1992, 332, 93.

- 39 K. Sakaushi, G. Nickerl, F. M. Wisser, D. Nishio-Hamane, E. Hosono, H.S. Zhou, S. Kaskel, J. Eckert, *Angew. Chem. Int. Ed.* 2012, **51**, 7850.
- 40 K. Sakaushi, E. Hosono, G. Nickerl, T. Gemming, H.S. Zhou, S. Kaskel, J. Eckert, *Nat. Commun.* 2013, **4**, 1485.
- 41 Y. Zhou, M. Antonietti, Chem. Mater. 2004, 16, 544.
- 42 D. Kuzmicz, S. Prescher, F. Polzer, S. Soll, C. Seitz, M. Antonietti, J. Yuan, Angew. Chem. Int. Ed. 2014, **53**, 1062.
- 43 Y. Men, X.-H. Li, M. Antonietti, J. Yuan, Polymer Chemistry 2012, **3**, 871-873.