RSC Advances



This is an *Accepted Manuscript*, which has been through the Royal Society of Chemistry peer review process and has been accepted for publication.

Accepted Manuscripts are published online shortly after acceptance, before technical editing, formatting and proof reading. Using this free service, authors can make their results available to the community, in citable form, before we publish the edited article. This Accepted Manuscript will be replaced by the edited, formatted and paginated article as soon as this is available.

You can find more information about *Accepted Manuscripts* in the **Information for Authors**.

Please note that technical editing may introduce minor changes to the text and/or graphics, which may alter content. The journal's standard <u>Terms & Conditions</u> and the <u>Ethical guidelines</u> still apply. In no event shall the Royal Society of Chemistry be held responsible for any errors or omissions in this *Accepted Manuscript* or any consequences arising from the use of any information it contains.



www.rsc.org/advances

Cite this: DOI: 10.1039/c0xx00000x

www.rsc.org/xxxxx

ARTICLE TYPE

'On-water' organic synthesis: A green, highly efficient, low cost and reusable catalyst system for biaryl synthesis under aerobic conditions at room temperature

Bishwajit Saikia*, Preeti Rekha Boruah, Abdul Aziz Ali and Diganta Sarma

s Received (in XXX, XXX) Xth XXXXXXXX 20XX, Accepted Xth XXXXXXXX 20XX DOI: 10.1039/b000000x

A simple, greener, efficient, low cost and mild protocol has been developed for sucrose assisted palladium-catalyzed Suzuki reactions in water at room temperature under aerobic 10 condition. The results demonstrate that the sucrose played a crucial role making this protocol a highly efficient. The PdCl₂/Sucrose/K₂CO₃/H₂O system showed the superb catalytic activity towards the Suzuki reaction of a wide range of aryl/heteroaryl halides with different substituted 15 phenylboronic acids. This method offers an attractive alternative to the existing protocols since the reaction proceeds in aqueous media at room temperature under operational simplicity, shorter reaction time, cost-effective and also provides the products in high yields. The catalytic 20 system is highly recyclable, allowing the reuse of the palladium catalyst in subsequent catalytic runs without significant loss of activity.

New advances in cross-coupling techniques have made very significant contribution to organic synthesis as well as ²⁵ pharmaceutical, agricultural and advanced functional materials.¹ The recent literature findings reveal that Suzuki–Miyaura cross-coupling reaction is one of the highly attractive and useful protocol for carbon-carbon bond formation due to its extensive range of functional groups tolerance, commercial availability of

- ³⁰ organoboron reagents and low toxicity of boron by-products.² At the present time, synthetic researchers have a growing awareness in developing greener processes, as the sustainability has become a very crucial matter in all kind of human activity.³ Among the principles of green chemistry, the choice of solvents is a key
- ³⁵ factor, since it might gives rise to hazards, toxicity, pollution and waste are generated and mixed with the effluent water.⁴ With consideration of safety, economy and environment problems, most industries and pharmaceutical companies are currently approaching green chemistry and considering water as a
- ⁴⁰ potentially useful and safe alternative⁵ because it is an extremely abundant, non-toxic, non-corrosive and non-flammable green solvent. As a result, the use of water as a sole reaction medium is one of the growing challenges for modern researchers, particularly in chemistry.⁶ To date, a lot of efforts have been
- ⁴⁵ made by researchers to carry out organic reactions in neat water.⁷ Among those developed transformations, the palladium-catalyzed Suzuki–Miyaura cross-coupling reaction is an unique example,

which is one of the most versatile and powerful tools for the construction of biaryls.⁸ In this regard, the progress of catalytic ⁵⁰ system in pure water look like particularly appropriate for the Suzuki–Miyaura reaction due to the excellent stability of boronic acids in aqueous medium.

The problems related with the use of water as a sole reaction media are the solubility of substrate as well as stability of metal 55 catalyst. However, to some extent, these problems have been overcome by using different alternatives such as additives,⁹ organic co-solvent,¹⁰ phase-transfer catalyst,¹¹ surfactant,¹² microwave heating,¹³ ultrasound,¹⁴ heterogeneous catalysts,¹⁵ ligand-free approach and water soluble catalysts or ligands etc.¹⁶ 60 Although, majority of these strategies were found to be effective in carrying out this transformation, most of these systems are associated with several drawbacks such as low reactivity, long reaction time, requirement of large amount of catalysts, cost, harsh reaction conditions, toxic and moisture sensitive nature, 65 tedious procedure for the synthesis of ligand (few of them also involve two or more steps), use of expensive reagents etc. In addition, there are just few reported catalytic systems for the Suzuki-Miyaura cross-coupling of highly challenging hateroaryl halides with arylboronic acids in aqueous media.¹⁷ Therefore, the 70 development of Pd-catalyzed Suzuki-Miyaura cross-coupling reaction of aryl/heteroaryl halides with arylboronic acids in water using very cheap and abundant water soluble ligand is very much attractive. Similarly, the design of efficient catalysts producing high yields under aerobic conditions continues to be an important 75 challenge.

At the moment, we are interested in developing a simple and general protocol for the palladium-catalyzed and aerobic Suzuki reaction in pure water. Herein, we describe a very mild, efficient, simple and highly cost-effective one-pot protocol for the Suzuki– ⁸⁰ Miyaura cross-coupling reactions of aryl/heteroaryl halides with various arylboronic acids at room temperature in water using truly nontoxic, very cheap and economically important disaccharide 'Sucrose' as a water soluble ligand. Most importantly sucrose is enormously available at price comparable st to those of synthetic organic base chemicals. Sucrose is the ordinary table sugar which we eat every day, it is the most abundant non-polymeric biogenic raw material consequently its use as a ligand in Suzuki reaction is considered as highly environmental friendly in terms of abundance and availability as a feedstock. This interesting finding gives us an opportunity to make known the catalytic performance of PdCl₂–Sucrose for the Suzuki–Miyaura cross-coupling reaction in water at room ⁵ temperature (Scheme 1). To the best of our knowledge this is the

- first 'On-water' one-pot Pd-catalyzed aerobic Suzuki–Miyaura cross-coupling reaction assisted by 'Sucrose' that requires neither heating nor the addition of any additives. The procedural simplicity using most abundant and renewable resource sucrose is
- ¹⁰ an advantage and we believed that, the present work surpass the criteria in terms of novelty. Therefore, the present synthetic method would be extremely beneficial and more efficient to synthetic chemistry community.

 $\begin{array}{c} Ar - X \\ or \\ ^{15} \\ (Het)Ar - X \end{array} + (OH)_2 B - Ar \quad \begin{array}{c} PdCl_2, \ Sucrose \\ K_2CO_3, \ H_2O, \ r.t. \\ (Het)Ar - Ar \\ (Het)Ar - Ar \end{array}$

Scheme 1. Synthesis of biaryls/heterobiaryls

Considering the key role of base in the Suzuki–Miyaura crosscoupling reactions, different bases were screened in the presence of PdCl₂ and sucrose in water at room temperature (**Table 1**, ²⁰ entries 1–14) and it was found that base had a significant influence on the cross-coupling efficiency (*i.e.* the nature of the bases plays an important role in Suzuki reaction). Generally, a strong base stimulates side reactions lowering the yield of the desired product, and a weak base remains unable to activate

- ²⁵ boronic acids. A model reaction of 4-bromoanisole and phenylboronic acid was chosen to screen the reaction conditions and the results are summarized in Table 1. It was found that, in comparison to the other bases, metal carbonates provide higher yields with excellent reaction rate. Among the various bases
- ³⁰ screened in water, K₂CO₃ provided the highest cross-coupling yield of 96% in 1 h (**Table 1**, entry 3) and we believed that the ability to dissolve bases in water for activating arylboronic acid has enhanced the rate of the reaction in an aqueous medium. It is also important to mention that during the presented experiments,
- ³⁵ homo coupling of phenylboronic acid to unsubstituted biphenyl was negligible. Triethylamine, a typical organic base, was tested in this system, providing a negative result of <5% isolated yield of the cross-coupled product in 12 h (**Table 1**, entry 11). Moreover, this reaction was unsuccessful in the absence of base ⁴⁰ (**Table 1**, entry 12), which confirmed the essentiality of base for
- the smooth Suzuki–Miyaura cross-coupling reaction.

Table 1. Optimization of the Suzuki–Miyaura reaction of 4-bromoanisolewith phenylboronic acid in the presence of $PdCl_2$ and sucrose catalyticsystem at room temperature^a

45 MeO	Br	+ B(OH) ₂	PdCl ₂ , Sucrose Base, H ₂ O, r.t.	MeO-	
	Entry	Base	Time (h)	Yield ^{b (%)}	
	1	Na ₂ CO ₃	2	90	
	2	NaHCO ₃	6	60	
	3	K ₂ CO ₃	1	96	
	4	Cs ₂ CO ₃	2	86	
	5	Na ₃ PO ₄ .12H ₂ O	6	28	
	6	Na ₂ HPO ₄	6	32	

7	NaO'Bu	6	25
8	K_3PO_4	6	<10
9	NaOH	8	28
10	КОН	8	25
11	Et ₃ N	12	<5
12	-	24	No reaction ^c
13	K_2CO_3	12	25 ^d
14	K ₂ CO ₃	12	No reaction ^e

^a Reaction conditions: 4-bromoanisole (1 mmol), phenylboronic acid (1.2 mmol), PdCl₂ (0.01 mmol), sucrose (0.005 mmol), base (1.2 mmol) in H₂O (3 mL) at room temperature.

50 ^b Isolated yield after chromatography.

^c Without base.

^d Without sucrose.

^e Without PdCl₂.

Additionally we had performed two controlled experiments to demonstrate the need of PdCl₂ as a catalyst and sucrose as a ligand in this reaction. The coupling reaction of phenylboronic acid and 4-bromoanisole without using sucrose was very sluggish and took 12 h to achieve only 25% yields of 4-methoxybiphenyl in neat water (**Table 1**, entry 13). From this experiment, now it is clear that sucrose played a crucial role in the high efficiency of this system. But there was no product formation between phenyl boronic acid and 4-bromoanisole in the absence of PdCl₂ under this reaction condition (**Table 1**, entry 14).

With the optimized conditions in hand, we further studied the 65 generality of the cross-coupling reactions between aryl halides and arylboronic acids in our 'On-Water' one-pot protocol (PdCl₂/Sucrose/K₂CO₃/r.t.) and the results are presented in Table 2. As shown in Table 2, the Suzuki reactions of aryl bromides 70 with phenylboronic acid proceeded very smoothly under aerobic conditions in H₂O at room temperature to afford the corresponding coupled products in high yields. A wide range of electronically and structurally diverse aryl halides (including the deactivated aryl halides), were readily converted to the 75 corresponding coupled products with different substituted aryl boronic acids under this green reaction condition. Various electron-donating and electron-withdrawing groups such as -CH₃, -OCH₃, -CN, -COCH₃, -CHO and -NO₂, -CF₃ were well tolerated to give the desired unsymmetrical biaryls in excellent ⁸⁰ yields (Table 2, entries 1-18). However, various substituted arylboronic acids, bearing either electron-donating or electronwithdrawing groups, such as -CH₃, -OMe, -COCH₃, -CF₃ and -NO₂, provided the corresponding products in 98% to 48% isolated yields (Table 2, entries 3, 9, 10, 12-17). These results 85 show that the stronger the electron-donating group in arylboronic acid, the higher the catalytic activity. This is because an electronrich arylboronic acid could accelerate the rate of the transmetalation step in the Suzuki-Miyaura cross-coupling reaction.

⁹⁰ Encouraged by such promising results, we next turned our attention to the Suzuki reaction of phenylboronic acid with challenging heteroaryl halides, and the results are summarized in Table 2. The reactions carried out using 3-bromothiophene and 2-bromopyridine with arylboronic acids under this protocol, ⁹⁵ afforded good to excellent isolated yields of the desired products in a very short reaction time (**Table 2**, entries 17 and 18). For our

satisfaction we performed all the reactions three times to verify the reproducibility of results and also yield of the desired cross-coupled products (**Table 2**, entries 1-18).

Table 2. PdCl₂ and sucrose catalysed Suzuki–Miyaura cross-coupling s reaction of aryl/heteroaryl halides with aryl boronic acids^a

$\mathbf{A}_{R_1}^{B}$	+	-	Sucrose $_{3}$, H ₂ O, r.t.	
Entry	R ₂ ArX	ArB(OH) ₂	Time (h)	Yield ^b (%)
1	MeOBr	B(OH)2	1°, 1 ^d , 1 ^e	96°, 96 ^d , 95 ^e
2	MeO Br	B(OH)2	1 ^c , 1 ^d , 1 ^e	96 ^c , 96 ^d , 96 ^e
3	Br	MeO-B(OH)2	1 ^c , 1 ^d , 1 ^e	98°, 98 ^d , 98 ^e
4	NCBr	B(OH)2	1 ^c , 1.5 ^d , 1.5 ^e	91°, 91 ^d , 89 ^e
5	онсВг	B(OH)2	2 ^c , 2 ^d , 2 ^e	90°, 90 ^d , 90 ^e
6	OHC Br	B(OH)2	2 ^c , 2 ^d , 2 ^e	92°, 89 ^d , 90 ^e
7	CHO	B(OH)2	2.5 ^c , 2.5 ^d , 2.5 ^e	90°, 88 ^d , 90 ^e
8	° →− →−Br	B(OH)2	1.5 ^c , 1.5 ^d , 1.5 ^e	88°, 88 ^d , 87 ^e
9	∏ −Br	MeO B(OH) ₂	2 ^c , 2 ^d , 2 ^e	91°, 91 ^d , 90 ^e
10	Br	O B(OH) ₂	2.5 ^c , 2.5 ^d , 2.5 ^e	90°, 90 ^d , 88 ^e
11	O ₂ NBr	B(OH)2	1 ^c , 1 ^d , 1.5 ^e	92°, 90 ^d , 90 ^e
12	MeOBr	F ₃ CB(OH) ₂	1.5 ^c , 2 ^d , 1.5 ^e	90°, 92 ^d , 90 ^e
13	O ₂ N-Br		1 ^c , 1 ^d , 1 ^e	94°, 94 ^d , 91 ^e
14	MeO-	B(OH)2	2 ^c , 2 ^d , 2 ^e	91°, 90 ^d , 90 ^e
15	── Br	O2N-B(OH)2	3°, 3 ^d , 3 ^e	48°, 48 ^d , 47 ^e
16	Br	F ₃ CB(OH) ₂	2 ^c , 2 ^d , 2 ^e	91°, 90 ^d , 90 ^e
17	∠ S ^{Br}	MeO-B(OH)2	2.5 ^c , 2.5 ^d , 2.5 ^e	90°, 90 ^d , 88 ^e
18	N Br	B(OH)2	3 ^c , 3 ^d , 3 ^e	79 ^c , 79 ^d , 75 ^e

 $_{10}$ ^a Reaction conditions: aryl/heteroaryl halide (1 mmol), arylboronic acid (1.2 mmol), PdCl₂ (0.01 mmol), sucrose (0.005 mmol), K₂CO₃ (1.2 mmol) in H₂O (3 mL) at room temperature.

^b Isolated yield after chromatography.

^c 1st run. 15 ^d 2nd run


° 3rd run.

Literature report revealed that in carbohydrate chemistry, the general route of reaction control with transition metal catalysis is ²⁰ mostly unclear.¹⁸ The key reason seems to be the low crystallization tendency of carbohydrate-transition metal

This journal is © The Royal Society of Chemistry [year]

complexes which may be partly due to the lack of a predominant metal-binding site of carbohydrates. The lack of proper understanding of the mode of bonding between carbohydrate and ²⁵ transition metal ions results in the limited use of metal catalysis. The exact mechanism for the PdCl₂ catalyzed sucrose assisted Suzuki cross-coupling reaction is not clear. In view of the fact that the molecule of sucrose has several pathetic coordination sites¹⁹ as well as palladium(II) is particularly suitable for the ³⁰ complexation of various types of diols and therefore, it is believed that PdCl₂ units are attached to 1,2-(D-glucopyranosid- $O^{3'}, O^{4'}$) and 1,3-(D-fructofuranosyl- O^{1}, O^{3}) diolate groups of sucrose to form five- and six- membered chelate rings²⁰ during the course of a metal-mediated reaction leading to the significant ³⁵ improvement of the catalytic efficiency of the system.

The reusability of transition metal catalysts are the trends of the catalysis industry along with the development of green chemistry, not only for lowering costs, but also for avoiding environmental pollution. Recycling experiments were performed 40 using the standard 4-bromoanisole/phenylboronic cross-coupling test reaction. After the first reaction cycle diethyl ether was added to the system followed by centrifugation, the clearly separated diethyl ether layer has been removed from the system and dried to get the desired crude product. After each run, the catalyst 45 system was washed with diethyl ether to completely remove the adsorbed organic substrates and then used for the next run without any further treatment (Figure 1). Fresh substrates were added again to the reused catalyst system, which was stirred for another 1 h (Table 3). After the first recycling step full catalytic 50 activity is preserved and a slight loss in activity is observed for only after the 5th run. The average yield over 5 runs was 93% (Table 3, entries 1-5). Therefore, in that order several cycles of catalyst use and reuse are possible and the results are summarized in Table 3.



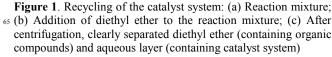
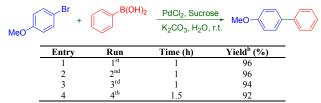


 Table 3. A summary of catalyst reuse for Suzuki–Miyaura cross-coupling

 70 reaction of 4-bromoanisole with phenylboronic acid^a



 $\label{eq:constraint} \begin{array}{|c|c|c|c|c|c|}\hline\hline 5 & 5^{th} & 1.5 & 88 \\ \hline a \ Reaction \ conditions: \ 4-bromoanisole \ (1 \ mmol), \ phenylboronic \ acid \ (1.2 \ mmol), \\ PdCl_2 \ (0.01 \ mmol), \ sucross \ (0.005 \ mmol), \ K_2CO_3 \ (1.2 \ mmol) \ in \ H_2O \ (3 \ mL) \ at \\ room \ temperature. \\ \hline b \ Isolated \ yield \ after \ chromatography. \end{array}$

⁵ In conclusion we report a highly environmentally friendly reaction protocol for aqueous Suzuki–Miyaura cross-coupling catalysis under air at room temperature, which is applicable to a broad range of substrates. The ability to use water as the reaction medium and sucrose as ligand greatly increases the green

- ¹⁰ credentials of the method. Correspondingly, recycling of the active catalytic species can be performed several times without significant loss in catalytic activity. We anticipate that this approach will offer an alternative synthetic strategy for the practical construction of biaryl/heterobiaryl compounds in near
- ¹⁵ future. Studies aimed at extending the scope of this catalyst system to other types of cross-coupling and related reactions are currently ongoing in our laboratory.

Acknowledgement

The authors acknowledge the Department of Science and ²⁰ Technology, New Delhi for financial assistance to the Department of Chemistry, Dibrugarh University, Dibrugarh, Assam, INDIA.

Notes and references

Department of Chemistry, Dibrugarh University, Dibrugarh-786004, 25 Assam, India. Tel: +91 9954314676; E-mail:bishwajitsaikia@gmail.com (B. Saikia).

- 1 (a) J. P. Corbet and G. Mignani, *Chem. Rev.*, 2006, **106**, 2651–2710; (b) S. R. Chemler, D. Trauner and S. J. Danishefsky, *Angew. Chem.*,
- (b) 5. R. Chennelt, D. Hadner and S. J. Danislesky, Angew. Chem., Int. Ed., 2001, 40, 4544–4568; (c) A. F. Littke and G. C. Fu, Angew. Chem., Int. Ed., 2002, 41, 4176–4211; (d) L. Botella and C. Najera, Angew. Chem., Int. Ed., 2002, 41, 179–181; (e) J. P. Stambuli, R. Kuwano and J. F. Hartwig, Angew. Chem., Int. Ed., 2002, 41, 4746– 4748; (f) O. Navarro, R. A. Kelly and S. P. Nolan, J. Am. Chem. Soc., 2003, 125, 16194–16195.
- (a) N. Miyaura and A. Suzuki, Chem. Rev., 1995, 95, 2457–2483; (b)
 N. Miyaura and A. Suzuki, Chem. Commun., 1979, 19, 866–867; (c)
 A. Suzuki, Angew. Chem. Int. Ed., 2011, 50, 6723–6737; (d) K. C.
 Nicolaou, P. G. Bulger and D. Sarlah, Angew. Chem. Int. Ed., 2001,
- 40, 4442–4489; (e) S. R. Chemler, D. Trauner and S. J. Danishefsky, *Angew. Chem., Int. Ed.*, 2001, 40, 4544–4568; (f) J. Magano and J. R. Dunetz, *Chem. Rev.*, 2011, 111, 2177–2250; (g) A. Molnár, *Chem. Rev.*, 2011, 111, 2251–2320; (h) L. Yin and J. Liebscher, *Chem. Rev.*, 2007, 107, 133–173.
- (a) M. Eissen, Chem. Educ. Res. Pract., 2012, 13, 103–111; (b) I. Eilks and F. Rauch, Chem. Educ. Res. Pract., 2012, 13, 57–58; (c) J. Liu, Science, 2010, 328, 50; (d) D. Rowe, Science, 2007, 317, 323–324.
- 4 (a) P. T. Anastas, J. C. Warner, In: *Green Chemistry: Theory and Practice*; Oxford University Press: Oxford, 1998; (b) M. O. Simon and C. J. Li, *Chem. Soc. Rev.*, 2012, **41**, 1415–1427; (c) P. T. Anastas and N. Eghbali, *Chem. Soc. Rev.*, 2010, **39**, 301–312; (d) M. Carril, R. SanMartin and E. Dominguez, *Chem. Soc. Rev.*, 2008, **37**, 639–647; (e) K. H. Shaughnessy, *Eur. J. Org. Chem.*, 2006, 1827–1835;
 55 (e) J. M. DeSimone, *Science*, 2002, 297, 799–803.
- (e) J. M. DeSimone, *Science*, 2002, 297, 799–803.
 W. J. W. Watson, *Green Chem.*, 2012, 14, 251–259.
- 6 (a) V. Polshettiwar, A. Decottignies, C. Len and A. Fihri, *ChemSusChem*, 2010, 3, 502–522; (b) M. Lamblin, L. Nassar-Hardy, J.-C. Hierso, E. Fouquet and F.-X. Felpin, *Adv. Synth. Catal.*, 2010,
- 60 352, 33–79; (c) C.-J. Li, Chem. Rev., 2005, 105, 3095–3166; (d) C.-J. Li, Acc. Chem. Res., 2002, 35, 533–538.

- 7 (a) A. Modak, J. Mondal, M. Sasidharan and A. Bhaumik, Green Chem., 2011, 13, 1317–1331; (b) C. I. Herrerías, X. Yao, Z. Li and C.-J. Li, Chem. Rev., 2007, 107, 2546–2562; (c) N. Jiang and A. J. Ragauskas, Tetrahedron Lett., 2006, 47, 197–200; (d) I. P. Beletskaya and A. V. Cheprakov, in Organic Synthesis in Water, ed. P. A. Grieco, Blackie Academic & Professional, London, 1998, ch. 5, p. 141; (e) I. P. Beletskaya and A. V. Cheprakov, in Handbook of Organopalladium Chemistry for Organic Synthesis, ed. E.-I. Negishi and A. de Meijere, Wiley, New York, 2002, vol. 2, ch. 10, p. 2957.
- (a) A. Decottignies, A. Fihri, G. Azemar, F. Djedaini-Pilard and C. Len, *Catal. Commun.*, 2013, **32**, 101–107; (b) V. Polshettiwar, C. Len and A. Fihri, *Coord. Chem. Rev.*, 2009, **253**, 2599–2626; (c) G. Hervé, G. Sartori, G. Enderlin, G. Mackenzie and C. Len, *RSC Adv.*, 2014, **4**, 18558–18594; (d) S. Gallagher-Duval, G. Hervé, G. Sartori, G. Enderlin, G. Len, *New J. Chem.*, 2013, **37**, 1989–1995; (e) G. Sartori, G. Enderlin, G. Hervé and C. Len, *Synthesis*, 2012, 767–772; (f) G. Sartori, G. Hervé, G. Enderlin and C. Len, *New J. Chem.*, 2013, **37**, 1989–1995; (e) 300–333; (g) P. R. Boruah, A. A. Ali, B. Saikia and D. Sarma, *Green Chem.*, 2015, **17**, 1442–1445; (h) B. Saikia, A. A. Ali, P. R. Boruah,
- D. Sarma and N. C. Barua, *New J. Chem.*, 2015, **39**, 2440–2443.
 (a) M. Mondal and U. Bora, *Green Chem.*, 2012, **14**, 1873–1876; (b)
 P. R. Boruah, M. J. Koiri, U. Bora and D. Sarma, *Tetrahedron Lett.*, 2014, **55**, 2423–2425.
- ⁸⁵ 10 (a) F. Li and T. S. A. Hor, *Adv. Synth. Catal.*, 2008, **350**, 2391–2400;
 (b) L. R. Moore, E. C. Western, R. Cracium, J. M. Spruell, D. A. Dixon, K. P. O'Halloran and K. H. Shaughnessy, *Organomettallics*, 2008, **27**, 576–593; (c) P. Capek, R. Pohl and M. Hocek, *Org. Biomol.Chem.*, 2006, **4**, 2278–2284; (d) B. Saikia, P. R. Boruah, A.
 ⁹⁰ A. Ali and D. Sarma, *Tetrahedron Lett.*, 2015, **56**, 633–635.
- (a) B. Li, C. Wang, G. Chen and Z. Zhang, *J. Environ. Sci.*, 2013, 25, 1083–1088;
 (b) S. L. Mao, Y. Sun, G. A. Yu, C. Zhao, Z. J. Han, J. Yuan, X. Zhu, Q. Yang and S. H. Liu, *Org. Biomol. Chem.*, 2012, 10, 9410–9417.
- ⁹⁵ 12 (a) B. H. Lipshutz, S. Ghorai, A. R. Abela, R. Moser, T. Nishikata, C. Duplais, A. Krasovskiy, R. D. Gaston and R. C. Gadwood, *J. Org. Chem.*, 2011, **76**, 4379–4391; (b) J. Zhi, D. Song, Z. Li, X. Lei and A. Hu, *Chem. Commun.*, 2011, **47**, 10707–10709; (c) B. H. Lipshutz, T. B. Petersen and A. R. Abela, *Org. Lett.*, 2008, **10**, 1333–1336.
- 13 (a) V. Polshettiwar and R. S. Varma, Acc. Chem. Res., 2008, 41, 629–639; (b) B. A. Roberts and C. R. Strauss, Acc. Chem. Res., 2005, 38, 653–661; (c) N. E. Leadbeater, Chem. Commun., 2005, 2881–2902; (d) C. O. Kappe, Angew. Chem. Int. Ed., 2004, 43, 6250–6284; (e) C. J. Li, Angew. Chem. Int. Ed., 2003, 42, 4856–4858.
- ¹⁰⁵ 14 (a) A. L. F. Souza, L. C. Silva, B. L. Oliveir and O. A. C. Antunes, *Tetrahedron Lett.*, 2008, **49**, 3895–3898; (b) V. Polackova, M. Hut'ka and S. Toma, *ultrason. Sonochem.*, 2005, **12**, 99–102.
- 15 (a) J. Bastos-Arrieta, A. Shafir, A. Alonso, M. Munoz, J. Macanas and D. N. Muraviev, *Catalysis Today*, 2012, **193**, 207–212; (b) S.
 Bhunia, R. Sen and S. Koner, *Inorg. Chim. Acta*, 2010, **363**, 3993–3999.
- 16 (a) B. Basu, K. Biswas, S. Kundu and S. Ghosh, *Green Chem.*, 2010,
 12, 1734–1738; (b) S. Shi and Y. Zhang, *Green Chem.*, 2008, 10,
 868–872; (c) T. Maegawa, Y. Kitamura, S. Sako, T. Udzu, A.
 ¹¹⁵ Sakurai, A. Tanaka, K. Endo, U. Bora, T. Kurita, A. Kozaki, Y.
 ¹¹⁵ Monguchi and H. Sajiki, *Chem. –Eur. J.*, 2007, 13, 5937–5947.
 - 17 (a) A. N. Marziale, D. Jantke, S. H. Faul, T. Reiner, E. Herdtweck and J. Eppinger, *Green Chem.*, 2011, 13, 169–177; (b) K. M. Dawood and M. M. El-Deftar, *ARKIVOC*, 2010, 319–330.
- 120 18 E. Avela, S. Aspelund, B. Holmbom and B. Melander in Sucrochemistry (ACS Symp. Ser. 41) (Ed.: J. L. Hickson), ACS, Washington, 1977, pp. 62–76.
 - 19 S. Herdin, G. Kettenbach and P. Kluefers, Z. Naturforsch., 2004, **59**, 134–139.
- 125 20 R. Ahlrichs, M. Ballauff, K. Eichkorn, O. Hanemann, G. Kettenbach and P. Klüfers, *Chem. –Eur. J.*, 1998, 4, 835–844.

Graphical Abstract:

'On-water' organic synthesis: A green, highly efficient, low cost and reusable catalyst system for biaryl synthesis under aerobic conditions at room temperature

Bishwajit Saikia*, Preeti Rekha Boruah, Abdul Aziz Ali and Diganta Sarma

The PdCl₂/Sucrose/K₂CO₃/H₂O system showed the superb catalytic activity towards the Suzuki reaction of a wide range of aryl/heteroaryl halides with diverse phenylboronic acids at room temperature under operational simplicity and shorter reaction time. The ability to use water and sucrose greatly increases the green credentials of the method.

