

This is an *Accepted Manuscript*, which has been through the Royal Society of Chemistry peer review process and has been accepted for publication.

Accepted Manuscripts are published online shortly after acceptance, before technical editing, formatting and proof reading. Using this free service, authors can make their results available to the community, in citable form, before we publish the edited article. This Accepted Manuscript will be replaced by the edited, formatted and paginated article as soon as this is available.

You can find more information about *Accepted Manuscripts* in the **Information for Authors**.

Please note that technical editing may introduce minor changes to the text and/or graphics, which may alter content. The journal's standard <u>Terms & Conditions</u> and the <u>Ethical guidelines</u> still apply. In no event shall the Royal Society of Chemistry be held responsible for any errors or omissions in this *Accepted Manuscript* or any consequences arising from the use of any information it contains.

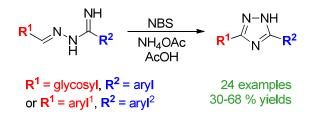


www.rsc.org/advances

Synthesis of 5-aryl-3-*C*-glycosyl- and unsymmetrical 3,5-diaryl-1,2,4-triazoles from alkylidene-amidrazones

Béla Szőcs, Éva Bokor, Katalin E. Szabó, Attila Kiss-Szikszai, Marietta Tóth, and László Somsák

A general synthetic method was elaborated for 3,5-disubstituted-1,2,4-triazoles with different groups in positions 3 and 5.



Synthesis of 5-Aryl-3-*C*-Glycosyl- and Unsymmetrical 3,5-Diaryl-1,2,4-Triazoles from Alkylidene-Amidrazones

Béla Szőcs, Éva Bokor, Katalin E. Szabó, Attila Kiss-Szikszai, Marietta Tóth,^{*} and László Somsák^{*}

Department of Organic Chemistry, University of Debrecen, POB 20, H-4010 Debrecen, Hungary

Abstract

Among 1,2,4-triazole derivatives with versatile biological activities 3-*C*-glucopyranosyl-5substituted-1,2,4-triazoles belong to the most efficient inhibitors of glycogen phosphorylase, and are thus potential antidiabetic agents. In seeking new synthetic methods for this class of compounds oxidative ring closures of N^{l} -alkylidene carboxamidrazones were studied. *O*-Peracylated N^{l} -(β -D-glycopyranosylmethylidene)-arenecarboxamidrazones were prepared from the corresponding glycosyl cyanides and amidrazones by Raney-Ni reduction in the presence of NaH₂PO₂. Bromination of the so obtained compounds by NBS gave hydrazonoyl bromide type derivatives which were ring closed to 3-*C*-glycosyl-5-aryl-1,2,4-triazoles in pyridine or by NH₄OAc in AcOH. Under the same conditions *O*-perbenzoylated N^{l} -arylidene-*C*-(β -D-glucopyranosyl)-formamidrazones gave the expected 1,2,4-triazoles as minor products only. N^{l} -Arylidene-arenecarboxamidrazones were also transformed into 3,5-diaryl-1,2,4triazoles with NBS/NH₄OAc in AcOH indicating high functional group tolerance and general applicability of the method.

^{*} Corresponding authors - Tel: +3652512900 ext 22471 (MT) or 22348 (LS), Fax: +3652512744, E-mail: toth.marietta@science.unideb.hu, somsak.laszlo@science.unideb.hu.

Keywords: Carbohydrates; Heterocycles; *C*-β-D-Glycopyranosyl derivatives; 1,2,4-Triazoles

RSC Advances Accepted Manuscript

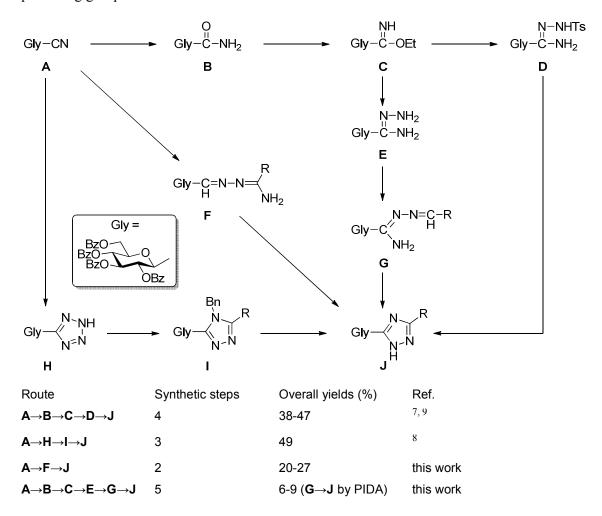
Introduction

In the past few decades 1,2,4-triazole derivatives received great attention due to their broad applicability as medicinal agents. Among others, 1,2,4-triazoles have shown enormous potential as antifungal, anticancer, antibacterial, antitubercular, antiviral, anti-inflammatory, analgesic, anticonvulsant, antiparasitic, antidiabetic, antiobesitic, antihistaminic, anti-neuropathic, and antihypertensive medications in clinical use.¹⁻³ Notably, topiroxostat, a drug approved in 2013 for the treatment of hyperuricemia and gout, has a 3,5-dipyridyl-1,2,4-triazole scaffold.⁴

The importance of this heterocyclic moiety resulted in the development of many practical synthetic routes to 1,2,4-triazole derivatives. The majority of the methods relies on the intramolecular cyclization of acylamidrazone intermediates obtained from the reaction of amides, thioamides, imidates, nitriles, and acid chlorides with acylhydrazines or amidrazones.^{3, 5, 6} Another versatile method for the syntheses of 1,2,4-triazoles is the 1,3-dipolar cycloaddition of cyanides with nitrilimines generated *in situ* from hydrazonoyl chlorides or substituted tetrazoles.^{3, 5}

We have recently shown that *C*-glucopyranosyl 1,2,4-triazoles represent one of the most efficient type of glucose analogue inhibitors of glycogen phosphorylase (e. g. compound **J** in Scheme 1 with Gly = β -D-glucopyranosyl and R = 2-naphthyl has an inhibitor constant K_i of 0.41 μ M against rabbit muscle glycogen phosphorylase b) and thus have potential in developing new pharmacological treatments of diseases wherein the regulation of glycogen metabolism plays significant roles, e. g. in type 2 diabetes, cerebral and cardiac ischemias, and tumor growth.^{7, 8}

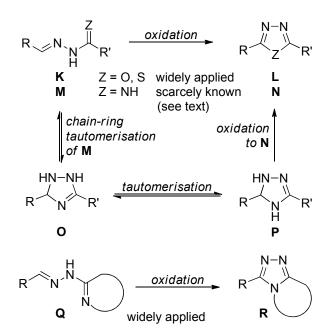
The synthesis of compounds **J** by applying *C*-glycosyl acylamidrazone intermediates was not straightforward due to unexpected bifurcation of these reactions leading to either 1,3,4-oxadiazoles or the desired 1,2,4-triazoles.⁹ The first efficient preparation of *O*-perbenzoylated 3- β -D-glucopyranosyl-5-substituted-1,2,4-triazoles **J** (Scheme 1) was effected by the acylation of tosylamidrazones **D** obtained from the readily available glucopyranosyl cyanide **A** via intermediates **B** and **C** in altogether 4 synthetic steps.^{7,9} A shorter, 3 steps route to **J** was elaborated by the *N*-imidoylation of tetrazole **H** and subsequent ring closure of the intermediary *C*-glycosyl-*N*-imidoyl nitrilimine followed by removal of the *N*-benzyl protecting group of **I**.⁸



Scheme 1. Synthetic routes towards 3-glycosyl-5-substituted-1,2,4-triazoles.

Given the importance of this compound class we envisaged that an even shorter sequence could lead from **A** to **J** via the oxidative ring closure of *N*-glycosylmethylidene-amidrazones **F**. The preparation of **F** was foreseen through the adaptation of our method to get various *C*glycosyl-imine derivatives by Raney Ni reduction of **A** in the presence of e. g. hydrazine derivatives.¹⁰⁻¹²

Construction of five membered aromatic heterocycles with three heteroatoms in the 1,2,4-(or 1,3,4-)positions is frequently based on oxidative ring closing reactions of *N*-acyl-hydrazones and analogous compounds (Scheme 2): thus, *N*-acyl- and *N*-thioacyl-hydrazones **K** give the corresponding 1,3,4-oxa- and -thiadiazoles **L**, respectively. The analogous formation of 1,2,4-triazoles is also known, however, this method is almost exclusively used for the synthesis of various condensed 1,2,4-triazolo-heterocycles **R** from cyclic amidrazones $Q^{13, 14}$ (some literature examples using various oxidants: Br₂,¹⁵ Pb(OAc)₄,^{16, 17} NBS,¹⁸ air (O₂),¹⁹ and hypervalent iodine reagents²⁰⁻²³). Formation of 3,4,5-trisubstituted-1,2,4-triazoles from aldehyde tosylhydrazones and Schiff-bases under oxidative conditions (PhIO and NBS) was also reported.²⁴



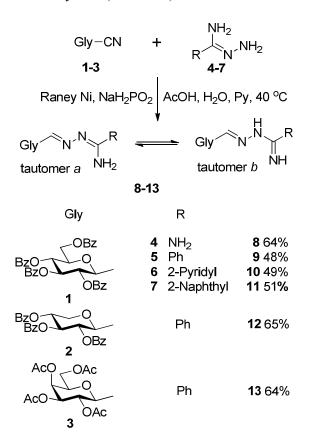
Scheme 2. Oxidative ring closures of *N*-acyl-hydrazone type compounds

Very few examples are known for the oxidative closure of alkylidene amidrazones **M** to give the corresponding 1,2,4-triazoles **N**: to the best of our knowledge oxidations by $HgO^{25,26}$ or Ag_2O^{25} to give 3,4,5-trisubstituted-1,2,4-triazoles as well as dehydrogenations at elevated temperature by $Pd(C)^{27,28}$ to 3,5-disubstituted-1,2,4-triazoles were reported only. In some cases the formation of triazoline **O** (actually a ring tautomer of **M**) from amidrazones and carbonyl compounds was postulated²⁹ whose oxidation (also from other tautomers, e. g. **P**) gave the triazole **N**.³⁰

Based on these preliminaries we have undertaken the synthesis of *N*-glycosylmethylideneamidrazones \mathbf{F} and studying their oxidative reactions. Although it represents a longer route towards 1,2,4-triazoles \mathbf{J} , preparation of some *N*-arylidene-*C*-glycosyl-amidrazones \mathbf{G} and their oxidation has also been carried out to reveal any possible effect of the different substitution pattern of the amidrazone moiety. In addition, the extension of these studies to aromatic derivatives to investigate a broader functional group tolerance is also reported.

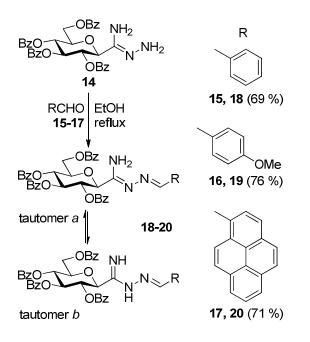
Results and Discussion

Syntheses of sugar derived alkylidene amidrazones were accomplished by adapting literature protocols. Thus, glycosyl cyanides 1, ³¹ 2, ³² or $-3^{33, 34}$ were reacted with aminoguanidine (4) and aromatic carboxamidrazones 5-7 (preparation described in our earlier paper⁹) under reductive conditions¹⁰⁻¹² to give the corresponding glycosylmethylidene amidrazones 8-13 in medium yields (Scheme 3).



Scheme 3. Synthesis of N^{l} -glycosylmethylidene-amidrazones

O-Perbenzoylated *N*-arylidene-*C*-glucopyranosyl formamidrazones **18-20** were obtained in reactions of amidrazone 14^9 and the corresponding aldehydes **15-17** (Scheme 4).



Scheme 4. Synthesis of N^{l} -arylidene-*C*-glycosyl formamidrazones

Alkylidene amidrazones 8-13 and 18-20 exist in the 'open' tautomeric forms (cf. Scheme 2) as depicted in Schemes 3 and 4, respectively, that is indicated by two C=N resonances³⁵ in their ¹³C NMR spectra in the range of 150-160 ppm. No special efforts were made to determine the tautomeric equilibria with regard to the position of the NH protons, however, this seems different in these compounds based on the chemical shift of exchangable proton signals (see Supporting information). Therefore, both tautomers *a* and *b* may be present and are shown in the respective Schemes.

Oxidation of the above amidrazones was tried under a variety of conditions (e. g. $Pb(OAc)_4$ in CH_3CN , $K_3[Fe(CN)_6]$ in EtOH or CH_3CN , MnO_2 in CH_2Cl_2 , $KMnO_4$ in CH_3COOH at r. t. to reflux temperatures for **9**, HgO in *m*-xylene, DDQ in THF at r. t. to reflux temperatures for **18**), however, these reactions gave complex product mixtures not worth for tracking down their components. On the other hand, reactions with PIDA or NBS gave cleaner

transformations whose product mixtures could be either separated by column chromatography or analysed by LC-MS methods.

Reactions of alkylidene amidrazones (Table 1, compound type IV) with PIDA resulted in product mixtures each of which contained the expected 1,2,4-triazoles of type V either detected (entries 1-4) or isolated (entries 2, 3) albeit in very low yields. In addition to triazoles V other compounds, such as nitriles VI, acetates VII, and alkylated triazoles VIII were also identified in the mixtures wherein VI and VII proved to be the main products which could be isolated in good yields in most cases (entries 2-4).

				ved to be the m	ain products v	which could t	be
	isolated in g	good yields in most	cases (entries 2-4).				
Table	1. Reactions of	of sugar derived N^{l} -	alkylidene-amidraz	cones with PIDA	A ^a		Ŗ ¹
	NH		N-NH			Ņ	CH₂ ↓-Ņ
F	^{R1} N _N R	2 PhI(OAc) ₂ CH ₂ Cl ₂ , r. t.	\rightarrow R ¹ /N	R^2 + R^2 -CN		Ac + $R^{1/2}$	N R^2
	IV	<i>L L</i> ,	V		VII	1-4-10	
Entry	Starting	R^1	R^2	V	etected ^b or isc VI	VII	VIII
Entry	U	K	K	v	V I	V 11	V 111
	compound						
	compound (type IV)						
1.		BzO BzO OBz	Ph	+ ^b	not detected ^d	+ ^b	+ ^b
	(type IV) 9		Ph	+p +p		+ ^b	+ ^b
1.	(type IV)	BZO BZO OBZ	OBz		detected ^d		
	(type IV) 9	BZO BZO OBZ			detected ^d	not detected ^d not	+ ^b not
2.	(type IV) 9 18	BzO BzO OBz	BZO BZO OBZ	+ ^b 21 ^c (16)	$\frac{detected^{d}}{+^{b}}$ $1^{c} (67)$	not detected ^d not isolated	+ ^b not isolated
2.	(type IV) 9	BZO BZO OBZ	BZO BZO OBZ	+ ^b 21 ^c (16) + ^b	detected ^d + ^b 1 ^c (67) + ^b	not detected ^d not isolated + ^b	+ ^b not isolated + ^b
<u>.</u>	(type IV) 9 18	BzO BzO OBz	BZO BZO OBZ BZO BZO OBZ	+ ^b 21 ^c (16)	$\frac{detected^{d}}{+^{b}}$ $1^{c} (67)$	not detected ^d not isolated + ^b not	+ ^b not isolated + ^b not
2.	(type IV) 9 18 19	BzO BzO OBz Ph 4-MeO-Ph	BZO BZO OBZ BZO BZO OBZ OBZ	$\frac{+^{b}}{21^{c} (16)}$	$ detected^{d} + {}^{b} \\ 1^{c} (67) \\ + {}^{b} \\ 1^{c} (75) $	not detected ^d not isolated + ^b not isolated	+ ^b not isolated + ^b not isolated
2.	(type IV) 9 18	BzO BzO OBz	BZO BZO OBZ BZO BZO OBZ	+ ^b 21 ^c (16) + ^b	detected ^d + ^b 1 ^c (67) + ^b	not detected ^d not isolated + ^b not	+ ^b not isolated + ^b not

Table 1. Reactions of sugar derived N^{l} -alkylidene-amidrazones with PIDA^a

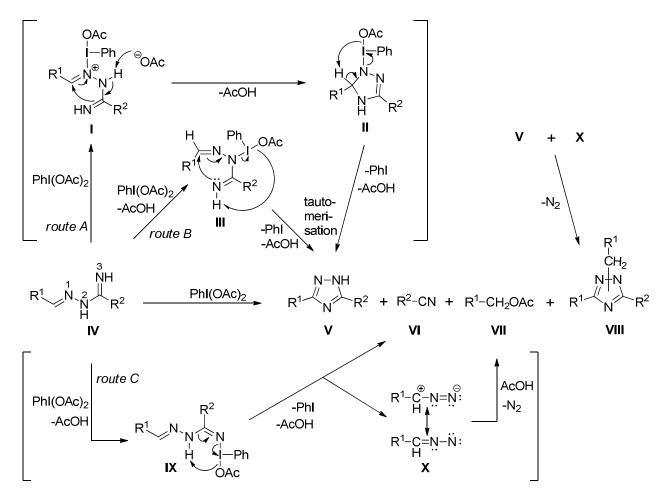
^aRoman numbers denote compound types and are identical with those in mechanistic Scheme 6.

^bDetected by LCMS (for details see Supporting information).

^cIsolated yield (%) after column chromatography.

^dThe compound can be present in the mixture, but was not detected due to its low molecular weight.

Based on the analysis of the product mixtures and the generally accepted reactivity pattern of diacyloxy-iodobenzene reagents¹³ a mechanistic proposal has been set up to explain the outcome of these reactions (Scheme 6). For the sake of simplicity only tautomers b are shown for alkylidene amidrazones IV. Thus, nucleophilic attack by the N¹ nitrogen of IV onto PIDA (*route A*) may give ion pair I which by loss of AcOH and intramolecular addition of N^3 to the carbeniumion next to R¹ results in **II**. Reductive elimination of PhI and concomitant deprotonation of II end in the formation of 3,5-disubstituted-1,2,4-triazoles V. Attack of PIDA by N^2 of amidrazone IV (*route B*) may give intermediate III which, upon loss of PhI and AcOH and subsequent tautomerisation, results in V. PIDA may also be attacked by the N³ nitrogen of IV (route C) to give IX from which the reductive elimination-deprotonation sequence results in a fragmention to nitrile VI and diazo compound X. The latter may alkylate the AcOH present in the mixture to give acetate VII. Alkylation of any tautomer of the triazole V by X may lead to isomeric N-alkyl triazoles VIII. Route C may be less probable if the R^2 -C-N³ moiety of amidrazone IV is part of a ring, therefore, high yielding formation of triazole V can be observed in such cases as reported many times in the literature to give fusedtriazole derivatives (cf. introduction).



Scheme 6. Proposed mechanism for the reaction of N^{l} -alkylidene-amidrazones with PIDA

Next, oxidations by NBS were tried with N^{l} -glycosylmethylidene-amidrazones **8-13** (Table 2). Each amidrazone gave the corresponding bromo derivative **24-29** with NBS in CH₂Cl₂ at r. t. in good yield in most cases. These bromides proved surprisingly stable and could be purified by column chromatography. The position of the bromine was identified on the basis of changes in the ¹H NMR spectra: while for the starting compounds **8-11** a double doublet was to be observed in the range of 4.48-4.66 ppm for H-1, this proton showed a doublet around 4.76-4.78 ppm for **24-27**. The H-1 signals appeared at 4.22 (dd) and 4.36 (d) for **13** and **29**, respectively. The resonances for H-1 in the brominated derivatives **24-29** characteristically shifted downfield by 0.1-0.3 ppm in comparison to those in the parent

compounds 8-13. In the ¹³C spectra the bromination caused a downfield shift of a sugar carbon to \sim 82 ppm. On the other hand, the resonance of the glycosylmethylidene carbon (CH=N around 151 ppm in 9-13) shifted upfield by \sim 20 ppm in the brominated compounds (CBr=N around 130-132 ppm in 25-29) due to the heavy atom effect.³⁶

Table 2. Transformation of N^{l} -glycosylmethylidene-amidrazones to *C*-glycosyl-1,2,4-triazoles by bromination and subsequent ring closure

	Gly N N R - 8-13	NBS $CH_2Cl_2, r. t.$ Gly	Br N N R - 24-29	<i>A</i> : NH ₄ OAc, AcOH, 110°C or → Gly <i>B</i> : dry Py, 110°C	N−NH ✓ N R 21, 30-33
				Isolated yield (%	b)
			Bromination	Triazol	e formation
Starting compound	Gly	R		Conditions A	Conditions B
8	BZO OBZ	NH ₂	24 (30)	complex reaction mixture	complex reaction mixture
9	OBz	Ph	25 (74)	21 (56)	21 (58)
10		2-Pyridyl	26 (64)	30 (32)	30 (53)
11		2-Naphthyl	27 (70)	31 (55)	-
12	BzO BzO OBz	Ph	28 (not isolated)	32 (32)*	-
13	AcO OAc AcO OAc	Ph	29 (66)	33 (64)	-

*obtained from crude **28**, yield for the two steps

Ring closure of the bromides was attempted in two ways: by heating in AcOH in the presence of NH₄OAc (conditions A in Table 2) or by boiling in dry pyridine (conditions B). Transformation of 24 resulted in complex reaction mixtures under both conditions. With other bromides 25-29 formation of 1,2,4-triazoles 21, 30-33, respectively, could be effected in acceptable to good yields whereby none of the applied methods proved superior to the other one.

Under similar conditions the reaction of N^{l} -benzylidene-*C*-glucopyranosyl amidrazone **18** with NBS gave a complex mixture from which no discrete products could be isolated by column chromatography. An LC-MS analysis of this reaction mixture and that of **9** is presented in Table 3 showing that the same types of compounds were formed in both reactions. Thus, the presence of the primary hydrazonoyl bromide type products **XIII** could be justified (see Supporting information), and also the expected triazoles **V** were to be observed. Besides these derivatives additional products of type **XI** derived from two molecules of **IV** as well as nitriles **VI** could also be detected (see mechanistic discussion below). The formation of triazoles **V** under the bromination conditions prompted experiments to increase the ratio of this product in these circumstances. Therefore, reactions of **9** and **19** with NBS were carried out in the presence or absence of NH₄OAc in CH₂Cl₂, AcOH, or 1,4-dioxane at r. t. or with boiling. However, the isolated yield of the corresponding triazoles **21** and **22**, respectively, did not exceed 25-35 %, therefore, the two steps procedure remained more advantageous.

	R ¹ _N_N_R^2 <u>NBS</u>			$R^{1} \xrightarrow{N-NH}{N} R^{2}$	+ R ² -C	N +	$R^{1} \xrightarrow{N-N} R^{2} +$		$R^{1}_{H} N_{N}_{H} R^{2}_{H}$	
	n	v		v	VI		xı	「】 R ¹	XIII	
						D	etected ^b	or isolated ^c	compounds	
Entry	Starting compound (type IV)	R ¹		R ²	V		VI	XI	XIII	
1.	9	BzO BzO-		Ph	+	b	not detecte		+ ^{b,e}	
			ÒBz				not iso	olated	25 (74) ^c	
2.	18	Ph		Bzo Bzo	Bz + O OBz	b	+ ^b	+ ^b	+ ^{b,e}	

Table 3. LC-MS analysis of reaction mixtures of sugar derived N^{l} -alkylidene-amidrazones with NBS^a

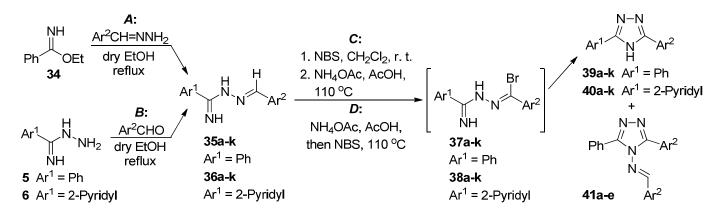
^aRoman numbers denote compound types and are identical with those in mechanistic Scheme 8.

^bDetected by LCMS (for details see Supporting information).

^cIsolated yield (%) after column chromatography.

^dThe compound can be present in the mixture, but was not detected due to its low molecular weight. ^eDetectable form: $Br \rightarrow OH$

> In order to study the broader applicability and functional group tolerance of the above NBSmediated ring closing reactions, they were extended to several aromatic derivatives. To start these studies, a variety of N^l -arylidene-arenecarboxamidrazones **35** were synthesized by the reaction of ethyl benzimidate (**34**) with aldehyde-hydrazones in dry EtOH at reflux temperature (conditions *A* in Scheme 7) in moderate to good yields (Table 4). Better yields were achieved when alkylidene-amidrazones **35** and **36** were obtained in a condensation reaction of benzamidrazone (**5**) or pyridine-2-carboxamidrazone (**6**), respectively, with aromatic aldehydes in dry EtOH at reflux temperature (conditions *B* in Scheme 7, Table 4).

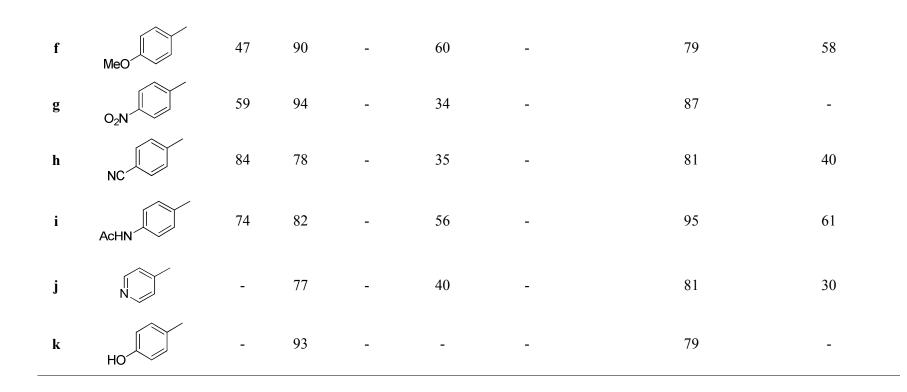


Scheme 7. Syntheses of N^{l} -arylidene-arenecarboxamidrazones and their transformation into 3,5-diaryl-1,2,4-triazoles.

In the reactions of **35** and **36** with NBS no attempts were made to isolate the putative intermediate carbohydrazonoyl bromides **37** and **38** which, as crude products, were transformed to the desired triazoles **39** and **40**, respectively (conditions *C* in Scheme 7). In these reactions 5-aryl-4-arylidenamino-3-phenyl-1,2,4-triazoles³⁷ **41** were also isolated (**41a,d**) or detected (**41b,c,e**) as by-products. By changing the order of addition of the reagents (conditions *D* in Scheme 7) formation of triazoles **41** could be avoided, and the desired products **39a-j** were obtained in better yields (Table 4). The pyridine derivatives **40** were prepared only in this way. Amidrazones **35k** and **36k** with a free OH group resulted in complex reaction mixtures in both conditions *C* and *D*, while **36e** containing a methylsulfanyl group (MeS) was converted to the corresponding sulfoxide **40e**.

		Ar ¹									
					N						
		Amid	razone	Triazole		Triazole	Amidrazone	Triazole			
		35		39		41	36	40			
	Ar ²					Conditions in Schem	eme 7				
	7 11	A	В	С	D	С	В	D			
a	F	86	93	22	68	14	75	59			
	CI	-	81	34	64	not isolated	61	45			
	Br	39	85	22	60	not isolated	85	40			
	Me	-	82	17	50	38	74	58			
<u>!</u>	MeS	-	80	30	61	not isolated	82	o _s			

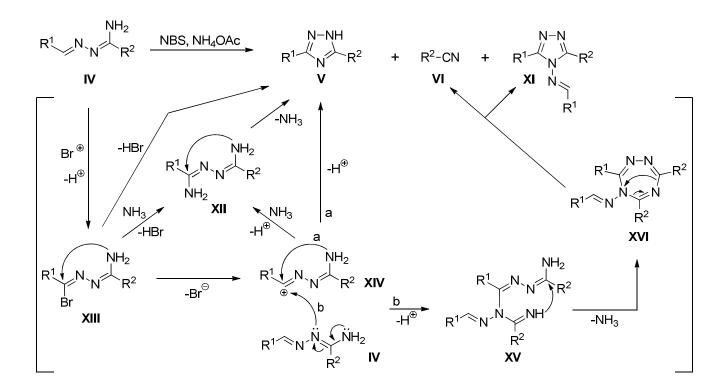
Table 4. Syntheses (yield, %) of N^{l} -arylidene-arenecarboxamidrazones (**35**, **36**) and 3,5-diaryl-1,2,4-triazoles (**39-41**)



Page 19 of 28

RSC Advances

To understand the formation of the isolated and observed products in the NBS-mediated reactions a mechanistic rationale is proposed in Scheme 8. N^{l} -Alkylidene amidrazones IV are brominated to give the hydrazonovl bromide type compounds **XIII** from which the $R^1 = Glv$ derivatives (24-29) proved sufficiently stable and could also be isolated. Intramolecular ring closure of XIII may directly give triazoles V and this may be facilitated by the removal of HBr in the presence of a basic solvent (cf. reactions in pyridine) or an added base (reactions in the presence of NH₄OAc). In reactions with NH₄OAc the ammonium salt may act as a source of NH₃ and this may lead to the formation of **XII** (N^{l} -carboximido-amidrazones) which can ring close to triazoles V that was demonstrated with isolated compounds XII earlier.⁹ Hydrazonovl bromides XIII may be prone to loss of bromide ion to form carbocation XIV as it was made likely in kinetic studies of several hydrazonoyl halides.³⁸⁻⁴⁰ Cation **XIV** may form the triazole V directly or via XII depending on the reaction conditions. The presence of this cation in the reaction mixtures may also account for the formation of the observed/isolated by-products. 4-Alkylideneamino-3,5-disubstituted-1,2,4-triazoles XI are analogues of known symmetric 4-arylideneamino-3,5-diaryl-1,2,4-triazoles obtained by chlorination of Nalkylidene hydrazides.³⁷ Formation of **XI** can be envisaged by an attack of unreacted alkylidene-amidrazone IV on cation XIV to give intermediate XV which upon ring closure accompanied by loss of NH_3 may yield tetrazepine XVI. Subsequent extrusion of nitrile VI with concomitant formation of the 1,2,4-triazole ring give compounds XI which were isolated in the aromatic series (41a,d) and identified by mass spectrometry in the reactions of the sugar derived amidrazones 9 and 18.



Scheme 8. Mechanistic proposal for the reaction of N^{l} -alkylidene-amidrazones with NBS.

Conclusion

Oxidative ring closing conditions were studied for the preparation of unsymmetrical 3,5disubstituted-1,2,4-triazoles from acyclic N^{l} -alkylidene-carboxamidrazones. Although among others also PIDA proved unsuitable for this transformation, based on detailed analyses of the reaction mixtures, a mechanistic proposal was set up to rationalize the success of this reagent in obtaining fused 1,2,4-triazoles. NBS and *O*-peracylated N^{l} -(glycopyranosylmethylidene)arenecarboxamidrazones gave stable and isolable hydrazonoyl bromide type compounds which were ring closed to the corresponding *C*-glycosyl-1,2,4-triazoles under basic conditions. Extension of the method to aromatic substrates revealed that NBS in AcOH in the presence of NH₄OAc was a generally applicable reagent combination to get the target

compounds. A mechanistic rationale was proposed to account for the formation of byproducts in these transformations. With this study we have demonstrated that N^{l} -alkylideneamidrazones can be transformed into 3,5-disubstituted-1,2,4-triazoles with different groups attached to the carbon atoms of the heterocycle. The method constitutes the shortest synthetic route to 3-(β -D-glycopyranosyl)-5-substituted-1,2,4-triazoles, among which the glucose derivatives belong to the most efficient inhibitors of glycogen phosphorylase, and are thereby potential antidiabetic agents.

RSC Advances Accepted Manuscript

Experimental

General methods

Melting points were measured in open capillary tubes or on a Kofler hot-stage and are uncorrected. Optical rotations were determined with a Perkin–Elmer 241 polarimeter at room temperature. NMR spectra were recorded with Bruker 360 (360/90 MHz for ¹H/¹³C) or Bruker 400 (400/100 MHz for ¹H/¹³C) spectrometers. Chemical shifts are referenced to TMS as the internal reference (¹H), or to the residual solvent signals (¹³C). Microanalyses were performed on an Elementar vario Micro cube. LC-MS was performed on a Hypersil Gold (50 × 2.1mm, 1.9 µm, with precolumn filter, Thermo Electron Corp., San Jose, CA, USA) column, using an Accela HPLC system (Thermo Electron Corp., San Jose, CA, USA) coupled with a Thermo LTQ XL mass spectrometer (Thermo Electron Corp., San Jose, CA, USA) operated in a full scan positive ion ESI mode or with a Bruker micrOTOF-Q instrument. TLC was performed on DC-Alurolle Kieselgel 60 F₂₅₄ (Merck). TLC plates were visualized under UV light, and by gentle heating. For column chromatography Kieselgel 60 (Merck, particle size (0.063-0.200mm) was applied. Organic solutions were dried over anhydrous MgSO₄, and concentrated under diminished pressure at 40-50 °C (water bath).

General procedure I for the synthesis of *O*-peracylated *N*-[*C*-(β -D-glycopyranosyl)methylideneamino]guanidine (8) and *N*¹-[*C*-(β -D-glycopyranosyl)methylidene]arenecarboxamidrazones (9-13)

Aminoguanidine × H₂CO₃ (**4**, 0.50 mmol) or an arenecarboxamidrazone (**5-7**, 0.50 mmol) was dissolved in a mixture of pyridine (1.5 mL) and H₂O (0.9 mL), and stirred for 20 min at rt. Then AcOH (0.9 mL), Raney-Ni (0.38 g, from an aqueous suspension, Merck), NaH₂PO₂ (0.20 g, 2.27 mmol), and the corresponding *O*-peracylated β-D-glycopyranosyl cyanide (**1-3**,

21

0.25 mmol) were added to the mixture. The reaction mixture was vigorously stirred and heated at 40 °C. When the reaction was complete (TLC, EtOAc/hexane = 1:2) the insoluble materials were filtered off with suction, and washed with CH_2Cl_2 (10 mL). The organic layer of the filtrate was separated, washed with H_2O (2 x 6 mL), dried (MgSO₄), and evaporated *in vacuo*, traces of pyridine were removed by repeated co-evaporations with toluene. The residue was purified by column chromatography.

General procedure II for the synthesis of N^{I} -arylidene-*C*-(2,3,4,6-tetra-*O*-benzoyl- β -Dglucopyranosyl)formamidrazones (18-20)

C-(2,3,4,6-Tetra-O-benzoyl- β -D-glucopyranosyl)formamidrazone⁹ (**14**, 1.0 g, 1.57 mmol) and the corresponding aromatic aldehyde (**15-17**, 1.1 equiv.) was heated in dry EtOH (20 mL) at reflux temperature, and the reaction was monitored by TLC (EtOAc/hexane = 1:1). After total consumption of the starting formamidrazone the product was separated either by filtration or by column chromatography.

General procedure III for the transformation of N^{I} -arylidene-*C*-(2,3,4,6-tetra-*O*-benzoyl- β -D-glucopyranosyl)formamidrazones (18-20) by PIDA

To a solution of the corresponding arylidene amidrazone (**18-20**, 0.10 g) in dry CH₂Cl₂ (3 mL) PIDA (2 equiv.) was added and the reaction mixture was stirred at rt. After disappearance of the starting material monitored by TLC (EtOAc/hexane = 1:1) the mixture was diluted with CH₂Cl₂ (15 mL), extracted with water (10 mL), satd aq NaHCO₃ solution (10 mL), and then with water (10 mL). The organic phase was dried over MgSO₄, filtered the solvent was evaporated under reduced pressure. The resulting products were separated by column chromatography.

General procedure IV for the synthesis of *O*-peracylated *N*-arenecarboximidoyl-*C*-(β-Dglycopyranosyl)carbohydrazonoyl bromides (24-29)

An alkylidene amidrazone (**8-13**, 0.28 mmol) was dissolved in CH_2Cl_2 (4 mL), then *N*-bromosuccinimide (0.05 g, 0.28 mmol) was added. The mixture was stirred at rt. When the reaction was complete (TLC, EtOAc/hexane = 1:2) the solvent was evaporated, and the residue was purified by column chromatography.

General procedure V for the synthesis of O-peracylated 3-substituted-5-(β-D-

glycopyranosyl)-1,2,4-triazoles (21, 30-33)

A carbohydrazonoyl bromide (**24-29**, 0.14 mmol) was dissolved in glacial AcOH (3 mL), then NH₄OAc (0.012 g, 0.15 mmol) was added. The mixture was stirred and heated at 110 °C. When the reaction was complete (TLC, EtOAc/toluene = 2:7) the mixture was diluted with H₂O (6 mL), and washed with CH₂Cl₂ (3 x 7 mL). The organic layer was separated and washed with cold, saturated NaHCO₃ solution (8 mL), and H₂O (8 mL), dried (MgSO₄), and evaporated under reduced pressure. The residue was purified by column chromatography.

General procedure VI for the synthesis of O-peracylated 3-substituted-5-(β-D-

glycopyranosyl)-1,2,4-triazoles (21, 30)

A carbohydrazonoyl bromide (**24-26**, 0.10 mmol) was dissolved in anhydrous pyridine (6 mL). The mixture was stirred and heated at 110 °C. The reaction was monitored by TLC (EtOAc/toluene = 1:3). When the reaction was complete the solvent was evaporated under reduced pressure. The residue was purified by column chromatography.

General procedure VII for the synthesis of N^{1} -arylidene-benzamidrazones (35)

Ethylbenzimidate (**34**, 1.01 mmol) was dissolved in dry EtOH (10mL), and the corresponding aryl hydrazone (1.01 mmol) was added. The reaction mixture was stirred and heated at reflux temperature overnight. The reaction was monitored by TLC (EtOAc/hexane = 1:3). When the reaction was complete the solvent was evaporated under reduced pressure, and the residue was crystallized from ethanol-hexane mixture.

General procedure VIII for the synthesis of N¹-arylidene-arenecarboxamidrazones (35, 36)

An arenecarboxamidrazone (5^9 or 6^{41} , 1.1 mmol) was dissolved in dry EtOH (8 mL), and the corresponding aromatic aldehyde (1.21 mmol) was added. The reaction mixture was stirred and heated at reflux temperature. The reaction was monitored by TLC (EtOAc/hexane = 1:2). When the reaction was complete the solvent was evaporated under reduced pressure, and the residue was crystallized from ethanol-hexane mixture.

General procedure IX for the synthesis of unsymmetrical 3,5-disubstituted-1,2,4triazoles (39, 40)

An arylidene amidazone (**35** or **36**, 0.331 mmol) was dissolved in CH_2Cl_2 (10 mL), and NBS (0.059 g, 0.331 mmol) was added. The reaction mixture was stirred at room temperature. When the reaction was complete (TLC, EtOAc/hexane = 1:3) the solvent was evaporated under reduced pressure. The crude product was dissolved in glacial acetic acid (8 mL), then ammonium acetate (0.028 g, 0.364 mmol) was added. The reaction mixture was stirred and heated at 110 °C overnight. When the reaction was complete (TLC, EtOAc/toluene = 1:3) the mixture was diluted with H₂O (30 mL), and washed with EtOAc (4 x 15 mL). The organic layer was separated, and washed with water (15 mL), dried (MgSO₄), and evaporated under

reduced pressure. The residue was purified by column chromatography (EtOAc/hexane = 1:2).

General procedure X for the synthesis of unsymmetrical 3,5-disubstituted-1,2,4-triazoles (39, 40)

An arylidene amidazone (**35** or **36**, 0.83 mmol) and ammonium acetate (0.13 g, 0.1.66 mmol) was dissolved in glacial AcOH (16 mL), then NBS (0.148 g, 0.83 mmol) was added. The mixture was stirred and heated at 110 °C overnight. When the reaction was complete (TLC, EtOAc/toluene = 1:3) the mixture was diluted with H₂O (30 mL), and washed with EtOAc (4 x 15 mL). The organic layer was separated, and washed with water (15 mL), dried (MgSO₄), and evaporated under reduced pressure. The residue was purified by column chromatography (EtOAc/hexane = 1:2).

Acknowledgement

This work was supported by the Hungarian Scientific Research Fund (OTKA 77712 and PD105808), the BAROSS REG_EA_09-1-2009-0028 (LCMS_TAN) project as well as by TÁMOP-4.2.4.A/ 2-11/1-2012-0001 'National Excellence Program' to MT supported by the European Union and the State of Hungary, co-financed by the European Social Fund.

References

- 1. R. Kharb, P. C. Sharma and M. S. Yar, J. Enzyme Inhib. Med. Chem., 2011, 26, 1-21.
- 2. C. H. Zhou and Y. Wang, Curr. Med. Chem., 2012, 19, 239-280.
- 3. S. Maddila, R. Pagadala and S. B. Jonnalagadda, Lett. Org. Chem., 2013, 10, 693-714.
- H. X. Ding, C. A. Leverett, R. E. Kyne Jr, K. K. C. Liu, S. J. Fink, A. C. Flick and C. J. O'Donnell, Bioorg. Med. Chem., 2015, 23, 1895-1922.
- J. B. Polya, in *Comprehensive Heterocyclic Chemistry*, ed. K. T. Potts, Pergamon, Exeter, 1984, vol. 5, pp. 733-790.
- A. Moulin, M. Bibian, A.-L. Blayo, S. El Habnouni, J. Martinez and J.-A. Fehrentz, *Chem. Rev.*, 2010, 110, 1809-1827.
- 7. É. Bokor, T. Docsa, P. Gergely and L. Somsák, ACS Med. Chem. Lett., 2013, 4, 612-615.
- S. Kun, É. Bokor, G. Varga, B. Szőcs, A. Páhi, K. Czifrák, M. Tóth, L. Juhász, T. Docsa, P. Gergely and L. Somsák, *Eur. J. Med. Chem.*, 2014, 76, 567-579.
- É. Bokor, A. Fekete, G. Varga, B. Szőcs, K. Czifrák, I. Komáromi and L. Somsák, *Tetrahedron*, 2013, 69, 10391-10404.
- 10. M. Tóth and L. Somsák, *Tetrahedron Lett.*, 2001, 42, 2723-2725.
- 11. M. Tóth and L. Somsák, *Carbohydr. Res.*, 2003, **338**, 1319-1325.
- M. Tóth, L. Somsák and D. Goyard, in *Carbohydrate Chemistry: Proven Synthetic Methods*, ed. P. Kováč, CRC Press, Boca Raton, 2012, vol. 1, pp. 355-365.
- 13. G. F. Koser, Adv. Heterocycl. Chem., 2004, 86, 225-292.
- 14. V. V. Zhdankin and P. J. Stang, Chem. Rev., 2008, 108, 5299-5358.
- 15. M. S. Gibson, *Tetrahedron*, 1963, **19**, 1587-1589.
- 16. A. Pollak and M. Tišler, *Tetrahedron*, 1966, **22**, 2073-2079.
- A. V. Zavodskaya, V. V. Bakharev, V. E. Parfenov, A. A. Gidaspov, P. A. Slepukhin, M. L. Isenov and
 O. S. Eltsov, *Tetrahedron Lett.*, 2015, 56, 1103-1106.
- 18. H. J. Chen, Z. H. Shang and J. B. Chang, Synth. Comm., 2006, 36, 445-450.
- L. J. Guetzoyan, R. A. Spooner, J. M. Lord, L. M. Roberts and G. J. Clarkson, *Eur. J. Med. Chem.*, 2010, 45, 275-283.
- R. Kumar, R. R. Nair, S. S. Dhiman, J. Sharma and O. Prakash, *Eur. J. Med. Chem.*, 2009, 44, 2260-2264.

- 21. P. Kumar, Chem. Heterocycl. Comp., 2012, 47, 1237-1243.
- O. Prakash, D. K. Aneja, K. Hussain, R. Kumar, S. Arora, C. Sharma and K. R. Aneja, *J. Het. Chem.*, 2012, 49, 1091-1097.
- 23. D. K. Aneja, P. Ranjan, L. Arora and O. Prakash, Compt. Rend. Chimie, 2014, 17, 881-889.
- 24. D. K. Maiti, N. Chatterjee, P. Pandit and S. K. Hota, Chem. Commun., 2010, 46, 2022-2024.
- 25. A. Spassov, E. Golovinsky and G. Russev, Chem. Ber., 1963, 96, 2996-2999.
- 26. M. Takahashi, H. Tan, K. Fukushima and H. Yamazaki, Bull. Chem. Soc. Jpn., 1977, 50, 953-956.
- 27. M. G. Mamolo, L. Vio, E. Banfi and M. Cinco, Eur. J. Med. Chem., 1986, 21, 467-474.
- 28. L. Vio, M. G. Mamolo and G. Pellizer, Arch. Pharm., 1988, 321, 713-717.
- 29. F. H. Case, J. Het. Chem., 1970, 7, 1001-1005.
- V. V. Pinson, V. A. Khrustalev, K. N. Zelenin and Z. M. Matveeva, *Khim. Geterotsikl. Soedin.*, 1984, 1415-1421.
- 31. L. Somsák and V. Nagy, Tetrahedron: Asymm., 2000, 11, 1719-1727. Corrigendum 2247.
- 32. L. Dong, L. Li, L. Ma and L. Zhang, Chin. Chem. Lett., 1992, 3, 597-600.
- 33. R. W. Myers and Y. C. Lee, *Carbohydr. Res.*, 1984, **132**, 61-85.
- 34. R. W. Myers and Y. C. Lee, *Carbohydr. Res.*, 1986, **154**, 145-163.
- 35. K. N. Zelenin, V. A. Khrustalev and V. P. Sergutina, Zh. Org. Khim., 1980, 16, 942-950.
- H. Duddeck, in *Topics in Stereochemistry*, eds. E. L. Eliel, S. H. Wilen and N. L. Allinger, John Wiley & Sons, Inc., 2007, vol. 16, pp. 219-324.
- 37. W. Zielinski and W. Czardybon, Chem. Heterocycl. Comp., 2001, 37, 1107-1110.
- A. F. Hegarty, J. O'Driscoll, J. K. O'Halloran and F. L. Scott, J. Chem. Soc., Perkin Trans. 2, 1972, 1887-1892.
- A. F. Hegarty, T. A. F. O'Mahony, P. Quain and F. L. Scott, J. Chem. Soc., Perkin Trans. 2, 1973, 2047-2054.
- 40. A. F. Hegarty, P. Quain, T. A. F. O'Mahony and F. L. Scott, *J. Chem. Soc., Perkin Trans.* 2, 1974, 997-1004.
- 41. F. H. Case, J. Org. Chem., 1965, **30**, 931-933.