

# **INORGANIC** CHEMISTRY

# FRONTIERS

Accepted Manuscript





This is an *Accepted Manuscript*, which has been through the Royal Society of Chemistry peer review process and has been accepted for publication.

Accepted Manuscripts are published online shortly after acceptance, before technical editing, formatting and proof reading. Using this free service, authors can make their results available to the community, in citable form, before we publish the edited article. We will replace this Accepted Manuscript with the edited and formatted Advance Article as soon as it is available.

You can find more information about *Accepted Manuscripts* in the **Information for Authors**.

Please note that technical editing may introduce minor changes to the text and/or graphics, which may alter content. The journal's standard **Terms & Conditions** and the **Ethical guidelines** still apply. In no event shall the Royal Society of Chemistry be held responsible for any errors or omissions in this *Accepted Manuscript* or any consequences arising from the use of any information it contains.





http://rsc.li/frontiers-inorganic

[Cu₄Ln] (Ln<sup>III</sup> = Gd, Tb, Dy) clusters

Evangelisti,<sup>*d*</sup> Jinkui Tang<sup>\*<sup>b</sup></sup> and Theocharis C. Stamatatos<sup>\*<sup>a</sup></sup>

'All three-in-one': ferromagnetic interactions, single-molecule magnetism and magnetocaloric properties in a new family of

Paul Richardson,<sup>a</sup> Dimitris I. Alexandropoulos,<sup>a</sup> Luís Cunha-Silva,<sup>c</sup> Giulia Lorusso,<sup>d</sup> Marco



### **INORGANIC CHEMISTRY FRONTIERS**

## COMMUNICATION

Received 00th January 20xx, Accepted 00th January 20xx

DOI: 10.1039/x0xx00000x

www.rsc.org/

A new family of isomorphous  $[Cu_4Ln]$  clusters  $(Ln^{III} = Gd, Tb, Dy)$  with a 'propeller'-like topology was obtained from the use of naphthalene-2,3-diol in  $Cu^{II}/Ln^{III}$  chemistry; all complexes are ferromagnetically-coupled and display either magnetocaloric properties or SMM behavior depending on the central Ln ion.

The field of inorganic and modern coordination chemistry has been undoubtedly flourished over the last three decades, or so, from the synthesis of new polynuclear metal complexes aesthetically with appealing structures,<sup>1</sup> exciting supramolecular architectures,<sup>2</sup> and interesting magnetic such as ferromagnetism,<sup>3</sup> single-molecule properties magnetism (SMM),<sup>4</sup> molecular magnetic refrigeration,<sup>5</sup> and multifunctional materials.<sup>6</sup> In an ideal case, ferromagnetic interactions result from the accidental orthogonality of the interacting magnetic orbitals of two or more paramagnetic metal ions, especially if these orbitals are the  $e_q$  ones.<sup>7</sup> The magnetic exchange interactions are propagated by the donor atoms (i.e., O atoms) of bridging ligands; it has been established that M-O-M (M = metal) angles close to  $90^{\circ}$ facilitate the orthogonality of the magnetic orbitals.<sup>8</sup>

Further, when the individual metal ions possess an appreciable number of unpaired electrons, ferromagnetism leads to high-spin molecules. High-spin molecules consisting of isotropic metal ions have shown a remarkable ability to act as magnetic refrigerants.<sup>9</sup> Magnetic refrigeration is based on the magnetocaloric effect (MCE), i.e., the change of magnetic entropy ( $\Delta S_m$ ) and adiabatic temperature ( $\Delta T_{ad}$ ) following a change of the applied magnetic field ( $\Delta B$ ), and can be used for cooling purposes via adiabatic demagnetization.<sup>10</sup> In contrast,

<sup>c</sup> REQUIMTE / LAQV & Department of Chemistry and Biochemistry, Faculty of Sciences, University of Porto, 4169-007 Porto, Portugal.

when a high-spin molecule is made of <u>anisotropic</u> metal ions, SMM properties may emerge. SMMs are molecular species that exhibit an energy barrier, *U*, to the relaxation of magnetization.<sup>11</sup> Experimentally, an SMM expresses superparamagnet-like properties, showing frequencydependent out-of-phase alternating-current (*ac*) magnetic susceptibility signals and hysteresis loops, the diagnostic property of a magnet.

Apparently, a combination of metal ions which fulfills all the above objectives is that of  $Cu^{II}$  with primarily  $Gd^{III}$  ( ${}^{8}S_{7/2}$ , S = 7/2, L = 0, q = 2), and subsequently all paramagnetic and anisotropic Ln<sup>III</sup> ions (i.e., Tb<sup>III</sup> and Dy<sup>III</sup>). In addition, the choice of the organic bridging ligand has been always a challenging task. Such a ligand needs to be able to aggregate the metal ions into a polymetallic motif and simultaneously block the extensive polymerization by providing molecular systems with the necessary thermodynamic stability through, for instance, the chelate effect. To that end, we have decided to employ naphthalene-2,3-diol (ndH<sub>2</sub>) chelate<sup>12</sup> in  $Cu^{II}/4f$ -metal cluster chemistry as a means of obtaining heterometallic compounds with new structural motifs and interesting magnetic properties. We herein report a new family of isomorphous pentanuclear (NHEt<sub>3</sub>)<sub>5</sub>[Cu<sub>4</sub>Ln(nd)<sub>8</sub>] (Ln = Gd (1), Tb (2), Dy (3)) clusters resulted from the general reaction of  $Cu(ClO_4)_2 \cdot 6H_2O$ , Ln(ClO<sub>4</sub>)<sub>3</sub>·xH<sub>2</sub>O, ndH<sub>2</sub> and NEt<sub>3</sub> in a 1:1:7:14 ratio in MeOH.<sup>+</sup> The obtained compounds exhibit a 'propeller'-like topology, they are all ferromagnetically-coupled, and they show either MCE or SMM properties depending on the nature of the Ln<sup>III</sup> ion. The chemical and structural identities of the complexes were confirmed by single-crystal X-ray crystallography (complete data sets for 1 and 2), elemental analyses (C, H, N), and IR spectral comparison.<sup>+</sup>

In view of the structural similarities of **1-3**, only the structure of  $(NHEt_3)_5[Cu_4Gd(nd)_8]$  (**1**) will be described as a representative example. The molecular structure of the anion of **1** (Fig. 1, top) consists of a central Gd<sup>III</sup> ion surrounded by four Cu<sup>II</sup> atoms in a 'propeller'-like conformation. Eight doubly-deprotonated nd<sup>2-</sup> ligands serve to bridge the Gd<sup>III</sup> atom with the outer Cu<sup>II</sup> atoms using one of the two alkoxido arms; these

<sup>&</sup>lt;sup>a.</sup> Department of Chemistry, Brock University, St. Catharines, Ontario, L2S3A1, Canada. Tel: (+1)-905-688-5550 Ext. 3400; E-mail: tstamatatos@brocku.ca

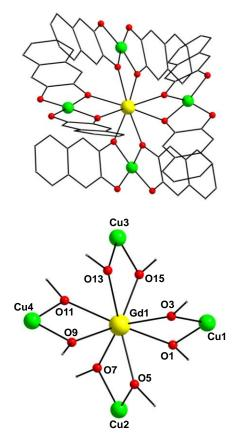
<sup>&</sup>lt;sup>b</sup> State Key Laboratory of Rare Earth Resource Utilization, Changchun Institute of Applied Chemistry, Chinese Academy of Sciences, Changchun 130022, P. R. China.

<sup>&</sup>lt;sup>d</sup> Instituto de Ciencia de Materiales de Aragón (ICMA) and Departamento de Física de la Materia Condensada, CSIC-Universidad de Zaragoza, 50009 Zaragoza, Spain

t Electronic Supplementary Information (ESI) available: Full synthetic and crystallographic discussion, structural figures, and magnetic data. See DOI: 10.1039/x0xx00000x

#### COMMUNICATION

ligands are thus  $\eta^{1}$ : $\eta^{2}$ : $\mu$ . The non-bridging O atoms of  $nd^{2^{-}}$  are strongly hydrogen-bonded to the  $Et_3NH^{+}$  countecations, thus enhancing the overall stability and crystallinity of **1**. Peripheral ligation about the  $[Cu_4Gd(\mu-OR)_8]^{3^{+}}$  core (Fig. 1, bottom) is provided by the chelating part of the eight naphthalene-2,3-diol groups. The four Cu<sup>II</sup> atoms occupy the vertices of a distorted, non-planar Cu<sub>4</sub> rectangle (Fig. S1) while the central Gd<sup>III</sup> ion is displaced 0.14 Å away from the Cu<sub>4</sub> best-meanplane. The Cu<sup>II</sup> atoms are not directly linked to each other but only through the Gd<sup>III</sup> mediator; hence, there are no significant interactions between the 3*d*-metal ions. The Cu<sup>III</sup>-O-Gd<sup>III</sup> angles span the range 97.1(2)-102.7(2)°.



**Fig. 1** Molecular structure of the  $[Cu_4Gd(nd)_8]^{5^{\circ}}$  anion of complex **1** (top) and its complete, labelled  $[Cu_4Gd(\mu-OR)_8]^{3^{\circ}}$  core (bottom). H atoms are omitted for clarity. Color scheme: Cu<sup>II</sup> green, Gd<sup>III</sup> yellow, O red, C dark gray.

All Cu<sup>II</sup> ions are four-coordinate with distorted square planar geometries: the *cis*- and *trans*-angles lie in the 86.3 – 99.7° and 164.9 – 174.5° ranges, deviating only slightly from the 90° and 180°, respectively, of an ideal square plane. The tetrahedrality<sup>13</sup> calculated for Cu1, Cu2, Cu3, and Cu4 in **1** gives average dihedral angles of ~18, ~8, ~11, and ~10°, respectively, supporting the distorted square planar geometry for the basal Cu(1,2,3,4)O<sub>4</sub> planes. The central Gd<sup>III</sup> is eight-coordinate with a triangular dodecahedral coordination geometry (CShM value = 0.76, program SHAPE;<sup>14</sup> see Fig. S2 and Table S2). Tb<sup>III</sup> ion of complex **2** is also eight-coordinate with triangular dodecahedral coordination geometry (CShM value = 0.81). Finally, the reported compounds join only a

handful of previously reported {Cu<sub>4</sub>Ln} clusters<sup>15</sup> albeit they are the first 'propeller'-like clusters exhibiting SMM behaviour and MCE properties (*vide infra*).

Solid-state direct-current (*dc*) magnetic susceptibility ( $\chi_{M}$ ) data on dried and analytically-pure samples of 1-3 were collected in the 2.0-300 K range in an applied field of 0.1 T, and are plotted as  $\chi_{\rm M}T$  vs T in Fig. 2. The experimental  $\chi_{\rm M}T$  values at 300 K for all complexes are in excellent agreement with the theoretical ones expected for four  $Cu^{II}$  (S = 1/2, g = 2.2) and one  $Gd^{III}$  (9.69 cm<sup>3</sup>Kmol<sup>-1</sup>) or Tb<sup>III</sup> (13.64 cm<sup>3</sup>Kmol<sup>-1</sup>) or Dy<sup>III</sup> (15.99 cm<sup>3</sup>Kmol<sup>-1</sup>) non-interacting ions. The magnetic behaviour of 1-3 indicates ferromagnetic exchange interactions between the Cu<sup>II</sup> and Ln<sup>III</sup> centres, with the  $\chi_{\rm M} T$ products steadily increasing with decreasing temperature to reach the values of 17.91 (1), 18.72 (2), and 21.67 (3) cm<sup>3</sup>Kmol<sup>-</sup> <sup>1</sup> at T = 2, 3, and 2.5 K, respectively. The  $\chi_{M}T$  value of **1** at 2 K is in excellent agreement with the value of 17.88 cm<sup>3</sup>Kmol<sup>-1</sup>, expected for an S = 11/2 system with g = 2. For the anisotropic analogues **2** and **3**, the  $\chi_{\rm M}T$  products slightly decrease below ~3 K, indicating the presence of magnetic anisotropy and/or depopulation of the excited  $M_j$  states. For the isotropic analogue **1**, we used the PHI program<sup>16</sup> and the spin-Hamiltonian  $\mathcal{H} = -J(\hat{S}_{Cu1} \cdot \hat{S}_{Gd1} + \hat{S}_{Cu2} \cdot \hat{S}_{Gd1} + \hat{S}_{Cu3} \cdot \hat{S}_{Gd1} + \hat{S}_{Cu4} \cdot \hat{S}_{Gd1})$ to fit the susceptibility and magnetization data. An excellent fit of the experimental data (solid blue line in Fig. 2) gave as bestfit parameters: J = +1.31(4) cm<sup>-1</sup> and q = 2.00(4), thus confirming the intramolecular ferromagnetic interactions between the metal centres and the stabilization of an S = 11/2spin ground state for 1. Note that the introduction of an additional J-coupling constant, to consider any possible Cu…Cu magnetic interactions, in the above spin Hamiltonian did not improve the fit and gave almost identical  $J_{Cu,..Gd}$  (+1.36 cm<sup>-1</sup>) and  $J_{C_{11},C_{11}} \sim 0 \text{ cm}^{-1}$  values. The obtained J value of **1** is of the same order of magnitude, although somewhat smaller than those observed in other  $Cu_4Gd$  clusters in which the  $Cu^{\parallel}$  ions are magnetically coupled to each other  $(J_{Cu,Cu} \neq 0)$ .<sup>15</sup> The weak ferromagnetic interactions in 1 are likely resulted from the orthogonality of the *d* and *f*-metal orbitals.<sup>8,15,17</sup>

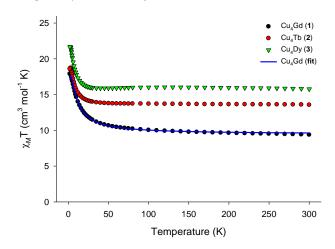
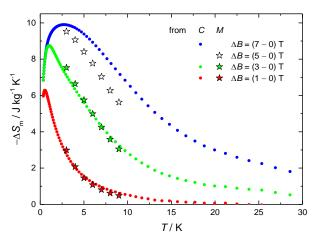


Fig. 2  $\chi_M T$  vs T plots for 1-3 in an applied field of 0.1 T. Solid blue line is the result of the fit for the Cu<sub>4</sub>Gd compound, as described in the text.

#### Journal Name

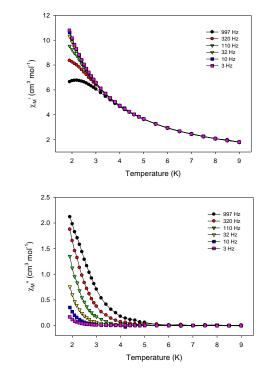
Magnetization (*M*) vs field (*H*) studies for **1-3** (Fig. S3) show fast saturated variations, further confirming the presence of predominant ferromagnetic interactions in all compounds. The magnetization of **1** at 2 K saturates fast and in small fields to a value of ~11 Nµ<sub>B</sub> consistent with an S = 11/2 spin ground state. To evaluate the accuracy of the susceptibility data, the magnetization data of **1** were also fitted using the above spin-Hamiltonian. Best-fit parameters are: J = +1.34 cm<sup>-1</sup> and g =2.02 (Fig. S3). The *M* vs *H* plots for **2** and **3** between 1.9 and 5 K justify the presence of magnetic anisotropy, since the data are not superimposed on a single master curve.

Given the recent interest in Cu/Gd-metal clusters as lowtemperature magnetic coolers,<sup>18</sup> and the large magnetization value of 1 as a result of the ferromagnetic interactions between the metal centres, we decided to pursue magnetocaloric studies. In Fig. 3 we report the magnetic entropy change,  $-\Delta S_m$ , as derived from heat capacity (Fig. S4, top) and magnetization data. Values of  $\Delta S_m$  can be obtained from the T and field dependencies of the entropy (Fig. S4, bottom). The maximum  $-\Delta S_m$  for **1** was achieved with  $\Delta B = 7$  T at T = 3 K; however, the obtained value of ~10 J kg<sup>-1</sup> K<sup>-1</sup> is much lower than the maximum entropy value per mole (4.85R  $\sim$ 18.43 J kg<sup>-1</sup> K<sup>-1</sup>) for 4 Cu<sup>II</sup> and 1 Gd<sup>III</sup> fully decoupled ions. This indicates that the magnetic coupling between the five metal centres is accountable for the obtained  $-\Delta S_m$  value. Indeed, for an S = 11/2 spin system the maximum  $-\Delta S_m$  expected is given by  $Rln(2S_T+1) = Rln12 = 2.5R \sim 9.5 \text{ J kg}^{-1} \text{ K}^{-1}$ ; the latter value is in excellent agreement with the experimental  $-\Delta S_m$  for 1, highlighting the effect of the magnitude of J on the MCE.



**Fig. 3** Magnetic entropy change for  $Cu_4Gd$  (1), as obtained from heat capacity (*C*) and magnetization (*M*) experiments for the indicated applied field changes.

Ac magnetic susceptibility studies have been also carried out in order to investigate the magnetization dynamics of **2** (Fig. S5) and **3** in the absence of an external *dc* magnetic field. Only the Cu<sub>4</sub>Dy analogue showed frequency-dependent inphase ( $\chi'_{M}$ ) and out-of-phase ( $\chi''_{M}$ ) tails of signals at temperatures below ~5 K (Fig. 4), characteristic of the slow magnetization relaxation of a fast-relaxing SMM with a relatively small energy barrier for the magnetization reversal. Such behavior most likely arises from predominant single-ion effects of the Dy<sup>III</sup> centre within **3**; note that Dy<sup>III</sup> is a Kramers ion, and irrespective of the ligand field it is expected to possess a bistable ground state.<sup>19</sup> On the other hand, Tb<sup>III</sup> is a non-Kramers ion and so its complexes will have a bistable ground state only if it has an axially-symmetric ligand field.<sup>19</sup> Efforts to shift the  $\chi''_{M}$  tails of signals of **3** to higher temperatures and surpass the fast tunnelling of both **2** and **3** by applying an external *dc* field are currently in progress.



**Fig. 4** Temperature dependence of the in-phase (top) and out-of-phase (bottom) ac susceptibility signals of **3** in a 3 G field oscillating at the indicated frequencies.

#### Conclusions

In conclusion, we have shown that the choice of a capable organic chelating/bridging ligand in Cu/Ln chemistry can provide the means of obtaining new cluster compounds with interesting topologies and diverse magnetic properties, such as high-spin ferromagnetic complexes, SMMs and molecular magnetic refrigerants for low-temperature cooling applications. Work in progress includes the synthesis and complete characterization of the remaining members of this family of Cu<sub>4</sub>Ln clusters, the elucidation of their photophysical properties, and the extension of this research to other polyaromatic diols and 3d/4f-metal combinations.

#### Notes and references

<sup>‡</sup> This work was supported by Brock University, NSERC-DG and ERA (to Th.C.S), the Ontario Trillium Foundation (graduate scholarship to D.I.A), *Fundação para a Ciência e a Tecnologia (FCT, Portugal) for financial support to REQUIMTE / LAQV (UID/QUI/50006/2013)*, the MINECO (MAT2012-38318-C03, to M.E), and the National Natural Science Foundation of China (grants 21371166, 21331003 and 21221061 to J.T).

- 1 (a) A. J. Tasiopoulos, A. Vinslava, W. Wernsdorfer, K. A. Abboud and G. Christou, Angew. Chem. Int. Ed., 2004, 43, 2117; (b) G. F. S. Whitehead, F. Moro, G. A. Timco, W. Wernsdorfer, S. J. Teat and R. E. P. Winpenny, Angew. Chem. Int. Ed., 2013, 125, 10116; (c) M. Manoli, R. Inglis, M. J. Manos, V. Nastopoulos, W. Wernsdorfer, E. K. Brechin and A. J. Tasiopoulos, Angew. Chem. Int. Ed., 2011, 50, 4441; (d) M. Murugesu, R. Clérac, C. E. Anson and A. K. Powell, Inorg. Chem., 2004, 43, 7269; (e) Y. Bi, X.- T. Wang, W. Liao, X. Wang, X. Wang, H. Zhang and S. Gao, J. Am. Chem. Soc., 2009, 131, 11650; (f) P. Alborés and E. Rentschler, Angew. Chem. Int. Ed., 2009, 48, 9366; (g) S. K. Langley, R. A. Scott, N. F. Chilton, B. Moubaraki and K. S. Murray, Chem. Commun., 2011, 47, 6281; (h) E. E. Moushi, C. Lampropoulos, W. Wernsdorfer, V. Nastopoulos, G. Christou and A. J. Tasiopoulos, J. Am. Chem. Soc., 2010, 132, 16146.
- (a) J. Fielden, L. Cronin, Eds., J. L. Atwood and J. W. Steed, *Encyclopaedia of Supramolecular Chemistry* 2005. doi:10.1081/E-ESMC-120024346; (b) R. E. P. Winpenny, *Comprehensive Coordination Chemistry II*, ed. J. A. McCleverty and T. J. Meyer, Elsevier, Amsterdam, 2003, ch. 7.3, pp. 125–175.
- 3 (a) A. M. Ako, I. J. Hewitt, V. Mereacre, R. Clérac, W. Wernsdorfer, C. E. Anson and A. K. Powell, Angew. Chem. Int. Ed., 2006, 45, 4926; (b) E. E. Moushi, Th. C. Stamatatos, W. Wernsdorfer, V. Nastopoulos, G. Christou and A. J. Tasiopoulos, Inorg. Chem., 2009, 48, 5049; (c) M. Murugesu, M. Habrych, W. Wernsdorfer, K. A. Abboud and G. Christou, J. Am. Chem. Soc., 2004, 126, 4766; (d) Th. C. Stamatatos, K. A. Abboud, W. Wernsdorfer and G. Christou, Angew. Chem. Int. Ed., 2006, 45, 4134.
- 4 (a) G. Aromí and E. K. Brechin, *Struct. Bond.*, 2006, **122**, 1; (b)
  D. Gatteschi and R. Sessoli, *Angew. Chem. Int. Ed.*, 2003, **42**, 268; (c) J. D. Rinehart and J. R. Long, *J. Am. Chem. Soc.*, 2009, **131**, 12558.
- 5 (a) M. Evangelisti and E. K. Brechin, *Dalton Trans.*, 2010, 39, 4672; (b) J.- L. Liu, Y.- C. Chen, F.- S. Guo and M.- L. Tong, *Coord. Chem. Rev.*, 2014, 281, 26.
- 6 D. I. Alexandropoulos, A. M. Mowson, M. Pilkington, V. Bekiari, G. Christou and Th. C. Stamatatos, *Dalton Trans.*, 2014, **43**, 1965.
- 7 (a) K. K. Nanda, R. Das, L. K. Thompson, K. Venkatsubramanian and K. Nag, *Inorg. Chem.*, 1994, 33, 1188; (b) S. Banerjee, M. G. B. Drew, C. Z. Lu, J. Tercero, C. Diaz and A. Ghosh, *Eur. J. Inorg. Chem.*, 2005, 2376; (c) L. Rodríguez, E. Labisbal, A. Sousa-Pedrares, J. A. García-Vázquez, J. Romero, M. L. Durán, J. A. Real and A. Sousa, *Inorg. Chem.*, 2006, 45, 7903; (d) J. M. Clemente-Juan, B. Chansou, B. Donnadieu and J. P. Tuchagues, *Inorg. Chem.*, 2000, 39, 5515; (e) S. Das, S. Hossain, A. Dey, S. Biswas, E. Pardo, F. Lloret and V. Chandrasekhar, *Eur. J. Inorg. Chem.*, 2014, 3393.
- 8 O. Kahn, *Molecular Magnetism*, VCH Publishers, New York, 1993.
- 9 M. Evangelisti, in *Molecular Magnets, NanoScience and Technology*, (eds.) J. Bartolomé, F. Luis and J. F. Fernández, Springer-Verlag, Berlin, Heidelberg, pp. 365-387, 2014.
- 10 M. Evangelisti, F. Luis, L. J. de Jongh and M. Affronte, *J. Mater. Chem.*, 2006, **16**, 2534.
- 11 D. Gatteschi, R. Sessoli and J. Villain, in *Molecular Nanomagnets*, 2006 (Oxford University Press: Oxford).
- 12 D. I. Alexandropoulos, A. Fournet, L. Cunha-Silva, A. M. Mowson, V. Bekiari, G. Christou and Th. C. Stamatatos, *Inorg. Chem.*, 2014, **53**, 5420.
- 13 E. S. Koumousi, M. Zampakou, C. P. Raptopoulou, V. Psycharis, C. M. Beavers, S. J. Teat, G. Psomas and Th. C. Stamatatos, *Inorg. Chem.*, 2012, **51**, 7699.

- 14 S. Alvarez, P. Alemany, D. Casanova, J. Cirera, M. Llunell and D. Avnir, *Coord. Chem. Rev.*, 2005, 249, 1693.
- (a) Y.- Q. Sun, M. Liang, W. Dong, G.- M. Yang, D.- Z. Liao, Z.-H. Jiang, S.- P. Yan and P. Cheng, *Eur. J. Inorg. Chem.*, 2004, 1514; (b) L. Zhang, S.- B. Wang, G.- M. Yang, J. Tang, D.- Z. Liao, Z.- H. Jiang, S.- P. Yan and P. Cheng, *Inorg. Chem.*, 2003, 42, 1462; (c) J. L. Sanz, R. Ruiz, A. Gleizes, F. Lloret, J. Faus, M. Julve, J. J. Borras-Almenar and Y. Journaux, *Inorg. Chem.*, 1996, 35, 7384; (d) Q. Zhu, S. Xiang, T. Sheng, D. Yuan, C. Shen, C. Tan, S. Hu and X. Wu, *Chem. Commun.*, 2012, 48, 10736.
- 16 N. F. Chilton, R. P. Anderson, L. D. Turner, A. Soncini and K. S. Murray, J. Comput. Chem., 2013, 34, 1164.
- M. Andruh, I. Ramade, E. Codjovi, O. Guillou, O. Kahn and J.-C. Trombe, J. Am. Chem. Soc., 1993, 115, 1822.
- (a) T. N. Hooper, J. Schnack, S. Piligkos, M. Evangelisti and E. K. Brechin, *Angew. Chem. Int. Ed.*, 2012, **51**, 4633; (b) S. K. Langley, N. F. Chilton, B. Moubaraki, T. Hooper, E. K. Brechin, M. Evangelisti and K. S. Murray, *Chem. Sci.*, 2011, **2**, 1166; (c) J.- D. Leng, J.- L. Liu and M.- L. Tong, *Chem. Commun.*, 2012, **48**, 5286.
- (a) D. N. Woodruff, R. E. P. Winpenny and R. A. Layfield, *Chem. Rev.*, 2013, **113**, 5110; (b) J. D. Rinehart and J. R. Long, *Chem. Sci.*, 2011, **2**, 2078; (c) R. J. Blagg, L. Ungur, F. Tuna, J. Speak, P. Comar, D. N. Collison, W. Wernsdorfer, E. J. L. McInnes, L. Chibotaru and R. E. P. Winpenny, *Nature Chem.*, 2013, **5**, 673.