
Organic & Biomolecular Chemistry

Accepted Manuscript



This is an *Accepted Manuscript*, which has been through the Royal Society of Chemistry peer review process and has been accepted for publication.

Accepted Manuscripts are published online shortly after acceptance, before technical editing, formatting and proof reading. Using this free service, authors can make their results available to the community, in citable form, before we publish the edited article. We will replace this Accepted Manuscript with the edited and formatted Advance Article as soon as it is available.

You can find more information about *Accepted Manuscripts* in the **Information for Authors**.

Please note that technical editing may introduce minor changes to the text and/or graphics, which may alter content. The journal's standard <u>Terms & Conditions</u> and the <u>Ethical guidelines</u> still apply. In no event shall the Royal Society of Chemistry be held responsible for any errors or omissions in this *Accepted Manuscript* or any consequences arising from the use of any information it contains.



www.rsc.org/obc

ARTICLE



Metal Free Cycloaddition to Synthesize Naphtho[2,3d][1,2,3]triazole-4,9-diones

`Received 00th January 20xx, Accepted 00th January 20xx DOI: 10.1039/x0xx00000x

Bing-Fan Chen,^a Kung-Kai Kuo,^b Jaya Kishore Vandavasi, ^a Siva Senthil Kumar Boominathan, ^a Chung-Yu Chen^a and Jeh-Jeng Wang^a*

A metal free domino [3+2] cycloaddition is reported to construct naphtho[2,3-d][1,2,3]triazole-4,9-dione derivatives and an alternative approach to the azide-alkyne cycloadditions. The key features are easily available starting materials, mild conditions, atom economy, eco-friendly and with broad substrate scope in high yields.

Introduction-

www.rsc.org/

Lewis acid-promoted cycloadditions are widely utilized approaches to construct useful heterocycles from simple starting materials.¹⁻² Of particular importance, the [4+2], [4+1], and [3+2] cycloadditions *via* intramolecular or intermolecular type leads to build the biologically potent molecules.

In particular, [3+2] azide-alkyne cycloaddition reactions are well explored with metal salts such as Cu(CuAAC), Ru(RuAAC) and Ir(IrAAC).³⁻⁶ Among them, the copper (I) catalyzed cyclo additions are well studied and the acetylide complexes are formed by using copper with terminal alkynes, it accelerates the cycloaddition reaction. Therefore, the CuAAC is limited to terminal alkynes, whereas the internal alkynes are challenging to react with azides to afford fully substituted triazoles due to their weak reactivity and difficulty in regioselectivity. This turn into a major problem of prevailing click reactions.

To overcome these drawbacks, recently some groups have developed alternative methods for [3+2] alkyne-azide cycloaddition reactions. In these reactions, the alkyne was replaced by the ketones, enals, β -ketoesters, and enones to give the respective 1,2,3-triazoles in high yields.⁷⁻⁹ In this instance, recently Ramachary et. al., reported an efficient method to prepare substituted triazoles by using aldehydes and azides (Fig 1, Eq 1a).^{3a} There is a demand in organic synthesis of simple methods by a sequential process to lead heterocyclic compounds. Inspired by this new concept, we want to explore this area and synthesized substituted fused triazoles from easily available staring materials as phenols or napthols was initiated.

Meanwhile, the fused triazoles have several biological applications like antibacterial, antimycotic, anticancer and

several other applications.⁷⁻⁸ Recently, they are also extensively utilized as ligands for catalysis,¹⁰ directing groups for metal-catalyzed C–H activation,¹¹ and as building blocks in organic synthesis.¹² The most common methods available in the literature for synthesis of these scaffolds are less explored.^{5c} By considering these facts, there is a need for the construction of fused triazoles by a simple method.^{9,13} As part of our continuing research in the metal free reactions,¹⁴ we herein envisioned a new metal free approach *via* oxidation followed by the alcohol azide cycloaddition to afford naphtho[2,3-d][1,2,3]triazole-4,9-dione derivatives (Fig 1, Eq 1b).

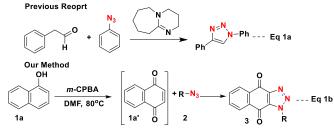


Figure 1 Substituted triazole synthesis.

Results and Discussions

The optimization studies were initiated with the alcohol **1a** in the presence of Cul/*m*-CPBA/K₂CO₃ in DMF at room temperature for 12h and then the azide **2a** was added. The desired compound **3a** was obtained in 60% yield (Table 1, entry 1). The reaction was screened with various copper salts as CuBr, CuCl, CuSO₄, Cu(OAc)₂, Cu(OTf)₂ and the yields are not satisfactory (entries 2-6). Without an additive K₂CO₃ the reaction yield was not varied (entry 7) and also without the catalyst Cul (entries 8), the reaction yields were not varied much from the entry 1. These results revealed that the catalyst and additive were not essential for this transformation. We next envisaged the feasibility of the reaction in the absence of metal salt and additive. Different solvents as DMSO, THF, H₂O,

^o Department of Medicinal and Applied Chemistry, Kaohsiung Medical University, Kaohsiung, Taiwan.

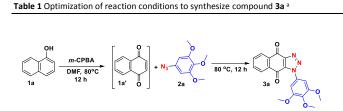
^b Department of Surgery, School of Medicine, Kaohsiung Medical University, Kaohsiung, Taiwan.

⁺ Electronic Supplementary Information (ESI) available: [Experimental procedures, characterization, and Crystal data]. See DOI: 10.1039/x0xx00000x

ARTICLE

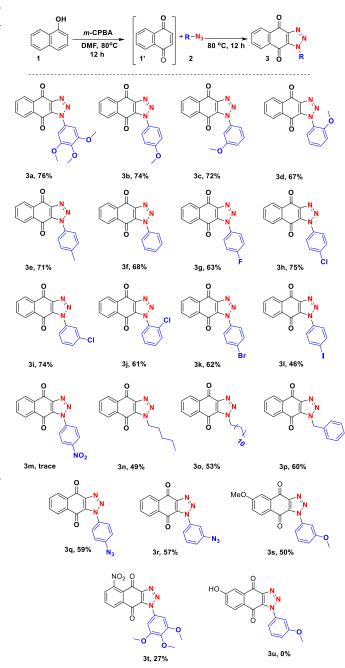
MeOH, EtOH, PhMe, C_6H_6 , MeCN were scrutinized (entries 9-16) and among them DMF (entry 8) as shown the best result. The temperature was elevated to 80 °C and also increased to 100 °C, the reaction was good at 80 °C (entry 17-18). The yield was not increased even though the reaction was carried out for a longer time (entry 19). Finally, the entry 17 was chosen as the optimum condition and by using this condition the substrate scope is studied in Table 2 & 3. improve the substrate scope, the substituted napthols were tested. The electron donating group as –OMe produced the desired compound with moderate yield (3s). With electron withdrawing group as $-NO_2$ the product (3t) was observed in low yield with inseparable isomers. The reaction with hydroxyl substituted naphthol (3u) was failed.

Table 2 Scope of the reaction to synthesize naphtha [2,3-d][1,2,3]triazole-4,9-dione derivatives. $^{\rm a,\,b}$



Entry	Oxidant	Solvent	Temp	Additive	3a⁵
1	Cul/ m-CPBA	DMF	rt	K_2CO_3	60
2	CuBr/ m-CPBA	DMF	rt	K_2CO_3	21
3	CuCl/ m-CPBA	DMF	rt	K_2CO_3	13
4	CuSO _{4/} m-CPBA	DMF	rt	K_2CO_3	8
5	Cu(OAc) _{2/} m-CPBA	DMF	rt	K_2CO_3	20
6	Cu(OTf) _{2/} m-CPBA	DMF	rt	K_2CO_3	16
7	Cul/ m-CPBA	DMF	rt	none	55
8	<i>m</i> -CPBA	DMF	rt	none	57
9	<i>m</i> -CPBA	DMSO	rt	none	35
10	<i>m</i> -CPBA	THF	rt	none	42
11	<i>m</i> -CPBA	H_2O	rt	none	15
12	<i>m</i> -CPBA	MeOH	rt	none	8
13	<i>m</i> -CPBA	EtOH	rt	none	11
14	<i>m</i> -CPBA	PhMe	rt	none	20
15	<i>m</i> -CPBA	C_6H_6	rt	none	17
16	<i>m</i> -CPBA	MeCN	rt	none	19
17	<i>m</i> -CPBA	DMF	80	none	76
18	<i>m</i> -CPBA	DMF	100	none	73
19 ^c	<i>m</i> -CPBA	DMF	80	none	70
$^{\rm a}$ With 1 (1.0 mmol), m-CPBA (1.0 mmol) and DMF (2 mL) at 80 °C for 12 h then (1.1 mmol) was added and stirred for 12 h. $^{\rm b}$ Isolated yield. $^{\rm c}$ 48 h.					

With the optimized condition in hand, various functionalized azides were studied to give the desired naphtha [2,3-d][1,2,3]triazole-4,9-dione derivatives (Table 2). The aryl azides with electron donating groups as -OMe and -Me has given good yields 3a-3e. The simple phenyl azide also tolerated well with the optimized conditions to give compound 3f. With an electron withdrawing groups as F, Cl, Br and I groups the reaction proceeded smoothly to give the compounds 3g-3l. Whereas, with nitro aryl azide the reaction was not successful to give the desired compound 3m. It may be due to the strong electron withdrawing ability of -NO2, which could decrease the nucleophilicity of azide. Next, we investigated the feasibility of reaction with alkyl azides, the desired products were observed in moderate yields (entries 3n and 3o). The study was continued with benzyl azide and it was succeeded with yield 60% by giving the compound 3p. Surprisingly, the reactions with di-azide aryl compounds the reaction was succeeded to give the compounds 3q and 3r with moderate yields. To

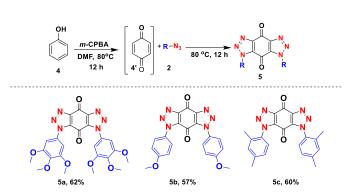


 $^{\rm a}$ With 1 (1.0 mmol), m-CPBA (1.0 mmol) and DMF (2 mL) at 80 °C for 12 h then 2 (1.1 mmol) was added and stirred for 12 h. $^{\rm b}$ Isolated yield.

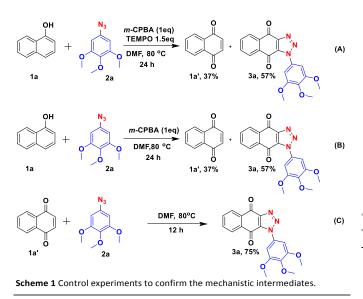
Instead of napthols, the reaction scope was extended by using phenol. Interestingly, the bis-triazole moieties were observed with satisfactory yields (Table 3) by giving the

compounds **5a-5c**. The structures of compound **3f** and **5b** were confirmed by X-ray analysis (Figure 2).¹⁵

Table 3 Scope of the reaction to synthesize bistriazoles. ^{a,b}



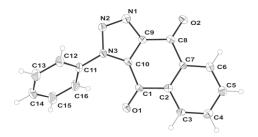
 $^{\rm a}$ With 1 (1.0 mmol), m-CPBA (1.0 mmol), and DMF (2 mL) at 80 °C for 12 h then 2 (2.0 mmol) added and stirred for 12 h. $^{\rm b}$ Isolated yield.



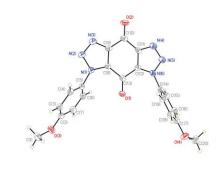
To understand the reaction mechanism, the control experiments are studied in Scheme 1. To confirm the reaction as it is following a radical pathway or cycloaddition, one pot synthesis was carried in the presence of TEMPO a radical scavenger. Surprisingly, the reaction was yielded with 57% of desired compound 3a and the oxidized alcohol product 1a' with yield 37% (Scheme 1A). This result shows that the one pot reaction feasibility as well as the reaction intermediate is quinone 1a'. Next, the reaction was conducted without the TEMPO (Scheme 1B) and the reaction yield was not increased. By these results it was clear that the reaction was not inhibited by the TEMPO and the reaction is not proceeding via a radical mechanism. The experiment with guinone 1a' was carried without an oxidant as *m*-CPBA and found that the reaction was smoothly undergoing to deserve the required compound 3a (Scheme 1C).

The above results encouraged us to perform one pot method to synthesis naphtho[2,3-d][1,2,3]triazole-4,9-dione derivatives and the results were shown in Table 4. The

reactions proceeded with moderate yields. Further optimization is required to increase the yields and they are under investigation.



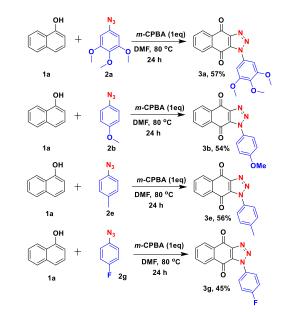
3f



5b

Figure 2. ORTEP diagram of 3f and 5b.

Table 4 One pot synthesis.

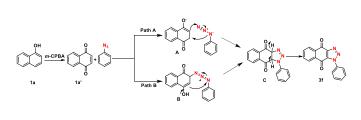


 $^{\rm a}$ Reactions were performed with 1 (1.0 mmol), 2 (1.0 mmol) and m-CPBA (1.0 mmol), DMF (2 mL)at 80 °C for 24-40 h. $^{\rm b}$ Isolated yield.

This journal is © The Royal Society of Chemistry 20xx

Based on these results, a plausible reaction mechanism was proposed in Scheme 2. The starting material **1a** was oxidized in the presence of *m*-CPBA to give benzoquinone **1a'**. The benzoquinone **1a'** undergoes a Michael type reaction to give an intermediate **A**. It undergoes a concerted [3+2] cycloaddition (Path A, intermediate **A**) or stepwise amination-cyclization reaction (Path B, intermediate **B**) to give the intermediate **C**. Intermediate **C** undergoes dehydrogenation to give the final compound **3f**.

Scheme 2 A plausible mechanism for the synthesis of Naphtho[2,3-d][1,2,3]triazole-4,9dione derivatives.



Conclusions

ARTICLE

In conclusion, we have developed a metal free synthesis *via* an oxidation followed by [3+2] cycloaddition to produce naptho[2,3-d][1,2,3]triazole-4,9-dione derivatives. For the first time, we have developed a metal-free alcohol-azide cycloaddition to synthesize the substituted fused triazoles. The notable features of the work include simple precursors, environmentally benign conditions, and with broad substrate scope.

Experimental

General procedure for the synthesis of Compound 2:

Corresponding compound **1** (100 mg, 1.0 mmol) was taken in DMF (2 mL) and the oxidant *m*-CPBA was (1.0 mmol) was added and the reaction was monitored by TLC after stirring at 12h at 80 °C. Then the compound **2** (1.0 mmol) was added to the reaction mixture. The reaction was monitored by TLC after stirring the reaction at 80 °C for 12h. The reaction mixture was cooled to room temperature and then water was added. Extracted with ethyl acetate (3 X 50 ml) followed by washing with water and brine. The combined extracts were dried over Na₂SO₄ and concentrated to give a crude residue. This was purified by flash column chromatography by using a gradient system of hexane/ethyl acetate and obtained the desired pure product **2**.

1-(3,4,5-trimethoxyphenyl)-1*H***-naphtho**[**2,3-***d*][**1,2,3**]triazole-**4,9-dione (3a):** Yellow solid (76%). mp = 232-234 °C. ¹H NMR (CDCl₃, 400 MHz): δ 8.39 (dd, *J* = 7.2, 1.2 Hz, 1H), 8.25 (dd, *J* = 7.2, 1.2 Hz, 1H), 7.88-7.83 (m, 2H), 7.02 (s, 2H), 3.96 (s, 3H) 3.95 (s, 6H). ¹³C NMR (CDCl₃, 100 MHz): δ 176.9, 174.2, 153.3, 145.8, 139.8, 135.1, 134.5, 133.1, 132.9, 130.6, 127.7, 102.7, 61.1, 56.4. HRMS (ESI-ion trap, m/s) calcd for $C_{19}H_{15}N_3O_5Na$, calcd 388.0909, found 388.0903.

1-(4-methoxyphenyl)-1H-naphtho[2,3-d][1,2,3]triazole-4,9-

dione (3b):Yellow solid (74%). mp = 195-197 °C. ¹H NMR (CDCl₃, 400 MHz): δ 8.38 (dd, *J* = 7.2, 1.6 Hz, 1H), 8.21 (dd, *J* = 7.2, 1.2 Hz, 1H), 7.88-7.79 (m, 2H), 7.67 (d, *J* = 8.8 Hz, 2H), 7.11 (d, *J* = 8.8 Hz, 2H), 3.92 (s, 3H). ¹³C NMR (CDCl₃, 100 MHz): δ 176.9, 174.3, 161.2, 145.7, 135.0, 134.4, 133.1, 133.0, 127.6, 127.5, 126.3, 114.3, 55.6. HRMS (ESI-ion trap, m/s) calcd for C₁₇H₁₁N₃O₃Na, calcd 328.0698, found 328.0690.

1-(3-methoxyphenyl)-1*H*-naphtho[2,3-*d*][1,2,3]triazole-4,9-

dione (3c) : Yellow solid (72%). mp = 210-212 °C. ¹H NMR (CDCl₃, 400 MHz): δ 8.39 (dd, J = 7.2, 1.6 Hz, 1H), 8.23 (dd, J=7.6, 1.2 Hz, 1H), 7.89-7.80 (m, 2H), 7.53 (t, J = 8.0 Hz, 1H), 7.33 (dd, J = 8.0, 2.0Hz, 1H), 7.286 (t, J = 2.4 Hz 1H), 7.17 (dd, J = 8.4, 2.4Hz, 1H), 3.91 (s, 3H). ¹³C NMR (CDCl₃, 100 MHz): δ 176.9, 174.1, 160.0, 145.8, 136.1, 135.1, 134.5, 133.1, 130.0, 127.7, 127.6, 117.1, 116.7, 110.7, 55.7. HRMS (ESI-ion trap, m/s) calcd for C₁₇H₁₁N₃O₃Na, calcd 328.0698, found 328.0691

1-(2-methoxyphenyl)-1H-naphtho[2,3-d][1,2,3]triazole-4,9dione (3d): Yellow solid (67%). mp = 222-226 °C. ¹H NMR

(CDCl₃, 400 MHz): δ 8.39 (dd, J = 7.6, 1.6 Hz, 1H), 8.17 (dd, J = 8.0, 1.6 Hz, 1H), 7.87-7.77 (m, 2H), 7.63 (td, J = 7.6, 1.6Hz 1H), 7.53 (dd, J = 7.6, 1.6Hz, 1H) ,7.19 (m, 2H) , 3.78 (s, 3H). ¹³C NMR (CDCl₃, 100 MHz): δ 177.0, 174.0, 153.8, 145.0, 134.9, 134.2, 133.3, 133.0, 132.4, 127.7, 127.3, 124.5, 120.7, 112.1, 55.8. HRMS (ESI-ion trap, m/s) calcd for C₁₇H₁₁N₃O₃Na, calcd 328.0698, found 328.0692.

1-(p-tolyl)-1*H***-naphtho**[**2**,**3**-*d*][**1**,**2**,**3**]triazole-4,**9**-dione (3e): Yellow solid (71%). mp = 126-128 °C. ¹H NMR (CDCl₃, 400 MHz): δ 8.35 (dd, *J* = 7.6, 1.6 Hz, 1H), 8.20 (dd, *J* = 7.6, 1.6 Hz, 1H), 7.88-7.79 (m, 2H), 7.62 (d, *J* = 8.4 Hz, 1H), 7.42 (d, *J* = 8.0 Hz, 1H), 2.50 (s, 3H). ¹³C NMR (CDCl₃, 100 MHz): δ 176.9, 174.1, 145.7, 141.2, 135.0, 134.4, 133.1, 133.0, 132.9, 132.7, 129.7, 127.6, 127.5, 124.7, 21.3. HRMS (ESI-ion trap, m/s) calcd for C₁₇H₁₁N₃O₂Na, calcd 312.0749, found 312.0741.

phenyl-1*H*-naphtho[2,3-*d*][1,2,3]triazole-4,9-dione (3f): Beige solid (68%). mp = 232-236 °C. ¹H NMR (CDCl₃, 400 MHz): δ 8.38 (dd, *J* = 7.2, 1.2 Hz, 1H), 8.22 (dd, *J* = 7.6, 1.2 Hz, 1H), 7.89-7.80 (m, 2H), 7.75-7.73 (m, 2H), 7.65-7.61 (m, 3H). ¹³C NMR (CDCl₃, 100 MHz): δ 176.9, 174.2, 145.8, 135.2, 135.1, 134.5, 133.1, 133.0, 132.9, 130.8, 129.2, 127.7, 127.6, 125.0. HRMS (ESI-ion trap, m/s) calcd for $C_{16}H_9N_3O_2Na$, calcd 298.0592, found 298.0585.

1-(4-fluorophenyl)-1H-naphtho[2,3-d][1,2,3]triazole-4,9-

dione (3g): Beige solid (63%). mp = 252-254 °C. ¹H NMR (CDCl₃, 400 MHz): δ 8.39 (dd, J = 7.2, 1.6 Hz, 1H), 8.22 (dd, J = 7.6, 1.2 Hz, 1H), 7.90-7.81 (m, 2H), 7.78-7.73 (m, 2H), 7.34-7.28 (m, 2H). ¹³C NMR (CDCl₃, 100 MHz): δ 176.8, 174.3, 164.9, 162.4, 145.8, 135.2, 134.5, 133.0, 127.7, 127.6, 127.1, 116.5, 116.3. HRMS (ESI-ion trap, m/s) calcd for C₁₆H₈N₃O₂FNa, calcd 316.0498, found 316.0495.

1-(4-chlorophenyl)-1*H*-naphtho[2,3-*d*][1,2,3]triazole-4,9-

dione (3h): Yellow solid (75%). mp = 220-222 °C. ¹H NMR (CDCl₃, 400 MHz): δ 8.38 (dd, *J* = 7.6, 1.6 Hz, 1H), 8.22 (dd, *J* = 7.6, 1.6 Hz, 1H), 7.90-7.81 (m, 2H), 7.73 (d, *J* = 9.2 Hz, 2H), 7.61 (d, *J* = 9.2 Hz, 2H). ¹³C NMR (CDCl₃, 100 MHz): δ 176.7, 174.2,

ARTICLE

Journal Name

145.9, 136.9, 135.2, 134.5, 133.6, 132.9, 129.5, 127.7, 127.6, 126.2. HRMS (ESI-ion trap, m/s) calcd for $C_{16}H_8N_3O_2CIN_a$, calcd 332.0203, found 332.0199.

1-(3-chlorophenyl)-1H-naphtho[2,3-d][1,2,3]triazole-4,9-

dione (3i) : Yellow solid (74%). mp = 212-214 °C. ¹H NMR (CDCl₃, 400 MHz): δ 8.38 (dd, *J* = 7.2, 1.6 Hz, 1H), 8.23 (dd, *J* = 7.2, 1.6 Hz, 1H), 7.90-7.81 (m, 2H), 7.80 (t, *J* = 2.0 Hz, 1H), 7.73 (dt, *J* = 7.6, 1.2 Hz, 1H), 7.63-7.55 (m, 2H). ¹³C NMR (CDCl₃, 100 MHz): δ 176.7, 174.1, 145.9, 136.0, 135.3, 135.0, 134.5, 133.0, 130.9, 130.2, 127.7, 125.3, 123.2. HRMS (ESI-ion trap, m/s) calcd for C₁₆H₈N₃O₂ClNa, calcd 332.0203, found 332.0197.

1-(2-chlorophenyl)-1H-naphtho[2,3-d][1,2,3]triazole-4,9-

dione (3j): Beige solid (61%). mp = 238-242 °C. ¹H NMR (CDCl₃, 400 MHz): δ 8.40 (dd, *J*= 7.6, 1.2 Hz, 1H), 8.18 (dd, *J* = 7.6, 1.2 Hz, 1H), 7.90-7.79 (m, 2H), 7.77 (d, *J* = 8.8 Hz, 2H), 7.66 (d, *J* = 9.2 Hz, 2H). ¹³C NMR (CDCl₃, 100 MHz): δ 176.7, 174.1, 145.0, 135.2, 134.9, 134.4, 133.2, 132.7, 132.3, 131.1, 130.5, 128.3, 127.8, 127.4. HRMS (ESI-ion trap, m/s) calcd for C₁₆H₈N₃O₂ClNa, calcd 332.0203, found 332.0196.

1-(4-bromophenyl)-1H-naphtho[2,3-d][1,2,3]triazole-4,9-

dione (3k): Yellow solid (62%). mp = 250-252 °C. ¹H NMR (CDCl₃, 400 MHz): δ 8.39 (dd, *J* = 7.6, 1.6 Hz, 1H), 8.23 (dd, *J* = 7.6, 1.6 Hz, 1H), 7.91-7.82 (m, 2H), 7.69-7.52 (m, 4H). ¹³C NMR (CDCl₃, 100 MHz): δ 176.7, 174.2, 145.9, 135.3, 134.5, 134.2, 132.9, 132.5, 127.8, 127.6, 126.4, 125.0. HRMS (ESI-ion trap, m/s) calcd for C₁₆H₈N₃O₂ClNa, calcd 375.9698, found 375.9696. **1-(4-iodophenyl)-1H-naphtho[2,3-d][1,2,3]triazole-4,9-dione**

(31): Beige solid (46%). mp = 251-254 °C. ¹H NMR (CDCl₃, 400 MHz): δ 8.39 (dd, *J* = 7.6, 1.6 Hz, 1H), 8.23 (dd, *J* = 7.6, 1.6 Hz, 1H), 7.98 (d, *J* = 8.4Hz, 2H), 7.90-7.81 (m, 2H), 7.52(d, *J* = 8.4 Hz, 2H). ¹³C NMR (CDCl₃, 100 MHz): δ 177.0, 174.4, 146.2, 138.7, 135.5, 134.8, 133.4, 133.2, 128.0, 127.9, 126.7, 97.0. HRMS (ESI-ion trap, m/s) calcd for C₁₆H₈N₃O₂ClNa, calcd 375.9698, found 375.9696.

1-pentyl-1H-naphtho[2,3-d][1,2,3]triazole-4,9-dione (3n): Yellow solid (49%). mp = 88-90 °C. ¹H NMR (CDCl₃, 400 MHz): δ 8.33 (dd, J = 6.8, 1.6 Hz, 1H), 8.24 (dd, J = 7.2, 1.6 Hz, 1H), 7.86-7.82 (m, 2H), 4.87 (t, J = 7.2 Hz, 2H), 2.06-1.99 (q, J = 7.2 Hz 2H), 1.43-1.36 (m, 4H), 0.93 (t, J = 7.2 Hz, 3H). ¹³C NMR (CDCl₃, 100 MHz): δ 176.7, 175.3, 145.4, 135.0, 134.2, 133.2, 132.7, 127.7, 127.2, 50.5, 29.6, 28.3, 21.9, 13.7. HRMS (ESI-ion trap, m/s) calcd for C₁₆H₈N₃O₂ClNa, calcd 292.1062, found 292.1054. 1-decyl-1H-naphtho[2,3-d][1,2,3]triazole-4,9-dione (30): Beige solid (53%). mp = 88-90 °C. ¹H NMR (CDCl₃, 400 MHz): δ 8.31 (dd, J = 6.8, 1.6 Hz, 1H), 8.22 (dd, J = 7.2, 1.6 Hz, 1H), 7.88-7.80 (m, 2H), 4.87 (t, J = 7.2 Hz, 3H), 2.06-1.99 (m, 2H), 1.43-1.25 (m, 14H), 0.88 (t, J = 6.4 Hz, 3H). ¹³C NMR (CDCl₃, 100 MHz): δ 176.6, 175.2, 145.3, 135.0, 134.1, 133.1, 127.5, 127.1, 50.5, 31.6, 29.8, 29.2, 29.0, 28.7, 26.1, 22.4, 13.9. HRMS (ESIion trap, m/s) calcd for $C_{20}H_{25}N_3O_2Na$, calcd 362.1844, found 362.1839.

benzyl-1H-naphtho[**2**,**3**-*d*][**1**,**2**,**3**]triazole-4,9-dione (**3**p): Beige solid (60%). mp = 119-123 °C. ¹H NMR (CDCl₃, 400 MHz): δ 8.33 (dd, *J* = 7.2, 2.0 Hz, 1H), 8.23(dd, *J* = 7.2, 1.2 Hz, 1H), 7.89-7.75 (m, 2H), 7.52 (dd, *J* = 8.0, 2.0 Hz, 2H), 7.38-7.308 (m, 3H). ¹³C NMR (CDCl₃, 100 MHz): δ 176.7, 175.3, 145.6, 135.1, 134.2,

128.6, 128.9, 127.8, 127.3, 123.5, 53.7. HRMS (ESI-ion trap, m/s) calcd for C₁₆H₈N₃O₂ClNa, calcd 312.0749, found 312.0743. **1-(4-azidophenyl)-1H-naphtho[2,3-d][1,2,3]triazole-4,9-dione (3q)**: Yellow solid (59%). mp = 172-176 °C. ¹H NMR (CDCl₃, 400 MHz): δ 8.37 (dd, *J* = 7.6, 1.6 Hz, 1H), 8.22 (dd, *J* = 7.6, 1.6 Hz, 1H), 7.89-7.80 (m, 2H), 7.77 (d, *J* = 9.2 Hz, 2H), 7.26 (d, *J* = 9.2 Hz, 2H). ¹³C NMR (CDCl₃, 100 MHz): δ 176.8, 174.2, 145.8, 142.7, 135.2, 134.5, 133.0, 132.9, 127.7, 127.6, 126.5, 119.6. HRMS (ESI-ion trap, m/s) calcd for C₁₆H₈N₆O₂, calcd 316.0709, found 316.0711.

1-(3-azidophenyl)-1*H***-naphtho**[**2**,**3**-*d*][**1**,**2**,**3**]triazole-4,9-dione (**3r**): Beige solid (57%). mp = 135-138 °C. ¹H NMR (CDCl₃, 400 MHz): δ 8.38 (dd, *J* = 7.2, 1.2 Hz, 1H), 8.23 (dd, *J* = 7.6, 1.6 Hz, 1H), 7.90-7.81 (m, 2H), 7.63 (t, *J* = 8.0 Hz, 1H), 7.55-7.522 (m, 1H), 7.44 (t, *J* = 2.4 Hz, 1H), 7.31-7.28 (m, 1H). ¹³C NMR (CDCl₃, 100 MHz): δ 176.7, 174.1, 145.9, 141.5, 136.4, 135.2, 134.5, 133.0, 132.9, 130.5, 127.7, 121.3, 121.1, 115.9. HRMS (ESI-ion trap, m/s) calcd for C₁₆H₈N₆O₂, calcd 316.0709, found 316.0711.

6-methoxy-1-(3-methoxyphenyl)-1H-naphtho[2,3-

d][1,2,3]triazole-4,9-dione (3s): Yellow solid. mp = 148-151 °C. ¹H NMR (CDCl₃, 400 MHz): δ 8.22 (d, *J* = 8.8 Hz, 1H), 7.55 (d, *J* = 2.8 Hz, 1H), 7.42 (t, *J* = 8.4 Hz, 1H), 7.23-7.18 (m, 3H), 7.06 (dd, *J* = 8.8, 2.8 Hz, 1H), 3.88 (s, 3H), 3.82 (s, 3H). ¹³C NMR (CDCl₃, 100 MHz): δ 176.2, 174.1, 164.5, 160.0, 146.1, 136.1, 135.3, 133.3, 130.1, 129.9, 126.2, 120.7, 117.1, 116.7, 111.7, 110.7, 56.0, 55.7.

5-nitro-1-(3,4,5-trimethoxyphenyl)-1H-naphtho[2,3-

d][1,2,3]triazole-4,9-dione (3t): Yellow sticky mass. The isomers are inseparable. ¹HNMR was attached in supporting information for reference. ¹H NMR (CDCl₃, 400 MHz): δ 8.37 (d, J = 8.0 Hz, 1H), 8.16 (t, J = 14.4 Hz, 1H), 7.96-7.85 (m, 2H), 7.75-7.71 (m, 1H), 6.94 (s, 1H), 6.41 (s, 1H), 3.89-3.77 (m, 11H).

1,7-bis(3,4,5-trimethoxyphenyl)benzo[1,2-d:4,5-

d']bis([1,2,3]triazole)-4,8(1H,7H)-dione (5a): Beige solid (62%). mp = 256-258 °C. ¹H NMR (CDCl₃, 400 MHz): δ 6.90 (s, 2H), 3.93 (s, 3H), 3.89 (s, 6H). ¹³C NMR (CDCl₃, 100 MHz): δ 170.0, 163.5, 153.4, 146.1, 140.1, 134.0, 130.0, 102.9, 61.0, 56.51. HRMS (ESI-ion trap, m/s) calcd for C₁₆H₈N₆O₂, calcd 545.1397, found 545.1393.

1,7-bis(4-methoxyphenyl)benzo[1,2-d:4,5-

d']bis([1,2,3]triazole)-4,8(1H,7H)-dione (5b): Yellow solid (57%). mp = 230-232 °C. ¹H NMR (CDCl₃, 400 MHz): δ 7.56 (d, *J* = 9.2 Hz, 2H), 7.04 (d, *J* = 8.8 Hz, 2H), 3.88 (t, 3H). ¹³C NMR (CDCl₃, 100 MHz): δ 170.0, 163.8, 161.4, 146.1, 133.8, 127.5, 126.4, 114.4, 55.6. HRMS (ESI-ion trap, m/s) calcd for C₁₆H₈N₆O₂, calcd 425.0974, found 425.0969.

1,7-bis(2,4-dimethylphenyl)benzo[1,2-d:4,5-

d']bis([1,2,3]triazole)-4,8(1H,7H)-dione (5c): Beige solid (60%). mp = 157-159 °C. ¹H NMR (CDCl₃, 400 MHz): δ 7.18(m, 3H), 2.39 (s, 3H), 2.04 (s, 3H). ¹³C NMR (CDCl₃, 100 MHz): δ 170.0, 163.6, 145.9, 141.7, 134.8, 133.9, 131.9, 131.5, 127.6, 126.2, 21.2, 17.2.

Acknowledgements

We thank the MOST of Taiwan for financial support. We thank the Center for Research Resources and Development of Kaohsiung Medical University for providing the service of NMR 400MHz-JEOL.

Notes and References

ARTICLE

- (a) A. J. Kochanowska-Karamyan and M. T. Hamann, *Chem. Rev.*, 2010, **110**, 4489; (b) C. L. Sun, H. Li, D.-G. Yu, M. Yu, X. Zhou, X.-Y. Lu, K. Huang, Z.-B. Zheng and J. Shi, *Nat. Chem.*, 2010, **2**, 1044; (c) S. L. Schreiber, *Science* 2000, **287**, 1964; (d) H. Wamhoff, In Comprehensive Heterocyclic Chemistry; Katritzky, A. R., Rees, C. W., Eds.; Pergamon: Oxford, 1984; Vol. 5, pp 669; (e) M. Lautens, W. Klute and W. Tam, *Chem. Rev.*, 1996, **96**, 49.
- 2 (a) J. P. Lin, F. H. Zhang and Y. Q. Long, Org. Lett., 2014, 16, 2822; (b) R. S. Lewis, M. F. Wisthoff, J. Grissmerson and W. J. Chain, Org. Lett., 2014, 16, 3832; (c) K. B. Manjappa, W. F. Jhang, S. Y. Huang and D. Y. Yang, Org. Lett., 2014, 16, 5690; (d) C. Allais, J. M. Grassot, J. Rodriguez and T. Constantieux, Chem. Rev., 2014, 114, 10829.
- 3 (a) D. B. Ramachary, A. B. Shashank and S. Karthik Angew. Chem., Int. Ed., 2014, 53, 10420; (b) A. B. Shashank, S. Karthik, D. B. Ramachary and R. Madhavachary, Chem. -Eur. J., 2014, 20, 16877; (c) D. B. Ramachary and A. B. Shashank, Chem. -Eur. J. 2013, 19, 13175; (d) G. C. Senadi, W.-P. Hu, S. S. K. Boominathan and J.-J.Wang, Adv. Syn. Catal., 2013, 355, 3679.
- 4 (a) M. Belkheira, D. E. Abed, J.-M. Pons and C. Bressy, *Chem. -Eur. J.*, 2011, **17**, 12917; (b) D. K. J. Yeung, T. Gao, J. Huang, S. Sun, H. Guo and J. Wang, *Green Chem.*, **2013**, *15*, 2384; (c) W. Li, Z. Du, J. Huang, Q. Jia, K. Zhang and J. Wang, *Green Chem.*, 2014, **16**, 3003.
- 5 (a) L. J. T. Danence, Y. Gao, M. Li, Y. Huang and J. Wang, *Chem. -Eur. J.*, 2011, **17**, 3584; (b) W. Li, Q. Jia, Z. Du and J. Wang, *Chem. Commun.*, 2013, **49**, 10187; (c) Q. Zhang, J. P. Shrestha and C. W. T. Chang, *Tetrahedron Lett.*, 2014, **55**, 1839 (cited therein).
- 6 A. C. Bédard and S. K. Collins, Org. Lett., 2014, 16, 5286.
- 7 (a) J. P. Shrestha and C. W. T. Chang, *Bioorg. Med. Chem. Lett.*, 2013, 23, 5909; (b) K. S. Babu, X.-C. Li, M. R. Jacob, Q.
 Zhang, S. I. Khan, D. Ferreira and A. M. Clark, *J. Med. Chem.* 2006, 49, 7877.
- 8 (a) M. S. Wrighton, *Science*, 1986, 231, 32; (e) M. K. Dhaon, S. R. Lehrman, D. H. Rich, J. A. Engelke and J. W. Suttie, *J. Med. Chem.*, 1984, 27, 1196; (b) D. R. Buckle, H. Smith, B. A. Spicer and J. M. Tedder, *J. Med. Chem.*, 1983, 26, 714. (c) S. Inayama, K. Mamoto, T. Shibata and T. Hirose, *J. Med. Chem.*, 1976, 19, 433.
- 9 (a) B. H. Rotstein, S. Zaretsky, V. Rai and A. K. Yudin, *Chem. Rev.*, 2014, **114**, 8323; (b) E. D. Anderson, A. S. Duerfeldt, K. Zhu, C. M. Glinkerman and D. L. Boger, *Org. Lett.*, 2014, **16**, 5084.
- 10 H. Duan, S. Sengupta, J. L. Petersen, N. G. Akhmedov and X. Shi, J. Am. Chem. Soc., 2009, **131**, 12100.
- 11 X. Ye, Z. He, T. Ahmed, K. Weise, N. G. Akhmedov, J. L. Petersen and X. Shi, *Chem. Sci.*, 2013, **4**, 3712.
- 12 A. V. Gulevich and V. Gevorgyan, Angew. Chem., Int. Ed., 2013, **52**, 1371.
- (a) K. Mantelingu, Y. Lin and D. Seidel, *Org. Lett.*, 2014, 16, 5910; (b) H. Haneda, S. Eda, M. Aratani and T. Hamura, *Org. Lett.*, 2014, 16, 286; (c) L. C. Fang and R. P. Hsung, *Org. Lett.*, 2014, 16, 1826.
- 14 (a) J. K. Vandavasi, W.-P. Hu, G. C. Senadi, S. S. K. Boominathan, H. Y. Chen and J.-J. Wang, *Eur. J. Org.*

Chem., 2014, **2014**, 6219; (b) S. S. K. Boominathan, W.-P. Hu, G. C. Senadi, J. K. Vandavasi and J.-J. Wang, *Chem. Commun.*, 2014, **51**, 6726; (c) C. Y. Chen, W.-P. Hu, P. C. Yan, G. C. Senadi and J.-J. Wang, *Org. Lett.*, 2013, **15**, 6116; (d) C. Y. Chen, W.-P. Hu, M. C. Liu, P. C. Yan, J.-J. Wang and M. I. Chung, *Tetrahedron*, 2013, **69**, 9735; (e) J. K. Vandavasi, W.-P. Hu, H. Y. Chen, G. C. Senadi, C. Y. Chen and J.-J. Wang, *Org. Lett.*, 2012, **14**, 3134; (f) W. C. Lee, H. C. Shen, W.-P. Hu, W. S. Lo, C. Murali, J. K. Vandavasi and J.-J. Wang, *Adv. Synth. Catal.*, 2012, **354**, 2218.

15 CCDC numbers for the compounds **3f** and **5b** are 1409273-1409274.