Green Chemistry

Accepted Manuscript



This is an *Accepted Manuscript*, which has been through the Royal Society of Chemistry peer review process and has been accepted for publication.

Accepted Manuscripts are published online shortly after acceptance, before technical editing, formatting and proof reading. Using this free service, authors can make their results available to the community, in citable form, before we publish the edited article. We will replace this Accepted Manuscript with the edited and formatted Advance Article as soon as it is available.

You can find more information about *Accepted Manuscripts* in the **Information for Authors**.

Please note that technical editing may introduce minor changes to the text and/or graphics, which may alter content. The journal's standard <u>Terms & Conditions</u> and the <u>Ethical guidelines</u> still apply. In no event shall the Royal Society of Chemistry be held responsible for any errors or omissions in this *Accepted Manuscript* or any consequences arising from the use of any information it contains.



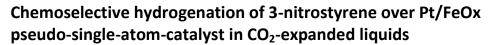
www.rsc.org/greenchem

ARTICLE

Received 00th January 20xx, Accepted 00th January 20xx

DOI: 10.1039/x0xx00000x

www.rsc.org/



Gang Xu,^{a,b} Haisheng Wei,^b Yujing Ren,^b Jianzhong Yin,^{*a} Aiqin Wang,^{*b} and Tao Zhang^b

Chemoselective hydrogenation of substituted nitroarenes containing two reducible groups in one molecule is a highly desired approach to the synthesis of functionalized anilines. To make this process environmentally benign, we used pseudo-single-atom-catalyst Pt/FeOx and investigated the reaction in supercritical CO₂ and CO₂-expanded toluene. The results showed that supercritical CO₂ afforded excellent selectivity but low reactivity due to the limit of substrate solubility in the reaction medium. By contrast, when the reaction proceeded in CO₂ expanded toluene, both the conversion of 3-nitrostyrene and the selectivity of 3-vinylaniline reached above 95% under optimum conditions while the organic tolune amount could be reduced by 90% comparied to that without CO₂. The thermodynamic calculations revealed that the solubility of H₂ increased while the viscosity of the reaction system decreased with the CO₂ pressure, which facilitated the mass transfer and therefore increased the reaction rate meanwhile kept the selectivity at a high level.

Introduction

Functionalized anilines are important intermediates for the production of agrochemicals, pharmaceuticals, dyes, and pigments.^{1, 2} They are typically synthesized by reduction of the corresponding substituted nitroarenes. Different from simple nitroarene molecule (e.g., nitrobenzene) whose reduction is easily implemented through catalytic hydrogenation over Group VIII metal catalysts (e.g., Raney Ni, Pt, etc.),³ chemoselective hydrogenation of substituted niroarenes, especially those containing two or more reducible groups (e.g., C=C, C=C, C=N, etc.), is still a challenging topic.⁴ Currently, the commercial production of functionalized anilines containing these highly reducible groups is accomplished through noncatalytic methods using a stoichiometric amount of iron, tin, or other reducing reagents,⁵ which produces a large amount of solid wastes and brings about serious environmental issues. Therefore, there is a strong incentive to develop an environmentally benign approach to the manufacture of functionalized anilines. Indeed, in the past decade, many encouraging attempts have been made towards the chemoselective hydrogenation of substituted nitroarenes.⁶⁻¹⁴ For example, Corma et al. reported gold nanoparticles supported on TiO₂ or Fe₂O₃ served as a highly chemoselective

^{b.} State Key Laboratory of Catalysis, Dalian Institute of Chemical Physics, Chinese Academy of Sciences, Dalian 116023, China. E-mail: <u>aqwang@dicp.ac.cn</u>; toozhana@dicp.ac.cn

⁺ Footnotes relating to the title and/or authors should appear here. Electronic Supplementary Information (ESI) available: [details of any supplementary information available should be included here]. See DOI: 10.1039/x0xx00000x catalyst for hydrogenation of substituted nitroarenes, giving rise to > 95% selectivity at nearly 100% conversion for a variety of substrates.⁶ After that, many gold and silver nanocatalysts with tunable nanostructures and particle sizes were investigated for this reaction,⁷⁻¹⁰ and in most cases good to excellent chemoselectivity could be obtained. However, either gold or silver had a poor capability for H₂ activation,¹¹ which led to at least one order of magnitude lower activity than Ptgroup metal catalysts. For that reason, interest is steered towards the modification of supported Pt catalysts, e.g., through alloying Au with a minor amount of Pt,¹² or via strengthening the interaction between Pt and the underneath support by elevating the reduction temperature.¹³ As a result, both high activity and chemoselectivity could be obtained over these modified Pt catalysts, although these modifications inevitably led to loss of some intrinsic activities of the Pt catalysts.

In 2011 we reported a single-atom-catalyst (SAC) where all the Pt species are dispersed as single atoms such that the utilization of Pt in reactions is ideally 100%.¹⁵ Using this strategy, we recently synthesized FeOx supported Pt SAC and pseudo-SAC and then used them for chemoselective hydrogenation of substituted nitroarenes. To our delight, the Pt/FeOx SAC and pseudo-SAC afforded a turnover frequency (TOF) of 1500 h⁻¹ and a selectivity close to 99% in the chemoselective hydrogenation of 3-nitrostyrene to 3aminostyrene,¹⁶ which was the best result reported so far. This exciting result motivated us to further explore the reactions catalysed by SAC and pseudo SAC, in particular regarding the environmental friendliness of the reaction.

One important factor to be considered is the solvent, which is well known to affect both the performance of the catalyst and the greenness of the process.¹⁷ Indeed, solvents

(AL SOCIETY **CHEMISTRY**

^{a.} State Key Laboratory of Fine Chemicals, School of Chemical Machinery, Dalian University of Technology, Dalian 116024, China. E-mail: jzyin@dlut.edu.cn

ARTICLE

have become one of the major contributors to industrial waste streams. In the above reviewed chemoselective hydrogenation reactions, organic solvents (toluene, ethanol, etc.) were always used in a high solvent/substrate volume ratio (typically > 500). To make the process greener, partly or complete replacement of organic solvents by environmentally benign solvents is thus highly desirable. Among others, CO₂-expanded liquids (also called gas expanded liquids, GXLs) offers prominent advantages due to greatly reduced solvent amount and tunable solvent properties in a wide range.¹⁸⁻²⁷ In earlier studies, Yoshida et al. investigated the hydrogenation of nitrostyrene in CO₂-expanded ethanol and toluene at 323 K over Pt/TiO₂.²⁸ but either the conversion or the selectivity was not satisfactory (< 50%), probably due to the intrinsic nature of Pt/TiO₂.

In the present work, we for the first time report the performance of pseudo SAC Pt/FeOx for chemoselective hydrogenation of 3-nitrostyrene in CO₂-expanded toluene. To our delight, both high conversion and excellent selectivity (>95%) were obtained while the toluene amount was decreased by 90% in comparison with earlier reports, thus demonstrating a green and atom-economic route for the production of functionalized anilines.

Experimental section

Preparation of catalysts

The Pt/FeOx pseudo-single-atom-catalyst was prepared as reported previously.¹⁶ In brief, 0.15 ml of an aqueous solution of chloroplatinic acid (H₂PtCl₆·6H₂O, 7.59×10⁻² mol/L) was added to 20 ml of an aqueous solution of ferric nitrate (Fe(NO₃)₃·9H₂O, 1 mol/L), and the resulting mixture was added dropwise to 60 ml of an aqueous solution of sodium carbonate (1 mol/L) while vigorous stirring at 50 °C for 3 h. The pH value of the mixture was maintained at 8. After further aging for 3 h at 50 °C, the precipitate was recovered by filtration and washing, and then dried at 60 °C overnight, calcined at 400 °C in air for 5 h, and reduced at 250 °C in 10 % H₂/N₂ for 0.5 h to obtain the pseudo-SAC Pt/FeOx catalyst with Pt loading of 0.08 wt%.

For comparison, Pt/SiO₂, Pt/Al₂O₃, and Pt/TiO₂ were prepared with an incipient wetness impregnation method, followed by the same calcination and reduction treatments as that for Pt/FeOx, except for Pt/TiO₂ which was reduced in H₂ at 450 °C for 3 h. The Pt loadings in all the samples were kept at 0.08 wt%.

Hydrogenation reaction test

The chemoselective hydrogenation of 3-nitrostyrene was carried out in a 15 ml stainless steel autoclave equipped with glass undersleeve and pressure control system. For each reaction, 0.1 g of catalyst, 0.5 mmol of 3-nitrostyrene, and 0.5 ml toluene were loaded into the reactor, and then the reactor was sealed and flushed with 1 MPa H_2 for 5 times. After that, the reactor was charged with H_2 until 3 MPa, and then CO₂ was filled into the reactor, the mixture was heated to 40 °C in a water bath with a magnetic stirrer

Page 2 of 7

to initiate the reaction. The H_2 pressure decreased gradually during the reaction as a result of hydrogenation. After reaction, the

product was analyzed by GC-MS. Calculation of the system viscosity

The viscosity of the liquid phase in equilibrium with CO_2 is predicted using Grunberg and Nissan equation ²⁹⁻³¹

$$ln \eta_m = \sum m_i ln(\eta_i) + \sum \sum_{i \neq j} \omega_i \omega_j G_{ij}$$
(1)

 η_m — mixture viscosity (mPa·s).

 m_i — mass fraction of component *i* which is calculated by the PR-BM equation described in supporting information.

 η_i — viscosity of pure component *i* at the system conditions. G_{ii} — interaction parameter.

For nonpolar mixtures, a simplified Arrhenius relation is $\mathsf{used:}^{^{32}}$

$$\ln \eta_m = \sum m_i \ln(\eta_i) \tag{2}$$

For pure toluene, the General DIPPER equation³³ is used:

$$ln(\eta) = C_1 + C_2/T + C_3 lnT + C_4 T^{C_5}$$
(3)

T — Temperature (K).

The coefficients are taken from DIPPER database and listed as follows:

	parameters				
component	C_1	<i>C</i> ₂	C_3	C_4	C_5
C ₇ H ₈	-219.172	6805.7	37.542	-0.06085	1

For pure CO_2 or H_2 , the Jossi–Stiel–Thodos empirical correlation ³⁴ is used:

 $[(\eta - \eta^*)\varepsilon + 10^{-4}]^{1/4} = 0.10230 + 0.023364\rho_{ri} + 0.058533\rho_{ri}^2$ $-0.040758\rho_{ri}^3 + 0.0093324\rho_{ri}^4 \qquad (4)$

$$\varepsilon = \left(\frac{T_{ci}}{M_{wi}^3 P_{ci}^4}\right)^{1/6}$$
$$\eta^* = \frac{34 \times 10^{-5} T_{ri}^{0.94}}{2}$$

 η^* — viscosity in the normal pressure (0.1–5 bar).

 ρ_{ri} — reduced density, $\rho_{ri} = \rho_i / \rho_{ci}$.

 ho_i — density of pure component *i* at the system conditions.

 ho_{ci} — critical density.

 T_{ci} — critical temperature.

 M_{wi} — molar mass.

$$P_{ci}$$
 — critical pressure.

 T_{ri} — reduced temperature, $T_{ri} = T/T_{ci}$.

Results and discussion

Solvent effect

As we reported in previous work,¹⁶ the employment of pseudo-SAC resulted in both exceptionally high activity and selectivity for the chemoselective hydrogenation of 3-nitrostyrene in toluene. Nevertheless, the solvent to substrate molar ratio was pretty high (around 1000). In order to make

the process more environmentally friendly, we firstly investigated the reaction in supercritical CO₂ without any addition of organic solvent. As shown in Fig.1, the conversion of 3-nitrostyrene increased with the CO₂ pressure while the selectivity remained essentially unchanged, at approximately 98%, demonstrating that the pseudo-SAC was a highly selective catalyst whatever the solvent used. When the total pressure was 11.6 MPa and the H₂ partial pressure was 2.0 MPa, the 3-nitrostyrene conversion attained 61.9% and the selectivity of 3-vinylstyrene was 98.2%. In order to explain the increasing trend of the substrate conversion with CO₂ pressure, we further measured the 3-nitrostyrene solubility in supercritical CO₂, and the experimental details were described in supporting information. As shown in Fig. S1-3 and Fig. 2, the solubility of 3-nitrostyrene in scCO₂ increased with the CO₂ pressure but decreased with the reaction temperature. At the reaction temperature of 50 $^{\circ}$ C and the CO₂ pressure of 10.3 MPa, all the substrate (0.5 mmol 3-nitrostyrene) could be completely dissolved in scCO₂. Then with a further increase of the CO_2 pressure, more 3-nitrostyrene and $H_2\xspace$ could be dissolved in the $scCO_2$ such that the reaction rate was increased.

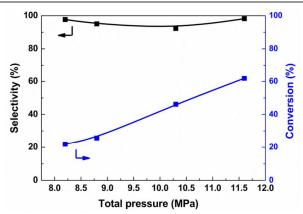


Fig. 1 Influence of total pressure on the conversion of 3-nitrostyrene and the selectivity of 3-vinylaniline for the hydrogenation of 3-nitrostyrene in supercritical CO₂. Reaction conditions : 0.5 mmol 3-nitrostyrene, 0.1 g catalyst, 2 MPa H₂ pressure, 50 °C, 60 min.

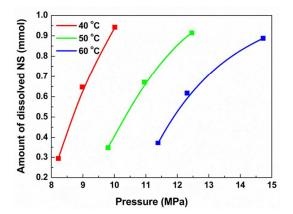


Fig. 2 The solubility of 3-nitrostyrene in supercritical CO_2 at different pressures and temperatures.

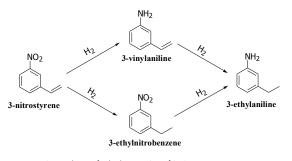
ARTICLE

Although scCO₂ provided a good reaction medium for the chemoselective hydrogenation of 3-nitrostyrene in terms of selectivity, the reaction rate was not satisfactory yet. Therefore, we subsequently investigated the reaction in GXLs, another type of environmentally benign solvents. Three types of GXLs were employed, including CO2-expanded toluene, ethanol, and tetrahydrofuran (THF). In all cases, the organic solvent volume was 0.5 ml, that is, it was reduced by 90% in comparison with our previous report.¹⁶ The reaction was carried out at a milder condition: 40 $^{\circ}$ C, 3 MPa H₂ and the total pressure of 10 MPa. As shown in Table 1, when the reaction proceeded in CO₂-expanded toluene, the conversion of 3nitrostyrene was 85.9% that was significantly increased in comparison with that in scCO2. At the meanwhile, the selectivity of 3-vinylaniline was 96.2%, again demonstrating the high chemoselectivity of pseudo-SAC. By contrast, in the CO₂-expanded ethanol, both the conversion and the selectivity were relatively lower, while in the CO2-expanded THF the conversion attained 100% and the selectivity was 84.5% under the same reaction conditions. Considering that the target product 3-vinylaniline was an intermediate in the whole hydrogenation process and it was susceptible to further hydrogenation to the unwanted byproduct 3-ethylaniline (over-hydrogenation, see Scheme 1) at the full conversion of the substrate, we reduced the reaction time to 40 min to ensure that the substrate was not converted completely. In this case, the selectivity of 3-vinylaniline was 94.7% at the substrate conversion of 79.6% in CO₂-expanded THF. Clearly, the CO2-expanded THF offered better substrate conversion while slightly less selectivity than CO₂-expanded toluene. The result indicates that the solvent nature indeed imposed significant effect on the catalytic performance. As shown in Fig. S4, the solubility of CO_2 in the three solvents as well as the volume expansion follows the order of x_{CO2} (THF) > x_{CO2} (Toluene) > x_{CO2} (ethanol). According to this order, CO_2 in THF offers the best environment to facilitate mass transfer associated with the volume expansion, thus leading to the improved reaction rate. Therefore the conversion of 3nitrostyrene in CO₂-expanded THF was the highest. Nevertheless, in terms of chemoselectivity, CO2-expanded toluene appeared as the best solvent among the three GXLs, and it behaved much better than scCO₂ regarding the reaction rate, therefore we subsequently optimized the reaction conditions by tuning the pressure and temperature in CO2expanded toluene.

Table. 1 Influence of solvents on conversion of 3-nitrostyrene and product selectivity.					
Selectivity (%)					
Solvent	Conv. (%)	3-vinylaniline	3-	3-	
			ethylnitrobenzene	ethylaniline	
CO ₂ +toluene	85.9	96.2	0.5	3.3	
CO ₂ +ethanol	50.2	84.9	6.0	9.1	
CO ₂ +THF	100.0	84.5	0.2	15.3	
$CO_2 + THF^a$	79.6	94.7	1.4	3.7	

Reaction conditions : 0.5 mmol 3-nitrostyrene, 0.1 g catalyst, 40 ^{o}C , 3 MPa H_2, organic solvent 0.5 ml, total pressure 10 MPa, 60 min. a 40 min.

Green Chemistry Accepted Manuscrip



Scheme 1 Reaction pathways for hydrogenation of 3-nitrostyrene.

Optimization of reaction conditions

Influence of pressure. It is well known that the properties of CO₂-expanded liquids are dependent on CO₂ pressure, and thereby the reaction conversion and selectivity are tunable by merely adjusting CO₂ pressure. Fig. 3 depicts the effect of total pressure (H₂ pressure was kept at 2 or 3 MPa while CO₂ pressure was altered) at a reaction temperature of 40 °C. When H₂ pressure was kept at 2 MPa (Fig. 3a), the conversion of 3-nitrostyrene presented a volcano-shape dependence on the total pressure; it first went up and reached the maximum of 52% at 10 MPa and then went down. On the other hand, the selectivity to 3-vinylaniline kept at a high level (~ 98%) over the whole pressure range. When H₂ pressure was increased to 3 MPa (Fig. 3b), the conversion curve presented the similar trend with that at 2MPa H_2 , but the reaction rate was enhanced greatly due to the increased H_2 pressure such that the conversion of 3-nitrostyrene reached 100% in the total pressure range of 6-9 MPa. Upon the full conversion of the substrate being reached, over-hydrogenation took place leading to the lower selectivity than that at 2 MPa H₂. It is interesting to observe that the selectivity of 3-vinylstyrene increased monotonically with the total pressure (also CO₂ pressure) at 2 MPa H₂, which suggests that CO₂ may interact with the amino group of the target product so as to facilitate the desorption of 3-vinylaniline and avoid its further hydrogenation to 3-ethylaniline.³⁵ On the other hand, the decrease of the substrate conversion when the total pressure surpassed 10 MPa was due to the dilution effect of CO₂. In either 2 MPa or 3 MPa H_2 , it can be seen that the optimum pressure was 10 MPa at which the selectivity (> 95%) reached promising values.

In addition to CO_2 pressure, the H₂ pressure in the system also affects the solubility of H₂ in the CO_2 -expanded toluene based on Henry's law, thereby leads to the change in both conversion and selectivity. Fig. 4 illustrates the effect of H₂ pressure on the conversion and selectivity by keeping the total pressure of 10 MPa. As expected, the conversion increased with the H₂ pressure while the selectivity decreased as a result of the occurrence of complete hydrogenation reaction. The optimum H₂ pressure appeared to be 3.5 MPa at which both conversion and selectivity were greater than 90%.

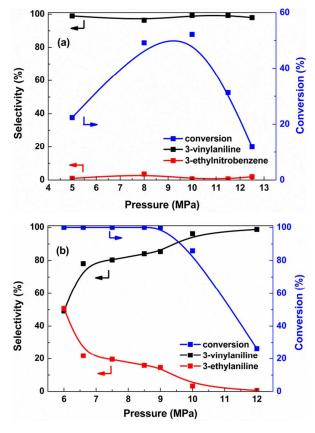


Fig. 3 Influence of total pressure on the conversion of 3-nitrostyrene and the product selectivity. Reaction conditions: 0.5 mmol 3-nitrostyrene, 0.1 g catalyst, 40 $^{\circ}$ C, 0.5ml toluene, 60 min. (a) 2 MPa H₂ (b) 3 MPa H₂.

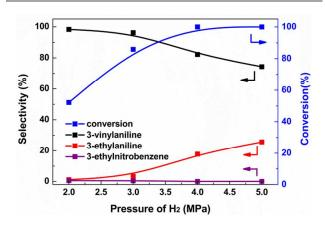


Fig. 4 Influence of pressure of H_2 on the conversion of 3-nitrostyrene and the product selectivity. Reaction conditions: 0.5mmol 3-nitrostyrene, 0.1 g catalyst, 40 $^{\circ}$ C, toluene 0.5 ml, total pressure 10 MPa, 60 min.

Influence of reaction time and temperature. The effects of reaction time and temperature are shown in Table 2 and Fig. 5, respectively. As expected, with an increase of the reaction time, the conversion of 3-nitrostyrene increased while the selectivity of 3-vinylaniline remained almost unchanged. At the reaction time of 60 min, the conversion and selectivity reached 85.9% and 96.2%, respectively. For the effect of reaction temperature, to our delight, the conversion increased rapidly

when the reaction temperature was raised from 30 to 60 $^{\circ}$ C while the selectivity of 3-vinylaniline decreased only slightly from 97.6% to 94.2%. At the optimum temperature of 50 $^{\circ}$ C, the conversion and the selectivity reached 97.8% and 96.0%, respectively. Such a high level is comparable to that obtained in pure toluene solvent (5 ml toluene corresponding to solvent/substrate of 1000),¹⁶ but in our present GXL conditions, the organic solvent was reduced by 90%.

 Table. 2
 Influence of reaction time on the conversion of 3-nitrostyrene and the product selectivity.

Time (min)	Conversion (%)	3- vinylaniline	Selectivity (%) 3- ethylnitrobenzene	3-ethylaniline
20	13.9	97.4	1.6	1.0
30	25.2	98.7	0.9	0.4
40	75.3	95.3	0.9	3.8
60	85.9	96.2	0.5	3.3

Reaction conditions : 0.5 mmol 3-nitrostyrene, 0.1 g catalyst, 0.5 ml toluene, 40 $^\circ C$, 3 MPa H_2, total pressure 10 MPa.

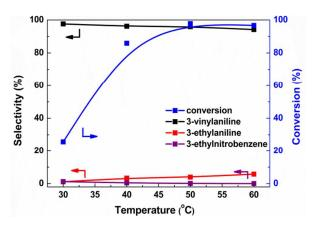


Fig. 5 Influence of temperature on the conversion of 3-nitrostyrene and the product selectivity. Reaction conditions: 0.5 mmol 3-nitrostyrene, 0.1 g catalyst, 3 MPa H₂, toluene 0.5 ml, total pressure 10 MPa, 60 min.

Comparison of different catalysts

From the above result one can see that the FeOxsupported Pt pseudo-single-atom catalyst showed very high (>95%) selectivity towards 3-vinylaniline either in scCO₂ or CO2-expanded toluene. In order to demonstrate the unique property of Pt/FeOx support, we prepared other three different supported Pt catalysts with the same Pt loading as that for Pt/FeOx, including Pt/SiO₂, Pt/Al₂O₃ and Pt/TiO₂. The catalytic performances of these catalysts for the hydrogenation of 3-nitrostyrene were compared under identical reaction conditions. As shown in Table 3, both Pt/SiO₂ and Pt/Al_2O_3 catalysts were poorly selective toward the formation of 3-vinylaniline, while Pt/TiO₂ was highly selective but poorly active. Among the catalysts investigated, only Pt/FeOx catalyst showed both high activity and selectivity. Apparently, the support nature affects significantly the catalytic performance of Pt thereon, with the reducible support more selective towards this reaction³⁶. Based on our previous study on the Pt/FeOx single-atom catalyst¹⁶, NO₂group was preferentially adsorbed on the interface between Pt and the FeOx support, and the electron transfer from Pt to the underlying FeOx support made Pt centers positively charged. The excellent activity and selectivity could be attributed to the isolated and positively charged Pt centers, which limit the hydrogenation of C=C bond to the maximum extent.

Table. 3 Performances of different catalysts in the hydrogenation of 3-nitrostyrene				
		Selectivity (%)		
Catalyst	Conv. (%)	3-	3-	3-
		vinylaniline	ethylnitrobenzene	ethylaniline
Pt/FeOx	97.8	96.0	3.9	0.1
Pt/SiO ₂	79.4	48.8	19.8	31.4
Pt/Al_2O_3	10.3	23.6	76.4	0
Pt/TiO ₂	49.7	98.3	1.2	0.5

Reaction conditions: 0.5 mmol 3-nitrostyrene, 0.1 g catalyst, 0.5 ml toluene, 50 $^\circ C$, 3 MPa H_2, total pressure 10 MPa, 60 min.

Thermodynamic calculation

In order to provide an insightful understanding of the reaction behaviour in GXL, we performed thermodynamic calculations of the volume expansion ($\Delta V/V$) and the viscosity change with the CO₂ pressure. As shown in Fig. 6, the volume of the reaction mixture gradually expanded with an increase of the CO₂ pressure until 9 MPa and there was a sharp volume expansion from 100% to 650% when the total pressure was increased from 10 MPa to 12 MPa, meanwhile the system viscosity decreased almost linearly with the CO₂ pressure, from 219.5 μ Pa·s to 30.5 μ Pa·s. The volume expansion to a suitable extent will facilitate the H₂ dissolution while the reduced viscosity will be beneficial to the mass transfer of reactants. As shown in Table S2 in supporting information, the hydrogen solubility in the CO₂-H₂-C₇H₈ ternary system is always larger than that in pure toluene, as shown by the enhancement factor (E) greater than 1 in all cases. These unique thermodynamic properties of CO2-expanded toluene, in conjunction with the unique function of the Pt/FeOx catalyst, account for the excellent conversion and selectivity for chemoselective hydrogenation of 3-nitrostyrene even at a reduced volume of toluene as high as 90%.

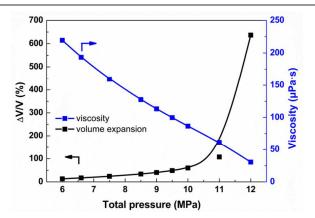


Fig. 6 Calculated volume expansion and viscosity of the reaction system as a function of the total pressure. Ternary system: 0.5 ml toluene, 3 MPa H_2 , variable CO₂ pressure..

ARTICLE

Conclusions

In summary, the chemoselective hydrogenation of 3-
nitrostyrene over Pt/FeOx pseudo-single-atom catalyst
proceeded well in both scCO2 and CO2-expanded toluene.17.When the reaction was carried out in scCO2, the conversion
increased with increasing the CO2 pressure meanwhile the
selectivity of 3-vinylaniline kept at around 98%. In comparison
with the reaction in scCO2, CO2-expanded toluene afforded a
much better conversion and good selectivity. In optimum
reaction conditions, both the conversion and the selectivity
could reach above 95% but the toluene solvent could be
reduced by 90%, which provided a green synthesis approach to
the functionalized anilines.20.

Acknowledgements

This work was financially supported by the National Natural Science Foundation of China (NSFC grants: 21373206, 20976026, 20976028, 21376045) and Doctoral Fund of Ministry of Education of China (20120041110022).

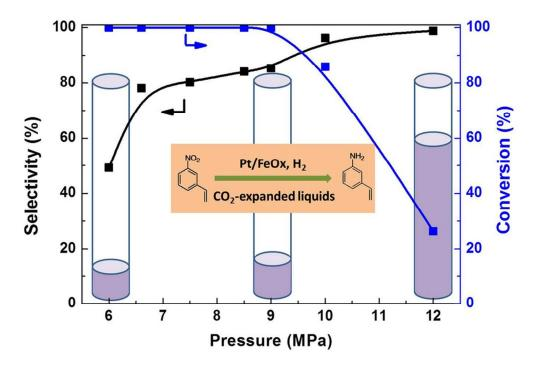
Notes and references

- 1. H. U. Blaser, H. Steiner and M. Studer, *Chemcatchem*, 29. 2009, **1**, 210-221.
- 2. R. S. Downing, P. J. Kunkeler and H. vanBekkum, *Catal. Today*, 1997, **37**, 121-136.
- D. Balcom and A. Furst, J. Am. Chem. Soc., 1953, 75, 4334-4334.
- M. J. Climent, A. Corma and S. Iborra, *Chem. Rev.*, 2011, 111, 1072-1133.
- H. U.Blaser, U. Siegrist and H.Steiner, in *Fine Chemicals Through Heterogeneous Catalysis*, eds. R. A. Sheldon and H. v. Bekkum, Wiley-VCH, Weinheim, 2001.
- 6. A. Corma and P. Serna, *Science*, 2006, **313**, 332-334.
- K. Shimizu, Y. Miyamoto, T. Kawasaki, T. Tanji, Y. Tai and A. Satsuma, *J. Phys. Chem. C*, 2009, **113**, 17803-17810.
- L. Q. Liu, B. T. Qiao, Y. B. Ma, J. Zhang and Y. Q. Deng, Dalton Trans., 2008, 2542-2548.
- K. Shimizu, Y. Miyamoto and A. Satsuma, J. Catal., 2010, 270, 86-94.
- T. Mitsudome, Y. Mikami, M. Matoba, T. Mizugaki, K. Jitsukawa and K. Kaneda, *Angew. Chem. Int. Ed.*, 2012, **51**, 136-139.
- 11. M. Boronat, F. Illas and A. Corma, J. Phys. Chem. A, 2009, 113, 3750-3757.
- 12. M. Boronat and A. Corma, *Langmuir*, 2010, **26**, 16607-16614.
- 13. A. Corma, P. Serna, P. Concepcion and J. J. Calvino, J. Am. *Chem. Soc.*, 2008, **130**, 8748-8753.
- R. V. Jagadeesh, A. E. Surkus, H. Junge, M. M. Pohl, J. Radnik, J. Rabeah, H. M. Huan, V. Schunemann, A. Bruckner and M. Beller, *Science*, 2013, **342**, 1073-1076.
- B. T. Qiao, A. Q. Wang, X. F. Yang, L. F. Allard, Z. Jiang, Y. T. Cui, J. Y. Liu, J. Li and T. Zhang, *Nat.Chem.*, 2011, **3**, 634-641.

- H. S. Wei, X. Y. Liu, A. Q. Wang, L. L. Zhang, B. T. Qiao, X. F. Yang, Y. Q. Huang, S. Miao, J. Y. Liu and T. Zhang, *Nat. Commun.*, 2014, 5, 5634.
- 17. P. T. Anastas and M. M. Kirchhoff, *Acc. Chem. Res.*, 2002, **35**, 686-694.
 - B. Subramaniam, *Coord. Chem. Rev.*, 2010, **254**, 1843-1853.
- B. Subramaniam and G. R. Akien, *Curr. Opin. Chem. Eng.*, 2012, 1, 336-341.
 - P. G. Jessop and B. Subramaniam, *Chem. Rev.*, 2007, **107**, 2666-2694.
- 21. J. Z. Yin and C. S. Tan, *Fluid Phase Equilib.*, 2006, **242**, 111-117.
- 22. Z. Ma, Z. Y. Shang, E. J. Wang, J. C. Xu, Q. Q. Xu and J. Z. Yin, *Ind. Eng. Chem. Res.*, 2012, **51**, 12199-12204.
- 23. P. Zeigermann and R. Valiullin, *J. Supercrit. Fluids*, 2013, **75**, 43-47.
- 24. Z. K. Lopez-Castillo, S. N. V. K. Aki, M. A. Stadtherr and J. F. Brennecke, *Ind. Eng. Chem. Res.*, 2008, **47**, 570-576.
- G. R. Akien and M. Poliakoff, Green Chem., 2009, 11, 1083-1100.
- 26. A. P. Abbott, E. G. Hope, R. Mistry and A. M. Stuart, *Green Chem.*, 2009, **11**, 1530-1535.
- 27. B. Kerler, R. E. Robinson, A. S. Borovik and B. Subramaniam, *Appl. Catal., B*, 2004, **49**, 91-98.
- H. Yoshida, K. Kato, J. Wang, X. Meng, S. Narisawa, S.-i. Fujita, Z. Wu, F. Zhao and M. Arai, *J. Phys. Chem. C*, 2011, 115, 2257-2267.
 - B. Seifried and F. Temelli, J. Supercrit. Fluids, 2014, 95, 519-524.
- 30. L. Grunberg and A. H. Nissan, *Nature*, 1949, **164**, 799-800.
- 31. W. D. Monnery, W. Y. Svrcek and A. K. Mehrotra, *Can. J. Chem. Eng.*, 1995, **73**, 3-40.
- 32. P. Kashulines, S. S. H. Rizvil, P. Harriott and J. A. Zollweg, J. Am. Oil Chem. Soc., 1991, **68**, 912-921.
- R. C. Reid, M. J. Prausnitz and T. K. Sherwood, in *The* Properties of Gases and Liquids, 4th, McGraw-Hill, New York, 1987.
- 34. J. A. Jossi, L. I. Stiel and G. Thodos, *AlChE J.*, 1962, **8**, 59-63.
 - X. F. Xie, C. L. Liotta and C. A. Eckert, *Ind. Eng. Chem. Res.*, 2004, **43**, 7907-7911.
 - M. Boronat, P. Concepcion, A. Corma, S. Gonzalez, F. Illas and P. Serna, J. Am. Chem. Soc., 2007, **129**, 16230-16237.

35.

36.



Chemoselective hydrogenation of 3-nitrostyrene over Pt/FeOx pseudo-single-atom-catalyst in CO2-expanded liquids 40x26mm (600 x 600 DPI)