Green Chemistry

Accepted Manuscript



This is an *Accepted Manuscript*, which has been through the Royal Society of Chemistry peer review process and has been accepted for publication.

Accepted Manuscripts are published online shortly after acceptance, before technical editing, formatting and proof reading. Using this free service, authors can make their results available to the community, in citable form, before we publish the edited article. We will replace this Accepted Manuscript with the edited and formatted Advance Article as soon as it is available.

You can find more information about *Accepted Manuscripts* in the **Information for Authors**.

Please note that technical editing may introduce minor changes to the text and/or graphics, which may alter content. The journal's standard <u>Terms & Conditions</u> and the <u>Ethical guidelines</u> still apply. In no event shall the Royal Society of Chemistry be held responsible for any errors or omissions in this *Accepted Manuscript* or any consequences arising from the use of any information it contains.



www.rsc.org/greenchem

Journal Name

ARTICLE



Highly chemo- and regioselective allylic substitution with tautomerizable heteroarenes

Dinesh Kumar, Sandeep R. Vemula, Gregory R. Cook*

Received 00th January 20xx, Accepted 00th January 20xx

DOI: 10.1039/x0xx00000x

www.rsc.org/

Tautomerizable heteroarenes, bearing multiple interconvertible nucleophilic centers exhibit high chemo- and regioselective allylation irrespective of allylating agents used under Pd-catalysis. The achieved selectivity may be attributed to the dominant lactam form of heteroarenes and Pd-catalyzed intramolecular allylic substitution. A generalized green protocol for chemo- and regio-selective allylation of biologically relevant heteroarenes with allyl alcohols in dimethyl carbonate (DMC) as solvent was developed. Excellent selectivity was observed during intermolecular competition study demonstrating the differential nucleophilicity of tautomerizable heteroarenes and differential allyl palladium forming ability of a variety of allyl alcohols.

Introduction

The selective functionalization of heteroarenes is a significant problem in the early drug development process to generate lead molecules.¹ In this context, the Pd-catalyzed allylic substitution reaction is a powerful tool for the construction of C-C and C-X (N, O & S) bonds to obtain structural diversity.² One of the general features of this transformation is that allyl substrates with a wide range of activated leaving groups (acetates, carbonates, halides, phosphates, carboxylates etc.) can be utilized to form allylpalladium complexes, which undergo nucleophilic attack to construct C-C/C-X bonds.²

Control of regio- and chemoselectivty is an important consideration in the context of medicinal chemistry,³ and is especially problematic during the direct allylation of tautomerizable heteroarenes as it poses competitive reaction pathways. Thus, the present work aims to delineate the factors that control selectivity during Pd-catalyzed allylic substitution of tautomerizable heteroarenes in the context of allylating reagents, reaction conditions, and substrate. This work also seeks to offer mechanistic insight to rationalize selectivity and develop a generalized green allylation protocol.

Results and discussion

To begin, 4-hydroxy quinazoline **1a** was chosen as a model substrate as it represents a reactant with three distinct tautomerizable nucleophilic centers (-OH and –NH). Apart from that its broad spectrum of biological activities renders

Department of Chemistry and Biochemistry

North Dakota State University

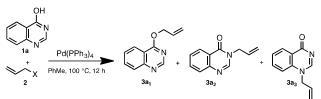
Fargo, North Dakota 58108-6050 United States

⁺ Electronic Supplementary Information (ESI) available: Detailed experimental procedure, spectral data and scanned NMR specra. See DOI: 10.1039/x0xx00000x

This journal is © The Royal Society of Chemistry 20xx

the quinazoline framework a highly sought scaffold for drug development.⁴ In a model study, the reaction of **1a** with different allylating reagents **2** was performed under base free conditions in the presence of a Pd(0) catalyst (Table 1). Among the different allyl sources examined, chloride **2a**, phenyl ether **2i**, amine **2j**, isothiocyanate **2l**, cyanide **2p**, and benzene **2q** proved ineffective. Other allylic substrates afforded allylated products in modest to good yield. It is important to note that the formation of **3a**₂ (amide-NH allylation) was observed as the overwhelmingly major product in most of cases. However trifluoroacetate **2f**, isocyanate **2k**, and urea **2m**, the formation of **3a**₁ was detected along with **3a**₂. Formation of 1-allyl quinazolin-4(3*H*)-one **3a**₃ was not observed in any cases. In the absence of the Pd-catalyst, no reaction was observed.

Table 1: Reaction of 1a with allylating reagents in presence of Pd(0) catalysis under neutral condition.^a



					ļi,
Entry	Allylating agent	% Conversion ^b			Yield (%) ^{c, d}
		3a₁	3a₂	3a₃	3a ₂
1	2a ; X = Cl	0	0	0	0
2	2b ; X = Br	0	76	0	62
3	2c; X = I	0	81	0	68
4	2d ; X = OH	0	82	0	70
5	2e ; X = OAc	0	85	0	71
6	2f ; X = OCOCF ₃	3	85	0	72
7	2g; X = OCO ₂ Me	0	95	0	88
8	2h ; X = OP(O)(OEt) ₂	0	100	0	86
9	2i ; X = OPh	0	0	0	0
10	2j ; X = NH ₂	0	0	0	0

ARTICLE

11	2k ; X = NCO	4	65	0	52
12	2I ; X = NCS	0	0	0	0
13	2m ; X = NHCONH ₂	6	60	0	49
14	2n ; X = SMe	0	26	0	15
15	2o ; X = SO ₂ Me	0	38	0	25
16	2p ; X = CN	0	0	0	0
17	2q ; X = Ph	0	0	0	0

^a**1a** (0.5 mmol) was treated with **2** (2 equiv, 1 mmol) in toluene (1 mL) at 100 °C (oil bath temp) in presence of Pd(PPh₃)₄ (10 mol %) for 12 h. ^bBased on GC-MS. ^c Isolated yield of **3a**₂. ^dNo product formation was observed (**1a** was found intact) in absence of catalyst.

To examine the effect of base on chemoselectivity, the entire set of reactions shown in Table 1 were reinvestigated in the presence of K_2CO_3 (see SI-Table 2). No significant difference in the outcomes was observed with the exception that **2a**, **2i**, **2j**, and **2l**, which were ineffective without base, exhibited allylation to form **3a**₂ (and **3a**₁ in case of **2m**). It is interesting to note the formation of **3a**₂ with **2j** under basic conditions. This was likely formed through a nucleophilic ring-opening cascade by allylamine rather than ionization of the allyl group as the reaction also formed **3a**₂ in the absence of Pd(PPh₃)₄. Further, the inability of **2j**, **2p**, and **2q** to perform allylation with Pd(0) under neutral/basic conditions could be explained on the basis of lack of ionization of the allylic leaving to form a π -allylpalladium complex.

Tautomeric equilibrium is susceptible to various reaction conditions such as solvents, catalysts (metal salts), temperature, p*H* etc. which significantly affect the subsequent reaction outcomes.^{5,6} To test whether the selectivity in the reaction of **1a** was vulnerable to changes in the tautomeric composition, the reaction of **1a** with allyl alcohol **2d** was performed in different solvents (see Table 2 & SI-Table 3). No significant difference of the reaction media on selectivity was observed, however in solvents like MeOH, EtOH, TFE, and NO₂Me, the formation of **3a**₁ was detected along with **3a**₂. The use of DMSO and DMC was found optimal, however DMC was chosen as the solvent of choice for further studies due of its favorable properties for sustainability (renewable, low toxicity and biodegradability).⁷

Table 2: Investigation of solvent effect on the selectivity control during the reaction of 1a with 2d in under $Pd(PPh_{3})_4$ catalysis.^a

Entry Solvent		% Conversion ^b			Yield (%) ^c	
		3 a ₁	3a₂	3a₃	3a₂	
1	MeOH	9	60	0	47	
2	EtOH	5	90	0	78	
3	TFE	2	97	0	81	
4	1,4-Dioxane	0	97	0	84	
5	THF	0	37	0	25	
6	DMF	0	93	0	82	
7	DMSO	0	96	0	85	
8	PhMe	0	83	0	70	
9	PhH	0	89	0	75	
10	DCE	0	79	0	67	
11	DMC	0	100	0	92	
12	MeNO ₂	5	46	0	29	
13	MeCN	0	93	0	80	

^a**1a** (0.5 mmol) was treated with **2d** (2 equiv, 1 mmol) in various solvents (1 mL) at 100 °C in presence of Pd(PPh₃)₄ (10 mol%) for 12 h. ^bBased on GC-MS. ^cIsolated yield of **3a**₂.

A variety of transition metal-catalyzed allylic substitution are known and the choice of metal and ligand can significantly affect the regioselectivity.⁶ Thus, the reaction of **1a** with **2d** was investigated in the presence of different Pd catalysts (see Table 3 & SI-Table 4) and other transition metal catalysts (Rh, Ru, Ir, Ni, Fe, Au, and Cu; see Table 3 & SI-Table 6-8). The formation of **3a**₂ was observed with all Pd catalysts with varying yield, however Pd(PPh₃)₄ was found distinctly superior. Rh, Ir, and Ni catalysts also resulted in the formation of **3a**₂ whereas other metals were ineffective. Of particular note, no significant effect of catalysts and ligands was observed on the selectivity (see Table 3, 4 & SI-Table 5 & 8).

Table 3: Investigation of different transition metal catalysts on the selectivity control during the reaction of 1a with 2d in DMC.^a

	5				
Entry	Catalyst	% Conversion ^b		sion ^b	Yield (%) ^c
		3a₁	3a₂	3a₃	3a ₂
1	PdCl ₂	0	21	0	12
2	Pd(OAc) ₂	0	18	0	10
3	(PPh₃)₄Pd	0	100	0	91
4	(PPh ₃) ₂ PdCl ₂	0	8	0	traces
5	(TFA)₂Pd	0	41	0	28
6	$[PdCl(C_3H_5)]_2$	0	40	0	28
7	(C ₆ H ₅ CN) ₂ PdCl ₂	0	13	0	traces
8	Pd ₂ (dba) ₃	0	12	0	traces
9	Pd(dppf)Cl ₂	0	5	0	traces
10	[Ir(1,5-cod)Cl] ₂	0	32	0	20
11	RhCl(PPh₃)₃	0	14	0	traces
12	Ni(PPh ₃) ₄	0	15	0	traces
13	[Ru(p-cymene)Cl ₂] ₂	0	0	0	0
14	Fe(acac)₃	0	0	0	0
15	(Ph₃P)AuCl	0	0	0	0
16	Cul(I)	0	0	0	0
17	Zirconocene	0	0	0	0

^a**1a** (0.5 mmol) was treated with **2d** (2 equiv, 1 mmol) in DMC (1 mL) at 100 °C in presence of different transition metal catalysts (10 mol%) for 12 h. ^bBased on GC-MS. ^cIsolated yield of **3a**₂.

Table 4: Investigation of different ligands on the selectivity control during the reaction of 1a with 2d in DMC under Pd(PPh_3)_4 catalysis.^a

Entry	Ligand	% Conversion ^b			Yield (%) ^c		
			3a₂		3a ₂		
1	PCy ₃	0	96	0	85		
2	P(o-tol)₃	0	87	0	76		
3	TFP	0	91	0	78		
4	dppp	3	70	0	67		
5	BPhen	4	88	0	92		
6	DPFF	0	95	0	83		
7	XPhos	0	86	0	72		
8	(DHQD)₂AQN	5	93	0	84		
9	TEP	5	82	0	70		

^a**1a** (0.5 mmol) was treated with **2d** (2 equiv, 1 mmol) in dimethyl carbonate (1 mL) at 100 °C in presence of Pd(PPh₃)₄ (10 mol%) and different ligands (20 mol%) for 12 h. ^bBased on GC-MS. ^cIsolated yield of **3a**₂.

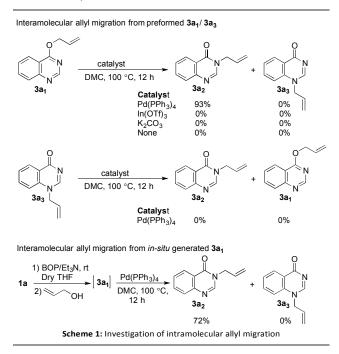
The selection of allyl alcohol $\mathbf{2d}$ for these and subsequent studies was made for sustainability reasons⁸ as performing such substitutions with activated allyl substrates generates

Journal Name

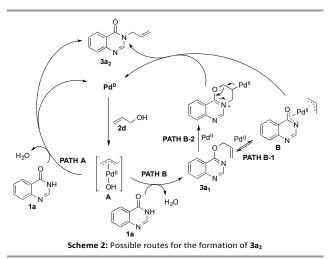
Journal Name

stoichiometric amounts of waste and allyl alcohol forms water as the only by-product. It also negated the need for additional steps to prepare the allyl reagents.^{8b}

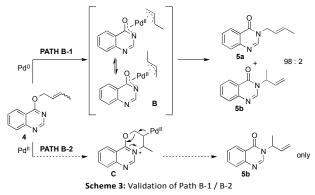
The predominant formation of $3a_2$ irrespective of conditions tested (allylating reagent, base, solvent, catalyst, and ligand) indicated the possible intermediacy of $3a_1$ and/or $3a_3$. These could be formed first and undergo rearrangement to form the final product, $3a_2$. To investigate this, $3a_1$ and $3a_3$ were prepared by an independent route or prepared *in-situ*⁹ and subjected to Pd(0) catalysis in DMC at 100 °C. A smooth conversion of $3a_1$ into $3a_2$ was observed, however $3a_3$ failed to react (see scheme 1 & SI page S12). This transformation could proceed *via* a thermal or Lewis acid catalyzed [3,3]-sigmatropic rearrangement.¹⁰ This was ruled out by the heating of $3a_1$ in DMC at 100 °C for 12 h with or without a Lewis acid [In(OTf)₃]. **3a**₁ was recovered intact indicating the exclusive role of the Pd-catalyst in allylic disposition from $3a_1$ to $3a_2$ (see scheme 1 & ESI-Table 9).¹¹



Possible mechanistic pathways for the allylation of **1a** with allyl alcohol are presented in Scheme 2. In all cases the first step is likely the oxidative addition of Pd(0) into the allylic alcohol bond to form an allylpalladium hydroxide intermediate (**A**). Direct *N*-allylation of **1a** with loss of water would form the observed product **3a**₂ (Path A). Alternatively, *O*-allylation could occur to form **3a**₁ as an intermediate (Path B). This could reionize to form intermediate **B** that could produce the product **3a**₂ (Path B-1). Alternatively, exogenous Pd(II) could catalyze a stepwise [3,3]-sigmatropic rearrangement to produce the final product (Path B-2). It should be noted that Path B-1 may be indistinguishable from Path A.



To investigate allylic rearrangement *via* Path B-1 or Path B-2, the crotyl derivative **4** was prepared and examined under the reaction conditions. If the rearrangement were to occur via Path B-1, a mixture of regioisomeric products would be expected. Alternatively, if the reaction proceeds through Path B-2, only the branched product would result. We observed the formation of a mixture of regioisomers **5a** and **5b** (92:8; GC-MS) demonstrating the ionization pathway B-1 was operative (scheme 3).



With detailed investigation of factors influencing the selectivity control and mechanistic insight rationalizing the chemo-selectivity, next we explored the feasibility of a generalized green allylation protocol with optimized conditions using cinnamyl alcohol **2da** (see Table 5).

Table 5: Effect of different reaction parameters on the $({\sf PPh}_3)_4{\sf Pd}$ -catalyzed allylation of 1a with 2da. a

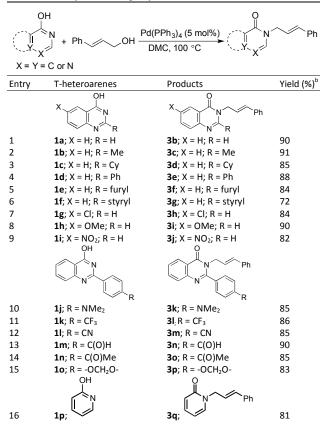
الم ۱a	OH N + Ph 2da	OH ——	PPh ₃) ₄ (X mol' IC, Temp (°C)	- > ``	Ph
Entry	catalyst	equiv	Temp.	Time	Yield
	(mol%)	(2d a)	(°C)	(h)	(%) ^b
1	0.5	2	100	24	12
2	1	2	100	24	28
3	2.5	2	100	24	63

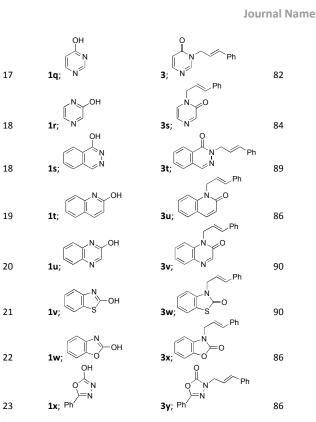
4	5.0	2	100	24	90		
5	10	2	100	24	90		
6	15	2	100	24	90		
7	5.0	1	100	24	72	1	
8	5.0	1.2	100	24	90		
9	5.0	1.5	100	24	90		
10	5.0	1.2	rt	24	traces		
11	5.0	1.2	50	24	32	1	
12	5.0	1.2	80	24	51		
13	5.0	1.2	100	24	90		
14	5.0	1.2	100	4	51	1	
15	5.0	1.2	100	8	69	-	
16	5.0	1.2	100	12	90		
17	5.0	1.2	100	16	90		
a 1a (0.5 mmol) was treated with 2da under different reaction conditions in DMC 1							

(1 mL). ^bIsolated yield of **3b**.

The scope of tautomerizable heteroarenes was examined first. As summarized in Table 6, a wide range of 4-hydroxy quinazolines bearing alkyl, cycloalkyl, aryl, heteroaryl, and styryl moieties were reacted with cinnamyl alcohol **2da** affording excellent yield of *N*-allylated products (entries 1-15). A wide range of functional groups (-OMe, -NMe₂, -NO₂, -CN, -Cl, CF₃, -CHO, -COMe, -OCH₂O-) were tolerated well, validating the robustness of protocol. The applicability of this protocol was further extended to other biologically relevant tautomerizable heteroarenes. Gratifyingly, *N*-cinnamylation of a variety of heteroarenes proceeded well with excellent yields (entries 16-23).¹²

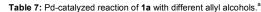
Table 6: Cinnamylaion of biologically relevant heteroarenes.^a

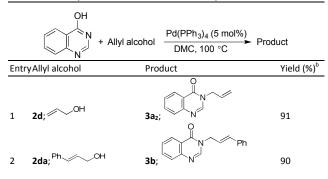




^aTautomerizable heteroarenes (0.5 mmol) were treated with **2da** (1.2 equiv, 0.6 mmol) in DMC (1 mL) at 100 °C in the presence of Pd(PPh₃)₄ (5 mol %) for 12 h. ^{bl}solated yield.

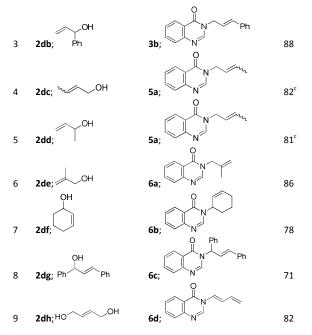
Allylation of **1a** with a variety of allyl alcohols having α -, β -, or γ -substitution proceeded well to produce the allylated products in excellent yields (Table 7).¹³ With regards to regioselectivity, allylation with cinnamyl alcohol **2da** or 1-phenylprop-2-en-1-ol **2db** resulted in exclusive formation of the linear product (>99%; GC-MS) whereas a 94:6 isomeric ratio (linear:branched) was observed in the case of **2dc** or **2dd**. The reaction of **1a** with 2-butene-1,4-diol **2dh**, produced the dienamine **6d** in excellent yield. This could serve as model reaction for a generalized one-step synthesis of dienamines, alkenyl oxide/sulfide and conjugated dienes, valuable synthons for pharmaceutical and materials applications. This methodology was found to be advantageous in terms of substrate scope, functional group tolerance and the use of additives or other promoters.¹⁴





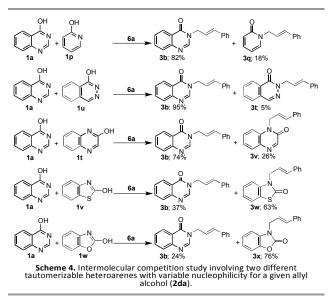
This journal is $\ensuremath{\mathbb{C}}$ The Royal Society of Chemistry 20xx

Journal Name

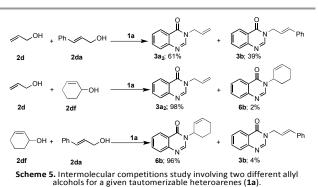


^a**1a** (0.5 mmol) was treated with allyl alcohol (1-1.5 equiv) in DMSO (1 mL) at 100 °C in the presence of Pd(PPh₃)₄ (5 mol %) for 12 h. ^bIsolated yield. ^cE/Z mixture (10:1). A small amount of the branched regioisomer (not shown) was also formed (94:6 linear: branched).

Anticipating differential nucleophilicity of aromatic-OH and/or amide-NH among different heteroarenes, we undertook a competition study and the results are illustrated in Scheme 4. An equimolar mixture of **1a** & 2-hydroxy pyridine **1p**, **1a** & 2-hydroxy phthalazine **1s**, **1a** & 2-hydroxy quinoxaline **1u**, **1a** & 2-hydroxy benzothiazole **1v** as well **1a** & 2-hydroxy benzoxazole **1w** was treated with equimolar amounts of **2da**. Selective cinnamylayion of **1a** took place in preference to **1p**, **1s**, and **1u**. However, the reverse selectivity was observed in the case of **1v** and **1w**.



To gain insight into the relative reactivity of allylic alcohols in the allylation reaction, an equimolar mixture of 2d and 2da, 2d and 2-cyclohexeneyl alcohol 2df, and 2da and 2df was treated with 1a (Scheme 5). Selective incorporation of allyl group took place in preference to cinnamyl and 2cyclohexeneyl, however in the case of competition between 2da and 2df, selective incorporation of cinnamyl group took place in preference to 2-cyclohexeneyl indicating a distinct difference in reactivity with either allylpalladium formation or nucleophilic addition to the allyl complex.



The reaction was also performed on a gram scale. 3-(3-Phenyl-allyl)-3H-quinazolin-4-one **3b** was obtained in 84% yield, thus demonstrating the scalability and utility of this protocol.

Conclusions

In conclusion, the present work reports the investigation of a wide range of allylating reagents, solvents, metal catalysts, and ligands for the chemo- and regioselective allylation of heteroarenes bearing multiple interconvertible nucleophilic sites. The process was developed as a generalized green protocol for allylation of biologically relevant heteroarenes with allyl alcohols using DMC as solvent with wide range of functional groups tolerance. The differential nucleophilicity of heteroarenes was examined through intermolecular competition studies involving two different heteroarenes and excellent selectivity was observed. Similarly, an excellent selectivity was observed during intermolecular competition involving two different allyl alcohols demonstrating the differential ability of allyl alcohols to form allylpalladium complexes and react with the nucleophile. The direct use of allyl alcohol as an allylating reagent, DMC as solvent, the lack of a requirement for additional additives/promoters, and the feasibility of scale up represent a green protocol for the selective allylation of medicinally relevant tautomerizable Nheteroarenes and are an important addition to the tool box of medicinal chemists.

Acknowledgements

We acknowledge the generous financial support of this work from North Dakota State University.

ARTICLE

Notes and references

- General procedure for the cinnamylaion of tautomerizable heteroarenes: In a glove box, to an oven dried 4 mL glass vial equipped with a stirring bar, 4-hydroxy quinazoline 1a (0.731 g, 0.5 mmol), cinnamyl alcohol 2da (0.067 g, 0.5 mmol, 1 equiv), Pd (PPh₃)₄ (0.029 g, 0.025 mmol, 5 mol%) followed by DMC (1 mL) were added and the reaction mixture was stirred at 100 °C. After stipulated time period, the reaction mixture was cooled to rt, diluted with MeOH (2 x 10 mL) and passed through bed of celite to remove catalyst. The organic layer was dried over anhydrous Na₂SO₄ and concentrated under reduced pressure. The crude products were adsorbed on to silica gel and passed through the column (eluent: Hexane/EtOAc) to get analytically pure product **3b** as white solid (0.118 g, 90%); ¹H NMR (400 MHz, CDCl₃): δ 8.36 (d, J = 7.9 Hz, 1H), 8.12 (s, 1H), 7.73-7.79 (m, 2H), 7.51-7.55 (m, 2H), 7.26-7.39 (m, 5H), 6.68 (d, J = 15.8 Hz, 1H), 6.32-6.39 (m, 1H), 4.81 (d, J = 2.4 Hz, 2H); 13 C NMR (100 MHz, CDCl₃): δ 160.9, 148.2, 146.1, 135.8, 134.5, 134.3, 128.6, 128.3, 127.5, 127.3, 126.8, 126.6, 122.8, 122.2, 48.2; HRMS (ESI-TOF) m/z: [M + H]⁺ Calcd for $C_{17}H_{15}N_2O$ 263.1184, Found 263.1178.
- 1 S. D. Roughley and A. M. Jordan, J. Med. Chem., 2011, 54, 3451.
- 2 Review articles: a) B. M. Trost and D. L. Van Vranken, Chem. Rev., 1996, 96, 395; b) B. M. Trost and M. L. Crawley, Chem. Rev., 2003, 103, 2921; c) B. M. Trost, M. R. Machacek and A. Aponick, Acc. Chem. Res., 2006, 39, 747. Recent publications: d) T. Maji and J. A. Tunge, Org. Lett., 2014, 16, 5072; e) K. Aoyagi, H. Nakamura, Y. Yamamoto, M. Billamboz, F. Mangin, N. Drillaud, C. Chevrin-Villette, E. Banaszak-Léonard and C. Len, J. Org. Chem., 2014, 79, 493; f) J. Liu, X, Huo, T. Li, Z. Yang, P. Xi, Z. Wang and B. Wang, Chem. Eur. J. 2014, 20, 11549; g) S.-C. Sha , J. Zhang, P. J. Carroll and P. J. Walsh, J. Am. Chem. Soc., 2013, 135, 17602; h) M. Patil and W. Thiel, Chem. Eur. J., 2012, 18, 10408; i) Y. Feng-Quan, F.-Y. Suna and F.-S. Hana, Tetrahedron, 2012, 68, 6837; j) J. Zhang, C. Stanciu, B. Wang, M. M. Hussain, C.-S. Da, P. J. Carroll, S. D. Dreher and P. J. Walsh, J. Am. Chem. Soc., 2011, 133, 20552.
- 3 R. A. Shenvi, D. P. O'Malley and P. S. Baran, *Acc. Chem. Res.*, 2009, **42**, 530.
- 4 a) Antitumor: D.-J. Baek, Y.-K. Park, H.Il Heo, M. Lee, Z. Yang and M. Choi, Bioorg. Med. Chem. Lett., 1998, 8, 3287; b) Antibacterial: R. Bouley, M. Kumarasiri, Z. Peng, L. H. Otero, W. Song, M. A. Suckow, V. A. Schroeder, W. R. Wolter, E. Lastochkin, N. T. Antunes, H. Pi, S. Vakulenko, J. A. Hermoso, M. Chang and S. Mobashery, J. Am. Chem. Soc., 2014, 137, 1738; c) Antimalarial: Y. Takaya, H. Tasaka, T. Chiba, K. Uwai, M.-a. Tanitsu, H.-S. Kim, Y. Wataya, M. Miura, M. Takeshita and Y. Oshima, J. Med. Chem., 1999, 42, 3163; d) Antidiabetic: M. S. Malamas and J. Millen, J. Med. Chem., 1991, 34, 1492; e) Anti-allergic: N. P. Peet, L. E. Baugh, S. Sunder, J. E. Lewis, E. H. Matthews, E. L. Olberding and D. N. Shah, J. Med. Chem., 1986, 29, 2403; f) Non-nucleoside reverse transcriptase inhibitor: J. W. Corbett, S. S. Ko, J. D. Rodgers, L.A. Gearhart, N. A. Magnus, L.T. Bacheler, S. Diamond, S. Jeffrey, R. M. Klabe, B. C. Cordova, S. Garber, K. Logue, G. L. Trainor, P. S. Anderson and S. K. Erickson-Viitanen, J. Med. Chem., 2000, 43, 2019; g) CNS depressants: J. F. Wolfe, T. L. Rathman, M. C. Sleevi, J. A. Campbell and T. D. Greenwood, J. Med.Chem., 1990, 33, 161.
- 5 a) J. Powling and H. J. Bernstein, J. Am. Chem. Soc., 1951, 73, 4353; b) M. W. Wong, K. B. Wiberg and M. J. Frisch, J. Am. Chem. Soc., 1992, 114, 1645; c) J. N. Spencer, Eric S. Holmboe, Mindy R. Kirshenbaum, Daniel W. Firth and P. B. Pinto, Canadian J. Chem., 1982, 60, 1178; d) I. E. Charif, S. M.

Mekelleche and D. Villemin, J. Theor. Comput. Chem., 2010, 9, 1021.

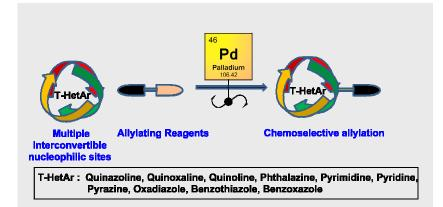
- a) T. L. P. Galvão, I. M. Rocha, M. D. M. C. Ribeiro da Silva and M. A. V. Ribeiro da Silva, J. Phys. Chem. A, 2013, 117, 12668; b) L.-h. Gan, Q. Chang and J. Zhou, Chin. J. Chem. Phys., 2013, 26, 54; c) J. P. Cerón-Carrasco and D. Jacquemin, Chemphyschem 2011, 12, 2615; d) R. M. Balabin, J Chem Phys. 2009, 131, 154307; e) R. Sanchez, B. M. Giuliano, S. Melandri and W. Caminati, Chem. Phy. Lett., 2006, 425, 6; f) E. Constantino, X. Solans-Monfort, M. Sodupe and J. Bertran, Chemical Physics, 2003, 295, 151.
- R. K. Henderson, C. Jim´enez-Gonz´ alez, D. J. C. Constable, S. R. Alston, G. G. A. Inglis, G. Fisher, J. Sherwood, S. P. Binksa and A. D. Curzon, *Green Chem.*, 2011, 13, 854.
- 8 a) P. T. Anastas and John C. Warner, Green Chemistry: Theory and Practice Oxford University Press (May 25, 2000);
 b) B. M. Trost, Acc. Chem. Res., 2002, 35, 695.
- 9 a) H. P. Kokatla and M. K. Lakshman, Org. Lett., 2010, 12, 4478; b) F.-A. Kang, Z. Sui and W. V. Murray, J. Am. Chem. Soc., 2008, 130, 11300.
- a) D. Ranganathan, R. Rathi, K. Keshavan and W. P. Singh, *Tetrahedron*, 1986, **42**, 4873; b) H. F Stewart and R. P. Seibert, *J. Org. Chem.*, 1968, **33**, 4560.
- 11 a) A. C. S. Reddy, B. Narsaiah and R. V. Venkataratnam, *Tetrahedron Lett.*, 1996, **37**, 2829; b) T. Ikariya, Y. Ishikawa, K. Hirai and S. Yoshikawa, *Chem. Lett.*, 1982, 1815; c) T. G. Schenck and B. Bosnich, *J. Am. Chem. Soc.* 1985, **107**, 2058.
- 12 For tautomerizable heteroarenes, the lactam (oxo) form is generally more favored over lactim (hydroxy) form in both solid and solution phase. High temperature, bases and other additives can accelerate the tautomerization from the former to the later. The formation of *N*-allylated product in different tautomerizable heteroarenes in high yields [especially in case of 2-hydroxypyridine 1p, 4-hydroxypyrimidine 1q (nonbenzo-annelated analogue of 1a), and 2-hydroxypyrazine 1r where the oxo-hydroxy equilibrium is more labile] suggests the existence of more than one pathway for the chemoselective *N*-allylation.
- 13 Possible facilitation in the formation of the allylpalladium complexes via in-situ formation of mixed carbonates was ruled out by performing a blank reaction in the absence of **1a** under optimized condition. No formation of mixed carbonate was observed See: S. B. Lang, T. M. Locascio and J. A. Tunge, *Org. Lett.*, 2014, **16**, 4308.
- 14 a) F. Ozawa, H. Okamoto, S. Kawagishi, S. Yamamoto, T. Minami and M. Yoshifuji, J. Am. Chem. Soc., 2002, 124, 10968; b) I. Usui, S. Schmidt, M. Keller and B. Breit, Org. Lett., 2008, 10, 1207; c) H. Kinoshita, H. Shinokubo and K. Oshima, Org. Lett., 2004, 6, 4085; d) M. Utsunomiya, Y. Miyamoto, J. Ipposhi, T. Ohshima and K. Mashima, Org. Lett., 2007, 9, 3371; e) I. Usui, S. Schmidt and B. Breit, Org. Lett., 2009. 11. 1453: f) R. Takeuchi and M. Kashio. J. Am. Chem. Soc., 1998, 120, 8647; g) M. Kimura, M. Futamata, R. Mukai and Y. Tamaru, J. Am. Chem. Soc., 2005, 127, 4592; h) K. Manabe and S. Kobayashi, Org. Lett., 2003, 5, 3241; i) P. Mukherjee and R. A. Widenhoefer, Org. Lett., 2010, 12, 1184; j) S. Chandrasekhar, V. Jagadeshwar, B. Saritha and C. Narsihmulu, J. Org. Chem., 2005, 70, 6506; k) D. Banerjee, R. V. Jagadeesh, K. Junge, H. Junge and M. Beller, ChemSusChem, 2012, 5, 2039; I) D. Banerjee, R. V. Jagadeesh, K. Junge, H. Junge and M. Beller, Angew. Chem., 2012, 124, 11724; m) T. Ohshima, Y. Miyamoto, J. Ipposhi, Y. Nakahara, M. Utsunomiya and K. Mashima, J. Am. Chem. Soc., 2009, 131, 14317; n) Z.-L. Tao, W.-Q. Zhang, D.-F. Chen, A. Adele and L.-Z. Gong, J. Am. Chem. Soc., 2013, 135, 9255.

Graphical abstract

Highly chemo- and regioselective allylic substitution with tautomerizable heteroarenes

Dinesh Kumar, Sandeep R. Vemula, Gregory R. Cook*

Department of Chemistry and Biochemistry North Dakota State University Fargo, North Dakota 58108-6050 United States E-mail: <u>gregory.cook@ndsu.edu</u>



Investigation and exploration of chemo- and regioselective allylic substitution with tautomerizable heteroarenes under variable conditions with mechanistic insight and substrate scope.