
Accepted Manuscript



This is an *Accepted Manuscript*, which has been through the Royal Society of Chemistry peer review process and has been accepted for publication.

Accepted Manuscripts are published online shortly after acceptance, before technical editing, formatting and proof reading. Using this free service, authors can make their results available to the community, in citable form, before we publish the edited article. We will replace this Accepted Manuscript with the edited and formatted Advance Article as soon as it is available.

You can find more information about *Accepted Manuscripts* in the **Information for Authors**.

Please note that technical editing may introduce minor changes to the text and/or graphics, which may alter content. The journal's standard <u>Terms & Conditions</u> and the <u>Ethical guidelines</u> still apply. In no event shall the Royal Society of Chemistry be held responsible for any errors or omissions in this *Accepted Manuscript* or any consequences arising from the use of any information it contains.



www.rsc.org/catalysis

PAPER

Received 00th January 20xx,

Accepted 00th January 20xx

DOI: 10.1039/x0xx00000x

www.rsc.org/



Pd/C catalysts based on synthetic carbons with bi- and tri-modal pore-size distribution: applications in flow chemistry

X. Fan,^{*a} V. Sans,^b S. K. Sharma,^c P. K. Plucinski,^c V. A. Zaikovskii,^d K. Wilson,^e S. R. Tennison,^f A. Kozynchenko,^f A. A. Lapkin^{*g}

Two new types of phenolic resin-derived synthetic carbons with bi-modal and tri-modal pore-size distributions were used as supports for Pd catalysts. The catalysts were tested in chemoselective hydrogenation and hydrodehalogenation reactions in a compact multichannel flow reactor. Bi-modal and tri-modal micro-mesoporous structures of the synthetic carbons were characterised by N₂ adsorption. HR-TEM, PXRD and XPS analyses were performed for characterising the synthesised catalysts. N₂ adsorption revealed that tri-modal synthetic carbon possesses a well-developed hierarchical mesoporous structure (with 6.5 nm and 42 nm pores), contributing to a larger mesopore volume than the bi-modal carbon (1.57 cm³ g⁻¹ versus 1.23 cm³ g⁻¹). It was found that the tri-modal carbon promotes a better size distribution of Pd nanoparticles than the bi-modal carbon due to presence of hierarchical mesopore limitting the growth of Pd nanoparticles. For all the model reactions investigated, the Pd catalyst based on tri-modal synthetic carbon (Pd/triC) show high activity as well as high stability and reproducibility. The trend in reactivities of different functional groups over the Pd/triC catalyst follows a general order alkyne >> nitro > bromo >> aldehyde.

Introduction

Driven by the demand for cleaner, intensified, chemical processes structured reactors e.g. micro-, compact¹⁻⁴ and monolith reactors⁵ offer a potential to replace the conventional reactor technologies, such as stirred tanks and trickle bed reactors. Structured catalytic reactors are particularly suited to smaller scale manufacturing of active pharmaceutical ingredients, speciality chemicals and intermediates. In comparison with conventional reactors one of the most important advantages of the structured reactors is the potential to integrate several functionalities in a single unit, i.e. heat transfer, mixing, sensing and even specific responsive/'smart' functionalities, for example a chemical valvemembrane for controllable delivery of reactants.⁶ This may result in improvements in process safety, higher throughput, lower operating costs and most significantly, shorter development time of the new technologies.

Integrating heat exchangers into the structured reactors is a common method of improving thermal efficiency of chemical processes, to avoid hot spots formation, thermal runaways and to minimise heat losses, which helps to improve the overall

This journal is © The Royal Society of Chemistry 2015

process efficiency.^{2,4,7–9} One example demonstrated in the early investigations is the continuous oxidation with molecular oxygen in a compact reactor-micro heat exchanger.² Structured chemical reactor-heat exchangers also promote the development of new, otherwise impossible, chemical processes. For instance, coupling the endothermic steam reforming reaction with an exothermic catalytic combustion in a mm-scale structured monolith reactor.^{7,8}

Most of the studied structured reactors use reaction channels with hydraulic diameters in the range of 0.05 to 5 mm,^{1,2,7-9} which promote the intensification of heat and mass transfer and safe plant operation. Intensified heat and mass transfer are important for practical heterogeneous catalytic processes. The absence of transport limitations is critical for obtaining reliable quantitative kinetics¹⁰ and is essential for increasing yield and selectivity. In conventional reactors, however, especially in large-scale batch reactors, reaction conditions free from heat and mass transfer limitations are hard to achieve.

Small intensive reactors offer the possibility of scaling by numbering up to attain high overall process throughput.^{1,11} However, this approach is frequently met with the main drawback of compact and micro-reactors, *i.e.* clogging. Channel-clogging induced by *e.g.* precipitate formation, impure feeds or in processing of solids is a well-reported problem of small-channel reactors.¹¹

^{a.} School of Chemical Engineering and Analytical Science, The University of

Manchester, Oxford Road, Manchester, UK. Email: <u>xiaolei.fan@manchester.ac.uk</u>. ^{b.} Department of Chemical and Environmental Engineering, University of Nottingham, Nottingham, UK

^{c.} Department of Chemical Engineering, University of Bath, Bath, UK

^{d.} Boreskov Institute of Catalysis, Novosibirsk, Russia

^{e.} European Bioenergy Research Institute, School of Engineering and Applied Science, Aston University, Birmingham, UK

^{f.} MAST Carbon International Ltd. Basinastoke. UK

WAST Carbon International Ltd, Basingstoke,

⁹ Department of Chemical Engineering and Biotechnology, University of Cambridge, Cambridge, UK. Email: <u>aal35@cam.ac.uk</u>.

Paper

Page 2 of 10

Catalysis Science & Technology

For heterogeneous catalytic microreaction systems another potential limitation is the immobilisation of catalysts in the reaction channels. The most popular method is coating catalysts onto reactor walls.¹²⁻¹⁴ This method, however, produces single-use catalytic reactors, due to difficult replacement of catalytic coating in the case of catalyst deactivation. Furthermore, catalytic wall coating would have to be optimised for each particular catalyst/reaction, offering little operational flexibility. Recently, microreactors with exchangeable catalytic plates were designed and tested for heterogeneous reactions (e.g. selective hydrogenation of 3methyl-1-pentyn-3-ol over palladium).^{15,16} Such design offers more flexibility than conventional designs with fixed catalytic bed. However, special treatment to the exchangeable catalytic plate is still needed, i.e. growing carbon nanofibres on the plate, to increase the available surface area.

An alternative approach is to use catalytic packing in microreaction channels,¹⁷ which features an easier catalyst handling (unloading and repacking) and less chance of channel clogging. Catalysts used in the mm-scale packed-beds can be developed by well-understood conventional methods. In the early investigations, the use of a mm-scale packed-bed reactor for several important reaction classes has been demonstrated, *i.e.* oxidation,^{2,3,18} hydrogenation,¹⁹ C-C coupling and multi-step synthesis.²⁰ Synthetic mesoporous carbons were used as supports and were found to be particularly suitable for applications in the mm-scale packed-bed reactors.

There are different requirements for heterogeneous catalysts for microreactors though, due to a markedly different hydrodynamics on the macro and micro scale, the need to operate in the kinetic reaction regime, and the need for a simple catalyst loading procedure. The particle sizes in micropacked-beds would necessarily be in the order of tens to hundreds of micrometres, thus potentially resulting in significant pressure drops across reactors, especially in the liquid- and multi-phase processes of interest in this study. Therefore, there is a requirement towards catalyst particle shape that would minimise pressure drop. It was shown earlier, that microspherical catalytic particles produce lower pressure drop in a three-phase reaction and result in a faster establishment of a steady-state regime following initial catalyst bed re-packing.¹⁸ In addition to the lower pressure drop associated with spherical catalyst, spherical catalyst is also very easy to handle, *i.e.* easy filling and emptying of the catalytic channels for a pilot plant reactor.

Due to intensified mass and heat transfer the reaction rates in microreactors are expected to be higher than in conventional batch reactors. Therefore, catalyst structure that would lead to the kinetic reaction regime, without internal mass transfer limitations is even more critical. This requires optimisation of a catalyst internal structure in terms of site activity, stability, number and accessibility. Hierarchical porous materials with well-developed mesoporous properties received much attention in recent years, especially in the liquid-phase systems, due to the reduced mass transfer limitation in comparison with microporous solid hosts.²¹ Apart from the enhanced diffusion of reactants and products to and from the catalytic sites, mesoporous hosts also allow the reaction with larger molecules^{21–23} and promote preparation of heterogeneous catalysts with controlled particle sizes.

Recently, MAST Carbon Ltd developed novel phenolic-resinderived activated carbons with different pore structures, i.e. microporous (mean pore diameter ≈ 0.65 nm)²⁴ or hierarchical bi-modal micro-mesoporous carbon materials (mean pore diameter in a range of 1 nm to 60 nm).²⁵ These carbons are based on phenolic resin technology and manufactured using a patented molecular templating process. The carbon formed in the process is known as glassy or vitreous carbon. The process also allows the production of complex shapes from beads to honeycomb monolith without any loss of performance.²⁵ In this work, Pd catalysts were prepared by a conventional method based on two carbons possessing bi- and tri-modal pore size distributions. Performance of the flow catalytic system in terms of space-time yield conversion and selectivity for continuous chemoselective hydrogenation and hydrodehalogenation of various substrates was evaluated. This is the first systematic analysis of catalysts made from bi- and tri-modal pore size distribution supports specifically for microreactor and flow chemistry applications.

Experimental

Phenolic-resin-derived synthetic carbon and reagents

The phenolic-resin-derived synthetic carbons with tailored pore structures, *i.e.* bi-modal micro-mesoporous and tri-modal micro-mesoporous structures were produced in the form of beads and provided by MAST Carbon International (UK). The synthetic method of such synthetic carbons is described elsewhere.²⁵ Besides micro-spherical carbon particles (with different particle diameters), debris and aggregates of very small particles are found altogether. Therefore, preliminary treatment of synthetic carbon, *i.e.* sonication in methanol to break up aggregates and sieving, was performed for producing carbon support samples with a uniform particle diameter. In this study, particle fraction with diameters 110–150 µm was used. All chemicals used in this study were obtained from Sigma-Aldrich and Fisher Chemicals, and used without further purification.

Preparation of Pd/C catalysts

An anaerobic incipient wetness method was used to prepare approximately 3 %wt Pd/C catalysts utilising standard Schlenk technique.²⁶ Palladium(II) acetylacetonate, $Pd(C_5H_7O_2)_2$, dissolved in dried, degassed tetrahydrofuran (THF, 1.5 mL, corresponds to the pore volume possessed by 1 g synthetic carbon) was used as the precursor to produce Cl-free catalysts. The precursor solution was added into carbon support under

N₂ and the incipient wetting impregnation was carried out at room temperature for 24 hrs. The catalysts were evacuated overnight at 300 K, then at 323 K for 2 h to remove any THF, and transferred to a desiccator. The as-prepared catalyst was packed in reaction channels of the structured reactor and reduced *in situ* with hydrogen flow at 333 K. The denotations of Pd/biC and Pd/triC were used for Pd-supported on the bimodal micro-mesoporous synthetic carbon and Pd-supported on the tri-modal micro-mesoporous synthetic carbon catalysts, respectively.

Materials characterisation

High-resolution transmission electron microscopy (HR-TEM) images were obtained using a JEOL JEM-2010 system (200 kV accelerating voltage, with the resolution limit of 0.14 nm). Low temperature nitrogen adsorption experiments were performed using a Micromeritics ASAP-2010 volumetric system with N₂ as probing gas. Powder X-ray diffraction (PXRD) analysis was performed by using a Philips 4 kW X-ray generator (PW1730) with a Cu K_{α} X-ray source (λ = 0.154 nm) and the diffractometre goniometre (PW1820) controlled via Philips (PW1877 PC-APD) software. All the samples were scanned over the 2 θ range of 30°–55° at a rate of 0.01° step⁻¹ with a scan time of 1.25 s step⁻¹. X-ray photoelectron spectroscopy (XPS) measurements were performed on a Kratos Axis HSi instrument equipped with Mg K_{α} X-ray source and charge neutraliser. High-resolution spectra were recorded at normal emission using analyser pass energy of 40 eV and an X-ray power of 225 W. Energy referencing was employed using the valence band and adventitious carbon at 285 eV. Spectra were Shirley background-subtracted across the energy region and fitted using CasaXPS Version 2.3.15. Inductively coupled plasma optical emission spectroscopy (ICP-OES) was performed using a Thermo Scientific iCAP 6300 Duo ICP-OES instrument. Samples were accurately weighed and then acid digested in a mixture of nitric and perchloric acids. After digestion, hydrochloric acid was added and then it was reheated. The solution was then transferred to a volumetric flask and made up with deionised water for ICP analysis to measure the concentration of Pd present.

Structured compact reactor and continuous catalytic reactions

The structured multichannel reactor was assembled by diffusion bonding of thin shims (316 stainless steel) incorporating etched through channels within them. Assembly of shims created imbedded static mixers, micro-heat exchangers, catalyst filters and reaction channels. Details of the design of the reactor and of the auxiliary continuous catalytic system used are given elsewhere.^{2,3,18,19,27} Gas chromatography (GC, Varian CP-3900, CP Sil 5 CB column) was used to analyse reaction products. Catalysts (*ca.* 0.5 g) were packed in $3 \times 3 \times 100$ mm reaction channels and the loaded catalysts were repetitively used for different reactions under different conditions and sufficient solvent washing was performed after each reaction.

(2)

Hydrogenation of various substrates in the compact reactor was carried out to evaluate the catalytic performance of the Pd-supported on synthetic carbon catalysts under continuous-flow conditions, the space-time yields (STY in kg L^{-1} h^{-1}) are calculated based on Eqn (1).

$$STY = (c_{\text{initial}} \cdot Y \cdot M) / \tau \tag{1}$$

where c_{initial} is the initial concentration of substrate (mol L⁻¹), Y is the yield of product and M is the molar mass of product (kg mol⁻¹) and τ is the residence time (s), defined as in Eqn (2).

$$\tau = V / (\sum F)$$

where *F* is volumetric flow-rate of gas and liquid and *V* is the channel capacity to hold substance mixture (voidage), and *V* is calculated by subtracting carbon support volume (0.5 g \div 2.3 g cm⁻³ = 0.22 mL) from the reaction channel volume (0.9 mL) minus.

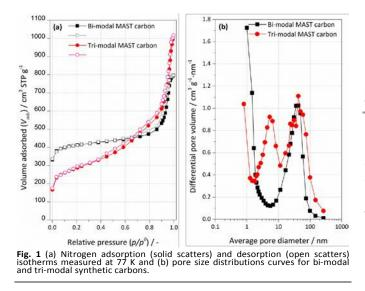
Results and discussion

Characterisation of synthetic carbons and Pd/C catalysts

The isotherms of low temperature N₂ adsorption on the bimodal and tri-modal carbons are shown in Fig. 1a. For both synthetic carbons, there is a clear two-step increase in the amount of nitrogen adsorbed over the whole relative pressure range (Type II adsorption isotherms), which indicates the presence of micro and mesoporous structure. The sharp linear increase in the amount adsorbed of nitrogen and the round knee in the isotherm at low relative pressures $(p/p^0 < 0.05)$ represent the presence of micropores. The mesoporous structure of the bi-modal carbon was evidenced by the consecutive increase in the amount of adsorbed N₂ at medium and high relative pressures (0.05 < p/p^0 < 0.42), and the hysteresis loop in the relative pressure range of 0.40-0.90. However, the isotherm of the tri-modal carbon exhibits a steeper increase at a relative pressure up to $p/p^0 = 0.8$, indicating the presence of another type of mesopores within the tri-modal samples. This hypothesis is confirmed by analysing the resulting pore size distributions, as shown in Fig. 1b. As one can see, in comparison with the bi-modal carbon, the pore size distribution of the tri-modal carbon sample clearly shows the presence of two types of mesopores with diameters of ca. 6.5 nm and 42 nm and micropores with diameters of ca. 0.8 nm. The pore size distribution of the bimodal carbon centres at approximately 1 nm and 42 nm, accounting for micropores and mesopores. Such mesoporous structures are advantageous for applications that require rapid mass transport (diffusion) or pore accessibility to active sites. The calculated Brunauer-Emmett-Teller (BET) surface areas of the carbon were 1326 $m^2 g^{-1}$ for the bi-modal sample and 970 m² g⁻¹ for tri-modal. The hierarchical mesoporous structure of tri-modal carbon contributes to the bigger mesoporous volume (*ca*. 1.57 $\text{cm}^3 \text{g}^{-1}$) than the one of the bi-modal carbon

Paper

(*ca.* 1.23 cm³ g⁻¹). Mesopores were found to represent the majority part of the pore structures of both carbons. The mesoporous volume for both samples is one magnitude higher than the micropore volume (*ca.* 0.1 cm³ g⁻¹) obtained by *t*-plot method using the slit-shaped pore model. Both the mesoporous and microporous volume of the phenolic-resinderived synthetic carbons were found decreased after Pd impregnation, *i.e. ca.* 20 % for mesopore volumes and *ca.* 40 % for micropore, suggesting that Pd may be deposited (*i*) both in micro and in mesopores or (*ii*) in mesopores with the blockage of micropores.



The structure and distribution of Pd nanoparticles on the catalysts were analysed by HR-TEM microscopy. Carbon microspheres were mechanically ground, dispersed in ethanol and sonicated; a sample droplet was placed onto the TEM sample grid and evaporated. In general, it appears that the trimodal carbon promoted a better size distribution of Pd nanoparticles. Figs. 2a and 2b show the HR-TEM microscopic images for the fresh catalyst of Pd/triC. The homogeneity of Pd in size (ca. 5 nm) and even Pd distribution within the pores of the carrier were observed. For the catalysts based on the bimodal carbon, on the other hand, Pd species of three different sizes are found. A large number of dispersed particles of Pd with particle size of ca. 1 nm were found for the Pd/biC catalysts, indicating the possibility of Pd deposition within micropores of bi-modal carbons. HR-TEM analysis (Figs. 2c and 2d) also showed a size variation of Pd nanoparticles with large aggregated particles with ca. 30 nm diameters. Therefore, one can see that two-tiered mesopores in the tri-modal synthetic carbon has a beneficial effect on promoting uniform size distribution of metal nanoparticles *i.e.* possibly by allowing the diffusion of Pd species into the hierarchical mesoporous structure and restricting the growth of Pd nanoparticles by the presence of 6.5 nm mesopores. While for the bi-modal synthetic carbon, the aggregation of Pd species in its monosized mesopores forming large Pd clusters cannot be avoided.

Catalysis Science & Technology




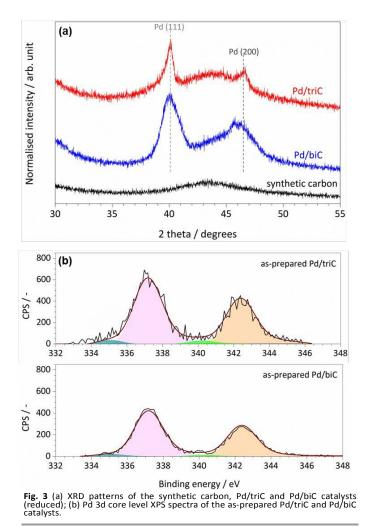
Fig. 2 HR-TEM microscopic images of Pd nanoparticles on (a-b) Pd/triC fresh catalysts; (c-d) Pd/biC fresh catalysts.

Fig. 3a shows the PXRD patterns of the reduced Pd catalysts and synthetic carbons. The synthetic carbon was revealed with a peak at the 2 θ value of *ca.* 43° corresponding to the (100) reflection of the graphite layers. The peaks at 2 θ = 40.1° and 46.7° are the supported Pd phases which are related to the (111) and (200) reflections of crystalline Pd(0). The average Pd particle diameters for each catalyst were estimated using integral breadth analysis and Scherrer formula²⁸⁻²⁹ on the Pd (111) diffraction peak. For the Pd/triC catalysts, the estimated average particle size by PXRD is 5.5 nm that corresponds well with the result based on HR-TEM analysis. PXRD analysis yielded an average Pd particle diameter of 9.8 nm for the Pd/biC catalyst.

Fig. 3b shows the Pd 3d XPS spectra along with the peak fittings (the normalised residual trace is about 10^{-2}) for the asprepared catalysts based on the synthetic carbons. The narrow feature of the peaks indicates that the accessible Pd species in the as-prepared samples possess mainly one oxidation state. For both catalysts, the dominating Pd $3d_{5/2}$ peaks with the binding energy (BE) of 337.1 eV were identified suggesting the presence of Pd species as their native oxidation state (Pd²⁺).^{30,31} For the as-prepared Pd/C catalysts, this is reasonable because the Pd catalyst (from Palladium(II) acetylacetonate precursor) was only reduced *in situ* prior to the continuous-flow reactions. Pd $3d_{5/2}$ peaks corresponding to Pd⁰ species (BE = 335.4 eV) were also identified.

XPS quantitative analysis of the as-prepared Pd/C catalysts was performed to show the support effect on the dispersion of Pd species. The elemental composition for the surfaces of samples showed that the accessible Pd species in the Pd/triC catalyst was about 23% higher than the ones in the Pd/biC, *i.e.* 2.83 *versus* 2.17 wt%. This result suggests that the well-developed mesoporous structure of the tri-modal carbon promoted a better dispersion of Pd species in its hierarchical pore matrix than the bi-modal carbon conforming to the N₂

adsorption analysis on the pore volumes of two synthetic carbons.



Results of continuous-flow catalytic reactions

The space-time yields (STY in kg L^{-1} h^{-1}) of hydrogenation reactions of various single-functional substrates in the compact reactor under continuous-flow conditions are summarised in Table 1. Hydrogen and substrate solutions were introduced using mass flow controller and HPLC pump and all results were collected under steady-state conditions. High efficiencies of hydrogenation of non-hindered triple bond were measured, namely quantitative yield of ethenylbenzene was achieved with ca. 65% conversion on all Pd-supported on synthetic carbon catalysts in a single pass with residence times $(\tau,)$ of *ca.* 4 s for phenylacetylene hydrogenation. Such heterogeneous catalytic system based on a structured compact reactor can provide an intensive reacting environment with relatively high values of STY, *i.e.* 29.5 kg L^{-1} h^{-1} for Pd/triC, comparable to the state-of-the-art materials under continuous-flow configurations^{32–35} (e.g. about 50 kg L^{-1} h^{-1} reported by Vilé et al.)³² and outperforming the performance of conventional heterogeneous catalytic processes for fine chemical synthesis with the STY in a range of $1-10 \text{ kg L}^{-1} \text{ h}^{-1}$.³⁶ Reactions were performed in an slight excess of hydrogen, *e.g.* mole flow-rate of substrate was 2.4×10^{-4} mol min⁻¹ whereas mole flow-rate of hydrogen was *ca.* 4.4×10^{-4} mol min⁻¹ under the conditions used (see note 'a' in Table 2). Due to consumption of hydrogen in the reactions very little gas was detected in the exit stream upon sampling. Ethylbenzene, as the product of consecutive hydrogenation of ethenylbenzene, was also detected in the hydrogenation of phenylacetylene (selectivity: 12% for Pd/biC, 8% for Pd/triC). Considering the high loading of palladium (3 wt.%) and the excess of hydrogen, hydrides are expected to be formed accounting for the over-hydrogenation of the carbon-carbon triple bond.³³

 Table 1
 Steady-state results^a of continuous-flow hydrogenation of various substrates over Pd-supported on phenolic-resin-derived synthetic carbon catalysts in the micro packed-beds.

Entry	Substrate	Catalyst	Product	Space-time yield [kg L ⁻¹ h ⁻¹] ^e	Yield [%] ^f
1 ^b		Pd/biC		24.3	56
1		Pd/triC		29.5	60
2 ^c	<pre>^ °</pre>	Pd/biC	ОН	22.3	55
	М	Pd/triC		23.9	59
3 ^c		Pd/biC	И ОН	22.9	50
3	СНз	Pd/triC	СН,	25.7	56
4 ^d	<u> </u>	Pd/biC		81.3	97
4	NO ₂	Pd/triC	NH ₂	83.8	100

^a samples for GC analyses was taken after ten minute of starting the reaction. ^b reaction conditions: $C_{\text{initial}} = 0.5 \text{ mol L}^{-1}$; T = 333 K; $\rho = 1 \text{ barg}$; $F_{\text{Liquid}} = 0.5 \text{ mL min}^{-1}$; F_{Gas}

= 10 mL(STP) min⁻¹; ethanol as the solvent. ^c reaction conditions: $C_{initial} = 0.5 \text{ mol L}^{-1}$; T = 318 K (for benzaldehyde hydrogenation); T= 328 K (for acetophenone hydrogenation); $\rho = 9 \text{ barg}$; $F_{Liquid} = 0.5 \text{ mL min}^{-1}$; $F_{Gas} = 8$

mL(STP) min⁻¹; ethanol as the solvent. ^d reaction conditions: $C_{\text{initial}} = 0.5 \text{ mol L}^{-1}$; T = 333 K; p = 9 barg; $F_{\text{Liquid}} = 0.5 \text{ mL min}^{-1}$; F_{Gas}

= 20 mL(STP) min⁻¹; ethanol as the solvent. ^e conversion and selectivity were determined by GC analyses. For all GC analyses, mass

balance error $\leq 1.5\%$.

 $^{\rm f}$ SD for STY data is \pm 0.5 kg L $^{-1}$ h $^{-1}$.

In Table 1, entries 2 and 3 list the results of hydrogenation of carbonyl groups (aldehyde and ketone) catalysed by the Pd/biC and Pd/triC catalysts. High selectivities to primary and secondary alcohols (> 96 %) with fairly good conversions (> 55 %) were achieved by using the combination of continuous-flow reactor and Pd on synthetic carbon catalysts. No overhydrogenated products or hydrogenolysis products were detected (by GC) for the two model reactions under the current conditions. The possible reasons for the observed high selectivity can be attributed to the advantages of the multifunctional compact reactor: (i) good mixing, providing most likely plug flow regime, as was shown for a similar packed-bed system earlier,¹⁸ (ii) good control of isothermicity, and (iii) short residence time (ca. 5 s). From entry 2 and 3 in Table 1, one can see that, in terms of the yield of the target products, catalytic hydrogenation of aldehyde over all Pd/C candidates outperformed acetophenone hydrogenation by ca. 8%. This is because in general the reactivity towards nucleophiles of aldehydes is known to be higher than that of ketones, i.e. the C=O bond energy of a carbonyl group: 170 kcal mole⁻¹ for $H_2C=O$ and 180 kcal mole⁻¹ for $R_2C=O$. Furthermore, for acetophenone, the size of the phenyl group

Paper

Catalysis Science & Technology

attached to the C=O may also lower its reactivity (larger groups sterically hinder the approach of nucleophiles). However, for the performance of the compact reactor in terms of STY, the production of 1-phenylethanol is better than the one of benzyl alcohol due to the difference in molar masses.

Hydrogenation of nitrobenzene to aniline is known as a highly exothermic reaction with a reaction enthalpy of 545 kJ mol^{-1.14} Good temperature control is essential to produce aniline and avoid generating intermediates which are formed in several parallel and consecutive reactions as suggested by Yeong et al^{14} and Höller *et al.*³⁸ All tested catalysts showed high selectivity towards the final amine product with excess supply of hydrogen at 2 s residence time (Eqn (2)). The integrated micro heat exchangers showed high efficiency for removing the heat release by the reaction. The expected adiabatic temperature rise (ΔT_{ad}) for the conditions used (0.5 mol L⁻¹ concentration, 100 % conversion, 0.5 mL min⁻¹ liquid flow-rate, 2 s residence time) was ca. 12 K (estimated by Eqn (3)), whereas a temperature rise of < 2 K was measured along the reaction channel, thus proving that isothermal condition was ensured during the reaction. In comparison with another study of this reaction using a microstructured falling film reactor (0.1 mol L⁻¹ initial concentration, 333 K, 1 barg, 0.5 mL min⁻¹ liquid flow-rate, 0.52 mL total reactor volume),¹⁴ a significant increase in aniline yield (max. ca. 70 % vs. 98 %) and spacetime yield (0.4 kg $h^{-1} L^{-1} vs. < 81$ kg $h^{-1} L^{-1}$) was achieved in the case of the packed-bed compact reactor (0.5 mol L^{-1} initial concentration, 333 K, 9 barg, 0.5 mL min⁻¹ liquid flow-rate, 0.68 mL single channel volume). In the present study, the production capacity of a single channel $(3 \times 3 \times 10 \text{ mm})$ in the compact reactor (for nitro benzene hydrogenation) was estimated as 1.62 kg day⁻¹ and it is limited by the capacity of the mass flow controller used in current study, *i.e.* 20 mL(STP) \min^{-1} maximum flow-rate (theoretical hydrogen consumption for reducing 0.5 mol L^{-1} nitrobenzene under conditions used is *ca*. 18 mL(STP) min⁻¹).

$$\Delta T_{ad} = Q / \left(\sum m \cdot c_{\rho} \right) = \left(\Delta H_{R} \cdot c_{\text{initial}} \cdot X \cdot F \cdot \tau \right) / \left(\sum m \cdot c_{\rho} \right)$$
(3)

where Q is the total heat liberated from the reaction, calculated from the standard reaction enthalpy ($\Delta H_R = -67 \text{ kJ} \text{ mol}^{-1}$),²⁷ initial substrate concentration (c_{initial}), conversion (X), flow-rate (F) and residence time (τ); m is the mass of catalyst bed (ca. 0.5 g) and ethanol (ca. 0.013 g); c_p is the specific heat capacity of carbon (0.7 J g⁻¹ K⁻¹) and ethanol (2.7 J g⁻¹ K⁻¹).

For hydrogenation reactions, the catalytic results in terms of STY and yield achieved by Pd/triC are better than the ones of Pd/biC. This can be attributed to a better dispersion of Pd nanoparticles within the hierarchical mesoporous structures of the tri-modal synthetic carbon as evidenced by the bulk characterisation of catalysts. On the other hand, the performance of the Pd/biC catalyst may be caused by the broad size distribution of Pd nanoparticles and observed formation of large Pd aggregates, leading to the leaching of Pd

species during multi-phase catalytic reactions. The Pd contents in the spent samples (used for more than 10 hours under different reaction conditions) were determined with the ICP analysis. The amounts of Pd contained in the spent Pd/triC and Pd/biC were 2.7 and 2.2 wt%, respectively, whereas 3 wt.% Pd in the fresh catalyst.

Pd nanoparticle morphology of the spent Pd/C catalysts was also examined by HR-TEM to check the effect of catalytic reactions on Pd nanoparticles within the porous structures of the synthetic carbons. As shown in Figs. 4a and 4b, for the Pd/triC catalyst, the catalytic reactions promoted broadening of Pd nanoparticles particle size distribution, resulting in a larger number of Pd particles ranging in size from 2 to 8 nm with majority of Pd nanoparticles still having the size of 5 nm. A same phenomenon was also noticed for Pd/biC catalysts (Figs. 4c and 4d), but with even broader size distribution, i.e. 1-15 nm. The post-reaction HR-TEM examination of Pd catalysts indicates that Pd species may not be stationary during liquid-phase catalytic hydrogenation reactions. By further comparing the spent Pd/biC with the spent Pd/triC, one can see that the packing of Pd nanoparticles in the spent Pd/biC is sparser and less uniform than that in the spent Pd/triC, confirming the structural effect of support on metal morphology.

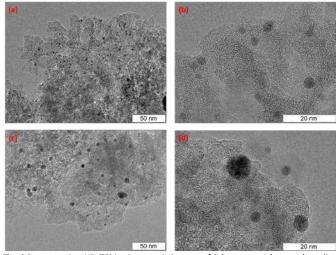
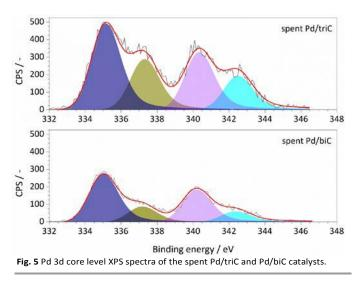


Fig. 4 Post-reaction HR-TEM microscopic images of Pd nanoparticles on phenolicresin-derived carbons. (a-b) spent Pd/triC catalysts; (c-d) spent catalyst Pd/biC catalysts.

The XPS survey spectra obtained from the spent catalysts are shown in Fig. 5. Comparing the XPS results of the as-prepared catalysts (Fig. 3b), the spectra of the spent samples exhibit an asymmetric broadening toward lower BE values. A distinct shift of Pd $3d_{5/2}$ peak towards lower BE (337.1 eV to 335.4 eV) was observed for both catalysts indicating the growth of the metallic Pd dispersed phase from the deposited Pd precursors on the synthetic carbons. Therefore, during the hydrogenation processes, partial of the Pd species remained as reduced resulting Pd phases with various oxidation states during the reactions. The coexistence of metallic Pd and Pd_xO_v/Pd^0

interfaces are the possible active sites for the hydrogenation reactions.³⁰ XPS analysis on the spent Pd/C catalysts also showed that the accessible Pd species on carbon surface were reduced, *i.e.* by *ca*. 8% for Pd/triC and *ca*. 11% for Pd/biC.

Since Pd species (e.g. leached Pd atoms from immobilised Pd nanoparticles) are believed to be transportable during catalytic reactions, an assumption can be made that the leaching of Pd species during reaction may be mainly attributed to the wash away of mobilised Pd species on carbon external surface and in large mesopores (42 nm). For the Pd nanoparticles within the well-developed secondary mesopores, though the presence of migration most of Pd species can still be trapped within and keep playing their active roles for catalytic reactions. Such solubilisation/redeposition of metal species from/on carbon materials were also noticed in our previous study of Heck/hydrogenation reactions within this compact reactor.²⁰ Therefore, further investigation on the migration of metallic species within porous supports during catalytic reactions is necessary to fully understand the phenomena, hence for better design of metal nanoparticles supported catalysts.



Pd/triC catalyst was further tested The with the hydrodehalogenation of aryl halides, see entries 1 and 2 in Table 2. For the liquid-phase hydrodehalogenation of bromobenzene, a 43% conversion was measured at 1 barg with 100% selectivity to benzene. For the less reactive chlorobenzene, a 26 % yield of benzene was obtained for the Pd/triC catalyst at 333 K and 1 barg. Hydrodehalogenation reactions usually are carried out in a batch reactor at high temperatures (> 500 K) and pressures (1 MPa)³⁸ and may require hours of reaction time.³⁹ Therefore, advantages of employing continuous mm-scale packed-beds are obvious from current study, i.e. simple operation, reasoable yield with short residence time (ca. 6 s) and high productivities with mild conditions.

 Table
 2
 Results^a
 of
 continuous-flow
 selective
 hydrogenation
 and

 hydrodehalogenation
 reactions of different substrates over Pd/triC catalysts in
 micro packed-bed configuration.
 reactions
 reactions

Entry	Substrate	Conversion [%]	Product	Selectivity [%]
1 ^b	── Br	43		100
2 ^b	⟨	26		100
3 ^c	0 ₂ N-	27	02N-	79
4 ^d	Br-	24	Br-	86
5 ^d		39	Br	51
6 ^d	Br	24	and the second second second	92

^a samples for off-line GC analyses was collected after ten minute of starting the reaction (steady- state operation). For all GC analyses, mass balance ≥ 98.5%. ^b reaction conditions: $C_{\text{initial}} = 0.2 \text{ mol L}^{-1}$; T = 333 K (for bromobenzene hydrogenation): p = 1 barg: F_{Linute} .

0.5 mL min⁻¹; $F_{Gas} = 6$ mL(STP) min⁻¹; triethylamine as additive; tetrahydrofuran as the solvent.

^c reaction conditions: $C_{\text{initial}} = 0.5 \text{ mol L}^{-1}$; T = 333 K; p = 1 barg; $F_{\text{Liquid}} = 0.5 \text{ mL min}^{-1}$; $F_{\text{Gas}} = 14 \text{ mL(STP) min}^{-1}$; tetrahydrofuran as the solvent.

^d reaction conditions: $C_{\text{initial}} = 0.5 \text{ mol L}^{-1}$; T = 333 K; p = 1 barg; $F_{\text{Liquid}} = 0.5 \text{ mL min}^{-1}$; $F_{\text{Gat}} = 14 \text{ mL}(\text{STP}) \text{ min}^{-1}$; triethylamine as additive; tetrahydrofuran as the solvent.

In developing practical hydrogenation processes for fine chemical and pharmaceutical industries one of the important questions is the chemoselectivity of a developed catalyst when dealing compound with multiple functional groups. Therefore, chemoselective hydrogenation of various multifunctional substrates over the Pd/triC catalyst was performed to assess its reactivity trend (entries 3-6 in Table 2) towards alkyne, halogen, nitro and aldehyde group. In the selective hydrogenation of a substrate containing terminal alkyne and nitro groups (i.e. 1-ethynyl-4-nitrobenzene, entry 3 of Table 2), the Pd/triC catalyst is more selective to the alkyne group than the nitro group giving 79% to 1-ethenyl-4-nitrobenzene as the hydrogenated product on a conversion of 27%. High selectivity to the alkyne group was also achieved by the Pd/triC catalyst in the selective hydrogenation of a halogenoarene with the terminal alkyne (i.e. 1-bromo-4-ethynylbenzene, entry 4 of Table 2). The catalytic activity of Pd/triC to nitro and bromo group was found comparable (entry 5 of Table 2). However, a slightly better selectivity to the nitro group than the one to bromo group was measured in the hydrogenation of 1-bromo-4-nitrobenzene, i.e. hydrogenated product of 4-bromoaniline 51% versus nitrobenzene 43%. When a substrate with bromo and aldehyde groups was used (e.g. 4-bromobenzaldehyde, entry 6 of Table 2), the Pd/triC catalyst has a tendency to cleave the bromo group from the benzene ring leading to a 92% selectivity to the hydrodehalogenated product of benzaldehyde.

In summary, the trend in the reactivity of different functional groups over the Pd/triC catalyst follows a general order alkyne >> nitro > bromo >> aldehyde. Currently, the nature of the metal on synthetic carbons and the type of the exposed crystal face area being carefully investigated in order to understand

Paper

the intrinsic activity of the developed Pd-supported on synthetic carbon catalysts in chemoselective hydrogenation reactions.

Catalyst longevity and stability were studied in extended continuous runs for the Pd/triC catalyst. Results are shown in Fig. 6. For the Pd/triC catalysed hydrogenation reactions, the product yield stabilised at between 5–10 min after the start-up of the system and remained at that level for almost 5 h of continuous run. The Pd/triC catalyst used in the long experiments was not fresh catalyst and has been used several times (up to 50 h of cumulative reaction time) in previous experiments for reducing different substrates and only solvent washing was employed after each reaction to regenerate the catalyst bed. Furthermore, since the catalysts were used for over 50 h of reaction in previous tests, any activity loss of Pd/triC would have been apparent. Such catalyst longevity demonstrated in this work may have implications for industrial processes where catalyst stability is often of paramount importance.

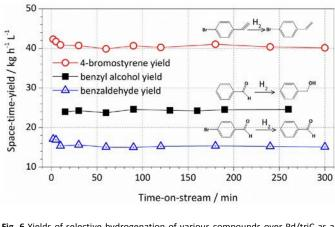


Fig. 6 Yields of selective hydrogenation of various compounds over Pd/triC as a function of reaction time. Conditions: see notes (c) in Table 1 and (d) in Table 2.

Conclusions

Paper

New synthetic carbons, with the pore structure specifically tailored for preparation of supported metal nanoparticles catalysts were used as supports for preparation of Pd catalysts by anaerobic incipient wetness method. N₂ adsorption analysis showed that carbon supports possess micro-mesoporous bimodal or tri-modal pore structures. HR-TEM, PXRD and XPS analyses of the catalysts showed that Pd nanoparticles were well dispersed within catalysts based on the tri-modal carbon (Pd/triC) with a monodispersed size of *ca*. 5 nm, whilst Pd catalysts based on the bi-modal carbon (Pd/biC) demonstrated a polydispersed distribution of Pd nanoparticle sizes.

The developed Pd/C catalysts were evaluated in liquid-phase selective hydrogenation and hydrodehalogenation reactions in a structured compact reactor. The combination of integrated intensified reactor and specifically designed catalysts, especially for the Pd/triC catalyst, results in rapid and efficient reduction of various functional groups under mild conditions.

The trend in the chemoselectivity of the Pd/triC catalys was evaluated as alkyne >> nitro > bromo >> aldehyde group. Due to the intensified heat transfer in the compact reactor, isothermal conditions were maintained for ensuring good selectivity and eliminating inherent hazards of exothermic reactions. The catalysts in the flow reactor system could be regenerated by solvent washing after the reaction. The developed Pd/triC catalyst demonstrated a good stability in long runs of model reactions and no deactivation of catalysts was detected in 5 hour continuous runs. The developed catalysts were reused up to 50 hours under flow conditions without loss of activity.

Based on the results obtained in this study, it is clear that carbons with hierarchical mesoporous structures are good candidates for developing new catalysts even using conventional preparation methods for intensified continuousflow catalysis in structured reactors. However, further investigation on catalysts-supports interaction within/on carbon porous structures during catalytic reactions will be essential for better designs of such transition metal supported on synthetic carbon catalysts.

Acknowledgements

Financial support from the Engineering and Physical Sciences Research Council (Engineering Functional Materials, EP/C519736/1), the Overseas Research Students Awards Scheme and the University of Bath Research Studentship is gratefully acknowledged. The assistance of Dr Martin Jennings Dr. Chris Muryn (School of Chemistry, The University of Manchester) on ICP-OES and XPS analyses is acknowledged. KW acknowledges the Royal Society for the award of an Industry Fellowship.

Notes and references

- 1 W. Ehrfeld, V. Hessel and H. Löwe, Microreactors, WILEY– VCH, Weinheim, 2000.
- 2 D. V. Bavykin, A. A. Lapkin, S. T. Kolaczkowski and P. K. Plucinski, *Appl. Catal., A*, 2005, **288**, 175–184.
- 3 P. K. Plucinski, D. V. Bavykin, S. T. Kolaczkowski and A. A. Lapkin, *Catal. Today*, 2005, **105**, 479–483.
- 4 S. Ferrouillat, P. Tochon and H. Peerhossaini, *Chem. Eng. Proc.*, 2006, **45**, 633–640.
- 5 M. T. Kreutzer, F. Kapteijn, J. A. Moulijn and J. J. Heiszolf, *Chem. Eng. Sci.*, 2005, **60**, 5895–5916.
- 6 A. Julbe, D. Farrusseng, D. Cot and C. Guizard, *Catal. Today*, 2001, **67**, 139–149.
- 7 J. Frauhammer, G. Eigenberger, L. von Hippel and D. Arntz, *Chem. Eng. Sci.*, 1999, **54**, 3661–3670.
- 8 G. Kolios, J. Frauhammer and G. Eigenberger, *Chem. Eng. Sci.*, 2002, **57**, 1505–1510.
- 9 G. Kolb, J. Schurer, D. Tiemann, M. Wichert, R. Zapf, V. Hessel and H. Lowe, J. Power Sources, 2007, **171**, 198–204.
- 10 U. K. Singh and M. A. Vannice, *Appl. Catal., A*, 2001, **213**, 1–24.
- 11 S. L. Poe, M. A. Cummings, M. P. Haff and D. T. McQuade, Angew. Chem. Int. Ed., 2006, 45, 1544–1548.

8 | Catal. Sci. Technol., 2015, 00, 1-3

- 12 J. Kobayashi, Y. Mori and S. Kobayashi, *Adv. Synth. Catal.*, 2005, **347**, 1889–1892.
- 13 J. Kobayashi, Y. Mori, K. Okamoto, R. Akiyama, M. Ueno, T. Kitamori and S. Kobayashi, *Science*, 2004, **304**, 1305–1308.
- 14 K. K. Yeong, A. Gavriilidis, R. Zapf and V. Hessel, *Catal. Today*, 2003, 81, 641–651.
- 15 S. R. A. de Loos, J. van der Schaaf, M. de Croon, T. A. Nijhuis and J. C. Schouten, *Chem. Eng. J.*, 2011, **167**, 671–680.
- 16 S. R. A. de Loos, J. van der Schaaf, M. de Croon, T. A. Nijhuis and J. C. Schouten, *Chem. Eng. J.*, 2012, **179**, 242–252.
- 17 M. W. Losey, M. A. Schmidt and K. F. Jensen, *Ind. Eng. Chem. Res.*, 2001, **40**, 2555–2562.
- 18 P. K. Plucinski, D. V. Bavykin, S. T. Kolaczkowski and A. A. Lapkin, *Ind. Eng. Chem. Res.*, 2005, **44**, 9683–9690.
- 19 X. Fan, A. A. Lapkin and P. K. Plucinski, *Catal. Today*, 2009, 1475, S313–S318.
- 20 X. Fan, M. Manchon Gonzalez, W. Karen, S. R. Tennison, A. Kozynchenko, P. K. Plucinski and A. A. Lapkin, J. Catal., 2009, 267, 114–120.
- 21 A. Taguchi and F. Schuth, *Micropor. Mesopor. Mater.*, 2005, **77**, 1–45.
- 22 H. Tamai, U. Nobuaki and H. Yasuda, *Mater. Chem. Phys.*, 2009, **114**, 10–13.
- 23 23. H. Tamai, J. Ogawa and H. Yasuda, *J. Colloid Interface Sci.*, 2003, **260**, 312–316.
- 24 A. Pigamo, M. Besson, B. Blanc, P. Gallezot, A. Blackburn, O. Kozynchenko, S. Tennison, E. Crezee and F. Kapteijn, *Carbon*, 2002, **40**, 1267–1278.
- 25 S. R. Tennison, Appl. Catal. A: Gen., 1998, **173**, 289–311.
- 26 26. N. Krishnanakutty and M. A. Vannice, *J. Catal.*, 1995, **155**, 312–326.
- 27 X. Fan, H. S. Chen, Y. L. Ding, P. K. Plucinski and A. A. Lapkin, *Green Chem.*, 2008, **10**, 670–677.
- 28 A. L. Patterson, Phys. Rev. Lett. 1939, 56, 978-982.
- 29 J. L. Langford and A. J. C. Wilson, J. Appl. Cryst. 1978, 11, 102–113.
- 30 R. Burch, E. Halpin, M. Hayes, K. Ruth and J. A. Sullivan, Appl. Catal., B, 1998, 19, 199–207.
- 31 A. L. Guimaraes, L. C. Dieguez and A. Schmal, J. Phys. Chem., B, 2003, 107, 4311–4319.
- 32 G. Vilé, N. Almora-Barrios, N. López and J. Pérez-Ramírez, ACS Catal., 2015, **5**, 3767–3778.
- 33 G. Vilé, N. Almora-Barrios, S. Mitchell, N. López and J. Pérez-Ramírez, Chem. Eur. J., 2014, 20, 5926–5937.
- 34 A. J. McCue, F.-M. McKenna and J. A. Anderson, Catal. Sci. Technol., 2015, 5, 2449–2459.
- 35 A. McCue and J. Anderson, *Front. Chem. Sci. Eng.*, 2015, **9**, 142–153.
- 36 E. Klemm, in Topical Workshop Catalysis, DFG Priority Program 1362, University of Stuttgart, Stuttgart, 2011.
- 37 V. Höller, D. Wegricht, I. Yuranov, L. Kiwi-Minsker and A. Renken, *Chem. Eng. Technol.*, 2000, **23**, 251–255.
- 38 K. Konuma and N. Kameda, J. Mol. Catal. A: Chem., 2002, 178, 239–251.
- 39 F. Alonso, I. P. Beletskaya and M. Yus, Chem. Rev., 2002, 102, 4009–4091.

Pd/C catalysts based on synthetic carbons with bi- and tri-modal poresize distribution: applications in flow chemistry

Highlight the novelty of the work

Synthetic carbons with hierarchical mesopores are promising for developing new catalysts for intensified continuous-flow catalysis in structured reactors.

Graphical Abstract

