PCCP

Accepted Manuscript



This is an *Accepted Manuscript*, which has been through the Royal Society of Chemistry peer review process and has been accepted for publication.

Accepted Manuscripts are published online shortly after acceptance, before technical editing, formatting and proof reading. Using this free service, authors can make their results available to the community, in citable form, before we publish the edited article. We will replace this Accepted Manuscript with the edited and formatted Advance Article as soon as it is available.

You can find more information about *Accepted Manuscripts* in the **Information for Authors**.

Please note that technical editing may introduce minor changes to the text and/or graphics, which may alter content. The journal's standard <u>Terms & Conditions</u> and the <u>Ethical guidelines</u> still apply. In no event shall the Royal Society of Chemistry be held responsible for any errors or omissions in this *Accepted Manuscript* or any consequences arising from the use of any information it contains.



www.rsc.org/pccp

Journal Name

ARTICLE TYPE

Cite this: DOI: 10.1039/xxxxxxxxx

Received Date Accepted Date

DOI: 10.1039/xxxxxxxxxx

www.rsc.org/journalname



Is C₅₀ a superaromat? Evidence from electronic structure and ring currents calculations[†]

Ana Sanz Matías*^a, Remco W. A. Havenith^b, Manuel Alcamí^c and Arnout Ceulemans*^a

The fullerene-50 is a 'magic number' cage according to the $2(N+1)^2$ rule. For the three lowes' isomers of C_{50} with trigonal and pentagonal symmetries, we calculate the sphericity index, the spherical parentage of the occupied π -orbitals, and the current density in an applied magnetic field. The minimal energy isomer, with D_3 symmetry, comes closest to a spherical aromat comperator superaromat. In the D_{5h} bond-stretch isomers the electronic structure shows larger deviations from the ideal spherical shells, with hybridisation or even reversal of spherical parentages. It is shown that relative stabilities of fullerene cages do not correlate well with aromaticity, unlike the magnetic properties which are very sensitive indicators of spherical aromaticity. Superaromatic diamagnetism in the D_3 cage is characterized by global diatropic currents, that encircle the whole cage. The breakdown of sphericity in the D_{5h} cages gives rise to local paratropic countercurrents.

1 Introduction

Orbital levels of globular molecules can be associated with scalar or tensor spherical harmonic functions on the basis of a common nodal structure^{1,2}. Spherical aromaticity arises whenever the occupied frontier orbitals correspond to a closed parent spherical shell. For scalar harmonics these magic electron counts fulfill the $2(N+1)^2$ rule³. In contrast to 2D Hückel aromats, 3D spherical aromats or superaromats are particularly hard to find, since in fact they have to obey three requirements: i) the overall shape of the molecule has to be close to a hollow sphere, ii) the electron

count has to fulfill the magic rule, and iii) the projection of the orbitals on the spherical harmonics must yield complete spherical shells⁴.

Fullerenes are hollow carbon cages formed by hexagons and pentagons which, in spite of allowing closure, bring strain to the structure 5-7. Although a plethora of fullerene cages is mathematically possible, only a few have been detected experimentally⁸. In view of their approximate globular shape fullerenes could be expected to be promising targets for spherical aromaticity. However, the two most prominent peaks in the mass spectra of evaporated graphite correspond to C_{60} and C_{70} ⁹, neither of which holds a magic electron count^{10,11}. The exceptional stability of icosahedral C₆₀ has been attributed to it being the first leapfrog cage with isolated pentagons⁷. The frontier orbitals of leapfrog cages are based on entangled spherical shells^{12,13}, which is exactly the opposite of the spherical shell model. Likewise C₇₀ represents the first case of a cylindrical fullerene with isolated pentagons 14 . It too corresponds to a severe symmetry breaking of the spherical model.

Another intense peak in the mass spectrum corresponds to C_{50} . This is a magic electron count which fulfils the $2(N+1)^2$ rule with N=4. Despite theoretical research has already been carried out on its isomers^{15–18}, little attention has been paid to what is mentioned as a cause of their different stability: spherical arc maticity¹⁹. This paper will be devoted, through a distinct ap-

^a Department of Chemistry, University of Leuven, Celestijnenlaan 200F, B-3001 Leuven, Belgium. Fax: (+32)16-327992. E-mail: ana.sanzmatias@chem.kuleuven.be, arnout.ceulemans@chem.kuleuven.be.

^b Theoretical Chemistry, Zernike Institute for Advanced Materials and Stratingh Institute for Chemistry, University of Groningen, Nijenborgh 4, 9747 AG Groningen, The Netherlands, Tel: (+31)50-3637754, E-mail: r.w.a.havenith@rug.nl, and Ghent Quantum Chemistry Group, Department of Inorganic and Physical Chemistry, Ghent University, Krijgslaan 281 (S3), B-9000 Gent, Belgium

^c Departamento de Química, Módulo-13, Universidad Autónoma de Madrid, Cantoblanco, 28049 Madrid, Spain. Tel: (+34)91-4973857. E-mail: manuel.alcami@uam.es; and Instituto Madrileño de Estudios Avanzados en Nanociencias (IMDEA-Nanociencia), Cantoblanco 28049 Madrid, Spain. E-mail: manuel.alcami@imdea.org

 $[\]dagger$ Electronic Supplementary Information (ESI) available: CASSF(18,12) calculations results for C₅₀ D_{5h}; detailed results of spherical parentages for C₅₀ D₃ and D_{5h}. See DOI: 10.1039/b000000x/

proach, to a detailed examination of the electronic structure of 50-fullerenes, with special attention to the role of spherical aromaticity.

Isomers of C₅₀

Among the 271 possible isomers of C_{50} , high level calculations invariably point to the extra stability of only two C_{50} isomers, with D₃ and D_{5h} symmetry ^{15–18}. Interestingly, these are the only isomers without triplets of directly fused pentagons. They are shown in Fig.1, together with their Schlegel diagrams.

For the D_3 isomer a modified Schlegel diagram was adopted to obtain a better visualization of the symmetry. Since the main rotational axis of the molecule, C_3 , crosses through the top and bottom carbon atoms instead of being centred in a hexagon, a standard Schlegel projection in a hexagon will not offer a suitable representation of the trigonal symmetry. Instead we erase the bottom carbon atom (atom 5 in Fig. 1, situated in the center of three fused hexagons) and replace it by a triangle linking its three surrounding atoms. Consequently, when the Schlegel projection is performed through this triangle, the symmetry of the structure is preserved. The D_3 isomer consist of six isolated pentagon-pentagon pairs which are arranged in a trigonal way. Top and bottom of the trigonal axis are occupied by a carbon atom lying in the centre of three adjacent hexagons, and linked to three pentagon-pentagon pairs.

The D_{5h} structure on the other hand is a regular pentagonal prism, with five isolated pentagon-pentagon pairs arranged around the equator, and a top and bottom isolated pentagon. For the D_{5h} structure, Lu et al.¹⁷ found two stable bond-stretch isomers²⁰, denoted hereafter as A and B, with different bond lengths within the same connectivity. Both isomers differ in their frontier orbitals: while in the most stable one (A) the HOMO corresponds to an orbital of a_1 ' symmetry and the LUMO to an orbital of a_2 ' symmetry, for the B isomer the HOMO and LUMO orbitals are exchanged (HOMO a_2 ' and LUMO a_1 '). As we will discuss later these different electronic distributions yield to very different structures and values of aromaticity.

According to previous calculations^{15,18} the D₃ structure is the most stable, despite the presence of six adjacent pentagons (AP) as compared to only five AP's in the D_{5h} isomer. This represents an exception to the Pentagon Adjacency Penalty Rule (PAPR)^{21,22}, which states that the most stable fullerene isomer corresponds to the one with the lowest number of Adjacent Pentagons and for every extra AP a destabilization of the system between 0.8-0.9 eV is expected.

So far experimental isolation of 50-fullerenes is limited to the preparation of the chloro-derivative, decachlorofullerene[50] $C_{50}Cl_{10}$ ²³. It was demonstrated by a variety of techniques that this derivative most likely has a D_{5h} structure, with the ten chlorine atoms attached to the equatorial pentagon-pentagon fu-

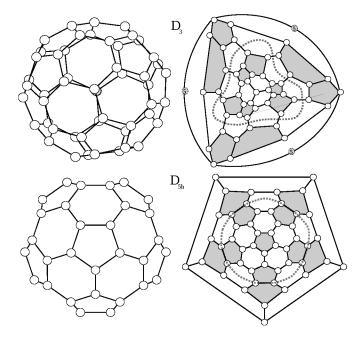


Fig. 1 C_{50} isomers D_3 and D_{5h} viewed from the main symmetry axes and their Schlegel projections. Dashed lines mark the equatorial regions of each molecule. Pentagons are colored in grey, and on the D_3 figure, atom 5 is shaded.

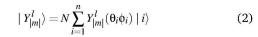
sions²⁴. This compound was nicknamed 'saturnene' in view of the chlorine ring around its equator. In contrast the ground state of unsubstituted C_{50} has not yet been characterized experimentally.

2 Methodology

D₃, D_{5h}(A) and D_{5h}(B) symmetries structures were generated with CaGe²⁵ software and optimized using density functional theory (DFT). In particular, the B3LYP functional^{26,27} and the 6-31G^{*} basis set were chosen. These calculations were carried out using the GAUSSIAN program²⁸. Isomerization between the A and B states was further investigated with MOLPRO²⁹. A Hückel calculation was performed in order to obtain energy levels diagrams and π bond orders³⁰. For a given fullerene, keeping to a minimum the sum of squares of the distance from each atom to a least squares sphere yields *S*, the least squares sphericity parameter³¹:

$$S = \left[\frac{n\sum_{i=1}^{n} r_i^2}{\left(\sum_{i=1}^{n} r_i\right)^2} - 1\right]^{1/2}$$
(1)

where *n* is the total number of atoms (50 in our case) and r_i is the distance from the i^{th} atom to the geometric center of the molecule. If the atoms of the molecule lie over a perfect sphere, *S* is equal to zero. Cage orbitals with a well defined spherical parentage are obtained by projecting the spherical harmonic functions onto the atomic basis set:



Here $Y_{|m|}^{l}$ is the real spherical harmonic obtained from the combination of the spherical harmonics defined by an angular momentum quantum number l and magnetic quantum numbers $+m_{l}$ and $-m_{l}$. The coordinates $\theta_{i}\phi_{i}$ refer to the angular position of carbon atom i, and $|i\rangle$ is the atomic $2p_{z}$ basis function on that atom. N is a normalizer. Strict orthogonality of orbitals with different spherical quantum numbers is not guaranteed, since they are based on the projection of continuous spherical functions onto a finite basis set. Nevertheless for the occupied combinations deviations from orthogonality turn out to be very small. The spherical parentage of the k^{th} Hückel molecular orbital (MO) is determined by calculating the overlap between the spherical orbitals and the Hückel result:

$$\langle Y_{|m|}^{l} \mid MO^{k} \rangle = N \sum_{i=1}^{n} \langle Y_{|m|}^{l}(\theta_{i}\phi_{i}) \mid C_{i}^{k} \rangle$$
(3)

Here C_i^k is the coefficient of the i^{th} atomic orbital in the (normalized) k^{th} molecular orbital.

Nucleus independent chemical shifts (NICS, ppm)³² were computed at the centre of the cage using the GIAO method. Current density maps were calculated at BLYP/6-31G* level using the ipsocentric choice of origin as implemented in GAMESS-UK³³ and SYSMO³⁴. Diatropic and paratropic currents are represented, respectively, by anticlockwise and clockwise circulations.

3 Results

3.1 Ground state of C₅₀

A summary of the optimization calculations results can be found in Table 1. In excellent agreement with the literature, D_3 is the most stable isomer followed by $D_{5h}(B)$ and $D_{5h}(A)$, 2.23 and 5.58 kcal/mol higher in energy. D_3 HOMO-LUMO gap is also significantly higher, indicative of a larger aromaticity⁴. The different sphericity is due to the distribution of adjacent pentagon pairs (6 and 5, respectively) on the structures and has been pointed previously as the reason for the energy difference between these isomers¹⁸. However, the higher sphericity of the atomic framework is not a warranty of a neat closed spherical shell electronic structure.

Table 1 Adjacent pentagons, relative energy difference with respect to the D₃ singlet (kcal/mol), HOMO-LUMO gap (eV), sphericity (*S*) and NICS (ppm) for D₃, $D_{5h}(A)$ and $D_{5h}(B)$ C₅₀ isomers.

Isomer	AP	E _{rel}	Gap	S	NICS
D_3	6	0	2.27	0.024	-40.3
$D_{5h}(A)$	5	5.58	1.27	0.037	-32.5
$D_{5h}(B)$	5	2.23	1.37	0.051	-2.7

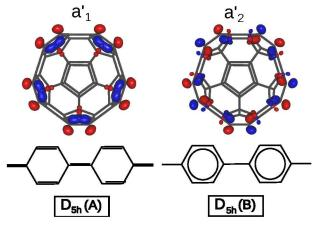


Fig. 2 Bond alternation in the equatorial belts for the A (Fries) and B (Clar) isomers of C_{50} , and orbital pictures of the frontier molecular orbitals (A isomer: a_1 ' HOMO, a_2 ' LUMO).

The difference in geometry between D_{5h} A and B isomers is most pronounced on the equatorial belt. The calculated length of C-C bonds for the equatorial pentagon-pentagon fusions is 1.396 Å for the A isomer, versus 1.478 Å for the B isomer. As noted by Lu et al., in the A isomer the pentaphenyl belt has a quinoid-lik valence-bond structure, while in the B isomer it is a sequence of aromatic benzenes¹⁷, as shown in Fig. 2. Accordingly the two bonding schemes can be characterized according to the standard templates as a Fries structure for A, and a Clar structure for B.

While the two bond-stretch isomers are close in energy, their HOMO and LUMO are interchanged: for A, the HOMO has a_1 ' orbital symmetry and the LUMO a_2 ', while for B it is the opposite (HOMO a_2 ' and LUMO a_1 '). These MOs are mainly concentrated along the equator of the molecule. The a_1 ' orbital is bonding on the C-C bonds at the pentagon-pentagon fusions, and thus will be occupied in the Fries structure. In contrast the a_2 ' is antibonding and thus will favor single bonds on these sites, yielding a chain of isolated aromatic sextets which is typical for a Clar structure. Since the two structures are close both in energy and in geometry, we have investigated whether electron correlation effects could stabilize an intermediate resonant structure.

First it should be noted that both D_{5h} isomers A and B have, a shown by a CASSCF(18,12) 6-31G calculation, an undoubtedly monodeterminantal wavefunction. The obtained energy difference between them (3.06 kcal/mol, Table S9) is in agreement with the DFT results, which yield a 3.35 kcal/mol gap (Table 1). In order to explore the possibility of the above mentioned resonant isomer lying lower in energy than A and B, further calculations are performed on intermediate structures. The ground state singlet and a state average calculation including the GS and first excited state singlet are carried out using CASSCF(6,6) with a 6-

MO	$g_{z^{4}}$	$g_{z^{3}x}$	g_{z^3y}	$g_{z^2(x^2-y^2)}$	g_{z^2xy}	g_{zx^3}	g_{zy^3}	$g_{x^4+y^4}$	$g_{xy(x^2-y^2)}$	Σ(%)
17	0.00	0.00	0.00	0.00	0.08	89.75	0.00	0.00	0.05	89.88
18	0.00	0.08	0.90	66.80	3.08	0.00	0.11	25.79	1.22	97.97
19	0.00	2.48	0.07	3.08	65.66	0.01	0.02	1.21	25.84	98.36
20	96.85	0.01	0.34	0.00	0.00	0.00	0.06	0.00	0.00	97.25
21	0.00	0.02	0.01	4.47	18.48	0.06	0.00	12.44	51.16	86.63
22	0.00	0.00	0.04	18.47	4.46	0.03	0.00	51.20	12.44	86.62
23	0.07	18.65	47.60	0.14	0.31	0.00	14.51	0.26	0.13	81.66
24	0.06	35.71	30.63	0.20	0.49	0.00	13.99	0.32	0.26	81.64
25	0.03	23.35	0.43	0.09	0.42	0.00	64.12	0.06	0.21	88.70
∑(%)	97.01	80.31	80.00	93.24	92.97	89.87	92.81	91.28	91.30	

Table 2 Overlap of D₃ isomer molecular orbitals 17-25 with the real spherical harmonics $Y_4^{40}(g_{z^4}), Y_4^{41}(g_{z^3x}), Y_4^{4,-1}(g_{z^3y}), Y_4^{42}(g_{z^2(x^2-y^2)}), Y_4^{4,-2}(g_{z^2xy}), Y_4^{4,-3}(g_{zxy}), Y_4^{4,-3}(g_{zy^3}), Y_4^{4,-3}(g_{zy^3}), Y_4^{4,-4}(g_{xy(x^2-y^2)})$.

31G basis set. The intermediate coordinates are obtained through linear combinations (interpolation) of A and B leading to the interconversion of A and B. While no energy well is observed, there seems to be an avoided crossing at 0.6 B + 0.4 A (Fig. S1), coordinate in which both A and B electronic structures coexist in a resonant structure. The barrier between B and A amounts to 33 kcal/mol.

The Hückel calculation for the D_{5h} graph, with all nearest neighbour interactions equal, invariably yields the ground state of the B isomer. However by changing the orbital occupation numbers of the frontier orbitals, one can study the bonding scheme in the A isomer as well. The Hückel π bond order of C-C bonds in equatorial pentagon-pentagon fusions clearly reproduces the DFT results: in the A isomer this bond order is 0.528 in agreement with the proposed Fries structure, while for B it is 0.385, showing a preponderant Clar structure.

3.2 Spherical Parentages

Spherical parentages of occupied molecular π -orbitals have been calculated on the basis of the Hückel eigenvectors, which only take into account the connectivity of the cage. As an example in Table 2 we report the results of overlap calculations between the nine highest occupied Hückel MOs (HMOs 17-25) and the g-type spherical harmonics. As can be seen the g-parentage of these orbitals is never lower than 81%. A global survey of the overlap percentages between HMOs and spherical harmonics is provided in Table 3.

Table 3 Percentage of overlap between s, p, d, f, and g spherical harmonics and HMOs for C_{50} isomers D_3 , $D_{5h}(A)$ and $D_{5h}(B)$.

1	HMO	D3	D_{5h} (A)	D_{5h} (B)
0 (s)	1	100	100	100
1 (p)	2-4	\sim 99.7	\sim 99.8	\sim 99.8
2 (d)	5-9	> 95	> 97	> 97
3 (f)	10-16	> 91	> 92	> 92
4 (g)	17-24	> 81	> 81	> 81
4 (g)	HOMO	88 (a ₁ ')	92.2 (a ₁ ')	0 (a ₂ ')

4 | Journal Name, [year], [vol.],1-8

For the D_3 cage the valence orbital shell shows a close match with the particle on a sphere model: the 25 occupied orbitals correspond to a closed spherical shell up to l=4. This is confirmed by the energy diagram in Fig. 3. Since the symmetry and shape of the Hückel and DFT MOs are similar, the spherical shell structure is also retrieved in the DFT orbital ordering.

For D_{5h} , on the other hand, the results show a large difference between the A and B isomers. The Hückel result for the D_{5h} cage yields a HOMO with a_2 ' symmetry, which corresponds to the HOMO of the B-isomer. For this orbital the sign of the eigenvector in the equator alternates ten times when going around, indicating that it has an l=5 parentage. Indeed the overlap of this HOMO with the l=4 g-harmonics is exactly zero, as the g-orbitals do not subduce an a_2 ' symmetry:

$$\Gamma_{l=4}(D_{5h}) = a'_1 + e'_1 + e'_2 + e''_1 + e''_2 \tag{4}$$

As a result the B isomer is found to be characterized by a pseudo-spherical shell, in which one of the g-orbitals is replaced by an *h*-orbital. The ground state of the B isomer thus is not a spherical aromat, and consequently, the filling rule for spherical shells does not apply. In contrast, in the A isomer the HOMO has a₁' symmetry, and can be identified as the LUMO of the Hückel calculation. This orbital has a close resemblance to the z⁴ harmonic function of the g-shell. By occupying this orbital instead of the a₂' HOMO, the occupation of the g-shell is completed, and the sphericity of the electronic structure is nicely restored. The results of overlap calculations thus indicate that for the D₃ and $D_{5h}(A)$ C_{50} isomers the projection of the occupied π -orbitals on the spherical harmonics yields complete spherical shells, while for the $D_{5h}(B)$ isomer it does not. However, as we pointed out in the introduction while the mapping on closed spherical shells is a criterion for spherical aromaticity, it is not sufficient. The degree of distortion of sphericity is equally important. Ring current density plots provide a way to investigate this further.

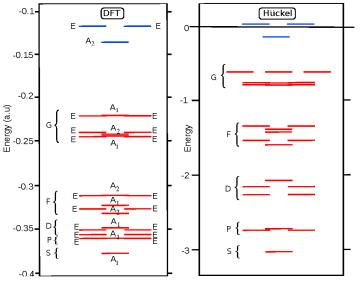


Fig. 3 Diagrams of the energetic levels for the C_{50} isomer D_3 : on the left, the orbital scheme obtained from the DFT B3LYP/6-31G* optimization and from Hückel Theory on the right. The occupied orbitals are red, the unoccupied blue. Molecular orbitals symmetry labels are also shown. The shells are indicated with brackets.

3.3 Ring Currents

Annulenes which satisfy Hückel's rule display a diatropic ring current when subjected to a magnetic field which is oriented perpendicular to the plane of the molecule. The diatropic ring current is mainly due to the diamagnetic response of the π -electron cloud³⁵. Likewise in true spherical aromats one expects that application of a magnetic field would induce a global diatropic rotation of the electron cloud about the axial direction of the magnetic field³⁶. To study this effect we have applied a magnetic field along the principal rotational axis of the C500-isomers, and made plots of the current densities in perpendicular planes at various latitudes. Current density plots showing the contribution from the π orbitals for the C₅₀ isomers are presented in Fig. 4. When the projection plane is next to an atom, current density may be higher than average, hence the large arrows that appear occasionally in the plots. As shown in Fig. 4 the current plots for the D_3 isomer are the ones that are most consistent with a global diatropic circulation. This is especially clear for the plots in the planes at 5.0 and 2.5 a.u., which avoid direct atomic contact. Due to the large HOMO-LUMO gap, the coefficients of the transitions are small, i.e., the total currents seem to be composed of many allowed transitions, each with a small contribution.

The case for the D_{5h} geometry is less clear cut and the two isomers behave differently. For the D_{5h} (A) isomer currents are still diatropic on the poles and tropics, but near the equator paratropic counter currents are observed. The B isomer shows analogous characteristics but the paratropic aspects are more pronounced in

line with the incomplete filling of the spherical g-shell. In both cases, the centered paratropic current that appears at 4.42 a.u. (Fig.4) corresponds to the bottom pentagon of the cage. Since the projection plane is parallel to it, the plot obtained is comparable to those of annulenes. Thus it is not a global current but a local one, not representative of the character of the molecule as a whole.

A more detailed understanding can be obtained by analyzing the separate excitations to virtual orbitals that contribute to the magnetic response. Both D_{5h} isomers are characterized by a sma'' HOMO-LUMO gap. The corresponding excitations have the symmetry of the z-component of the magnetic dipole operator:

$$a_1' \times a_2' = A_2' = \Gamma(R_z) \tag{5}$$

The matrix element in this operator appears to be strong since both levels share an l=5 parentage.

As we have already indicated the a_2 ' orbital has no *g*-character. but its Hückel projection overlaps to almost 99% with the a_2 ' component of the l=5 shell. The relevant *h*-orbital is expressed as:

$$\sin^5 \theta \, \sin 5\phi \sim 5x^4 y - 10x^2 y^3 + y^5 \tag{6}$$

The remaining a_1 ' orbital shows a strong overlap with the *g*-shell, 92.2% according to Table 3, nevertheless it also overlap to a significant extent of 26% with the a_1 ' component of the l=5 shell. The corresponding function is given by:

$$\sin^5 \theta \, \cos 5\phi \sim 5xy^4 - 10x^3y^2 + x^5 \tag{7}$$

The large simultaneous overlaps with equisymmetric l=4 and l=5 parent harmonics indicates that we have arrived at a point in the spectrum where orthogonality of the projected spherical harmonics breaks down as a result of the finite size of the atomic basis set. The affiliation of the HOMO and LUMO to two complementary components of the *h*-shell explains the large paratropic contribution of this excitation, since the mixing of both by the magnetic dipole operator will create a large orbital moment along the z-axis.

As for the D_{5h} A isomer, it is clear that the weak surrounding diatropic current is generated by small contributions of many different excitations from the π molecular orbitals below the HOMO (from the MOS 142-149 to the LUMO and above). However, be sides the main HOMO-LUMO excitation, other transitions seem also highly contributing to the global paratropic picture, such as $146 \rightarrow 151$, $147 \rightarrow 151$ (mainly) and $150 \rightarrow 156$.

4 Discussion

Our results show that, as compared to 2D cylindrical aromats, spherical analogues show more extensive hybridization between spherical shells. The reason is that point group symmetries ar often too low to discriminate between spherical parentages. This

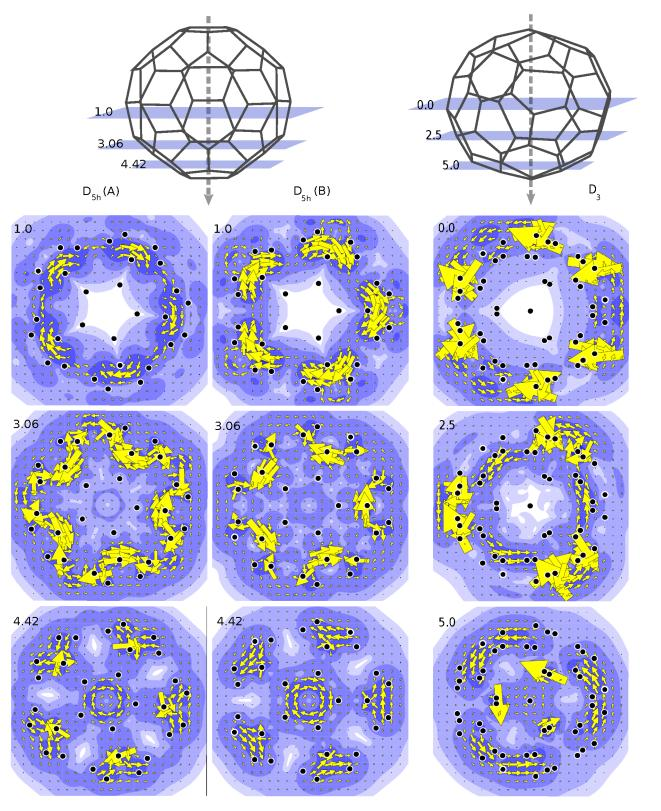


Fig. 4 On top, diagrams showing the planes (a.u.) used to project the current density arising from the π orbitals of the D_{5h}(A), D_{5h}(B) and D₃. Below are the resulting plots. The contours and shading in the maps show the modulus of induced current density and the arrows represent its projection in the plotting plane. Diatropic and paratropic currents are represented, respectively, by anticlockwise and clockwise circulations. The projection of carbon atoms in the plane is marked as black circles.

6 | Journal Name, [year], [vol.],1–8

effect becomes more pronounced in the frontier orbital region. As an example total symmetry in the D_{5h} point group was unable to distinguish l=4 and l=5 components. This would imply that one should direct the search for superaromats to clusters with high symmetries. The highest point groups are the tetrahedral, octahedral and icosahedral groups, but these give rise to atomic orbit counts that are divisors of the group orders 24, 48, and 120 respectively, and these counts are mostly not commensurate with magic numbers such as 32, 50 or 72.

Compatibility between magic counts and symmetry numbers thus would require a different strategy, by adjusting electron counts through doping with hetero-atoms. A successful example is the endohedral $U@C_{28}$ metallo-fullerene, where the carbon cage has tetrahedral symmetry and attains the magic electron count of 32 by doping with four electrons from uranium³⁷.

The link between fullerene stability and magic electron counts is not well established either. The most stable fullerenes C₆₀ and C₇₀ are not aromats. Clearly the stability of the neutral fullerenes is dictated more by the frequency of occurrence of stable motifs, i.e. the fact that pentagons are isolated as in C_{60} and C_{70} or the absence of pentagon triplets as in C_{50} , rather than by electron count. Nevertheless the higher aromatic character of some isomer can affect the expected stability by taking only into account the distribution of motifs. For the three analysed structures of C_{50} the D_3 isomer complies best with a spherical aromat. It has a higher degree of sphericity and a neat closed shell spherical parentage. According to DFT calculations it is slightly more stable than the D_{5h} isomers, even though the PAPR rule would predict it to be around 20 kcal/mol less stable. Therefore a most favourable electronic structure (i.e. enhanced aromaticity) can stabilize some isomers of neutral fullerenes and favour structures with a worst distribution of structural motifs.

These effects should be more evident for negatively charged fullerenes, and in these systems electronic effects can determine the stability instead of strain. For instance in the case of endohedral metallo fullerenes, were stability is mainly dictated by the charge transfer to the carbon cage and the most stable isomers correspond to the most stable negatively charged carbon cages, the structure observed experimentally do not fulfil in many cases the Isolated Pentagon Rule³⁸. The stability of these isomers has been directly related with the electronic structure of the π shell³⁹ and with maximum aromaticity⁴⁰.

Of the two D_{5h} isomers, the A isomer fulfils the criteria for spherical aromaticity, while the B isomer is an anti-aromat as far as spherical parentage is concerned. While the relative stabilities do not typically correlate with aromaticity, the magnetic properties are very sensitive to the spherical shell nature of the cages. The aromaticity of the D_3 isomer is confirmed by a substantial diamagnetic NICS value, and a global diatropic ring current. The NICS values for the D_{5h} isomers also reflect their spherical shell character (Table 1). The main difference between A and B isomers lies in the currents surrounding the equator, since the cap current density plots look quite similar (diatropic except for the apical pentagons, which are paratropic). The current density maps however indicate paratropic currents even for the A isomer, which is more aromatic. The reason is the strong hybridization between the spherical shells in the frontier orbital region, made possible by the prismatic symmetry of these isomers.

5 Conclusions

Spherical aromaticity appears to remain an elusive concept. Our investigation of fullerenes with a magic number of 50 electrons has confirmed that although the distribution of the pentagons is dominating the fullerene energy landscape, enhanced spherical aromaticity of some isomers can compensate the desestabilization due to the presence of extra pair of adjacent pentagons. It can also lead to a breakdown of the spherical filling rule, as we have demonstrated for the case of the $D_{5h}(B)$ isomer, or to stron, hybridization of spherical components, due to symmetry breaking, as was found in the $D_{5h}(A)$ isomer. Nonetheless the quest for spherical aromats should continue, preferably by considering high-symmetry cages in combination with doping to achieve a magic electron count.

6 Acknowledgements

A.S.M. would like to thank Mutua Madrileña for a predoctoral scholarship, and Yang Wang for helpful discussions and providing useful programs. R.W.A.H. acknowledges the Zernike Institute for Advanced Materials for financial support. MA acknowledges support from MICINN project CTQ2013-43698-P and CAM project NANOFRONTMAG-CM ref. S2013/MIT-2850. A.C. is indebted to the FWO-Vlaanderen for financial support.

References

- 1 M. Reiher and A. Hirsch, *Chemistry An European Journal*, 2003, **9**, 5442–5452.
- 2 Z. Chen and R. B. King, *Chemical Reviews*, 2005, **105**, 3613–3642.
- 3 A. Hirsch, Z. Chen and H. Jiao, Angewandte Chemie International Edition, 2000, **39**, 3915–3917.
- 4 M. Bühl and A. Hirsch, Chemical Reviews, 2001, 101, 1153 1184.
- 5 E. Albertazzi, C. Domene, P. W. Fowler, T. Heine, G. Seifert,
 C. Van Alsenoy and F. Zerbetto, *Phys. Chem. Chem. Phys.*,
 1999, 1, 2913–2918.
- 6 T. G. Schmalz, W. A. Seitz, D. J. Klein and G. E. Hite, *Journal of the American Chemical Society*, 1988, **110**, 1113–1127.
- 7 H. W. Kroto, Nature, 1987, **329**, 529–531.
- 8 P. W. Fowler and D. E. Manolopoulos, *An atlas of fullerene*, Clarendon Press, 1995.

- 9 D. E. Manolopoulos, J. C. May and S. E. Down, *Chemical Physics Letters*, 1991, **181**, 105 111.
- 10 R. Hoffmann and M. Gouterman, *The Journal of Chemical Physics*, 1962, **36**, year.
- 11 A. Ceulemans and P. W. Fowler, J. Chem. Soc., Faraday Trans., 1992, 88, 2797–2798.
- 12 A. Ceulemans, S. Compernolle and E. Lijnen, *Phys. Chem. Chem. Phys.*, 2004, **6**, 238–241.
- 13 P. W. Fowler and A. Ceulemans, *The Journal of Physical Chemistry*, 1995, **99**, 508–510.
- 14 K. Hedberg, L. Hedberg, M. Bühl, D. S. Bethune, C. A. Brown and R. D. Johnson, *Journal of the American Chemical Society*, 1997, **119**, 5314–5320.
- 15 W. G. Xu, Y. Wang and Q. S. Li, *Journal of Molecular Structure:* {*THEOCHEM*}, 2000, **531**, 119 – 125.
- 16 L. Zhechkov, T. Heine and G. Seifert, *The Journal of Physical Chemistry A*, 2004, **108**, 11733–11739.
- 17 X. Lu, Z. Chen, W. Thiel, P. v. R. Schleyer, R. Huang and L. Zheng, *Journal of the American Chemical Society*, 2004, 126, 14871–14878.
- 18 S. Díaz-Tendero, M. Alcamí and F. Martín, Chemical Physics Letters, 2005, 407, 153 – 158.
- 19 X. Lu and Z. Chen, Chemical Reviews, 2005, 105, 3643-3696.
- 20 S. J. Austin, J. Baker, P. W. Fowler and D. E. Manolopoulos, J. Chem. Soc., Perkin Trans. 2, 1994, 2319–2323.
- 21 E. Albertazzi, C. Domene, P. W. Fowler, T. Heine, G. Seifert,
 C. Van Alsenoy and F. Zerbetto, *Phys. Chem. Chem. Phys.*,
 1999, 1, 2913–2918.
- 22 E. E. B. Campbell, P. W. Fowler, D. Mitchell and F. Zerbetto, *Chemical Physics Letters*, 1996, **250**, 544 – 548.
- 23 S.-Y. Xie, F. Gao, X. Lu, R.-B. Huang, C.-R. Wang, X. Zhang, M.-L. Liu, S.-L. Deng and L.-S. Zheng, *Science*, 2004, **304**, 699.
- 24 Z. Chen, Angewandte Chemie International Edition, 2004, 43, 4690–4691.
- 25 G. Brinkmann and A. W. M. Dress, *Journal of Algorithms*, 1997, **23**, 345 358.
- 26 A. D. Becke, *The Journal of Chemical Physics*, 1993, **98**, 5648–5652.
- 27 C. Lee, W. Yang and R. G. Parr, Phys. Rev. B, 1988, 37, 785– 789.
- 28 M. J. Frisch, G. W. Trucks, H. B. Schlegel, G. E. Scuseria, M. A. Robb, J. R. Cheeseman, G. Scalmani, V. Barone, B. Mennucci, G. A. Petersson, H. Nakatsuji, M. Caricato, X. Li, H. P. Hratchian, A. F. Izmaylov, J. Bloino, G. Zheng, J. L. Sonnenberg, M. Hada, M. Ehara, K. Toyota, R. Fukuda, J. Hasegawa, M. Ishida, T. Nakajima, Y. Honda, O. Kitao, H. Nakai, T. Vreven, J. A. Montgomery, Jr., J. E. Peralta, F. Ogliaro, M. Bearpark, J. J. Heyd, E. Brothers, K. N. Kudin, V. N. Staroverov, R. Kobayashi, J. Normand, K. Raghavachari,

A. Rendell, J. C. Burant, S. S. Iyengar, J. Tomasi, M. Cossi, N. Rega, J. M. Millam, M. Klene, J. E. Knox, J. B. Cross, V. Bakken, C. Adamo, J. Jaramillo, R. Gomperts, R. E. Stratmann, O. Yazyev, A. J. Austin, R. Cammi, C. Pomelli, J. W. Ochterski, R. L. Martin, K. Morokuma, V. G. Zakrzewski, G. A. Voth, P. Salvador, J. J. Dannenberg, S. Dapprich, A. D. Daniels, Ö. Farkas, J. B. Foresman, J. V. Ortiz, J. Cioslowski and D. J. Fox, *Gaussian 09 Revision D.01*, Gaussian Inc. Wallingford CT 2009.

- 29 H.-J. Werner, P. J. Knowles, G. Knizia, F. R. Manby, M. Schütz, P. Celani, T. Korona, R. Lindh, A. Mitrushenkov, G. Rauhut, K. R. Shamasundar, T. B. Adler, R. D. Amos, A. Bernhardsson, A. Berning, D. L. Cooper, M. J. O. Deegan, A. J. Dobbyn, F. Eckert, E. Goll, C. Hampel, A. Hesselmann, G. Hetzer, T. Hrenar, G. Jansen, C. Köppl, Y. Liu, A. W. Lloyd, R. A. Mata, A. J. May, S. J. McNicholas, W. Meyer, M. E. Mura, A. Nicklass, D. P. O'Neill, P. Palmieri, D. Peng, K. Pflüger, R. Pitzer, M. Reiher, T. Shiozaki, H. Stoll, A. J. Stone, R. Tarroni, T. Thorsteinsson and M. Wang, *MOLPRO, version 2012.1, a package of ab initio programs*, 2012.
- 30 Programs to generate and analyse Hückel orbitals and energies in fullerenes have been provided by Y. Wang.
- 31 Y. Wang, M. Alcamí and F. Martín, *Handbook of Nanophysics: Clusters and Fullerenes*, CRC Press, 2010.
- 32 P. v. R. Schleyer, C. Maerker, A. Dransfeld, H. Jiao and N. J. R. v. E. Hommes, *Journal of the American Chemical Society*, 1996, 118, 6317–6318.
- 33 M. F. Guest, I. J. Bush, H. J. J. van Dam, P. Sherwood, J. M. H. Thomas, J. van Lenthe, R. W. A. Havenith and J. Kendrick, *The GAMESS-UK electronic structure package: algorithms, developments and applications.*
- 34 P. Lazzeretti and R. Zanasi, *SYSMO package*, 1980, University of Modena, with additional routines for evaluation and plotting of current density by E. Steiner, P.W. Fowler, R.W.A. Havenith and A. Soncini.
- 35 P. Lazzeretti, Progress in Nuclear Magnetic Resonance Spectroscopy, 2000, **36**, 1 – 88.
- 36 M. P. Johansson, J. Jusélius and D. Sundholm, *Angewandte Chemie International Edition*, 2005, **44**, 1843–1846.
- 37 T. Guo, M. D. Diener, Y. Chai, M. J. Alford, R. E. Haufler, S. M. McClure, T. Ohno, J. H. Weaver, G. E. Scuseria and R. E. Smalley, *Science*, 1992, **257**, 1661–1664.
- 38 A. A. Popov, S. Yang and L. Dunsch, *Chemical Reviews*, 2013, 113, 5989–6113.
- 39 Y. Wang, S. Díaz-Tendero, M. Alcamí and F. Martín, *Nature Chemistry, in press.*
- 40 M. García-Borràs, S. Osuna, M. Swart, J. M. Luis and M. Solà, Angewandte Chemie International Edition, 2013, 52, 9275– 9278.