RSC Advances



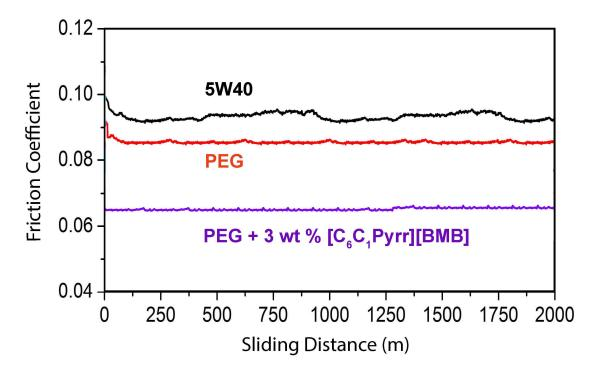
This is an *Accepted Manuscript*, which has been through the Royal Society of Chemistry peer review process and has been accepted for publication.

Accepted Manuscripts are published online shortly after acceptance, before technical editing, formatting and proof reading. Using this free service, authors can make their results available to the community, in citable form, before we publish the edited article. This Accepted Manuscript will be replaced by the edited, formatted and paginated article as soon as this is available.

You can find more information about *Accepted Manuscripts* in the **Information for Authors**.

Please note that technical editing may introduce minor changes to the text and/or graphics, which may alter content. The journal's standard <u>Terms & Conditions</u> and the <u>Ethical guidelines</u> still apply. In no event shall the Royal Society of Chemistry be held responsible for any errors or omissions in this *Accepted Manuscript* or any consequences arising from the use of any information it contains.





Friction coefficients for a pyrrolidinium orthoborate ionic liquid as 3 wt% additive in PEG, neat PEG and 5W40.

Halogen-free pyrrolidinium bis(mandelato)borate ionic liquids: some physicochemical properties and lubrication performance as additives to polyethylene glycol

Mamoun Taher¹, Faiz Ullah Shah¹, Andrei Filippov^{1,2}, Patrick de Baets³, Sergei Glavatskih^{3,4,*} and Oleg N. Antzutkin^{1,5,*}

¹Chemistry of Interfaces, Luleå University of Technology, SE-97187, Luleå, Sweden

²Kazan Federal University, 420008 Kazan, Russian Federation

³Department of Mechanical Construction and Production, Ghent University,

B-9000 Ghent, Belgium

⁴System and Component Design, KTH Royal Institute of Technology,

SE-10044 Stockholm, Sweden

⁵Department of Physics, University of Warwick, CV4 7AL, Coventry, United Kingdom *Corresponding authors: segla@kth.se, olan@ltu.se

Abstract

This work reports on the synthesis and physiochemical characterisation of novel halogen-free boron containing ionic liquids (hf-BILs) with dialkylpyrrolidinium cations $[C_nC_1Pyrr]^+$, n=4-14, and bis(mandelato)borate anion [BMB]. All the synthesised compounds are liquids at room temperature. It was found that thermal properties and density of these hf-BILs are affected by the length of the longest alkyl chain connected to the nitrogen atom in the pyrrolidinium cations. Differential scanning calorimetry measurements revealed that glass transition temperatures of these ionic liquids are in the temperature range from 218 to 241 K. Interestingly, the glass transition temperatures follow the "odd-even" effect related to the number of carbons (n) in one of the alkyl chains of $[C_nC_1Pyrr]^+$. It was also found that hf-BILs' density decreases with an increase in the alkyl chain length of $[C_nC_1Pyrr]^+$. It is suggested that

the "odd-even" effect is associated with the difference in packing and specific interactions of cations and anions of this class of hf-BILs. Their lubricating properties, as 3 wt% additives in polyethylene glycol (PEG), were evaluated in steel-steel contacts. PEG additivated with hf-BILs provided significantly lower wear and friction compared to the neat PEG and 5W40 engine oil. It was found that shortening the length of the longest alkyl chain in the cations of $[C_nC_1Pyrr][BMB]$ significantly reduces frictional losses. Antiwear properties of $[C_nC_1Pyrr][BMB]$ in PEG follow the same trend.

Keywords: *N*-alkyl-*N*-methylpyrrolidinium bis(mandelato)borate, halogen free ionic liquids, lubricant additives, friction, wear

1 Introduction

In all industrial applications, there is a rapidly growing trend towards increased machine service life, durability, reduced emissions and minimized energy consumption. A considerable amount of energy is wasted to overcome friction in different machines and mechanisms. In addition, wear of their components negatively affects functionality and ultimately forces their replacement leading to substantial economic losses. Availability of the efficient lubrication technology is the key condition to meet the challenges.

Consequently, considerable research efforts have being made to develop novel lubrication technologies and formulate lubricants capable to deliver required performance.³ Ionic liquids (ILs) are attractive candidates to be used as the next generation of lubricants or additives to lubricant due to their unique properties. ILs are salts composed of cations and anions, which are liquids below 100 °C. A great body of research work done on ILs have demonstrated their promising functions as new materials for an extensive number of applications.⁴ Many ILs have

negligible vapour pressure,⁵ are non-flammable,⁶ possess attractive electrochemical properties,⁷ high conductivities,⁸ high affinities to metal ions,⁹ high thermal stabilities,¹⁰ and in particular provide outstanding tribological performance as neat lubricants and as additives to lubricants.^{11,12}

The physiochemical properties of ILs are affected by the selective combination of cations and anions. Designability of ILs makes them attractive candidates for a wide range of applications. ^{13,14} Task specific ionic liquids (TSILs) with designed physicochemical characteristics are a hot topic in the field of ILs research. TSILs are mainly designed by incorporation of various functional groups into cations, although a few examples involving functionalised anions are also known. ¹⁴ After the original work of Rogers and coworkers, ¹⁵ TSILs' applications in electrochemistry, ⁷ catalysis, ¹⁶ synthesis, ¹⁷ separation analysis, ¹⁸ lubrication, ^{1,19} and functional materials ²⁰ have been demonstrated. However, the fundamental understanding of the relationship between TSILs' molecular structure and their physicochemical properties has not yet been achieved. ²¹

Halogen-based ILs are the most commonly studied compounds that are also considered for different applications. However, most of halogen based ILs are sensitive to moisture and may hydrolyse in the presence of water giving rise to hydrogen fluoride (HF) among other corrosive products. The hydrolytic products may ultimately damage the system in which these ILs are intended to be used. Therefore, functional and environmental regulations place restrictions on halogen containing ILs.²² Consequently, there is a strong drive towards the development of halogen-free ILs.^{3,5}

Chelated orthoborate anions may form ILs when combined with different cations.^{3,23-25} However, chelated orthoborate based ILs have significantly higher viscosities compared to ILs

with the same cations but halogen-containing anions.^{24,26} Such ILs can be used as efficient additives to lubricating oils.

We have recently reported on the novel classes of halogen-free (hf) chelated orthoborate ILs (hf-BILs) with outstanding tribochemical properties. hf-BILs with tetraalkylphosphonium cations exhibited significantly better antiwear and friction reducing performance in boundary lubrication of the steel–aluminium contacts compared to 15W40 engine oil. 1,3 other potential applications, for example, cholinium bis(salicylato)borate, can be used for extraction of lanthanum ions from aqueous solutions. 23

The objective of this work is to further explore properties of novel hf-BILs. This time we focus on orthoborate based hf-BILs with pyrrolidinium cations. hf-BILs composed of the bis(mandelato)borate anion [BMB]⁻ and pyrrolidinium [C_nC_1Pyrr]⁺ cations with alkyl groups of different chain length, n = 4-14, were synthesised. Their physicochemical and tribological properties were studied using a range of experimental techniques.

2 Experimental

2.1 Chemicals

Boric acid (Merck, 99.8 % purity), sodium hydroxide (Merck, 99 % purity), mandelic acid (Aldrich, 99 % purity), *N*-methylpyrrolidine (Fluka, > 99 % purity), 1-chlorobutane (Sigma Aldrich, > 99 % purity), 1-bromohexane (Aldrich, > 99 % purity), 1-bromohexane (Aldrich, > 99 % purity), 1-bromohexane (Aldrich, > 99 % purity), 1-chlorooctane (Aldrich, > 99 % purity), 1-bromodecane (Aldrich, > 98 % purity), 1-chlorododecane (Aldrich, > 97 % purity), 1-bromotetradecane (Aldrich, > 97 % purity), dichloromethane (Fluka, > 99.7 % purity), toluene (Fluka, > 99.7 % purity), diethyl ether (Sigma Aldrich, > 99% purity) were used as received.

2.2 Synthesis

hf-BILs were synthesised using a slightly modified method reported previously.^{24,25} As an example, the synthesis and the chemical characterisation of *N*-butyl-*N*-methylpyrrolidinium bis(mandelato)borate, [C₄C₁Pyrr][BMB], is given below, while the synthetic procedures and characterisation details including yields, liquid state ¹H, ¹³C and ¹¹B NMR data for all other hf-BILs are included in the ESI.

2.2.1 Synthesis of N-butyl-N-methylpyrrolidinium bis(mandelato)borate, [C₄C₁Pyrr][BMB]

Step 1: N-butyl-N-methylpyrrolidinium chloride was prepared by admixing 1-chlorobutane (9.26 g, 100 mmol) dropwise to a flask with N-methylpyrrolidine (8.51 g, 100 mmol) dissolved in 15 mL toluene. The reaction mixture was refluxed for 24 hours under nitrogen atmosphere at 388 K. Toluene was rotary evaporated and a white powder of N-butyl-N-methylpyrrolidinium chloride was obtained in 86 % yield.

Step 2: Sodium bis(mandelato)borate was prepared by adding mandelic acid (15.21 g, 100 mmol) to an aqueous solution of sodium carbonate (2.65 g, 25 mmol) and boric acid (3.09 g, 50 mmol) dissolved in 100 mL distilled water. The solution was stirred for two hours at 333 K. The reaction mixture was cooled to room temperature and (8.88 g, 50 mmol) of *N*-butyl-*N*-methylpyrrolidinium chloride was added. An organic layer formed during stirring for 3 hours at room temperature was extracted with 100 mL of CH₂Cl₂. The organic layer was washed three times with distilled water to remove traces of sodium chloride. The CH₂Cl₂ was rotary evaporated under reduced pressure. A viscous colourless IL, *N*-butyl-*N*-methylpyrrolidinium bis(mandelato)borate, [C₄C₁Pyrr][BMB], was obtained in 71% yield (32.2 g). Before

characterisation and tribotests, $[C_4C_1Pyrr][BMB]$ and other synthesised hf-BILs were dried under vacuum (< 10^{-3} mbar) during 5 hours at 343K.

Anal. Calcd. for $C_{25}H_{32}O_6BN$ (MW 453.33 g/mol) C, 66.23; H, 7.11; N, 3.09. Found: C, 63.45; H, 7.2; N, 3.4. Only insignificant impurities were detected in [C₄C₁Pyrr][BMB] by ¹³C NMR, see Figure SI-2.

Water content: 0.082 ± 0.002 wt%. Chlorine content: 0.0291 wt%. Sodium content: 0.0198 wt%.

¹H NMR (359.92 MHz, CDCl₃): 7.62-7.53 (m, 4H, C₆ H_5), 7.33-7.27 (m, 4H, C₆ H_5), 7.26-7.22 (m, 2H, C₆ H_5), 5.27 (d, 1H, ⁴ J_{HH} = 1.2 Hz, C₆ H_5 -C H_5), 5.23 (d, 1H, ⁴ J_{HH} = 3.3 Hz, C₆ H_5 -C H_5), 3.03-2.96 (m, 4H, N-(C H_2 -CH₂-)₂ pyrrolidinium ring), 2.98-2.83 (m, 2H, N-C H_2 -CH₂-, alkyl chain), 2.52 (s, 3H, N-C H_3), 1.83-1.76 (m, 4H, N-(CH₂-C H_2)₂, pyrrolidinium ring), 1.39-1.31 (m, 2H, N-CH₂-C H_2 -, alkyl chain), 1.30-1.07 (m, 2H, N-CH₂-C H_2 -, alkyl chain), 0.82 (t, 3H, ³ J_{HH} = 7.5 Hz, -CH₂-C H_3) ppm.

¹³C NMR (90.506 MHz, CDCl₃): 177.90 (s, 2C, >C=O), 139.90 (s, 2C, <u>-CH(O)-</u>), 129.03-125.22 (12C, aromatic groups), 63.96 (t, 2C, ${}^{1}J_{CH} = 76.6$ Hz, N-CH₂-, pyrrolidinium ring), 53.52 (t, 1C, ${}^{1}J_{CH} = 88.7$ Hz, N-CH₂- alkyl chain), 47.73 (q, 1C, ${}^{1}J_{CH} = 68.2$ Hz, N-CH₃), 26.67-18.03 (4C, methylene carbons of the pyrrolidinium ring and methylene carbons of the alkyl chain), 13.41 (q, 1C, ${}^{1}J_{CH} = 54.4$ Hz, -CH₃) ppm.

2.3 Physicochemical characterisation

2.3.1 Spectroscopic characterisation

Liquid state NMR spectra of hf-BILs were recorded at 5-10 wt% in CDCl₃ on an Agilent/ Varian/Chemagnetics InfinityPlus CMX-360 (B = 8.46 T) spectrometer using a 10 mm double-

¹¹B NMR (115.5 MHz, CDCl₃): 11.07 ppm.

resonance probe for liquids tuned to resonance frequencies of ¹H (359.92 MHz), ¹³C (90.51 MHz), or ¹¹B (115.48 MHz). ¹H and ¹³C spectra were internally referenced to 0 ppm resonance peak of TMS and 77.2 resonance peak of CDCl₃, respectively. External reference (0 ppm) was used in the ¹¹B (Et₂O•BF₃).

2.3.2 Thermal analysis

Thermal behaviour of hf-BILs was studied using a Thermal Advantage DSC Q1000 (TA Instrument) equipped with a cooling system. Indium was used to calibrate temperature and the enthalpy of phase transitions. The standard/conventional DSC method was used to determine the glass transition temperature (T_g) and the specific heat capacity of the glass-liquid transition (C_p) of ILs, as exemplified in Figure SI-27. A sample of about 1 mg was accurately weighed and placed into a non-hermetic aluminium pan and crimped. All samples were scanned in a temperature range from 200 to 360 K using a cool/heat cycle at a rate of 10 K/min under continuous nitrogen purge (50 mL/min).

 T_g for all these ionic liquids were determined at the onset of the glass-liquid transition using Universal Analysis 2000 V4.3 software (TA Instruments). C_p of the glass-liquid transition is calculated at the central peak transition point. All measurements were performed in duplicate.

The weight loss of hf-BILs as a function of temperature was determined by thermogravimetric analysis (TGA) using a Thermal Advantage TGA Q5000IR (TA Instrument) module. The samples (5-10 mg) were measured in platinum pans (100 µl) heated from 298 to 673 K at a heating rate of 10 K min⁻¹ under nitrogen purge. The data was analysed using Universal Analysis 2000 V4.3 software (TA Instruments).

2.3.3 Density

An Anton-Paar DMA 4100M density meter was used to measure densities of BILs in a temperature range from 293 to 353 K. The density meter was calibrated before the measurements using ultra high pure water with a density of 0.998 g/cm³ at 293 K.

2.4 Lubrication Performance

The lubrication performance of hf-BILs was evaluated using a ball-on-disc tribometer. The hf-BILs were mixed with technical grade polyethylene glycol (PEG) at a concentration of 3.0 wt% using an analytical balance. The mixtures were ultrasonicated for 30 minutes at 353 K and clear transparent solutions were obtained. [C₁₄C₁Pyrr][BMB] is not soluble in PEG. PEG was characterised by mass-spectrometry (API 3200 LC/MS System, AB Sciex, MA, USA). The MS spectrum of PEG demonstrates bimodal distribution of molecular masses centred at 150 and 850 Da (see Fig. SI-25). The PEG used in this study has a viscosity value 134 mPas and a density value 1.030 g/cm³ at 313 K.

Friction and wear tests were performed at room temperature under a load of 15N and a speed of 0.2 m/s. The test matrix was designed in such a way to investigate the variation of wear as a function of sliding distance. To achieve this, separate runs were performed for 100, 200, 300 and 2000 m sliding distances. It means that the 100 m runs were repeated four times, the 200 m runs were repeated three times, etc. The tribo-contact was achieved by pressing the upper stationary 100Cr6 steel ball (diameter 6 mm) against the rotating 100Cr6 steel disk (diameter 30 mm). The wear coefficients for the steel discs were measured with Surfascan SOMICRONIC profilometer using the following conditions: tip radius 2 \mu m ; tip angle 90° ; cutoff value (λ) 2.5 mm; and filter 50 % Gauss.

3. Results and discussion

3.1 Synthesis and characterisation

The synthetic procedure for [C₄C₁Pyrr][BMB] is described in detail in the experimental section. As illustrated in Scheme 1, the synthesis of hf-BILs started with a *N*-methylpyrrolidinium and the corresponding alkyl halides in a 1:1 molar ratio. After refluxing for 24 hours at 388 K, the reaction mixture was cooled down to room temperature and a solid product of *N*-butyl-*N*-methylpyrrolidinium chloride was obtained.

In the second step, the sodium salt of chelated orthoborate was obtained by mixing mandelic acid, boric acid and sodium carbonate in a 2:1:1 molar ratio dissolved in distilled water. The reaction mixture was cooled down to room temperature after heating for 2 hours at about 333 K. Chloride salt of *N*-butyl-*N*-methylpyrrolidinium prepared in the first step was added to the aqueous solution of chelated orthoborate salt. The immediately formed reaction product, an organic layer, was extracted with dichloromethane (DCM) and washed three times with distilled water to remove any traces of the by-product, sodium halide. DCM and residual water were rotary evaporated from the final products, dialkylpyrrolidinium bis(mandelato)borates ILs. Traces of water and DCM were then removed under vacuum (< 10⁻³ mbar) during 5 hours at 343 K. Water content in hf-BILs was found to be within 0.035 - 0.109 wt% (see Table SI-1 in ESI). Sodium content in hf-BILs was found to be within 0.0068 - 0.0254 wt% while the halogen content was found to be within 0.0244 - 1.0710 wt% (see Table SI-1 in ESI). In the formulated PEG based lubricants the concentration of these elements is 33 times lower.

The chemical structure and purity of synthesised hf-BILs were characterised by multinuclear (¹H, ¹³C, and ¹¹B) NMR spectroscopy and the "CHN" elemental analysis. The data obtained confirmed the structure and purity of all synthesised ILs.

N—CH₃ + C_nH_{2n+1}
$$\xrightarrow{115 \text{ °C}}$$
 $\xrightarrow{C_n H_{2n+1}}$ + Na⁺ CH₃ $\xrightarrow{C_n H_{2n+1}}$ + Na⁺ CH₃ $\xrightarrow{C_n H_{2n+1}}$ + Na× X: Cl or Br n= 4,5,6,7,8,10,12,14

Scheme 1. Synthesis of *N*-alkyl-*N*-methylpyrrolidinium bis(mandelato)borate hf-BILs.

3.2 Thermal Analysis

DSC curves of selected pyrrolidinium bis(mandelato)borate hf-BILs are shown in Fig. 1. The glass transition temperatures (T_g) and specific heat capacities of the glass-liquids transition (C_p) are tabulated in Table 1. All the reported pyrrolidinium bis(mandelato)borate hf-BILs are viscous liquids at room temperature with glass transition temperatures between 218 and 241 K. The DSC curves show no evidence of melting points. It was found that T_g and C_p of the hf-BILs are significantly affected by the length of one of the alkyl chains attached to the

pyrrolidinium ring. A comparative analysis of the thermal behaviour reveals that $[C_7C_1Pyrr][BMB]$ has the lowest T_g (218 K), while $[C_{14}C_1Pyrr][BMB]$ shows the highest T_g (241 K).

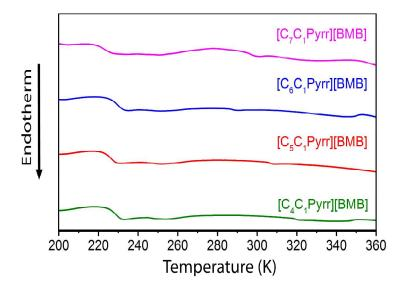


Figure 1. DSC thermograms of selected *N*-alkyl-*N*-methylpyrrolidinium bis(mandelato)borate hf-BILs.

 T_g changes irregularly with the number of carbon atoms n=4 - 14 in the longest alkyl chain (see Table 1). T_g increases in the following order $[C_7C_1Pyrr][BMB] < [C_5C_1Pyrr][BMB] < [C_8C1Pyrr][BMB] < [C_4C_1Pyrr][BMB] < [C_6C_1Pyrr][BMB] < [C_{12}C_1Pyrr][BMB] < [C_{12}C_1Pyrr][BMB] < [C_{10}C_1Pyrr][BMB] < [C_{14}C_1Pyrr][BMB]. <math>C_p$ changes irregularly with the number of carbon atoms n=4-14, increasing in the following order $[C_6C_1Pyrr][BMB] < [C_14C_1Pyrr][BMB] < [C_5C_1Pyrr][BMB] < [C_10C_1Pyrr][BMB] < [C_4C_1Pyrr][BMB] < [C_7C_1Pyrr][BMB] < [C_8C_1Pyrr][BMB] < [C_7C_1Pyrr][BMB] < [C_8C_1Pyrr][BMB] < [C_9C_1Pyrr][BMB].$

The glass transition temperatures of these hf-BILs if compared exhibit a distinct "odd-even" effect (see Fig. 2). Higher T_g were detected for ILs with even number of carbons in the longest alkyl chain. A similar "odd-even" effect has been reported earlier for melting points, solid-solid phase transition, entropy and enthalpy of vaporisation, viscosity and density for other types of ILs. ^{27,28} In general, thermal behaviour of ILs is affected by the structure and nature of both cations and anions, i.e. by intermolecular forces, molecular symmetry and conformational degrees of freedom of the ions. ^{4,29,30}

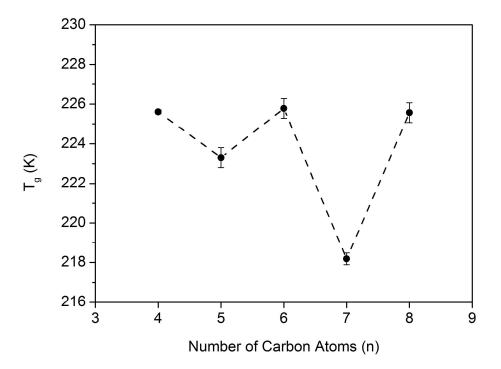


Figure 2. "Odd-even" effect of the longest alkyl chain length in N-alkyl-N-methylpyrrolidinium bis(mandelato)borate on the glass transition temperature (T_g).

Table 1. Thermal properties of *N*-alkyl-*N*-methylpyrrolidinium bis(mandelato)borate hf-BILs.

hf-BIL	$T_g(\mathbf{K})$	$C_p \left(\mathbf{J} \mathbf{k} \mathbf{g}^{-1} \mathbf{K}^{-1} \right)$	
[C ₂ C ₁ Pyrr][BMB]	271*	412.2*	
[C ₄ C ₁ Pyrr][BMB]	225.6 ± 0.1	412.2 ± 0.3	
IC C DIIDMD1	223.3 ± 0.5	442.6 ± 0.7	
[C₅C₁Pyrr][BMB]			
[C ₆ C ₁ Pyrr][BMB]	225.8 ± 0.5	519.6 ± 0.5	
[C ₇ C ₁ Pyrr][BMB]	218.2 ± 0.3	302.7 ± 0.6	
[C ₈ C ₁ Pyrr][BMB]	225.6 ± 0.5	288.8 ± 0.8	
[C ₁₀ C ₁ Pyrr][BMB]	235.6 ± 0.6	419.5 ± 0.7	
[C ₁₂ C ₁ Pyrr][BMB]	235.5 ± 0.4	266.5 ± 0.3	
[C ₁₄ C ₁ Pyrr][BMB]	240.9 ± 0.8	462.4 ± 0.5	

^{*} Ref ²³.

The thermal stabilities of [C₄C₁Pyrr][BMB], [C₈C₁Pyrr][BMB] and [C₁₄C₁Pyrr][BMB] were assessed by the thermogravimetric analysis. Figure 3 reveals that [C₁₄C₁Pyrr][BMB] is less thermally stable compared to [C₄C₁Pyrr][BMB] and [C₈C₁Pyrr][BMB]. Decomposition of [C₁₄C₁Pyrr][BMB] starts just above 370 K, while the onset of abrupt decomposition is above *ca* 485 K. In the case of [C₄C₁Pyrr][BMB], weight loss is observed around 480 K. It decomposes through two steps; the onset temperature of the first step of decomposition is *ca* 480 K and the onset of the second step is *ca* 630 K. The behaviour of [C₈C₁Pyrr][BMB] is similar to the

behaviour of $[C_4C_1Pyrr][BMB]$. No weight loss is observed until ca 480 K. Stepwise decomposition behaviour is revealed at onset temperatures of ca 480 and 620 K.

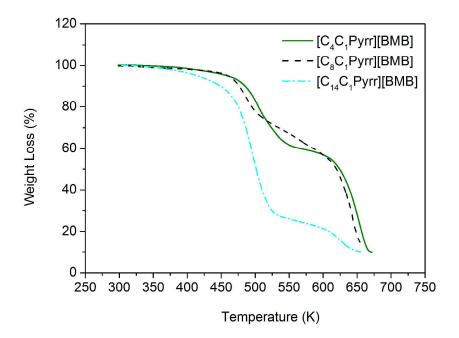


Figure 3. Thermogravimetric analysis of *N*-alkyl-*N*-methylpyrrolidinium bis(mandelato)borate hf-BILs.

An IL containing bis(mandelato)borate ([BMB]⁻) with trihexyltetradecylphosphonium cation is more thermally stable than *N*-alkyl-*N*-methylpyrrolidinium bis(mandelato)borate ILs.³ This demonstrates the important role of cations for thermal stability of orthoborate based ILs.

3.3 Density

Figure 4 shows a linear decrease in densities of the hf-BILs with temperature. Density also reduces gradually if the length of the alkyl chain connected to the pyrrolidinium ring is increased from 4 to 14 (see Fig. 5).

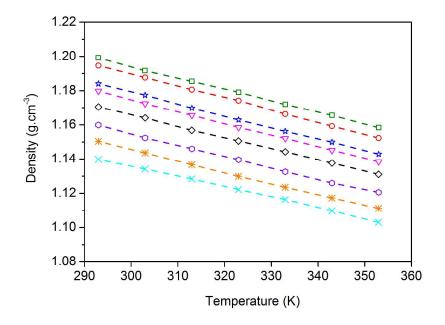


Figure 4. Density of *N*-alkyl-*N*-methylpyrrolidinium bis(mandelato)borate hf-BILs as a function of temperature. From top to bottom: $[C_4C_1Pyrr][BMB]$, $[C_5C_1Pyrr][BMB]$, $[C_6C_1Pyrr][BMB]$, $[C_7C_1Pyrr][BMB]$, $[C_8C_1Pyrr][BMB]$, $[C_{10}C_1Pyrr][BMB]$, $[C_{12}C_1Pyrr][BMB]$ and $[C_{14}C_1Pyrr][BMB]$.

Table 2 Densities of *N*-alkyl-*N*-methylpyrrolidinium bis(mandelato)borate hf-BILs.

Density equation: $d = b - aT$, g/cm^3				
hf-BIL	a*10 ⁻⁴	b	R ²	
[C ₄ C ₁ Pyrr][BMB]	7.0	1.3958	0.9994	
[C ₅ C ₁ Pyrr][BMB]	7.0	1.4017	0.9996	
[C ₆ C ₁ Pyrr][BMB]	7.0	1.3847	0.9995	
[C ₇ C ₁ Pyrr][BMB]	7.0	1.3801	0.9997	

[C ₈ C ₁ Pyrr][BMB]	7.0	1.3624	0.9997
[C ₁₀ C ₁ Pyrr][BMB]	7.0	1.3520	0.9989
[C ₁₂ C ₁ Pyrr][BMB]	7.0	1.3419	0.9994
[C ₁₄ C ₁ Pyrr][BMB]	6.0	1.3195	0.9989

Density of the hf-BILs decreased in the following order: $[C_4C_1Pyrr][BMB] > [C_5C_1Pyrr][BMB] > [C_6C_1Pyrr][BMB] > [C_7C_1Pyrr][BMB] > [C_8C_1Pyrr][BMB] > [C_10C_1Pyrr][BMB] > [C_12C_1Pyrr][BMB] > [C_14C_1Pyrr][BMB]. Interestingly, the "odd-even" effect for densities of these hf-BILs is very small (compare data for <math>n = 4$ -8 in Fig. 5).

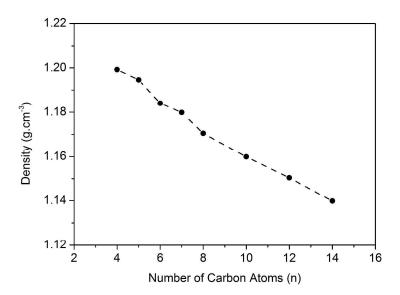


Figure 5. Effect of the alkyl chain length of *N*-alkyl-*N*-methylpyrrolidinium bis(mandelato)borate on densities of BILs at 293 K.

The decrease in densities of the hf-BILs with an increase in temperature from 293 to 353 K follows a linear regression (see Table 2) from 293 to 353 K. This behaviour can be explained

by a reduction in van der Waals interactions leading to a less efficient packing of ions.³ Parameters characterising density of these hf-BILs as a function of temperature are tabulated in Table 2. The linear reduction in density with temperature is typical for many ILs.^{3,31}

3.4 Lubrication Performance

Figure 6 shows friction reducing performance of the $[C_nC_1Pyrr][BMB]$ hf-BILs as 3 wt% additives in PEG in comparison with the neat PEG and 5W40 oil in the steel-steel contacts. The data reveals that $[C_nC_1Pyrr][BMB]/PEG$ mixtures provide significantly lower friction than the neat PEG and 5W40 oil. Friction coefficient is also more stable compared to 5W40 oil. The "odd-even" effect of the alkyl chain length in the cation is not visible in the friction traces. But there is a clear influence of the alkyl chain length on the friction level.

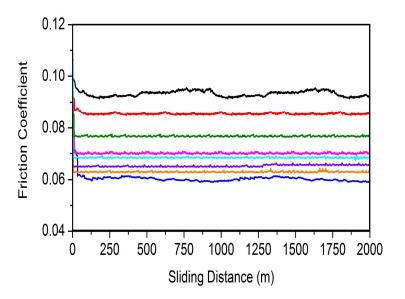


Figure 6. Variation of the friction coefficient with the sliding distance in the steel ball on steel disk contact lubricated by 5W40 oil, neat PEG or PEG with 3 wt% [C_nC₁Pyrr][BMB]. Room temperature (298 K), 15N load, 0.2 m/s sliding speed. Friction curves from top to bottom: 5W40, neat PEG, [C₁₂C₁Pyrr][BMB]/PEG,

 $[C_8C_1Pyrr][BMB]/PEG$, $[C_7C_1Pyrr][BMB]/PEG$, $[C_6C_1Pyrr][BMB]/PEG$, $[C_5C_1Pyrr][BMB]/PEG$ and $[C_4C_1Pyrr][BMB]/PEG$.

The effect of sliding distance on the wear rate was studied by performing the tests at different sliding distances: 100, 200, 300 and 2000 m. The friction curves and wear data for 100, 200 and 300 sliding distances are shown in Figs. SI-28 to SI-31. Initially all compounds showed similar wear rates but as the sliding distance increased the wear rates for the neat PEG and 5W40 oil significantly increased. Adding a hf-BIL to PEG considerably reduced the wear rate increase indicating formation of stable tribolayers on the contacting surfaces. The wear coefficients, presented in Fig. 7, were calculated for the wear scars on the discs for the sliding distance of 2000 m. The discs lubricated with 5W40 oil or neat PEG oil had the largest wear. The wear coefficients for the discs lubricated with PEG containing 3 wt% of [C_nC₁Pyrr][BMB] are considerably lower.

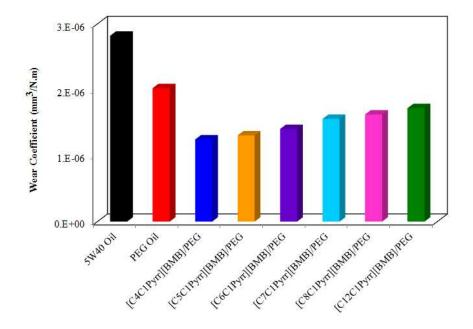


Figure 7. Wear coefficients for the discs lubricated by 5W40 oil, neat PEG or PEG containing 3 wt% of a hf-BIL. Tests were performed at room temperature, steel-steel contacts, 15 N load, 0.2 m/s sliding speed.

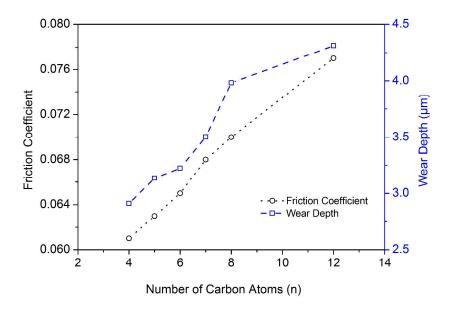


Figure 8. The effect of the alkyl chain length of *N*-alkyl-*N*-methylpyrrolidinium bis(mandelato)borate on the wear depth and friction coefficient. The tests were

performed at room temperature with 3 wt% of a hf-BIL in PEG at 15 N load and sliding speed of 0.2 m/s for 2000 m sliding distance.

A comparative analysis of the friction and wear data reveals that pyrrolidinium cations with the shorter alkyl chains provide better antiwear and friction reducing performance compared to cations with the longer alkyl chains (see Figs. 7 and 8). This result can be explained by the higher mobility of hf-BILs with the shorter alkyl chains in the base fluid. As a result, availability of hf-BIL at the rubbed surfaces is higher.

Mechanism of lubrication by ILs can be thought as a combination of the following processes: (i) ILs tend to adsorb on rubbed surfaces due to their ionic nature. This process is encouraged by the electron deficiency of the interacting steel surfaces. Adsorption leads to formation of easy to shear overlayers of anions and cations. (ii) ILs can break down and chemically react with the rubbed surfaces forming protective overlayers usually called "tribofilms".

As noted above, tribological performance of an IL in the base fluid is affected by its interactions with the base fluid. Two categories of interactions can be distinguished: (i) interactions between ions in IL and (ii) interactions between the ions of IL and the molecules of the base oil. In general, less interaction between an IL and the base fluid means higher availability of the IL additive at the contacting surfaces, and thus better friction and wear performance. ^{13, 34}

4. Conclusion

Halogen-free boron-based ILs, namely pyrrolidinium bis(mandelato)borates with different alkyl chain lengths in the pyrrolidinium cation, were successfully synthesised and characterised. The synthesised ILs are liquids at room temperature with glass transition

temperatures ranging from 218 to 241 K. The length of the longest alkyl chain bonded to the nitrogen atom of the pyrrolidinium cation has a significant influence on the physicochemical properties of this class of hf-BILs. Glass transition temperatures varied as a function of the number of carbon atoms in the longest alkyl chain in pyrrolidinium cations. An "odd-even" effect on T_g of these hf-BILs was discovered. Lower T_g values for n = 5 and 7 and higher T_g values for n = 4, 6, 8, 10, 12 and 14 were observed. Density of hf-BILs decreases linearly with the increasing temperature in the temperature range typical for lubrication industry. [C_nC₁Pyrr][BMB] hf-BILs (n = 4-8,12) if added to PEG at 3 wt% significantly reduce friction and wear in the steel-steel contacts in comparison with the neat PEG and 5W40 oil. The best performance is provided by the [C₄C₁Pyrr][BMB] hf-BIL.

Acknowledgements

The Knut and Alice Wallenberg Foundation and the Swedish Research Council are gratefully acknowledged for supporting this work. The Foundation in memory of J. C. and Seth M. Kempe is gratefully acknowledged for the grants for NMR equipment at LUT, stipends for MT and FUS and chemicals. Swedish Research School in Tribology is acknowledged for financing MT's research visits to Ghent University, Belgium. We thank Prof. Velaga and Dr Shimpi for assistance with DSC and TGA experiments at LUT.

5. References

- 1. F. U. Shah, S. Glavatskih and O. N. Antzutkin, *Tribol. Lett.*, 2013, **51**, 281-301.
- 2. C. Ye, W. Liu, Y. Chen and L. Yu, Chem. Commun., 2001, 21, 2244-2245.

- 3. F. U. Shah, S. Glavatskih, D. R. MacFarlane, A. Somers, M. Forsyth and O. N. Antzutkin, *Phys. Chem. Chem. Phys.*, 2011, 13, 12865-12873.
- 4. J. Ranke, S. Stolte, R. Stormann, J. Arning, B. Jastorff. Chem. Rev. 2007, 107, 2183-2206.
- 5. R. P. Swatloski, J. D. Holbrey and R. D. Rogers, *Green Chem.*, 2003, **5**, 361-363.
- 6. A. E. Visser, R. P. Swatloski, W. M. Reichert, R. Mayton, S. Sheff, A. Wierzbicki, J. H. Davis Jr and R. D. Rogers, *Chem. Commun.*, 2001, **1**, 135-136.
- 7. T. Welton, Coord. Chem. Rev., 2004, 248, 2459-2477.
- 8. M. Antonietti, D. Kuang, B. Smarsly and Y. Zhou, *Angew. Chem. Int. Ed.*, 2004, **43**, 4988-4992.
- 9. X. Sun, H. Luo and S. Dai, J. Chem. Rev., 2011, 112, 2100-2128.
- 10. W. Zheng, A. Mohammed, L. G. Hines Jr, D. Xiao, O. J. Martinez, R. A. Bartsch, S. L. Simon, O. Russina, A. Triolo and E. L. Quitevis, *J. Phys. Chem. B*, 2011, **115**, 6572-6584.
- 11. X. Liu, F. Zhou, Y. Liang and W. Liu, Wear, 2006, 261, 1174-1179.
- 12. H. Arora and P. Cann, Tribol. Int., 2010, 43, 1908-1916.
- 13. A. E. Somers, B. Khemchandani, P. C. Howlett, J. Sun, D. R. MacFarlane and M. Forsyth, *ACS Appl. Mater. Interfaces*, 2013, **5**, 11544-11553.
- 14. S. Fang, Z. Zhang, Y. Jin, L. Yang, S. Hirano, K. Tachibana and S. Katayama, *J. Power Sources*, 2011, **196**, 5637-5644.
- 15. A. E. Visser, R. P. Swatloski, W. M. Reichert, R. Mayton, S. Sheff, A. Wierzbicki, J. H. Davis Jr and R. D. Rogers, *Chem. Commun.*, 2001, **135**-136.
- 16. T. Welton, Coord. Chem. Rev., 2004, 248, 2459-2477.
- 17. T. Welton, Chem. Rev., 1999, 99, 2071-2084.
- 18. A. Berthod, M. Ruiz-Angel and S. Carda-Broch, J. Chromatogr. A, 2008, 1184, 6-18.

- 19. A. E. Somers, P. C. Howlett, D. R. MacFarlane and M. Forsyth, *Lubricants*, 2013, 1, 3-21.
- 20. T. Fukushima and T. Aida, Chem. Eur. J., 2007, 13, 5048-5058.
- 21. R. L. Gardas, H. F. Costa, M. G. Freire, P. J. Carvalho, I. M. Marrucho, I. M. Fonseca, A. G. Ferreira and J. A. Coutinho, *J. Chem. Eng. Data*, 2008, **53**, 805-811.
- 22. P. Wasserscheid, A. Bosmann and R. V. Hal, 2011, US Patent, 7,863,458.
- 23. F. U. Shah, S. Glavatskih, P. M. Dean, D. R. MacFarlane, M. Forsyth and O. N. Antzutkin, *J. Mater. Chem.*, 2012, **22**, 6928-6938.
- 24. M. Yang, F. Xu, Q. Liu, P. Yan, X. Liu, C. Wang and U. Welz-Biermann, *Dalton Trans.*, 2010, **39**, 10571-10573.
- 25. S. Yu, S. Lindeman and C. D. Tran, J. Org. Chem., 2008, 73, 2576-2591.
- 26. D. R. MacFarlane, J. Golding, S. Forsyth, M. Forsyth and G. B. Deacon, *Chem. Commun.*, 2001, **273**, 1430-1431.
- 27. M. A. Rocha, J. A. Coutinho and L. M. Santos, J. Phys. Chem. B, 2012, 116, 10922-10927.
- 28. W. Zheng, A. Mohammed, L. G. Hines Jr, D. Xiao, O. J. Martinez, R. A. Bartsch, S. L. Simon, O. Russina, A. Triolo and E. L. Quitevis, *J. Phys. Chem. B*, 2011, **115**, 6572-6584.
- 29. Wasserscheid, P.; Keim, W., Angew. Chem., 2000, 39, 3772-3789.
- 30. M. Nieuwenhuyzen, K. R. Seddon, F. Teixidor, A. V. Puga and C. Vinas, *Inorg. Chem.*, 2009, **48**, 889-901.
- 31. C. P. Fredlake, J. M. Crosthwaite, D. G. Hert, S. N. Aki and J. F. Brennecke, *J. Chem. Eng. Data*, 2004, **49**, 954-964
- 32. O. Okoturo and T. VanderNoot, J. Electroanal. Chem., 2004, 568, 167-181.
- 33. M. Palacio, B. Bhushan, Tribol. Lett. 2010, 40, 247–268.

34. R. Gusain, R. Singh, K. Sivakumar and O. P. Khatri, RSC Adv., 2014, 4, 1293-1301.