Organic & Biomolecular Chemistry

Accepted Manuscript



This is an *Accepted Manuscript*, which has been through the Royal Society of Chemistry peer review process and has been accepted for publication.

Accepted Manuscripts are published online shortly after acceptance, before technical editing, formatting and proof reading. Using this free service, authors can make their results available to the community, in citable form, before we publish the edited article. We will replace this Accepted Manuscript with the edited and formatted Advance Article as soon as it is available.

You can find more information about *Accepted Manuscripts* in the **Information for Authors**.

Please note that technical editing may introduce minor changes to the text and/or graphics, which may alter content. The journal's standard <u>Terms & Conditions</u> and the <u>Ethical guidelines</u> still apply. In no event shall the Royal Society of Chemistry be held responsible for any errors or omissions in this *Accepted Manuscript* or any consequences arising from the use of any information it contains.



www.rsc.org/obc

Journal Name

COMMUNICATION

Chemoenzymatic flow cascade for the synthesis of protected mandelonitrile derivatives

Cite this: DOI: 10.1039/x0xx00000x

Received 00th January 2012, Accepted 00th January 2012

DOI: 10.1039/x0xx00000x

www.rsc.org/

Mariëlle M. E. Delville,^a Kaspar Koch,^b Jan C. M. van Hest^a and Floris P. J. T.

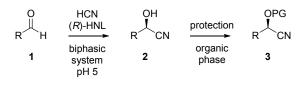
A chemoenzymatic two-step cascade process, with both steps having incompatible reaction conditions, was successfully performed in continuous flow. The chemoenzymatic aqueous formation of cyanohydrins was integrated with a subsequent organic phase protection step in a single flow process utilising a membrane-based phase separation module. The wider applicability of our setup was demonstrated with the synthesis of nine protected cyanohydrin derivatives, all obtained good yields high excellent in and to enantioselectivity.

Rutjes* a

Since the beginning of this century, microreactors have become a well-established tool in the field of organic synthesis. As a result, the number of reactions that is carried out in continuous flow rather than in batch, both in academic and industrial labs, is continuously growing.1 Integration of two or more single-step flow reactions to establish multistep continuous flow processes is a logical step forward to optimally profit from the advantages of flow chemistry. Although this seems a straightforward extension of existing technology, genuine applications (not including inline collection of the intermediate product, followed by telescoping into the next flow reactor) so far have been limited.² Challenges involved when setting up integrated multistep flow processes include the number of reaction steps, flow rate control, solvent compatibility of the individual steps, need for intermediate workup, and dilution effects.³ In conjunction with previous flow chemistry research in our group,⁴ and with supramolecular approaches developed by us to combine incompatible reaction conditions,⁵ we focused on developing a twostep sequence by integrating a chemoenzymatic (aqueous) step with a regular organic reaction. In such an approach, the issues of solvent compatibility and intermediate workup need to be addressed.

Concerning the latter, over the last few years several continuous flow phase separation methods have been developed. Probably most thoroughly explored are solid-supported scavengers entrapped in a glass column.⁶ Excess reagents and side-products are scavenged on solid supports resulting in a product solution, which is then sufficiently pure for the next transformation. These solid phase workup modules, however, have generally limited capacity and need to be replaced or regenerated on a regular basis. A second approach of inline workup proceeds through liquid-liquid extraction, which is realised by dedicated phase separation modules. Several separation strategies have been reported in literature such as utilising different materials or coatings,⁷ gravity,⁸ or wetting properties of a membrane surface.^{9,10} In our case, we chose to work with a commercially available phase separation module which utilises a hydrophobic membrane.

The chemoenzymatic continuous flow synthesis of cyanohydrins **2**, versatile building blocks that have found widespread use in organic synthesis,^{11,12} was previously reported by us (Scheme 1).¹³ Microreactor technology enables the safe handling of in situ generated and toxic HCN for the enzyme-catalysed addition to aldehydes **1**. Since free cyanohydrins tend to racemise, in particular under slightly basic conditions,^{4d} we aimed to combine the aqueous cyanohydrin formation with protection of the hydroxyl function in a single flow system. Formation of protected cyanohydrins **3** generally takes place in the organic phase, which is incompatible with the aqueous conditions of the chemoenzymatic transformation.



Scheme 1 Two-step synthesis of protected cyanohydrins 3

Introduction of a liquid-liquid phase separation module would enable us to perform this chemoenzymatic cascade in a single continuous flow process. Thus, we report the first two-step chemoenzymatic flow synthesis of which the incompatible reaction steps are efficiently integrated by utilisation of an inline separation module.

Initially the separate reactions steps were optimised, starting from previously identified flow conditions using benzaldehyde **1a** (R = Ph).¹³ The reactants were 10% (v/v) of a crude cell lysate containing an (*R*)-selective hydroxynitrile lyase (HNL)¹⁴ in a biphasic mixture of methyl *tert*-butyl ether (MTBE), containing the substrate (0.23 M), and a citrate buffer of pH 5, containing KCN (0.69 M) to *in-situ* generate HCN. for 5 minutes at room temperature. The flow rates of the aqueous and organic solutions were set to 5:1, respectively, and such that a residence time (reaction time) of 5 minutes was obtained. Analysis was performed by chiral HPLC.

Direct removal of the aqueous phase would eliminate an additional quenching step necessary to accurately determine reaction times. We chose to connect the microreactor to a separation device based on membrane technology, because of its robustness, wide applicability, high chemical resistance and ease of scaling up.¹⁰ More specifically, a commercially available FLLEX (Elow Liquid-Liquid Extraction)¹⁵ module utilizing a PTFE membrane was applied to separate the two liquid phases in flow. Dichloromethane (ratio CH_2CI_2 with respect to biphasic buffer 1:4) was added to the biphasic reaction mixture to improve phase separation and for solubility reasons in the subsequent protection step. We found that, despite the fact that the aqueous phase contained a crude cell lysate, by applying a pressure difference of 0.2 bar over the separation module, both phases could be efficiently separated without emulsions remaining or clogging of the membrane.

Under the aforementioned reaction conditions, 57% conversion into mandelonitrile (**2a**) was observed (Table 1, entry 1). Raising the temperature to 40 °C gave an increase in conversion to 74% (entry 2). Additionally, applying a longer reaction time of 12 minutes resulted in a conversion of 83%. Higher conversions were hard to achieve due to the equilibrium of the chemoenzymatic step.¹⁶

 Table 1
 Chemoenzymatic formation of mandelonitrile (2a) from benzaldehyde (1a)

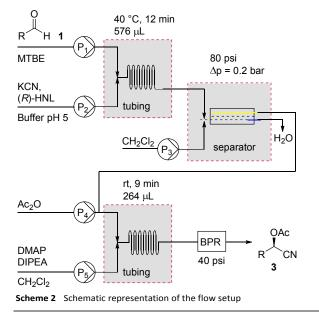
O H		KCN (15 ((<i>R</i>)-HNL (1	equiv) 0%v/v)	OH CN	
	🧼 1a	MTBE/buff	er pH 5 🛛 🗡 2	а	
Entry	Time (min)	T (°C)	Conversion (%) ^a	ee (%) ^{<i>a</i>}	
1	5	21	57	99	
2	5	40	74	98	
3	12	40	83	98	

Having established optimal reaction conditions for the chemoenzymatic reaction, the subsequent step was investigated being protection through acetylation of the hydroxyl group^{11,12g} based on a batchwise procedure from Bühler *et al.* (Ac₂O, pyridine, 50 °C, 2 h).¹⁷ In flow, Ac₂O was added to the mandelonitrile solution prior to addition of the base in order to prevent instant racemisation. Water was used to quench the reaction. Unfortunately, pyridine caused clogging of the microreactor due to the formation of insoluble pyridine salts; this was circumvented by the usage of DIPEA instead. Initially the acetylation was performed in dry MTBE using Ac₂O from a commercial source (Table 2, entry 1) providing acetylated mandelonitrile (*rac*-**3a**) in a moderate isolated yield of 53%.

Table 2 Continuous flow acetylation of mandelonitrile (2a)								
OH CN rac-2a		CN	Ac ₂ O (>25 equiv) DIPEA (25 equiv) MTBE/CH ₂ Cl ₂	OAc CN rac-3a				
	Entry	Time (min)	H ₂ O/MTBE (mM)	T (°C)	Yield (%) ^a			
	1	10	< 0.55	50	53			
	2 ^b	11	< 0.55	50	90			
	3 ^b	11	460	50	79			

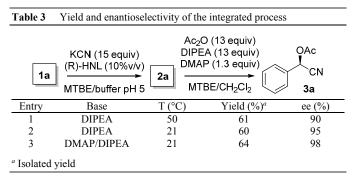
^a Isolated yields; ^bAc₂O was purified before use.¹⁸

Purification of Ac_2O^{18} before use increased the yield to 90% (Table 2, entry 2). Since the protection will be performed after the chemoenzymatic step, the separated MTBE/CH₂Cl₂ phase will still be saturated with water. Therefore, we also conducted the acetylation in water-saturated MTBE yielding racemic product **3a** in 79% yield (entry 3). Karl-Fischer titration experiments showed that the water concentration in water-saturated MTBE was 460 mM, which explains the lower yield for the acetylation reaction under these conditions. Attempts to remove water from MTBE by inline use of a column filled with crushed 4Å molecular sieves, or one with Na₂SO₄ as a drying agent, were unsuccessful due to an insufficient drying capacity. It was also not possible to increase the Ac₂O molar ratio, since a maximum Ac₂O concentration was reached by employing neat acetic anhydride (10.4M) was used in combination with the required flow rates. Journal Name



With the different components of the two-step process in place, integration of the two reactions in one single flow process was investigated (Scheme 2). First, the flow process for acetylated cyanohydrins (**3**) was investigated. In order to keep the solvents in the liquid phase and therefore maintaining control over the flow rates, a 40 psi backpressure regulator (BPR) was introduced. This additionally led to an increased backpressure necessary for the FLLEX module (80 psi) in order to create a pressure drop over the system to prevent back flushing of the reaction mixture.

Using the flow conditions from entries 3 in Tables 1 and 2, acetylated mandelonitrile (**3a**) was obtained from this integrated process in an isolated yield of 61% (Table 3, entry 1). This is in line with the expected outcome by combining the yields of the individual reaction steps. The ee of the product, however, appeared 90% while complete retention of 98% ee was expected. We hypothesised that this was caused in the second step due to partial racemisation under the basic conditions. Upon lowering of the acetylation temperature (entry 2), product **3a** was obtained in 60% yield and 95% ee, most likely due to slower racemisation. Simultaneous acceleration of the acetylation was achieved by addition of 10% DMAP to the DIPEA flow, leading to a further increase of the enantioselectivity to 98% ee (entry 3).

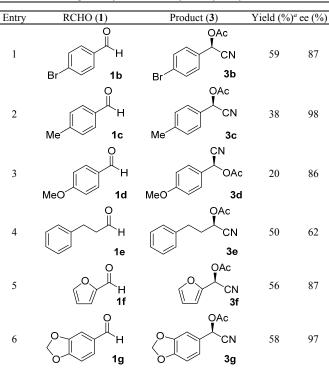


After successful integration of the two-step chemoenzymatic cascade with benzaldehyde (**1a**), the setup was evaluated for a broader range of mandelonitrile derivatives (Table 4). The overall yields were in the

same range as for acetylated mandelonitrile (**3a**) except for the more electron-donating substituents shown in entries 2 and 3, which is in line with previously reported results.¹⁹ The same holds for the ee's reported in Table 4, which are all high to excellent except for the aliphatic substrate **1e**, which again is in agreement with precedent from literature.¹³

To enlarge the scope of the cyanohydrin functionalisation, we extended the chemoenzymatic flow cascade to other protecting groups as well (Table 5). First, allyloxycarbonyl (Alloc) protection was readily achieved (entry 1) by using the same flow scheme, but replacing Ac₂O with neat AllocCl (9.4 M). The chemoenzymatic reaction was performed under the optimised conditions, but upon performing the protection at rt in the presence of DMAP the system was clogged. Therefore, the inline protection reaction was performed at 50 °C without addition of DMAP. This gave rise to Alloc-protected cyanohydrin 4a in 62% yield, but with a somewhat lower ee of 87% as probably caused by the elevated temperature. To minimise waste production and to recover the enzyme solution, the water phase collected from the latter experiment was also directly reused in a second flow cascade. Without the addition of fresh reagents and enzyme, Alloc-protected mandelonitrile 4a was now obtained in 52% overall yield and 80% ee. Secondly, the 2-methoxyisopropyl (MIP)group was successfully introduced. Unlike the acetyl moiety, this protecting group is introduced under acidic conditions, is stable to base, and its use in flow chemistry has recently been described by us.4d

 Table 4
 Two-step flow synthesis of acetylated cyanohydrins 3



^a Isolated yield over two steps

In the flow synthesis Ac_2O was replaced by 2-methoxypropene (2.7M in MTBE) and DMAP/DIPEA by camphorsulfonic acid (2.4 mM in MTBE). Flows were set to realise a reaction time of 200 seconds at a

reaction temperature of 60 °C. Quenching of the reaction mixture was achieved by the addition of DIPEA. In this way, cyanohydrin 5a was synthesised in 68% yield and 97% ee.

Table 5	Additional protecting groups				
Entry	Aldehyde (1)	Product (3)	Yield (%) ^a	ee (%)	
1	O H 1a	OAlloc CN 4a	62	87	
2	O H 1a	OMIP CN 5a	68	97	
^a Isolated	vield over two steps	5			

Conclusions

In this article we describe the first continuous flow cascade of an aqueous chemoenzymatic reaction integrated with an organic phase protection step. The combination of both incompatible reaction steps into a single flow system was enabled by using a membranebased phase separation module. We showed that our flow set-up can be used for the direct synthesis of acetylated cyanohydrins, which are formed in similar overall yields and ee's as in the separate reaction steps, but saves one workup and extraction procedure. We also demonstrated that this approach can be extended to carbonate (Alloc) and acetal (MIP)-protection of the intermediate cyanohydrins.

Acknowledgment

We thank Dr. Martin Schürmann (DSM, Geleen, The Netherlands) for providing the HNL enzyme. The NWO-ACTS Process-on-a-Chip (PoaC) programme is kindly acknowledged for financial support.

Notes and references

^a Radboud University Nijmegen, Heyendaalseweg 135, 6525 AJ Nijmegen, The Netherlands.

^b FutureChemistry B.V., Toernooiveld 100, 6525 EC Nijmegen, The Netherlands.

Electronic Supplementary Information (ESI) available. See DOI: 10.1039/c000000x/

- 1 For recent reviews, see e.g.: a) D. T. McQuade and P. H. Seeberger, J. Org. Chem., 2013, 78, 6384; b) C. Wiles and P. Watts, Green. Chem., 2014, 16, 55; c) J. Yoshida, Y. Takahasi and A. Nagaki, Chem. Commun., 2013, 49, 9896; d) B. P. Mason, K. E. Price, J. L. Steinbacher, A. R. Bogdan and D. T. McQuade, Chem. Rev., 2007, 107, 2300.
- For selected examples, see: a) H. Usutani, Y. Tomida, A. Nagaki, H. 2 Okamoto, T. Nokami and J. Yoshida, J. Am. Chem. Soc., 2007, 129, 3046; b) R. B. Andrew, L. P. Sarah, C. K. Daniel, J. B. Steven and D. T. McQuade, Angew. Chem. Int. Ed., 2009, 48, 8547; c) A. Herath, R. Dahl and N. D. P. Cosford, Org. Lett., 2010, 12, 412. d) R. A. Maurya, K.-I. Min and D.-P. Kim, Green Chem., 2014, 16, 116. e) P.

Poechlauer, S. Braune, B. Dielemans, B. Kaptein, R. Obermüller and M. Thatagar, Chim. Oggi, 2012, 30, 51-54.

- 3 J. Wegner, S. Ceylan and A. Kirschning, Adv. Synth. Catal. 2012, 354, 17.
- a) M. M. E. Delville, J. C. M. van Hest and F. P. J. T. Rutjes, 4 Beilstein J. Org. Chem., 2013, 9, 1813; b) L. Babich, A. F. Hartog, L. J. C. van Hemert, F. P. J. T. Rutjes and R. Wever, ChemSusChem, 2012, 5, 2348; c) M. M. E. Delville, P. J. Nieuwland, P. Janssen, K. Koch, J. C. M. van Hest and F. P. J. T. Rutjes, Chem. Eng. J., 2011, 167, 556; d) M. M. E. Delville, J. J. F. van Gool, I. M. van Wijk, J. C. M. van Hest and F. P. J. T. Rutjes, J. Flow Chem., 2012, 4, 124; e) R. Becker, K. Koch, P. J. Nieuwland and F. P. J. T. Rutjes, Chim. Oggi, 2011, 29, 47.
- For selected examples, see: a) M. C. M. van Oers, L. K. E. A. 5 Abdelmohsen, F. P. J. T. Rutjes and J. C. M. van Hest, Chem. Commun., 2014, 50, 4040; b) J. S. Willemsen, J. C. M. van Hest and F. P. J. T. Rutjes, Chem. Commun., 2013, 49, 3143; c) Z. Wang, M. C. M. van Oers, F. P. J. T. Rutjes and J. C. M. van Hest, Angew. Chem. Int. Ed., 2012, 51, 10746.
- a) S. V. Ley, Chem. Rec., 2012, 12, 378; b) R. M. Myers, K. A. 6 Roper, I. R. Baxendale and S. V. Ley, In From Modern Tools for the Synthesis of Complex Bioactive Molecules, eds.: J. Cossy and S. Arseniyadis, Wiley & Sons: New Jersey, 2012, pp. 359-394.; c) T. P. Petersen, S. Mirsharghi, P. C. Rummel, S. Thiele, M. M. Rosenkilde, A. Ritzén and T. Ulven, Chem. Eur. J., 2013, 19, 9343.
- a) W. A. Gaakeer, M. H. J. M. Croon, J. van der Schaaf and J. C. 7 Schouten, Chem. Eng. J., 2012, 207-208, 440; b) C. Kositanont, T. Tagawa, Y. Yamada, S. Putrivisutisak and S. Assabumrungrat, Chem. Eng. J., 2013, 215-216, 404; c) O. K. Castell, C. J. Allender and D. A. Barrow, Lab Chip, 2009, 9, 388.
- a) D. X. Hu, M. O'Brien and S. V. Ley, Org. Lett., 2012, 14, 4246; b) B. Li, D. Widlicka, S. Boucher, C. Hayward, J. Lucas, J. C. Murray, L. Samp, J. VanAlsten, Y. Xiang and J. Young, Org. Process Res. Dev., 2012, 16, 2031.
- a) H. R. Sahoo, J. G. Kralj and K. F. Jensen, Angew. Chem. Int. Ed., 9 2007, 46, 5704; b) T. Noël, S. Kuhn, A. J. Musacchio, K. F. Jensen and S. L. Buchwald, Angew. Chem. Int. Ed., 2011, 50, 5943; c) S. Sharma, R. A. Maurya, K.-I. Min, G.-Y. Joeng and D.-P. Kim, Angew. Chem. Int. Ed., 2013, 125, 7712.
- 10 A. E. Cervera-Padrell, S. T. Morthensen, D. J. Lewandowski, T. Skovby, S. Kiil and K. V. Gernaey, Org. Process Res. Dev., 2012, 16, 888.
- 11 G. A. Tolstikov, L. M. Khaliliv, F. Z. Galin, E. V. Vasil'eva, D. B. Amirkhanov, M. G. Migranov and A. A. Panasenko, Chem. Nat. Compd., 1988, 24, 246.
- 12 a) R. J. H. Gregory, Chem. Rev., 1999, 99, 3649; b) J. Holt and U. Hanefeld, Curr. Org. Synth., 2009, 6, 15; c) W. Wang, X. Liu, L. Lin and X. Feng, Eur. J. Org. Chem., 2010, 4751; d) A. Baeza, J. M. Sansano, J. M. Saá and C. Nájera, Pure Appl. Chem., 2007, 79, 213; e) M. North, Tetrahedron: Asymmetry, 2003, 14, 147; f) T. Purkarthofer, W. Skranc, C. Schuster and H. Griengl, Appl. Microbiol. Biotechnol., 2007, 76, 309; g) D. Ebbinghaus, A. Hinterhuber, W. Thielert, H. Hungenberg and H. Weckwert, U.S. Patent 0276013, 2007.
- 13 a) K. Koch, R. J. F. van den Berg, P. J. Nieuwland, R. Wijtmans, H. E. Schoemaker, J. C. M. van Hest and F. P. J. T. Rutjes, Biotechnol.

Bioeng., 2008, **99**, 1028; b) K. Koch. R. J. F. van den Berg, P. J. Nieuwland, R. Wijtmans, M. G. Wubbolts, H. E. Schoemaker, F. P. J. T. Rutjes and J. C. M. van Hest, *Chem. Eng. J.*, 2008, **1355**, 889.

- 14 For a review on HNL-enzymes see e.g.: U. Hanefeld, Chem. Soc. Rev., 2013, 12, 6308.
- 15 www.syrris.com
- 16 W. F. Willeman, P. J. Gerrits, U. Hanefeld, J. Brussee, A. J. J. Straathof, A. van der Gen and J. J. Heijnen, *Biotech. Bioeng.*, 2002, 77, 239.
- 17 H. Bühler, F. Effenberger, S. Förster, J. Roos and H. Wajant, *ChemBioChem*, 2003, 4, 211.
- 18 W. K. F. Armarego and C. L. L. Chai, In *Purification of Laboratory Chemicals*, Elsevier: Cornwall, 2003; 5th ed.; pp. 83.
- a) G. Lin, S. Han and Z. Li, *Tetrahedron*, 1999, 55, 3531; b) A. Solís,
 H. Luna, H. I. Pérez, N. Manjarrez, R. Sánchez, M. Albores-Velasco and R. Castillo, *Biotechnol. Lett.*, 1998, 20, 1183.