Organic & Biomolecular Chemistry

Accepted Manuscript



This is an *Accepted Manuscript*, which has been through the Royal Society of Chemistry peer review process and has been accepted for publication.

Accepted Manuscripts are published online shortly after acceptance, before technical editing, formatting and proof reading. Using this free service, authors can make their results available to the community, in citable form, before we publish the edited article. We will replace this Accepted Manuscript with the edited and formatted Advance Article as soon as it is available.

You can find more information about *Accepted Manuscripts* in the **Information for Authors**.

Please note that technical editing may introduce minor changes to the text and/or graphics, which may alter content. The journal's standard <u>Terms & Conditions</u> and the <u>Ethical guidelines</u> still apply. In no event shall the Royal Society of Chemistry be held responsible for any errors or omissions in this *Accepted Manuscript* or any consequences arising from the use of any information it contains.



www.rsc.org/obc

Organic & Biomolecular Chemistry

COMMUNICATION

Modular synthesis of bis- and tris-1,2,3-triazoles by permutable sequential azide–aryne and azide–alkyne cycloadditions

Cite this: DOI: 10.1039/x0xx00000x

Received 00th xxxxx 201x, Suguru Yoshida, Tak Accepted 00th xxxxx 201x

Suguru Yoshida, Takako Nonaka, Takamoto Morita and Takamitsu Hosoya*

DOI: 10.1039/x0xx00000x

www.rsc.org/

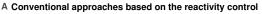
A modular synthetic method for bis- and tris-1,2,3-triazoles that include a benzotriazole structure was developed on the basis of sequential azide–aryne and azide–alkyne cycloadditions. The key to success was efficient halogen–metal exchange reactionmediated generation of aryne from *ortho*-iodoaryl triflates bearing a base-sensitive terminal alkyne moiety, which was achieved using trimethylsilylmethyl Grignard reagent.

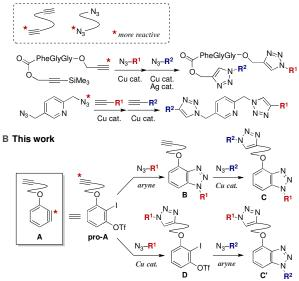
The breakthrough discovery that copper(I) catalyst significantly accelerates the Huisgen cycloadditions¹ between terminal alkyne and azide under mild conditions² triggered the explosive diffusion of click chemistry.3 This method made the connection of molecules quite easy over broad disciplines including materials chemistry and chemical biology.⁴ Moreover, the ready accessibility of a number of 1,2,3-triazoles from various azides and alkynes enabled a massive chemical library to be streamlined for high-throughput screening assays in drug discovery researches.5 The robust triazole skeleton structure has also been recognized as a stable bioisostere of an amide bond due to the physicochemical similarities between them in terms of size, dipole moment, and hydrogen bonding ability, allowing triazoles to serve as good peptide surrogates.⁶ These attractive features of triazole have encouraged chemists to synthesize unsymmetrical bistriazoles, which are useful not only for expanding the diversity of the chemical library but also for preparing bifunctional molecules by connecting two different functional molecules.^{7,8} In this context, we recently developed a "double-click" reaction using a 1,5-cyclooctadiyne derivative, enabling facile chemical modification of azido-incorporated biomolecules with a small functional azido compound.9 Herein is introduced an efficient synthetic method for diverse unsymmetrical bistriazoles based on sequential azide-aryne and azide-alkyne cycloadditions, which was achieved using an aryne precursor bearing a terminal alkyne moiety that served as a good divne equivalent.

Unsymmetrical bistriazoles typically have been prepared by sequential click reactions toward a platform molecule with two alkynes or two azido groups (Scheme 1A).^{7a,h} In these methods, the reactivities of the two groups were differentiated by protecting or

activating either one of them: the first cyclization was selectively conducted at the more reactive moiety, and then the second cyclization at the remaining side.

RSCPublishing





Scheme 1 Synthesis of unsymmetrical bistriazoles by sequential azide–alkyne cycloadditions.

Since 1,2,3-benzotriazole is also a pharmacologically important scaffold,¹⁰ bistriazoles containing this structure are attractive candidates as bioactive compounds. We presumed that this type of bistriazole could be straightforwardly prepared from an aryne¹¹⁻¹⁴ that bears a terminal alkyne moiety, such as diyne A,¹⁵ by consecutive cycloadditions with two azides (Scheme 1B). This approach differs from the previous ones in that the order of the cycloadditions can be reversed if aryne generation and cycloaddition with azide can be performed before and after the triazole formation at the terminal alkyne moiety. To prove the feasibility of this idea,

Organic & Biomolecular Chemistry

we designed 2-iodo-3-(propargyloxy)phenyl triflate (**1a**) as an aryne precursor bearing an alkyne moiety. The compound **1a** was readily prepared by the Mitsunobu etherification¹⁶ of propargyl alcohol with known 3-hydroxy-2-iodophenyl triflate,¹⁷ which was easily obtained from resorcinol in three steps. 3-(Propargyloxy)benzyne was supposed to be generated from **1a** by the treatment with an organometallic reagent that triggers the iodo–metal exchange reaction.

Although the reported conditions for aryne generation from orthoiodoaryl triflates were found unsuitable for that purpose from 1a, we succeeded in finding appropriate conditions after extensive screening for the reaction with benzyl azide (2a) (Table 1). An initial attempt under original conditions^{13g} using *n*-butyllithium in THF at -78 °C furnished complex mixtures probably due to the competing deprotonation of highly acidic proton at the terminal alkyne (entry 1). Fortunately, another attempt using isopropylmagnesium chloridelithium chloride complex^{13k} afforded desired benzotriazole 3a, although the yield was not satisfactory (entry 2). We therefore looked for a better Grignard reagent and observed that some reagents significantly increase the reaction efficiency (entries 3-7). In particular, (trimethylsilyl)methylmagnesium chloride with lower nucleophilicity and weaker basicity¹⁹ than the others, provided the best result (entry 7). Under these conditions, the reaction could be performed uneventfully at gram scale, showing the practicality of the method.¹⁸ Bulkiness on the silvl group of the reagent slightly retarded the reaction (entry 8). The use of corresponding lithium reagent instead of Grignard reagent greatly decreased the yield of the cyclized product, indicating the importance of counter cation for this reaction (entry 9). In addition, other solvents such as ether and toluene could be equally used in place of THF (entries 10 and 11). On the other hand, ortho-bromoaryl triflate 1b was essentially inert under the optimized conditions for the iodo substrate **1a** (entry 12).

$\begin{array}{c} 0 \\ X \\ W \\ W$								
Entry	R–Mtl	Х	1	Solvent	Yield $(\%)^a$			
1	n-BuLi	Ι	1a	THF	ND^b			
2	i-PrMgCl·LiCl	Ι	1a	THF	46			
3	n-BuMgCl	Ι	1a	THF	44			
4	MeMgBr	Ι	1a	THF	61			
5	<i>i</i> -PrMgCl	Ι	1a	THF	82			
6	PhMgBr	Ι	1a	THF	70			
7	Me ₃ SiCH ₂ MgCl	Ι	1a	THF	93			
8	Me2(Ph)SiCH2MgCl	Ι	1a	THF	70			
9	Me ₃ SiCH ₂ Li	Ι	1a	THF	31			
10	Me ₃ SiCH ₂ MgCl	Ι	1a	Et ₂ O	93			
11	Me ₃ SiCH ₂ MgCl	Ι	1a	toluene	89			
12	Me ₃ SiCH ₂ MgCl	Br	1b	THF	0^{c}			

^{*a*}Isolated yields. ^{*b*}Product **3a** was not detected (ND), although most of **1a** was consumed. ^{*c*}Most of **1b** was recovered.

The low nucleophilicity and weak basicity of the reagent for aryne generation allowed the reaction with a broad range of azides, including those with an electrophilic ester moiety and/or acidic protons (Table 2). The reactions of aryne generated from 1a with alkyl azides such as trimethylsilylmethyl azide (2b), tert-butyl α azidoacetate (2c), and bulky 1-adamantyl azide (2d) smoothly proceeded to afford benzotriazoles 3a-3c in high yields (entries 1-3). Diverse aryl azides bearing either a para-electron-donating or withdrawing group also served as good substrates (entries 4 and 5). To our surprise, the reaction with sterically-hindered 2,6diisopropylphenyl azide (2g) afforded the cycloadduct 3g in an excellent yield (entry 6). This result might be attributed to the enhanced distortability of the azido group caused by the steric inhibition of resonance, which is similar to the enhanced clickability of **2g** observed in the reaction with a cyclooctyne derivative.⁸ Other multisubstituted aryl azides, such as multihalogenated phenyl azide 2h, 3,4-ethylenedioxyphenyl azide (2i), and 2,4-disubstituted 3azidothiophene 2j, also sufficiently provided benzotriazoles 3h-3j (entries 7-9).

Table 2 Reactions	of arvne	generated fr	rom 1a	with	various a	azides
	or ur yne	Sellerated II	ioni ia	** 1111	various	allaes

Mo SICH MoCL

Ō

	$ \begin{array}{c} & Me_{2}SiCH_{2}MgCl \\ & H_{1} \\ & H_{3}-R^{1} \end{array} \xrightarrow{(1.5 \text{ equiv})} \\ & H_{1} \\ & H_{2} \\ & H_{3} \\ & H_{1} \end{array} $					
	OTf 1a 2 (1.2 equiv)	–78 °C, 1.5 h	3	R ¹		
Entry	N_3-R^1	2	3	Yield $(\%)^a$		
1	N ₃ CH ₂ SiMe ₃	2b	3b	89		
2	N ₃ CH ₂ CO ₂ t-Bu	2c	3c	75		
3	N ₃ CO ₂ Me	2d	3d	87		
4	N ₃ C ₆ H ₄ -p-OMe	2e	3e	83		
5	N ₃ C ₆ H ₄ - <i>p</i> -CF ₃	2f	3f	71		
6 ^{<i>b</i>}	i-Pr N3 j-Pr	2g	3g	92		
7	RI F	2h	3h	81		
8	N ₃ C O	2i	3i	85		
9 ^c	N ₃ Me	2j	3ј	79		

^{*a*}Isolated yields. ^{*b*}Reaction was performed using **1a** (1.0 equiv), **2g** (1.5 equiv) and Me₃SiCH₂MgCl (2.0 equiv). ^{*c*}Reaction was performed using **1a** (2.1 equiv), **2j** (1.0 equiv) and Me₃SiCH₂MgCl (2.0 equiv).

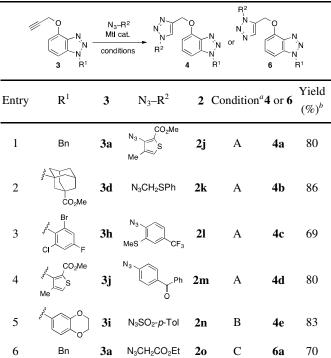
Benzotriazole **3** with the remaining terminal alkyne moiety was applied to metal-catalyzed cyclization with various azides, easily affording bistriazoles bearing a variety of groups often used as pharmacophores (Table 3). Under the copper(I)-catalyzed conditions, 1,4-substituted triazole formation^{3,4} proceeded not only with alkyl and aryl azides (entries 1–4) but also with sulfonyl azide (entry 5),²⁰ efficiently providing bistriazoles **4a**–**4e**. On the other hand, bistriazole **6a** with a 1,5-substituted triazole structure was obtained from the reaction using a ruthenium catalyst,²¹ which is favorable for diversifying the bistriazole library (entry 6).

The orthogonality between azide–aryne and azide–alkyne cycloadditions enabled us to reverse the order of the reactions, largely increasing the number of available bistriazoles (Scheme 2). For instance, we could first perform the copper(I)-catalyzed click reaction at the terminal alkyne moiety of **1a** with *p*-anisyl azide (**2e**)

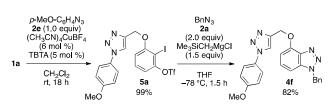
Organic & Biomolecular Chemistry

to afford triazole-bearing aryne precursor 5a. The aryne generation from 5a and cycloaddition with benzyl azide (2a) was feasible under conditions similar to those from 1a, providing bistriazole 4f in high yield without any detectable side products originating from undesired intramolecular reactions.

 Table 3 Synthesis of bistriazoles by metal-catalyzed azide–alkyne cycloadditions



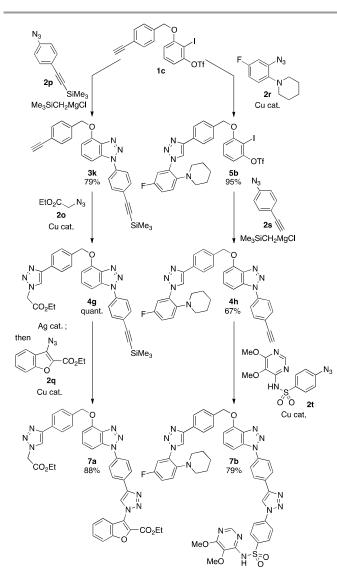
^{*a*}Condition A: reaction of **3** (1.0 equiv) with **2** (1.0 equiv) in the presence of $(CH_3CN)_4CuBF_4$ (6–7 mol %) and TBTA (5–6 mol %) in *t*-BuOH/H₂O (1/1) at room temperature for 7–64 h. TBTA = tris[(1-benzyl-1*H*-1,2,3-triazol-4-yl)methyl]amine. Condition B: reaction of **3** (1.2 equiv) with **2** (1.0 equiv) in the presence of CuI (10 mol %) and 2,6-lutidine (1.2 equiv) in CHCl₃ at room temperature for 21 h. Condition C: reaction of **3** (1.2 equiv) with **2** (1.0 equiv) in the presence of Cp*RuCl(PPh₃)₂ (20 mol %) in benzene at 80 °C for 4 h. ^{*b*}Isolated yields.



Scheme 2 Bistriazole synthesis by sequential azide–alkyne/azide–aryne cycloadditions.

Two ways of orthogonal conjugation of azides that allowed facile construction of the bistriazole library could be further expanded to the synthesis of tristriazoles with a combination of another bisreactive junction molecule (Scheme 3). For instance, trimethylsilylmethyl Grignard-triggered azide–aryne cycloaddition using 3-(4-ethynylbenzyl)oxybenzyne precursor 1c and 4-(trimethylsilylethynyl)phenyl azide (2p) provided benzotriazole 3k including two different alkyne moieties, a terminal and a silylprotected alkyne. Second cyclization of 3k with azide 20 under copper(I)-catalyzed conditions proceeded selectively at the terminal

alkyne moiety to afford bistriazole 4g quantitatively. The modified silver-mediated desilylation^{7a} of **4g**, followed by third cyclization with azide 2q at the bared terminal alkyne furnished tristriazole 7a in high yield. On the other hand, performing copper(I)-catalyzed cyclization first at the terminal alkyne moiety of 1c with azide 2r afforded aryne precursor **5b** in excellent yield. Generation of aryne from **5b** with (trimethylsilyl)methylmagnesium chloride could be conducted in the presence of azide bearing a terminal alkyne moiety such as 4-ethynylphenyl azide (2s), which provided bistriazole 4h. Finally, copper(I)-catalyzed click conjugation at the terminal alkyne moiety of 4h with azide 2t afforded tristriazole 7b. This facile approach to diverse tristriazoles, with several pharmacophoric groups having molecular weights over 500, would facilitate the discovery of druggable molecules like a protein-protein interaction (PPI) inhibitor²² that interacts with a target having a larger binding pocket.



Scheme 3 Synthesis of tristriazoles by three sequential cycloadditions. See ESI for details of the conditions.

In summary, we established a modular synthetic method for bisand tris-1,2,3-triazoles based on sequential azide–aryne and azide– alkyne cycloadditions. The key to success was efficient generation of aryne from *ortho*-iodoaryl triflates bearing a base-sensitive terminal alkyne moiety, which was achieved using trimethylsilylmethyl Grignard reagent. Orthogonality between the cycloadditions is of great advantage for constructing a multitriazole library containing diversified compounds with various pharmacophores in a broad range of molecular weights. Further studies to expand the library by applying the method to the reaction of diyne equivalents with arynophiles and ynophiles other than azides, as well as to explore the scope of aryne generation using trimethylsilylmethyl Grignard reagent are now in progress.

The authors thank Central Glass Co., Ltd. for their generous gift of Tf₂O. This work was supported by Platform for Drug Discovery, Informatics, and Structural Life Science from MEXT, Japan, JSPS KAKENHI Grant Number 24310164 (T.H.), the Kurata Memorial Hitachi Science and Technology Foundation (S.Y.), and the Sumitomo Electric Group Corporate Social Responsibility Foundation (S.Y.).

Notes and references

Laboratory of Chemical Bioscience, Institute of Biomaterials and Bioengineering, Tokyo Medical and Dental University, 2-3-10 Kanda-Surugadai, Chiyoda-ku, Tokyo 101-0062, Japan.

*E-mail: thosoya.cb@tmd.ac.jp

[†] Electronic Supplementary Information (ESI) available: Experimental procedures and characterization data including copies of NMR spectra. See DOI: 10.1039/c000000x/

- 1 R. Huisgen, Angew. Chem., Int. Ed. Engl., 1963, 2, 565.
- (a) C. W. Tornøe, C. Christensen and M. Meldal, J. Org. Chem., 2002, 67, 3057; (b) V. V. Rostovtsev, L. G. Green, V. V. Fokin and K. B. Sharpless, Angew. Chem., Int. Ed., 2002, 41, 2596.
- 3 H. C. Kolb, M. G. Finn and K. B. Sharpless, Angew. Chem., Int. Ed., 2001, 40, 2004.
- 4 (a) M. Meldal and C. W. Tornøe, *Chem. Rev.*, 2008, **108**, 2952; b) *Click Chemistry for Biotechnology and Materials Science*, ed. J. Lahann, John Wiley & Sons, Chichester, UK, 2009.
- 5 (a) S. K. Mamidyala and M. G. Finn, *Chem. Soc. Rev.*, 2010, **39**, 1252;
 (b) S. G. Agalave, S. R. Maujan and V. S. Pore, *Chem. Asian J.*, 2011, **6**, 2696; (c) X.-P. He, J. Xie, Y. Tang, J. Li and G.-R. Chen, *Curr. Med. Chem.*, 2012, **19**, 2399.
- 6 (a) D. S. Pedersen and A. Abell, *Eur. J. Org. Chem.*, 2011, 2399; (b) I. E. Valverde, F. Lecaille, G. Lalmanach, V. Aucagne and A. F. Delmas, *Angew. Chem., Int. Ed.*, 2012, **51**, 718; (c) M. Tischler, D. Nasu, M. Empting, S. Schmelz, D. W. Heinz, P. Rottmann, H. Kolmar, G. Buntkowsky, D. Tietze and O. Avrutina, *Angew. Chem., Int. Ed.*, 2012, **51**, 3708; (d) I. E. Valverde, A. Bauman, C. A. Kluba, S. Vomstein, M. A. Walter and T. L. Mindt, *Angew. Chem., Int. Ed.*, 2013, **52**, 8957.
- 7 (a) V. Aucagne and D. A. Leigh, Org. Lett., 2006, 8, 4505-; (b) V. Fiandanese, D. Bottalico, G. Marchese, A. Punzi and F. Capuzzolo, Tetrahedron, 2009, 65, 10573; (c) J. M. Aizpurua, I. Azcune, R. M. Fratila, E. Balentova, M. Sargartzazu-Azipurua and J. I. Miranda, Org. Lett., 2010, 12, 1584; (d) H. Elamari, F.; Meganem, J. Herscovici and C. Girard, Tetrahedron Lett., 2011, 52, 658; (e) B. C. Doak, M. J. Scanlon and J. S. Simpson, Org. Lett., 2011, 13, 537; (f) I. Ehlers, P. Maity, J. Aubé and B. König, Eur. J. Org. Chem., 2011, 2474; (g) D. M. Beal, V. E. Albrow, G. Burslem, L. Hitchen, C. Fernandes, C. Lapthorn, L. R. Roberts, M. D. Selby and L. H. Jones, Org. Biomol. Chem., 2012, 10, 548; (h) Z. Yuan, G.-C. Kuang, R. J. Clark and L. Zhu, Org. Lett., 2012, 14, 2590; (i) T.-f. Niu, L. Gu, L. Wang, W.-b. Yi and C. Cai, Eur. J. Org. Chem., 2012, 6767.
- 8 We reported a bilateral character of 2,6-disubstituted 1,4diazidobenzene: a cyclic alkyne selectively reacted at the stericallyhindered azido group, but base-catalyzed cyclization with a terminal alkyne occurred predominantly at the unhindered side. See, S. Yoshida, A. Shiraishi, K. Kanno, T. Matsushita, K. Johmoto, H. Uekusa and T. Hosoya, *Sci. Rep.*, 2011, **1**, 82.
- 9 I. Kii, A. Shiraishi, T. Hiramatsu, T. Matsushita, H. Uekusa, S. Yoshida, M. Yamamoto, A. Kudo, M. Hagiwara and T. Hosoya, *Org. Biomol. Chem.*, 2010, 8, 4051.

- 10 (a) R. R. Kale, V. Prasad, P. P. Mohapatra and V. K. Tiwari, *Monatsh. Chem.*, 2010, **141**, 1159; (b) K. Takahashi, G. Yamagishi, T. Hiramatsu, A. Hosoya, K. Onoe, H. Doi, H. Nagata, Y. Wada, H. Onoe, Y. Watanabe and T. Hosoya, *Bioorg. Med. Chem.*, 2011, **19**, 1464.
- 11 (a) R. W. Hoffmann, *Dehydrobenzene and Cycloalkynes*, Academic Press, New York, 1967; (b) T. L. Gilchrist, in *The Chemistry of Functional Groups*, eds. S. Patai and Z. Rappoport, Wiley, Chichester, 1983, Chapter 11; (c) S. V. Kessar, in *Comprehensive Organic Synthesis*, eds. B. M. Trost and I. Fleming, Pergamon Press, Oxford, 1991, Vol. 4, Chapter 2.3; (d) H. Hart, in *The Chemistry of Triple-Bonded Functional Groups*, ed. S. Patai, Wiley, Chichester, 1994, Chapter 18.
- 12 For some recent reviews on arynes, see: (a) D. Peña, D. Pérez and E. Guitián, Angew. Chem., Int. Ed., 2006, 45, 3579; (b) R. Sanz, Org. Prep. Proced. Int., 2008, 40, 215; (c) C. Wentrup, Aust. J. Chem., 2010, 63, 979; (d) T. Kitamura, Aust. J. Chem., 2010, 63, 987; (e) H. Yoshida and K. Takaki, Heterocycles, 2012, 85, 1333; (f) H. Yoshida and K. Takaki, Synlett, 2012, 23, 1725; (g) S. S. Bhojgude and A. T. Biju, Angew. Chem., Int. Ed., 2012, 51, 1520; (h) A. Bhunia, S. R. Yetra and A. T. Biju, Chem. Soc. Rev., 2012, 41, 3140; (i) C. M. Gampe and E. M. Carreira, Angew. Chem., Int. Ed., 2012, 51, 3766; (j) P. M. Tadross and B. M. Stoltz, Chem. Rev., 2012, 112, 3550; (k) C. Wu and F. Shi, Asian J. Org. Chem., 2013, 2, 116; (l) A. V. Dubrovskiy, N. A. Markina and R. C. Larock, Org. Biomol. Chem., 2013, 11, 191; (m) R. W. Hoffmann and K. Suzuki, Angew. Chem., Int. Ed., 2013, 52, 2655.
- 13 For representative aryne precursors and generation methods, see: (a) M. Stiles and R. G. Miller, J. Am. Chem. Soc., 1960, 82, 3802; (b) L. Friedman and F. M. Logullo, J. Am. Chem. Soc., 1963, 85, 1549; (c) G. Wittig and R. W. Hoffmann, Org. Synth., 1967, 47, 4; (d) C. D. Campbell and C. W. Rees, J. Chem. Soc., C, 1969, 742; (e) F. M. Logullo, A. H. Seitz and L. Friedman, Org. Synth., 1968, 48, 12; (f) Y. Himeshima, T. Sonoda and H. Kobayashi, Chem. Lett., 1983, 1211; (g) T. Matsumoto, T. Hosoya, M. Katsuki and K. Suzuki, Tetrahedron Lett., 1991, 32, 6735; (h) T. Kitamura and M. Yamane, J. Chem. Soc., Chem. Commun., 1995, 983; (i) M. Uchiyama, T. Miyoshi, Y. Kajihara, T. Sakamoto, Y. Otani, T. Ohwada and Y. Kondo, J. Am. Chem. Soc., 2002, 124, 8514; (j) I. Sapountzis, W. Lin, M. Fischer and P. Knochel, Angew. Chem., Int. Ed., 2004, 43, 4364; (k) T. Ikawa, A. Takagi, Y. Kurita, K. Saito, K. Azechi, M. Egi, K. Kakiguchi, Y. Kita and S. Akai, Angew. Chem., Int. Ed., 2010, 49, 5563; (1) T. Hamura, Y. Chuda, Y. Nakatsuji and K. Suzuki, Angew. Chem., Int. Ed., 2012, 51, 3368; (m) T. R. Hoye, B. Baire, D. Niu, P. H. Willoughby and B. P. Woods, Nature, 2012, 490, 208; (n) Y. Sumida, T. Kato and T. Hosoya, Org. Lett., 2013, 15, 2806; (o) S. Yoshida, K. Uchida and T. Hosoya, Chem. Lett., 2014, 43, 116.
- 14 For azide–aryne cycloaddition, see: (a) R. Huisgen and R. Knorr, *Naturwissenschaften*, 1961, **48**, 716; (b) F. Shi, J. P. Waldo, Y. Chen and R. C. Larock, *Org. Lett.*, 2008, **10**, 2409; (c) N. Saito, K.-i. Nakamura and Y. Sato, *Heterocycles*, 2014, **88**, 929, and references therein.
- 15 W. Yuan and S. Ma, Org. Lett., 2014, 16, 193.
- 16 (a) O. Mitsunobu, *Synthesis*, 1981, 1; (b) D. L. Hughes, *Org. React.*, 1992, 42, 335; (c) K. C. K. Swamy, N. N. B. Kumar, E. Balaraman and K. V. P. P. Kumar, *Chem. Rev.*, 2009, 109, 2551.
- 17 T. Hamura, T. Hosoya, H. Yamaguchi, Y. Kuriyama, M. Tanabe, M. Miyamoto, Y. Yasui, T. Matsumoto and K. Suzuki, *Helv. Chim. Acta*, 2002, 85, 3589.
- 18 See ESI for details.
- 19 (a) H. Yorimitsu and K. Oshima, Pure Appl. Chem., 2006, 78, 441; (b) T. Fujioka, T. Nakamura, H. Yorimitsu and K. Oshima, Org. Lett., 2002, 4, 2257; (c) W. Affo, H. Ohmiya, T. Fujioka, Y. Ikeda, T. Nakamura, H. Yorimitsu, K. Oshima, Y. Imamura, T. Mizuta and K. Miyoshi, J. Am. Chem. Soc., 2006, 128, 8068; (d) T. Kobayashi, H. Ohmiya, H. Yorimitsu and K. Oshima, J. Am. Chem. Soc., 2008, 130, 11276.
- 20 E. J. Yoo, M. Ahlquist, S. H. Kim, I. Bae, V. V. Fokin, K. B. Sharpless and S. Chang, *Angew. Chem.*, *Int. Ed.*, 2007, **46**, 1730.
- 21 B. C. Boren, S. Narayan, L. K. Rasmussen, L. Zhang, H. Zhao, Z. Lin, G. Jia and V. V. Fokin, *J. Am. Chem. Soc.*, 2008, **130**, 8923.
- 22 V. Azzarito, K. Long, N. S. Murphy and A. J. Wilson, *Nat. Chem.*, 2013, 5, 161.