Organic & Biomolecular Chemistry

Accepted Manuscript



This is an *Accepted Manuscript*, which has been through the Royal Society of Chemistry peer review process and has been accepted for publication.

Accepted Manuscripts are published online shortly after acceptance, before technical editing, formatting and proof reading. Using this free service, authors can make their results available to the community, in citable form, before we publish the edited article. We will replace this Accepted Manuscript with the edited and formatted Advance Article as soon as it is available.

You can find more information about *Accepted Manuscripts* in the **Information for Authors**.

Please note that technical editing may introduce minor changes to the text and/or graphics, which may alter content. The journal's standard <u>Terms & Conditions</u> and the <u>Ethical guidelines</u> still apply. In no event shall the Royal Society of Chemistry be held responsible for any errors or omissions in this *Accepted Manuscript* or any consequences arising from the use of any information it contains.



www.rsc.org/obc

Organic & Biomolecular Chemistry



A palladium-catalyzed cascade reaction of N-H insertion and oxidative dehydrogenative aromatization under an air atmosphere has been developed under relatively mild conditions.

Cite this: DOI: 10.1039/c0xx00000x

www.rsc.org/xxxxxx

ARTICLE TYPE

Pd-Catalyzed Cascade Reaction of N-H Insertion and Oxidative Dehydrogenative Aromatization: A New Entry to 2-Amino-phenols

Dong Ding,^a Xiaobing Lv,^a Jian Li,^a Lin Qiu,^a Guangyang Xu^a and Jiangtao Sun^{a,*}

Received (in XXX, XXX) Xth XXXXXXXX 20XX, Accepted Xth XXXXXXXX 20XX 5 DOI: 10.1039/b000000x

A palladium-catalyzed cascade reaction of N-H insertion (NHI) and oxidative dehydrogenative aromatization (ODA) has been developed, which affords a straightforward and efficient way to access the carbazole precursors (2-arylamino-¹⁰ phenols) as well as to prepare 2-alkylamino-phenols from non-aromatic substrates.

The carbazole nucleus is an important motif found in numerous natural products and synthetic molecules with biological and pharmaceutical activities.¹ Meanwhile, the 1s alkaloids bearing 1-oxygenated carbazole core which have been found mainly in plants of the *Rutaceae* family (Fig. 1), have received considerable attention due to their diverse and significant biological activities.

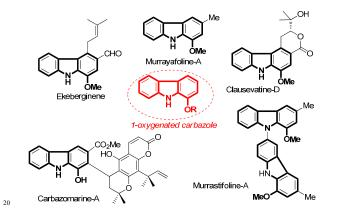
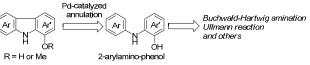


Fig. 1 Natural 1-oxygenated carbazole alkaloids.

Owing to the importance of 1-oxygenated carbazole, many ²⁵ studies have been directed toward a general and flexible approach to access this scalffold.² Clearly, the most used way is the wellknown palladium-catalyzed annulation of 2-arylamino-phenols (Scheme 1), while classical approaches for 2-arylamino-phenol formation include metal-catalyzed cross-coupling such as ³⁰ Buchwald-Hartwig amination,³ Ullmann-type reaction⁴ and others.⁵ Despite these valuable methods, the development of an straightforward and practical methodology towards the synthesis of 2-amino-phenols, which can be further employed for the synthesis of 1-oxygenated carbazole alkaloids and the discovery ³⁵ of new bioactive compounds, is still an interesting and practical research area.

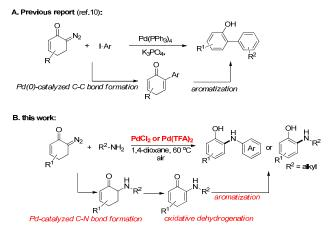


Scheme 1 Retrosynthesis of 1-oxygenated carbazol.

On the other hand, oxidative dehydrogenative aromatization remains a powerful way to prepare the aromatic compounds from non-aromatic substrates.⁶ Recently, Yoshikai⁷ and Li⁸ independently reported the Pd-catalyzed intermolecular ODA of 45 cyclic ketones with amines. Stahl described a Pd(TFA)2-mediated ODA system (TFA = trifluoroacetate).⁹ In these reports, the cyclohexanone can be transferred to phenol and cyclohexenone under an O₂ atmosphere catalyzed by Pd(TFA)₂. Just recently, Zhai reported a cross-coupling of aryl iodides and 6-diazo-2-50 cyclohexenones, which featured Pd(0)-catalyzed tandem reaction of C=C bond formation/aromatization to produce 2-aryl-phenols (Scheme 2, A).¹⁰ Our group has independently developed the first Pd-catalyzed NHI from diazo compounds, in which palladium can serve as efficient catalysts for this transformation.¹¹ Feng and 55 Zhou reported the first highly enantioselective Pd-catalyzed NHI and O-H insertion respectively. Just recently, we reported a copper-catalyzed cascade reaction of NHI and ODA to produce 2arylamino-phenols,14 which must be conducted under an oxygen atmosphere in a sealed tube with a view to obtaining high yields. 60 Based on the former reports, ^{6-12,13,14} we envisioned that the formation of 2-amino-phenols might be possible through a Pdcatalyzed cascade reaction of NHI and ODA from diazo-cyclohexenones (Scheme 2, \mathbf{B}).¹⁴ Clearly, challenges remained before we achieved this goal. Not only were the difficulties 65 within every single step, but also the means to realize these different transformations through a cascade process by using one single palladium complex. Furthermore, different with Zhai's former reports, our strategy includes a Pd-catalyzed NHI as well as a tandem process of oxidative dehydrogenation/aromatization. 70 Herein, we wish to present a practical one-pot procedure for the preparation of 2-amino-phenols. Moreover, compared with our former report on the copper-catalyzed approach, this Pd-catalyzed protocol features the use of molecular oxygen in air as oxidant under very mild reaction conditions rather than an oxygen 75 atmosphere in a sealed tube.

This journal is © The Royal Society of Chemistry [year]

20



Scheme 2 Previous report and our synthetic plan.

- Initially, we conducted the reaction between 6-diazo-2-cyclohexenone (1a) and aniline (2a) in 1,4-dioxane in the presence of palladium complexes at 60 °C under air (Table 1). After 3 h, the use of PdCl₂ provided the best result (3a in 90% yield, entry 2) and Pd(TFA)₂ gave slightly lower yield (entry 6), while Pd(OAc)₂ afforded 3a in 81% yield. However, other
- palladium complexes showed poor catalytic activity. Of the solvents screened, the use of dichloromethane (DCM) resulted in moderate yield (entry 7). Others such as DMF, DMSO, toluene, CH₃CN and THF gave low yields (entries 8 to 12). In addition, ¹⁵ lower catalyst loading and lower temperature were found to be detrimental to the transformation (entries 14 and 16). Furthermore, when the reaction was carried out under an oxygen atmosphere, almost the similar yield as with entry 2 was observed (entry 13).

Table 1 Optimization of the reaction conditions^a

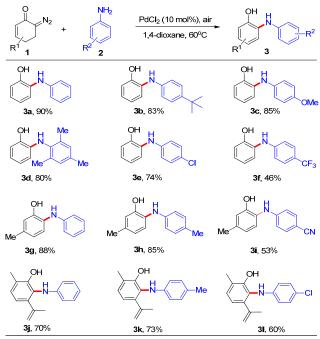
	$N_2 + N_2$	cat. [Pd] solvent, temp.	OH	H N Ja
Entry	[Pd]	Solvent	T (°C)	Yield $(\%)^b$
1	Pd(OAc) ₂	1,4-dioxane	60	81
2	PdCl ₂	1,4-dioxane	60	90
3	Pd(PPh ₃) ₄	1,4-dioxane	60	20
4	$Pd_2(dba)_3$	1,4-dioxane	60	<5
5	Pd(dppf) Cl ₂	1,4-dioxane	60	35
6	$Pd(TFA)_2$	1,4-dioxane	60	88
7	PdCl ₂	DCM	40	80
8	PdCl ₂	DMF	60	51
9	PdCl ₂	DMSO	60	32
10	PdCl ₂	toluene	60	64
11	PdCl ₂	CH ₃ CN	60	66
12	PdCl ₂	THF	60	47
13 ^c	PdCl ₂	1,4-dioxane	60	91
14	PdCl ₂	1,4-dioxane	40	81
15	PdCl ₂	1,4-dioxane	80	87
16 ^{<i>d</i>}	PdCl ₂	1,4-dioxane	60	83

^a All reactions were carried out with 1a (0.75 mmol), 2a (0.5 mmol), catalyst (0.05 mmol), solvent (3mL) under air for 3 h unless otherwise
 ²⁵ noted. ^b Isolated yields of 3a. ^c Reaction was carried out under O₂ in a sealed tube at 60 °C for 3 h. ^d With 5 mol% PdCl₂

2 | Journal Name, [year], [vol], 00–00

Under the above optimized conditions, the reaction proceeded smoothly and appeared to tolerate a wide range of functionalized ³⁰ anilines (Table 2). In general, the anilines bearing electrondonating substituents gave higher yields than those with electronwithdrawing substituents. Different 6-diazo-2-cyclohexenones reacted smoothly and afforded the corresponding 2-arylaminophenols in moderate to high yields. Even for the more congested ³⁵ anilines as well as the hindered diazo substrate (Table 2, **3d**, **3j** to **3l**), the reaction still worked well.

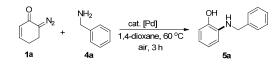
Table 2 Substrate scope^{a, b}



^{*a*} All reactions were carried out with **1** (0.75 mmol), **2** (0.5 mmol), PdCl₂ ⁴⁰ (0.05 mmol), in 1,4-dioxane (3mL) at 60°C under air for 3 hours. ^{*b*} Isolated yields of **3**.

To further broaden the scope of substrates, we next examined benzylamine (**4a**) in this reaction (Table 3). However, unlike former observations for anilines, Pd(TFA)₂ exhibited the best catalytic activity and gave **5a** in 80% yield (entry 6). In contrast, PdCl₂ provided **5a** in very low yield (entry 2), while Pd(OAc)₂, Pd(MeCN)₂Cl₂ and Pd(PhCN)₂Cl₂ showed moderate to high reaction activity. So we utilized Pd(TFA)₂ for further studies.

Table 3 Optimization of the reaction conditions for benzylamine^a



Entry	[Pd]	Yield $(\%)^b$
1	$Pd(OAc)_2$	66
2	PdCl ₂	15
3	$Pd(MeCN)_2Cl_2$	57
4	Pd(PhCN) ₂ Cl ₂	73
5	Pd(PPh ₃) ₂ Cl ₂	35
6	Pd(TFA) ₂	80

This journal is © The Royal Society of Chemistry [year]

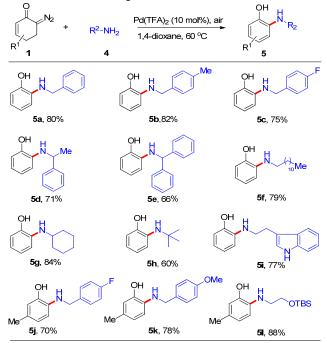
02

^{*a*} All reactions were carried out with **1a** (0.75 mmol), **4a** (0.5 mmol), Pdcatalyst (0.05 mmol), 1,4-dioxane (3mL) at 60 °C under air for 3 h unless otherwise noted. ^{*b*} Isolated yields of **5a**.

Under the optimized condition for benzylamine, various aliphatic amines were subjected to the cascade procedure (Table 4). For the amines investigated, (*tert*-butyldimethylsilyl)oxy-ethanamine delivered the corresponding products in highest yield s (**51**, 88%). The more hindered *tert*-butylamine was also tolerated and gave **5h** in 60% yield. Clearly, this approach afforded a

straightforward pathway to prepare 2-*N*-substituted-aminophenols from the non-aromatic substrates. Unfortunately, further investigation in the use of piperidine and pyrrolidine as amine 10 substrates failed to afford the desired product.





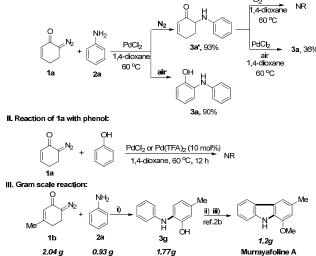
^a All reactions were carried out with 1 (0.75 mmol), 4 (0.5 mmol),
 15 Pd(TFA)₂ (0.05 mmol), in 1,4-dioxane (3mL) at 60 °C under air for 3 h.
 ^b Isolated yields.

To better understand the reaction process, further explorations have been conducted (Scheme 3). Firstly, under a nitrogen ²⁰ atmosphere, the reaction of **1a** and **2a** afforded **3a'** as the major product (93%) (Scheme 3, **I**). Additionally, no reaction occurred when **3a'** was subjected to an oxygen atmosphere and further oxidation of **3a'** in the presence of PdCl₂ in air gave **3a** in 36% yield. These phenomenon indicated that the whole transformation ²⁵ would cease to the NHI stage in the absence of O₂ and the oxidation dehydrogenation is a complicate process. Furthermore, the reaction of **1a** and phenol did not give any product which confirmed that the Pd-catalyzed cascade process would not allow extra side reaction, namely the O-H insertion. Next, to test the

- ³⁰ practical utility of this methodology, a gram-scale reaction was carried out. The reaction of **1b** and **2a** afforded 1.77g of **3g** in 89% yield (Scheme 3, **III**). Then following the literature method,^{2b} we obtained 1.2 g of murrayafoline A within three steps from the diazo substrate (total 57% yield). Notably, this ³⁵ synthetic route could be completed only in the presence of the
- palladium complexes; no other metals were needed.



I. Controlled experiments:



40 Scheme 3 Further explorations.

A plausible Pd(II)-mediated reaction mechanism is proposed (Fig. 2, Path a). The first catalytic cycle is the Pd-catalyzed NHI to give the NHI intermediate C, which has been confirmed by the 45 isolation of insertion intermediate in the absence of oxygen. Although the exact mechanism of ODA step is unclear at this moment, as identified by Stahl's and co-workers on the Pd(II)catalyzed oxidative dehydrogenation of cyclohexanone and cyclohexenone,⁹ we thought the Pd(II) species still served as 50 active catalyst for the whole transformation in our approach. Firstly, reaction of **1a** with PdL_2 (L = Cl or TFA) generates intermediate A and loss of N2 to deliver Pd-carbene B. Then nucleophilic addition of amine affords C and regenerates PdL₂ to the next catalytic cycle. Secondly, C is activated by PdL₂ and 55 releasing of HL to generate intermediate **E**, which undergoes β -H elimination to afford dienone \mathbf{F} as well as another HL and Pd(0) species. Finally, F would quickly tautomerize to its more stable isomer G and the Pd(0) species could be reoxidized to Pd(II) by O_2 and HL to complete the second catalytic cycle.

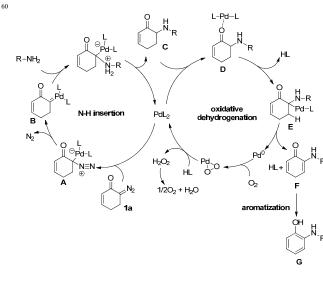


Fig. 2 Plausible catalytic cycle

In summary, we have developed a new strategy for accessing 2-amino-phenols. This approach includes Pd-catalyzed NHI and a s tandem oxidative dehydrogenation/aromatization under an air atmosphere. In addition, this method allows a straightforward access to the key precursors for synthesizing 1-oxygenated carbazoles, as well as an efficient way to prepare 2-alkylaminophenols from nonaromatic substrates. Furthermore, this newly to established methodology was expanded to the synthesis of murrayafoline A on a gram scale.

We gratefully acknowledge the National Natural Science Foundation of China (21172023), A Project Funded by the ¹⁵ Priority Academic Program Development of Jiangsu Higher Education Institutions (PAPD) and Science & Technology Agency of Jiangsu Province (BY2012096) for their financial supports.

Notes and references

 ^a School of Pharmaceutical Engineering & Life Science, Changzhou University, Changzhou 213164, P. R. China. E-mail: jtsun08@gmail.com; Fax: +86 519 86334598; Tel: +86 519 86334597
 † Electronic Supplementary Information (ESI) available: [details of

experiment procedures, NMR and HRMS data for new compounds. See 25 DOI: 10.1039/b000000x/

- For reviews, see: (a) H.-J. Knölker and K. R. Reddy, *Chem. Rev.*, 2002, **102**, 4303; (b) A. W. Schmidt, K. R. Reddy and H.-J. Knölker, *Chem. Rev.*, 2012, **112**, 3193 and reference cited therein.
- ³⁰ 2 For selected examples, see: (a) A. Kuwahara, K. Nakano and K. Nozaki, *J. Org. Chem.*, 2005, **70**, 413; (b) B. Liégault, D. Lee, M. P. Huestis, D. R. Stuart and K. Fagnou, *J. Org. Chem.*, 2008, **73**, 5022; (c) R. Bautista, P. Bernal, L. E. Montiel, F. Delgado and J. Tamariz, *Synthesis*, 2011, 929; (d) J. A. Jordan-Hore, C. C. C. Johansson, M.
- ³⁵ Gulias, E. M. Bech and M. J. Gaunt, J. Am. Chem. Soc., 2008, **130**, 16184; (e) T. Noji, H. Fujiwara, K. Okano and H. Tokuyama, Org. Lett., 2013, **15**, 1946; (f) A. C. Hernandez-Perez and S. K. Collins, Angew. Chem., Int. Ed., 2013, **52**, 12696.
- For reviews, see: (a) J. P. Wolfe, S. Wagaw, J.-F. Marcoux and S. L.
 Buchwald, Acc. Chem. Res., 1998, 31, 805; (b) J. F. Hartwig, Acc. Chem. Res., 1998, 31, 852; (c) J. F. Hartwig, Nature, 2008, 455, 314; (d) D. S. Surry and S. L. Buchwald, Angew. Chem., Int. Ed., 2008, 47, 6338; (e) J. F. Hartwig, Acc. Chem. Res., 2008, 41, 1534.
- 4 (a) F. Ullmann and J. Bielecki, *Chem. Ber.*, 1901, 34, 2174; (b) F.
 ⁴⁵ Ullmann, *Ber. Dtsch. Chem. Ges.*, 1903, 36, 2382; (c) L. Xu, Y.
 ⁴⁵ Jiang and D. Ma, *Org. Lett.*, 2012, 14, 1150; For reviews, see: (d) J.
 ⁴⁶ Hassan, M. Sévignon, C. Gozzi, E. Schulz and M. Lemaire, *Chem. Rev.*, 2002, 102, 1359; (e) S. V. Ley and A. W. Thomas, *Angew. Chem., Int. Ed.*, 2004, 43, 1043; (f) G. Evano, N. Blanchard and M.
 ⁵⁰ Toumi, *Chem. Rev.*, 2008, 108, 3054.
- 5 (a) Z. Liu and R. C. Larock, Org. Lett., 2004, 5, 4673; (b) Z. Liu and R. C. Larock, J. Org. Chem., 2006, 71, 3198; (c) T. Hatakeyama, R. Imayoshi, Y. Yoshimoto, S. K. Ghorai, M. Jin, H. Takaya, K. Norisuye, Y. Sohrin and M. Nakamura, J. Am. Chem. Soc. 2012.
- Norisuye, Y. Sohrin and M. Nakamura, J. Am. Chem. Soc., 2012,
 134, 20262; (d) L. Zhang, W. Wang and R. Fan, Org. Lett., 2013, 15,
 2018; (e) Y. Xie, S. Liu, Y. Liu, Y. Wen and G.-J. Deng, Org. Lett.,
 2012, 14, 1692.
- ⁶⁰ 3400; (c) A. N. Campbell and S. S. Stahl, *Acc. Chem. Res.*, 2012, 45, 851; For selected examples, see: (d) M.-O. Simon, S. A. Girard and C.-J. Li, *Angew. Chem., Int. Ed.*, 2012, 51, 7537; (e) S. R. Kandukuri and M. Oestreich, *J. Org. Chem.* 2012, 77, 8750.
 - 7 A. Hajra, Y. Wei and N. Yoshikai, Org. Lett., 2012, 14, 5488.

4 | *Journal Name*, [year], **[vol]**, 00–00

- 65 8 S. A. Simon, X. Hu, T. Knauber, F. Zhou, M.-O. Simon, G.-J. Deng and C.-J. Li, Org. Lett., 2012, 14, 5606.
- (a) Y. Izawa, D. Pun and S. S. Stahl, *Science*, 2011, 333, 209; (b) T. Diao and S. S. Stahl, *J. Am. Chem. Soc.*, 2011, 133, 14566; (c) T. Diao, D. Pun and S. S. Stahl, *J. Am. Chem. Soc.*, 2013, 135, 8205; (d) D. Pun, T. Diao and S. S. Stahl, *J. Am. Chem. Soc.*, 2013, 135, 8213.
- 10 K. Yang, J. Zhang, Y. Li, B. Cheng, L. Zhao and H. Zhai, Org. Lett., 2013, 15, 808.
- (a) G. Liu, J. Li, L. Qiu, L. Liu, G. Xu, B. Ma and J. Sun, Org. Biomol. Chem., 2013, 11, 5998; (b) D. Ding, G. Liu, G. Xu, J. Li, J.
 ⁷⁵ Wang and J. Sun, Org. Biomol. Chem., 2014, 12, 2533.
- For Pd-catalyzed enantioselective N-H insertion, see: (a) Y. Zhu, X. Liu, S. Dong, Y. Zhou, W. Li, L. Lin and X. Feng, *Angew. Chem., Int. Ed.*, 2014, **53**, 1636; For Pd-catalyzed enantioselective O-H insertion, see: (b) X.-L. Xie, S.-F. Zhu, J.-X. Guo, Y. Cai and Q.-L. Zhou, *Angew. Chem., Int. Ed.*, 2014, doi: 10.1002/anie.201309820; For Pd(0)-mediated C-C bond formations, see: (c) Z. Liu and J. Wang, *J. Org. Chem.*, 2013, **78**, 10024; (d) Y. Xia, Y. Zhang and J. Wang, *ACS Catal.*, 2013, **3**, 2586; (e) Q. Xiao, Y. Zhang and J. Wang, *Acc. Chem. Res.*, 2013, **46**, 236.
- ⁸⁵ 13 For earlier examples on the aromatization of diazo compounds, see:
 (a) P. Livant, Y. Jie and X. Wang, *Tetrahedron Lett.*, 2005, 46, 2113;
 (b) Y. Liu and M. P. Doyle, *Org. Biomol. Chem.*, 2012, 10, 6388;
 (c) N. S. Y. Loy, A. Singh, X. Xu and C.-M. Park, *Angew. Chem.*, *Int. Ed.*, 2013, 52, 2212.
- 90 14 For our previous Cu-catalyzed N-H insertion and ODA to prepare 2arylamino-phenols, see: D. Ding, X. Lv, J. Li, G. Xu, B. Ma and J. Sun, Chem. –Asian. J. 2014, doi: 10.1002/asia.201402080R1.

This journal is © The Royal Society of Chemistry [year]