
Dalton Transactions

Accepted Manuscript



This is an *Accepted Manuscript*, which has been through the Royal Society of Chemistry peer review process and has been accepted for publication.

Accepted Manuscripts are published online shortly after acceptance, before technical editing, formatting and proof reading. Using this free service, authors can make their results available to the community, in citable form, before we publish the edited article. We will replace this Accepted Manuscript with the edited and formatted Advance Article as soon as it is available.

You can find more information about *Accepted Manuscripts* in the **Information for Authors**.

Please note that technical editing may introduce minor changes to the text and/or graphics, which may alter content. The journal's standard <u>Terms & Conditions</u> and the <u>Ethical guidelines</u> still apply. In no event shall the Royal Society of Chemistry be held responsible for any errors or omissions in this *Accepted Manuscript* or any consequences arising from the use of any information it contains.



Cite this: DOI: 10.1039/c0xx00000x

www.rsc.org/xxxxxx

ARTICLE TYPE

Synthesis, characterization and ethylene polymerization behaviour of binuclear nickel halides bearing 4,5,9,10-tetra(arylimino)pyrenylidenes

Qifeng Xing, Kuifeng Song, Tongling Liang, Qingbin Liu, Wen-Hua Sun, and Carl Redshaw, and Carl Redshaw

Received (in XXX, XXX) Xth XXXXXXXXX 20XX, Accepted Xth XXXXXXXX 20XX 5 DOI: 10.1039/b000000x

Abstract: Pyrene-4,5,9,10-tetraone was prepared via the oxidation of pyrene, and reacted with various anilines to afford a series of 4,5,9,10-tetra(arylimino)pyrenylidene derivatives (L1–L4). The tetraimino-pyrene compounds L1 and L2 were reacted with two equivalents of (DME)NiBr₂ in CH₂Cl₂ to afford the corresponding dinickel bromide complexes (Ni1 and Ni2). The organic compounds were fully characterized, whilst the bi-metallic complexes were characterized by FT-IR spectra and elemental analysis. The molecular structures of representative organic and nickel compounds were confirmed by single-crystal X-ray diffraction studies. These nickel complexes exhibited high activities towards ethylene polymerization in the presence of either MAO or Me₂AlCl, maintaining a high activity over a prolonged period (longer than previously reported dinickel complex pre-catalysts). The polyethylene obtained was characterized by GPC, DSC and FT-IR spectroscopy and was found to possess branched features.

Introduction

Inspired by the bulky α-diimino nickel/palladium complex precatalysts reported by the Brookhart group, the use of nickel complex pre-catalysts in ethylene poly-/oligo-merization has been 20 extensively investigated through the modification of the ligands used and alternative models of the nickel complexes have been reported. High activity and enhanced thermo-stability for nickel pre-catalysts has been pursued and a number of successful examples such as the *ortho*-difurylaryl and bulky unsymmetrical 25 α-diiminonickel complexes have been isolated.

25 α-diiminonickel complexes have been isolated.⁵ Binuclear metal complexes have been explored in catalysis with the potential of synergistic effects,6 and have also been considered in ethylene poly-/oligo-merization. A number of dinickel complex pre-catalysts have been employed in olefin 30 polymerization, 8,9 for example, the bridged dinickel complexes A_{a}^{8a} B^{8b} and C^{8c} (Scheme 1) provided two active sites and performed with different catalytic behaviour to their monoanalogs. ^{1a,8d} In comparison to the good ethylene polymerization achieved by mono-nickel pre-catalysts, 8d the methyl-bridged 35 dinickel complexes A appeared to act with two active sites producing both polyethylenes and oligomers, 8a meanwhile phenyl-bridged B polymerized ethylene with relative lower activities. 8b The dinickel complexes C8c exhibited higher activities than their 'mono' analogs, 1a whilst D, containing a rigid 40 backbone, 9 revealed twice the activities of their 'mono' analogs. 1a On the basis of the oxidation of pyrene, we achieve the preparation of pyrene-4,5-dione¹⁰ and pyrene-4,5,9,10-tetraone. The mono-nickel complexes ligated by 4,5-diiminopyrenylidenes were found to be highly active pre-catalysts in ethylene 45 polymerization and produced highly branched polyethyelenes. 10 Subsequently, herein the 4,5,9,10-tetra(arylimino)pyrenylidene

(DME)NiBr₂ in CH₂Cl₂. In two cases, dinickel complexes (**Ni1** and **Ni2**) were successfully isolated. The obtained nickel complexes exhibited high activity for ethylene polymerization, and more importantly were capable of maintaining the activities over a prolonged reaction period. The synthesis and characterization of the tetraiminopyrenylidenes and their nickel complexes are reported in detail, as well as the ethylene polymerization behaviour of these nickel complex pre-catalysts.

Scheme 1 Representative nickel complex pre-catalysts

derivatives (L1-L4) are prepared and were reacted with

Results and discussions

Synthesis and characterization of 4,5,9,10-tetra(arylimino) pyrenylidenes and their nickel complexes

The precursor pyrene was oxidized to pyrene-4,5,9,10-tetraone 5 using a mixture of ruthenium(III) chloride, sodium periodate, dichloromethane, acetonitrile and water using a modification of the literature procedure. 11 It was found that subsequent condensation of pyrene-4,5,9,10-tetraone with anilines had limited synthetic use, and only the four 4,5,9,10-10 tetra(arylimino)pyrenylidene derivatives (L1-L4)¹⁰ were successfully isolated, ie less bulky substituents were necessary. For example, prolonged reaction with excessive molar ratios of 2,6-diisopropylaniline was unsuccessful. The reaction of all compounds L1-L4 using (DME)NiBr2 was, in our hands, limited 15 to the compounds L1 and L2, which afforded the nickel complexes Ni1 and Ni2. All of the organic compounds and the complexes were fully characterized by elemental analysis and FT-IR spectroscopy as well as by ¹H and ¹³C NMR measurements for the organic compounds. Moreover, the structures of the 20 representative compounds L1 and Ni2 were confirmed by singlecrystal X-ray diffraction.

Scheme 2 Synthesis procedures

X-Ray crystallography

Single crystals of L1 and Ni2 suitable for single-crystal X-ray crystallographic analysis were individually obtained by layering diethyl ether onto their dichloromethane solutions at room temperature. The molecular structures of L1 and Ni2 are shown in Figs. 1–2 and selected bond lengths and bond angles are tabulated in Table 1. There is free dichloromethane molecule in the single crystal of Ni2, when drawing in ORTEP, it is neglected. Considering the double bonds within the 4,5,9,10-tetra(arylimino)pyrenylidene derivatives, though the conjugated phenyl rings have been linked through imino-double bonds, the total 2n double-bonds result in non-conjugation and non-planarity of the 4,5,9,10-tetraylidenylpyrenes. Such a feature is consistent to the observed both classical single and double C–N bonds to every nitrogen atoms in Table 1. In addition, both molecular

structures (L1 and Ni2) do not show any symmetry, and their of corresponding bond lengths and angles are compariably

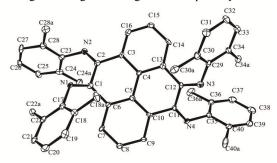
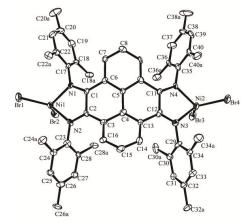


Fig. 1 ORTEP drawing of L1. Thermal ellipsoids are shown at the 30 % probability level. Hydrogen atoms have been omitted for clarity.



45 Fig. 2 ORTEP drawing of Ni2. Thermal ellipsoids are shown at the 30 % probability level. Hydrogen atoms have been omitted for clarity.

Table 1. The Selected bond lengths (Å) and angles (°) for L1 and Ni2

Table 1. The Beleeted both	a rengtilis (21) una ungres	() 101 E1 and 1112
	Li	Ni2
	Bond lengths (Å)	
N(1)-C(1)	1.300(5)	1.312(15)
N(2)-C(2)	1.269(5)	1.300(14)
N(3)-C(12)	1.244(5)	1.284(16)
N(4)-C(11)	1.283(5)	1.257(15)
N(1)-C(17)	1.435(5)	1.433(14)
N(2)-C(23)	1.429(5)	1.451(17)
N(3)-C(29)	1.418(5)	1.472(16)
N(4)-C(35)	1.412(5)	1.449(16)
Ni(1)-N(1)		1.970(9)
Ni(1)-N(2)		2.003(11)
Ni(1)-Br(1)		2.323(2)
Ni(1)-Br(2)		2.355(2)
Ni(2)-N(3)		1.999(11)
Ni(2)-N(4)		1.981(10)
Ni(2)-Br(4)		2.342(2)
Ni(2)-Br(3)		2.355(3)
	Bond angles (°)	
C(1)-N(1)-C(17)	120.3(3)	122.9(9)
C(2)-N(2)-C(23)	126.3(3)	124.4(11)
C(12)-N(3)-C(29)	123.0(3)	125.5(11)
C(11)-N(4)-C(35)	122.9(3)	123.6(10)
Br(1)-Ni(1)-Br(2)		118.64(9)
Br(4)-Ni(2)-Br(3)		122.52(9)
N(4)-Ni(2)-Br(4)		114.9(3)
C(29)-N(3)-Ni(2)		119.9(9)
C(11)-N(4)-Ni(2)		116.2(8)

similar. The C=N bond lengths of organic compound L1 are slightly shorter than those within the nickel complex Ni2, indicating the effective coordination of the nickel ions with all

nitrogen atoms; the electronic donation from nitrogen to nickel ions causes weaker C=N bonds as well as corresponding C-N bonds

The 4,5,9,10-tetra(arylimino) pyrenylidene derivatives provide s tetradentate ligands to coordinate with two nickel ions, resembling two classical α-diiminonickel species. In comparison to its mono-analogs¹⁰ and also rigid backbone dinickel complexes **D**, 9 the current organic compound **L1** and nickel complex **Ni2** exhibit similar geometrical data at the nitrogen and nickel atoms.

10 Ethylene polymerization

According to our previous work, ¹⁰ co-catalysts such as methylaluminoxane (MAO) or dimethylaluminium chloride (Me₂AlCl) are commonly employed with nickel complex precatalysts; therefore, **Ni1** was used to optimize the catalytic parameters with methylaluminoxane (MAO) or dimethyl(or diethyl)aluminium chloride (Me₂AlCl/Et₂AlCl) as co-catalyst.

Table 2 Ethylene polymerization with MAO ^a

Entry	Al/ Ni	Temp (°C)	Act.b	$M_{ m w}^{\ \ c}$	$M_{\rm w}^{\ \ c}$ / $M_{\rm n}$	Tm ^d /°C	Brs. ^e /1000C
1	200	30	0.55	2.6	3.8	131.6	11
2	300	30	0.85	2.4	3.7	131.9	8
3	400	30	1.16	2.3	2.9	132.4	8
4	500	30	1.50	2.3	2.2	131.4	9
5	600	30	0.42	4.4	2.9	130.3	10
6	500	20	0.62	2.3	4.0	133.9	8
7	500	40	1.01	2.2	3.2	125.0	11
8	500	50	0.07	1.5	3.1	126.5	12
9 ^f	500	30	1.20	2.1	2.0	134.5	7
10^{g}	500	30	1.30	2.3	2.4	129.7	8
11^{h}	500	30	1.30	2.4	4.2	129.4	10
12	500	30	0.65	2.2	4.7	130.2	9
13^i	500	30	1.26	4.9	3.0	129.4	14

^a General conditions: 2 μmol Ni1; 100 mL toluene with 10 atm ethylene for entries 1–11 and 13 and 5 atm for entry 12; 30min; ^b 10⁶ g(PE)·mol ¹⁰ (Ni)·h⁻¹; ^c Determined by GPC, 10⁵g·mol ⁻¹; ^d Determined by DSC; ^e Determined by FT-IR; ^f 15 min; ^g 45 min; ^h 60 min; ^f Ni2.

When the nickel pre-catalysts were activated with MAO, the activity reached a maximum at 30 °C, and then fell as the temperature increased to 40 and 50 °C. Comparison with the 25 analogous mono-nuclear complex, 10 reveals that the temperature barely has any effect on the activity, presumably because the 'steric clash' is the same regardless of the addition of the other metal center. On changing the Al/Ni molar ratio, the best activity, namely 1.5×10⁶ g (PE)·mol⁻¹(Ni)·h⁻¹ was observed for Al/Ni at 30 500, ie less co-catalyst was required than for the mono-nuclear catalysts. 10 Regarding the stability of the complex pre-catalysts. the lifetime studies indicated that the activity increased slightly on prolonging the time from 15 to 30 min (entry 4, 9, Table 2), which indicated a period of induction. After this time, the activity 35 does not decrease, but was maintained for over 60 min (entries 10-11, Table 2). The long lifetime of the pre-catalyst may be attributed to the presence of two metal centers in the complex, indicating that at least one of them is active in the catalytic system. The molecular weight and the polydispersity of the 40 polymers decreased slightly as the temperature increased, and similarly as the Al/Ni ratio increased (shown in Figure 3 and 4),

which are consistent with the previous conclusion¹² that high temperature and high molar ratios of Al/Ni enhance chain transfer from the nickel species to aluminium, thereby resulting in lower molecular weight polymers.

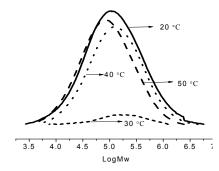


Fig. 3 The GPC curves of polyethylenes obtained by Ni1 with MAO at different temperatures (entries 4, 6-8, Table 2).

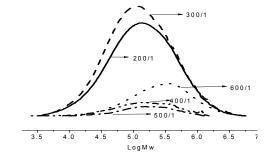


Fig. 4 The GPC curves of polyethylenes obtained by Ni1with MAO at different Al/Ni ratio (entries 1-5, Table 2).

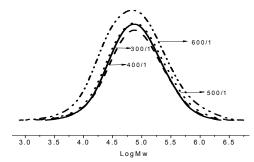


Fig. 5 The GPC curves of polyethylenes obtained at different Al/Ni ratio (entries 1-4, Table 3).

55 Using Me₂AlCl as co-catalyst, the polymerization reaction parameters, including Al/Ni molar ratio, reaction time and temperature, were varied, and the results are collected in Table 3. In the case of the Al/Ni molar ratio (entries 1- 4 in Table 3), on increasing the ratio from 200 to 600, the catalytic activity first of increased and then decreased; the best activity was observed with the Al/Ni molar ratio at 400/1. The increase of the Al/Ni molar ratio led to polyethylene of higher molecular weight (Fig.5), which was not consistent of polyethylenes obtained with lower molecular weights at higher molar ratio of Al/Ni caused by the chain transfer from nickel species to aluminium. This may be due to the large steric clash, the active nickel species were probably stabilized with more co-catalysts. So chain propagations generally surpassed both chain migrations and hydrogenelimination, therefore, the obtained polyethylenes showed higher

molecular weights as well as low branches. According to the entries 3 and 5–7 in Table 3, the optimum reaction temperature in the present study was found to be 30 °C; higher or lower temperatures led to a slight decrease of the catalytic activity, similar to the previously observed situation for reported α-diimine catalyst systems. ¹³ The temperature effect on the activity is more sensitive here than for the mono-nuclear catalyst, ¹⁰ which may relate to the quick responses of the two metal centers. In addition, when elevating the temperature from 20 to 50 °C, a remarkable decrease in the polymer molecular weight was observed (Fig. 6).

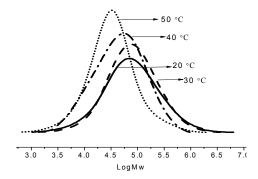


Fig. 6 The GPC curves of polyethylenes obtained at different temperatures (entries 2, 5-7, Table 3).

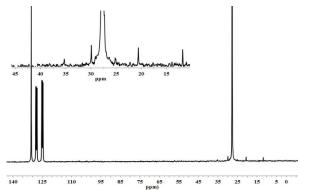


Fig. 7 The ¹³C NMR spectra of the polyethylene (entry 1 in Table 3).

From the high temperature ¹³C NMR spectrum of the polyethylene (entry 1 in Table 3) in Fig.7, there are some branches of polyethylenes, also indicated by the results of the 20 FT-IR spectra. In general, these obtained polyethylenes revealed less branches than those by the mono-analogs¹⁰ and other dinickel pre-catalysts;8,9 it is thought that the current ligands possibly protect the active sites thereby reducing hydrogen elimination. Lifetime studies indicated that higher activities were observed 25 over shorter reaction time, the activities decreased on prolonging the period of polymerization (entries 8-10 in Table 3). This suggested that there was a rather short induction period, and that the active species did not live as long as that formed on activation with MAO. Moreover, both the $M_{\rm w}$ and $M_{\rm w}/M_{\rm n}$ values of the 30 obtained PEs increased slightly on extending the reaction time; the $M_{\rm w}$ changes are shown by GPC (Fig. 8). Given that the optimum conditions for the Ni1/Me2AlCl system were found to be an Al/Ni ratio of 400 at 30 °C over 30 min (entry 2, Table 3), further investigations using the other pre-catalyst Ni2 was 35 conducted under such conditions (entry 12, Table 3). As shown in entries 2 and 12 of Table 3, results reveal the activity order Ni1 > Ni2, which may result from electron donation or increased solubility. As illustrated by the above structural features for Ni1, efficient coordination to the nickel center in Ni1 can stabilize the active species and thereby result in better activity, which is consistent with previous observations.¹⁴

Table 3. Ethylene polymerization with Me₂AlCl ^a

Entry	Al/Ni	Temp (°C)	Act.b	$M_{ m w}^{\ \ c}$	$M_{ m w}^{\ \ c}$ $/M_{ m n}$	Tm ^d /°C	Brs. ^e /1000C
1	300	30	2.00	1.32	2.84	123.9	13
2	400	30	2.25	1.41	3.24	122.3	12
3	500	30	1.45	1.47	3.53	124.5	10
4	600	30	0.65	1.59	4.58	126.7	11
5	400	20	1.65	1.55	4.30	122.3	8
6	400	40	1.35	0.79	3.10	121.1	12
7	400	50	0.25	0.60	3.00	108.6	13
8^f	400	30	4.20	1.21	2.91	119.7	7
$9^{\rm g}$	400	30	1.60	1.44	3.70	121.2	8
10^h	400	30	1.25	1.75	4.47	123.3	10
11	400	30	2.05	1.62	3.00	122.2	12
12^i	400	30	0.50	1.17	3.46	120.6	10

^a General conditions: 2 μmol Ni1; 100 mL toluene with 10 atm ethylene for entries 1–10 and 12 and 5 atm for entry 11; ^b10⁶ g (PE)·mol-1(Ni)·h-45 1; ^c Determined by GPC, 10⁵ g·mol-1; ^d Determined by DSC; ^e Determined by FT-IR; ^f15 min; ^g45 min; ^h60 min; ⁱNi2.

Ni1 was also screened for ethylene polymerization under 1 atm pressure. The co-catalysts MAO and Et₂AlCl were chosen, and it was found that Et₂AlCl performed better than MAO (entries 1 and 2, Table 4). Parameters such as temperature and the Al/Ni ratio were varied. The activity decreased as the molar ratio of Al/Ni increased, and as the temperature increased, the activity decreased dramatically indicating here that the activity is much more sensitive to the temperature. The molecular weight of the polymers obtained at 1 atm also decreased as the temperature increased, as observed for the polymers at 10 atm. The degree of branching was greater at 1 atm, suggesting that this is beneficial to the chain transfer *cf* 10 atm; contrastingly, the use of 10 atm is beneficial to chain growth.

60 **Table 4** Ethylene polymerization by **Ni1**under 1 atm ^a

Entr	Al/Ni	Temp (°C)	Acti vity ^b	${M_{ m w}}^c$	$M_{ m w}^{\ \ c}/M$	Tm^d / $^{\circ}\mathrm{C}$	Brs./ 1000C ^e
y 1	1000	20	2.5	10.7	3.6	121.5	22
2	200	20	15	7.7	4.9	117.7	27
3	400	20	12	3.0	2.8	114.3	24
4	600	20	9.0	3.3	2.9	113.9	41
5	800	20	7.5	5.2	3.5	113.4	52
6	200	30	12.5	5.9	4.4	79.5	30
7	200	40	4.0	2.1	2.5	55.1	45
8	200	50	1.0	1.7	2.3	54.9	53

^a General conditions: 2 µmol **Ni1**; Et₂AlCl as co-catalyst for entries 2–8, MAO as co-catalyst for entry 1; 30 mL toluene; 30 min; ^b 10⁴ g(PE)·mol⁻¹(Ni)·h⁻¹; ^c Determined by GPC, 10⁴ g·mol⁻¹; ^d Determined by DSC; ^e Determined by FT-IR.

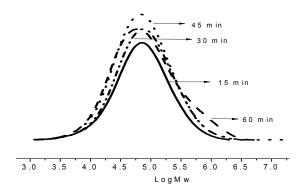


Fig. 8 The GPC curves of polyethylenes obtained at different time (entry 2, entries 8-10, Table 3).

Conclusion

5 The newly synthesized 4,5,9,10-tetra (arylimino)pyrenylidenes were successfully complexed with nickel halide. The resulting nickel complex pre-catalysts showed high activities for ethylene polymerization with various co-catalysts, such as Me₂AlCl and MAO. Reaction parameters such as the Al/Ni molar ratio, the reaction temperature and time have a significant influence on the catalytic activity and properties of the obtained polyethylene. Comparison with the analogous mono-nuclear complexes revealed that although there was no significant improvement in activity for the binuclear nickel complexes, there was a significant increase in the lifetime when activated with MAO. The polyethylene products were found to be moderately branched when the activators MAO, Me₂AlCl or Et₂AlCl were employed herein.

Experimental

20 General considerations. All manipulations of air and/or moisture sensitive compounds were carried out under a nitrogen atmosphere using standard Schlenk techniques. Toluene was refluxed over sodium-benzophenone and distilled under nitrogen prior to use. Methylaluminoxane (MAO, 1.46 M solution in 25 toluene), dimethylaluminium chloride (Me₂AlCl, 1.0 M solution in toluene) and diethylaluminium chloride (Et₂AlCl, 1.0 M in heptane) were purchased from Akzo Nobel Corp. High-purity ethylene was purchased from Beijing Yansan Petrochemical Co. and used as received. Other reagents were purchased from 30 Aldrich, Acros, or local suppliers. NMR spectra were recorded on Bruker DMX 400 MHz instrument at ambient temperature using TMS as an internal standard. FT-IR spectra were recorded on a Perkin-Elmer System 2000 FT-IR spectrometer. Elemental analysis was carried out using an HPMOD 1106 microanalyzer. 35 MALDI-TOF spectra were detected on autoflex III Bruker, using CCA as the substrate. Molecular weights $(M_{\rm w})$ and molecular weight distribution (M_w/M_n) of polyethylenes were determined by a PL-GPC220 at 150 °C with three PLgel 10µm MIXED-B columns, with 1, 2, 4-trichlorobenzene as the solvent. Melting 40 points of polyethylenes were obtained from the second scanning run on Q2000 DSC-7 at a heating rate of 10 °C per minute to 150 °C; branches of the polymers were tested and calculated by FT-IR spectra

Pyrene-4,5,9,10-tetraone

45 Pyrene was used as the starting material for synthesizing the

pyrene-4,5,9,10-tetraone. To a solution of 20.2 g pyrene (0.1 mol) in CH₂Cl₂ (400 mL) and CH₃CN (400 mL) were added water (1000 mL), 175 g (0.8 mol) sodium periodate and 2.5 g (12 mmol) RuCl₃. The dark brown suspension was heated at 30 - 40 50 °C overnight. The next day, 3.5 L water was added to the mixture with intensive mixing and the aqueous phase was extracted by 2 L CH₂Cl₂ for 5 times, then the organic phase was combined together and washed by saturated NaCl solution, the CH₂Cl₂ solution was condensed, which resulted in 4.45 g of a dark yellow solid, yield 17.0 %. 1 H NMR (400 MHz, CDCl₃, ppm): 8.52 (d, J = 7.6 Hz, 2H, Ph-H), 7.72 (t, J = 7.6, 1H, Ph-H). 13 C NMR (100 MHz, CDCl₃, ppm): 180.5, 138.9, 136.5, 131.2, 128.3. FT-IR (KBr, cm⁻¹): 3066 (m), 2164 (m), 1668 (v_{C=0}, s), 1553 (m), 1416 (m), 1332 (w), 1271 (m), 1168 (m), 1050 (m), 903 (s), 803 (m), 60 706 (s).

4,5,9,10-Tetra(2,6-dimethylphenylimino)pyrenylidene (L1) 3.60 g (30 mmol) 2,6-dimethylaniline and 9.08 g (90 mmol) Et₃N was dissolved in 100 ml toluene and heated to 90 °C, then 3.2 ml TiCl₄ was added into the solution, some white fog appeared and 65 then 1.33 g (5 mmol) pyrene-4,5,9,10-tetraone was added to the mixture, and the solution darkened. The reaction was stirred for 30 min, then the mixture was separated by column chromatography and 1.94 g red solid was collected, yield 57 %. ¹H NMR (400 MHz, CDCl₃, ppm): 8.37 (d, J = 8.0 Hz, 2H, Ph- $_{70}$ H), 7.13 (t, J = 7.6, 2H, Ph-H), 7.02 (d, J = 7.6 Hz, 4H, Ph-H), 6.92 (t, J = 7.6, 2H, Ph-H), 6.82-6.86 (m, 8H, Ph-H), 2.09 (s, 12H,4×CH₃), 1.44 (s, 12H, 4×CH₃). ¹³C NMR (100 MHz, CDCl₃, ppm): 130.4, 129.1, 128.5, 128.0, 127.7, 123.6, 122.9, 18.5, 17.1. FT-IR (cm⁻¹): 2938 (w), 1645 ($v_{C=N}$, m), 1619 (s), 1589 (m), 1464 75 (s), 1373 (w), 1320 (w), 1261 (m), 1199 (s), 1090 (m), 935.5 (m), 765 (s), 722 (s). Anal. Calcd for C₄₈H₄₂N₄ (673): C, 85.43; H, 6.27; N, 8.30. Found: C, 85.35; H, 6.50; N, 8.11. Ms (MALDI-TOF, m/z): 674.34. Found: 674.4.

4,5,9,10-Tetra(mesitylimino)pyrenylidene (L2)

80 4.00 g (30 mmol) mesitylamine and 9.08 g (90 mmol) Et₃N was dissolved in 100 ml toluene and heated to 90 °C, then 3.2 ml TiCl₄ was added into the solution, and some white fog appeared and then 1.33 g (5 mmol) pyrene-4,5,9,10-tetraone was added into the mixture, and the solution darkened. The reaction was 85 stirred for 30 min, then the mixture was separated by column chromatography and 1.69 g red solid was collected, yield 45.6 %. ¹H NMR (400 MHz, CDCl₃, ppm): 8.29 (d, J = 7.6 Hz, 2H, Ph-H), 7.12 (t, J = 7.6 Hz, 2H, Ph-H), 6.88 (t, J = 7.6 Hz, 2H, Ph-H), 6.84 (s, 4H, Ph-H), 6.63 (s, 4H, Ph-H), 2.34 (s, 6H, 2×CH₃), 2.27 90 (s, 6H, 2×CH₃), 2.18 (s, 12H, 4×CH₃), 1.31 (s, 12H, 4×CH₃). ¹³C NMR (100 MHz, CDCl₃, ppm): 158.6, 157.3, 146.2, 144.8, 133.3, 133.0, 132.1, 131.2, 130.4, 129.0, 128.7, 128.8, 128.5, 128.4, 125.1, 124.7, 20.8, 18.5, 17.0. FT-IR (cm⁻¹): 2911 (m), 1738 (w), 1632 ($v_{C=N}$, m), 1606 (s), 1472 (s), 1374 (w), 1319 (m), 95 1265 (m), 1211 (s), 1089 (m), 937 (m), 788 (s), 721 (s). Anal. Calcd for C₅₂H₅₀N₄ (730): C, 85.44; H, 6.89; N, 7.66. Found: C, 85.42; H, 7.26; N, 7.42.

4,5,9,10-Tetra(2,6-diethylphenylimino)pyrenylidene (L3)

4.47 g (30 mmol) 2,6-diethylaniline and 9.08 g (90 mmol) Et₃N was dissolved in 100 ml toluene and heated to 90 °C, then 3.2 ml TiCl₄ was added into the solution, some white fog appeared and then 1.33 g (5 mmol) pyrene-4,5,9,10-tetraone was added to the mixture, and the solution darkened. The reaction was stirred for 30 min, then the mixture was separated by column

chromatography and 1.62 g red solid was collected, yield 41.5 %. 1 H NMR (400 MHz, CDCl₃, ppm): 8.36 (d, J=8.0 Hz, 2H, Ph- H), 7.11-7.04 (m, 10H, Ph- H), 6.96-6.83 (m, 6H, Ph- H), 2.52-2.46 (m, 4H, 2×CH₂), 2.39-2.34 (m, 4H, 2×CH₂), 1.69-1.62 (m, 5 8H, 4×CH₂), 0.87 (t, J=7.6 Hz, 12H, 4×CH₃), 0.73 (t, J=7.6 Hz, 12H, 4×CH₃), 0.73 (t, J=7.6 Hz, 12H, 4×CH₃). 13 C NMR (100 MHz, CDCl₃, ppm): 157.2, 156.6, 147.7, 146.3, 133.2, 131.2, 130.8, 130.7, 130.5, 130.2, 130.1, 129.4, 128.5, 125.9, 125.4, 125.2, 124.0, 123.2, 24.8, 23.5, 13.5, 13.4. FT-IR (cm $^{-1}$): 2908 (m), 1686 (w), 1641 (v_{C=N}, m), 1614 (s), 1440 (s), 1371 (w), 1320 (m), 1288 (m), 1194 (m), 1080 (m), 848 (s), 801 (m), 709 (s). Anal. Calcd for C₅₆H₅₈N₄ (787): C, 85.45; H, 7.43; N, 7.12. Found: C, 85.66; H, 7.21; N, 7.32.

4,5,9,10-Tetra(2,6-diethyl-4-methyl-phenylimino) pyrenylidene (L4)

15 4.89 g (30 mmol) 2,6-diethyl-4-methylaniline and 9.08 g (90 mmol) Et₃N was dissolved in 100 ml toluene and heated to 90 °C, then 3.2 ml TiCl₄ was added into the solution, some white fog appeared and then 1.33 g (5 mmol) pyrene-4,5,9,10-tetraone was added into the mixture, and the solution darkened. The reaction 20 was carried for 30 min, then the mixture was separated by column chromatography and 1.73 g red solid was collected, yield 41.1 %. ¹H NMR (400 MHz, CDCl₃, ppm): 8.33 (d, J = 8.0 Hz, 2H, Ph-H), 7.10 (t, J = 8.0 Hz, 2H, Ph-H), 6.89-6.84 (m, 8H, Ph-H), 6.74(s, 6H, Ph-H), 2.48-2.42 (m, 4H, 2×CH₂), 2.36-2.25 (m, 10H, 25 5×C H_2), 2.34 (s, 6H, 2×C H_3), 2.23 (s, 6H, 2×C H_3), 1.13 (t, J =7.6 Hz, 12H, $4 \times CH_3$), 0.84 (t, J = 7.6 Hz, 12H, $4 \times CH_3$). ¹³C NMR (100 MHz, CDCl₃, ppm): 157.7, 156.7, 145.2, 143.9, 133.2, 132.1, 130.8, 130.5, 130.1, 130.0, 129.8, 129.2, 128.7, 128.4, 126.8, 126.6, 126.2, 126.0, 24.8, 23.5, 23.2, 21.2, 21.1, 30 13.4. FT-IR (cm⁻¹): 2966 (s), 1745 (w), 1615 ($v_{C=N}$, s), 1453 (s), 1373 (w), 1321 (m), 1264 (m), 1207 (m), 1087 (m), 859 (s), 799 (m), 722 (s). Anal. Calcd for $C_{60}H_{66}N_4$ (843): C, 85.47; H, 7.89; N, 6.64. Found: C, 85.57; H, 8.04; N, 6.46.

Synthesis and characterization of binuclear nickel complexes:

35 **Ni1:** A mixture of 0.67 g (1 mmol) 4,5,9,10-tetra(2,6-dimethylphenylimino)pyrenylidene (**L1**) and 0.60 g (2 mmol) (DME)NiBr₂ in CH₂Cl₂ (5 mL) was stirred for 12 h at room temperature. The precipitate was collected by filtration and washed with diethyl ether (3×5 mL), then dried under vacuum to afford Ni1 as a brown solid (1.06 g, yield 96.3 %). FT-IR (cm⁻¹): 3314 (s), 1608 ($v_{C=N}$, m), 1463 (m), 1381 (w), 1338 (s), 1284 (s), 1164 (w), 1091 (w), 1033 (w), 764 (s), 703 (s). Anal. Calcd for C₄₈H₄₂Br₄N₄Ni₂ (1111): C, 51.85; H, 3.81; N, 5.04. Found: C, 51.54; H, 3.67; N, 4.93.

45 **Ni2**: A mixture of 0.73 g (1 mmol) 4,5,9,10-tetra(mesitylimino) pyrenylidene (**L2**) and 0.60 g (2 mmol) (DME)NiBr₂ in CH₂Cl₂ (5 mL) was stirred for 12 h at room temperature. The precipitate was collected by filtration and washed with diethyl ether (3×5 mL), then dried under vacuum to afford **Ni2** as a brown solid 50 (0.98 g, yield 83.9 %). FT-IR (cm⁻¹): 3328 (s), 1608 (ν_{C=N}, m), 1456 (m), 1380 (w), 1337 (s), 1286 (s), 1194 (w), 1111 (w), 1032 (w), 753 (m), 703 (s). Anal. Calcd for C₅₂H₅₀Br₄N₄Ni₂ (1167): C, 53.47; H, 4.31; N, 4.80. Found: C, 53.42; H, 4.26; N, 4.42

X-ray Crystallographic Studies. Single crystals of ligand L1 ss and complex Ni2 suitable for X-ray diffraction analysis were obtained by laying ethyl ether on their respective dichloromethane solutions at room temperature. With graphite-monochromated Mo-K α radiation (k = 0.71073Å), single-crystal

X-ray diffraction for ligand L1 and complex Ni2 was performed on a Rigaku Saturn724+ CCD at 100(2) K. Intensities were corrected for Lorentz and polarization effects and empirical absorption. The structures were solved by direct methods and refined by full-matrix least squares on F^2 . All hydrogen atoms were placed in calculated positions. Structure solution and refinement were performed by using the SHELXTL-97 package. The Crystal data is given in Table 5 and refinement details are given in the supporting information.

Table 5 Crystal data and structure refinement details for L1 and Ni2

	L1	Ni2
Crystal color	red	black
Empirical formula	$C_{48}H_{46}N_4$	$C_{53}H_{52}N_4Br_4Ni_2Cl_2$
$F_{ m W}$	678.89	1252.95
T(K)	100(2)	100(2)
Wavelength (Å)	0.71073	0.71073
Crystal system	Monoclinic	Orthorhombic
space group	Cc	P2(1)2(1)2(1)
a (Å)	28.504(6)	13.286(3)
b (Å)	10.357(2)	14.439(3)
c (Å)	12.460(3)	29.687(6)
$\alpha(\deg)$	90.00	90.00
β (deg)	90.05(3)	90.00
γ (deg)	90.00	90.00
$V(\mathring{A}^{\overline{3}})$	3678.3(13)	5695(2)
Z	4	4
$D_{ m calcd}({ m mgm}^{ ext{-}3})$	1.226	1.461
μ (mm ⁻¹)	0.072	3.597
F(000)	1448	2512
Cryst size (mm)	$0.33 \times 0.16 \times 0.13$	$0.28 \times 0.17 \times 0.05$
θ range (deg)	1.43-27.47	1.37-27.47
	$-36 \le h \le 36$	$-17 \le h \le 17$
Limiting indices	$-13 \le k \le 13$	$-18 \le k \le 18$
	$-16 \le l \le 16$	$-37 \le 1 \le 38$
No. of rflns collected	12077	12792
No. unique rflns $[R(int)]$	7140 (0.0315)	7195
Completeness to θ (%)	99.0 %	99.9%
Goodness of fit on F^2	1.071	1.416
Final R indices $[I > 2\sigma(I)]$	R1 = 0.066	R1 = 0.1172
Final K mulces $[I > 20(I)]$	wR2=0.1802	wR2=0.3006
P induoes (all data)	R1 = 0.0695	R1 = 0.1399
R induces (all data)	wR2=0.1855	wR2=0.3230
Largest diff.peak and hole(Å ⁻³)	0.35 and -0.74	3.96 and -1.17

70 General Procedure for Ethylene Polymerization.

Ethylene Polymerization at Ambient Pressure. The precatalyst was dissolved in toluene using standard Schlenk techniques, and the reaction solution was stirred with a magnetic stir bar under ethylene atmosphere (1 atm) with a steam bath for controlling the desired temperature. Finally, the required amount of co-catalyst (MAO, Me₂AlCl or Et₂AlCl) was added by a syringe. After the reaction was carried out for the required period, a small amount of the reaction solution was collected and terminated by the addition of 10 % aqueous hydrogen chloride immediately. The organic layer was analyzed by gas chromatography (GC) for monitoring the oligomers formed; the precipitated polymer was collected, washed with water and ethanol, and finally dried.

Ethylene Polymerization at Elevated Pressure (10 atm). A 300 mL stainless steel autoclave, equipped with a mechanical stirrer and a temperature controller, was employed for the reaction. Firstly, 50 mL toluene (freshly distilled) was injected to the clave which is full of ethylene. When the temperature required was reached, another 30 mL toluene which dissolved the complex (2.0

mol of metal) before, the required amount of co-catalyst (MAO or Me₂AlCl), the residual toluene were added by syringe successively. The reaction mixture was intensively stirred for the desired time under corresponding pressure of ethylene through the entire experiment. The reaction was terminated and analyzed using the same procedure as above for ethylene polymerization.

Acknowledgements

This work is supported by NSFC Nos. 21374123 and U1362204. The EPSRC is thanked for the awarded of a travel grant (to CR).

10 Notes and references

- ^a Key laboratory of Engineering Plastics and Beijing National Laboratory for Molecular Science, Institute of Chemistry, Chinese Academy of Sciences, Beijing 100190, China. Fax: +86 10 62618239; Tel: +86 10 62557955: E-mail: whsun@iccas.ac.cn
- 15 b Institute of chemistry and Chemical Engineering, Hebei Normal University, Shijiazhuang 050091, China
 - ^c Department of Chemistry, University of Hull, Hull HU6 7RX, UK. Fax: +44 1482 466410; Tel:+44 1482 465219 ; E-mail: <u>c.redshaw@hull.ac.uk</u>
- 20 †Appendix A. Supplementary material: CCDC 986062 and 986063 contain the supplementary crystallographic data for L1 and Ni2. These data can be obtained free of charge from The Cambridge Crystallographic Data Centre via www.ccdc.cam.ac.uk/data_request/cif.
- 25 1 (a) L. K. Johnson, C. M. Killian, M. Brookhart, J. Am. Chem. Soc., 1995, 117, 6414; (b) C. M. Killian, D. J. Tempel, L. K. Johnson, M. Brookhart, J. Am. Chem. Soc., 1996, 118, 11664
 - 2 (a) C. Popeney, Z.-B. Guan, Organometallics, 2005, 24, 1145; (b) D. H. Leung, J. W. Ziller, Z.-B. Guan, J. Am. Chem. Soc., 2008, 130, 7538;
- (c) C. Popeney, Z.-B. Guan, J. Am. Chem. Soc., 2009, 131, 12384; (d) W.-H. Sun, S. Zhang, S. Jie, W. Zhang, Y. Li, H. Ma, J. Chen, K. Wedeking, R. Fröhlich, J. Organomet. Chem., 2006, 691, 4196; (e) W.-H. Sun, K. Wang, K. Wedeking, D. Zhang, S. Zhang, Organometallics, 2007, 26, 4781; (f) S. Zhang, W.-H. Sun, X. Kuang, I. Vystorop, J. Yi, J. Cai, Y. J. Li, J. Organomet. Chem., 2007, 692, 5307.
- 3 (a) Z. Guan, C. S. Popeney, J. Am. Chem. Soc., 2009, 131, 12384; (b) R. Gao, W.-H. Sun, C. Redshaw, Catal. Sci. Technol., 2013, 3, 1172; (c) S. Wang, W.-H. Sun, C. Redshaw, J. Organomet. Chem., 2014, 751, 717-
- 40 4 A. S. Ionkin, W. J. Marshall, Organometallics, 2004, 23, 3276.
- 5 (a) H. Liu, W. Zhao, X. Hao, C. Redshaw, W. Huang, W.-H. Sun, Organometallics, 2011, 30, 2418; (b) H. Liu, W. Zhao, J. Yu, W. Yang, X. Hao, C. Redshaw, L. Chen, W.-H. Sun, Cata. Sci. Technol., 2012, 2, 415; (c) S. Kong, C. Guo, W. Yang, L. Wang, W.-H. Sun, J.
- Organomet. Chem., 2013, 725, 37; (d) D. Jia, W. Zhang, W. Liu, L. Wang, C. Redshaw, W.-H. Sun, Cata. Sci. Technol., 2013, 3, 2737; (e) Q. Liu, W. Zhang, D. Jia, X. Hao, C. Redshaw, W.-H. Sun, Appl. Catal. A: Gen., 2014, 475, 195.
- 6 (a) N. Guo, C. L. Stern, T. J. Marks, J. Am. Chem. Soc., 2008, 130, 2246; (b) L. R. Gahan, S. J. Smith, A. Neves, G. Schenk, Eur. J. Inorg. Chem., 2009, 2745; (c) Y. Guo, P. Ai, L. Han, L. Chen, B. Li, S. Jie, J. Organomet. Chem., 2012, 716, 222.
- 7 (a) A. L. Gavrilova, B. Bosnich, Chem. Rev. 2004, 104, 349; (b) E. Szuromi, H. Shen, B. L. Goodall, R. F. Jordan, Organometallics, 2008,
- 27, 402; (c) P. M. Gurubasavaraj, K. Nomura, Organometallics, 2010, 29, 3500; (d) M. R. Salata, T. J. Marks, Macromolecules, 2009, 42, 1920; (e) Y. Cui, S. Zhang, W.-H. Sun, Chin. J. Polym. Sci., 2008, 26, 539; (f) W.-H. Sun, Q. Xing, J. Yu, E. Novikova, W. Zhao, X. Tang, T. Liang, C. Redshaw, Organometallics, 2013, 32, 2309. (g) M. Delferro,
- T. Marks, Chem. Rev., 2011, 111, 2450.
- 8 (a) S. Jie, D. Zhang, T. Zhang, W.-H. Sun, J. Chen, Q. Ren, D. Liu, G. Zheng, W. Chen, J. Organomet. Chem., 2005, 690, 1739; (b) J. D. A. Pelletier, J. Fawcett, K. Singh, G. A. Solan, J. Organomet. Chem., 2008, 693, 2723; (c) S. Kong, K.Song, T. Liang, C.-Y. Guo, W.-H. Sun, C.
- Redshaw, J. Chem. Soc., Dalton Trans., 2013, 42, 9176; (d) T. V.

- Laine, K. Lappalainen, J. Liimatta, E. Aitola, B. Lofgren, M. Leskela, Macromol. Rapid Commun. 1999, 20, 487.
- 9 L. Zhu, Z.-S. Fu, H.-J. Pan, W. Feng, C. Chen, Z.-Q. Fan, Dalton Trans., 2014, 43, 2900-2906.
- 70 10 K. Song, W. Yang, B. Li, Q. Liu, C. Redshaw, Y. Li, W.-H. Sun, Dalton Trans., 2013, 42, 9166.
 - 11 J. Hu, D. Zhang, F. W. Harris, J. Organomet. Chem., 2005, 70, 707.
 - 12 (a) G. J. P. Britovsek, M. Bruce, V. C. Gibson, B. S. Kimberley, P. J. Maddox, S. Mastroianni, S. J. McTavish, C. Redshaw, G. A. Solan, S.
- Strolmberg, A. J. P. White, D. J. Williams, J. Am. Chem. Soc., 1999, 121, 8728; (b) G. J. P. Britovsek, S. A. Cohen, V. C. Gibson, M. V. Meurs, J. Am. Chem. Soc., 2004, 126, 10701; (c) M. V. Meurs, G. J. P. Britovsek, V. C. Gibson, S. A. Cohen, J. Am. Chem. Soc., 2005, 127,
- 80 13 (a) R. J. Maldanis, J. S. Wood, A. Chandrasekaran, M. D. Rausch, J. C.W. Chien, J. Organomet. Chem., 2002, 645, 158; (b) D. P. Gates, S. A. Svejda, E. Onate, C. M. Killian, L. K. Johnson, P. S. White, M. Brookhart, Macromolecules, 2000, 33, 2320; (c) M. M. Wegner, A. K. Ott, B. Rieger, Macromolecules, 2010, 43, 3624.
- 85 14 (a) L. Xiao, R. Gao, M. Zhang, Y. Li, X. Cao, W.-H. Sun, Organometallics, 2009, 28, 2225; (b) M. Zhang, K. Wang, W.-H. Sun, Dalton Trans., 2009, 6354.
- 15 G. M. Sheldrick, SHELXTL-97, Program for the Refinement of Crystal Structures, University of Göttingen, Göttingen, Germany, 1997.

Activated with MAO or Me₂AlCI polyethylenes more active than its mono-anlog longer lifetime than previous dinickel pre-cat.

Branched

Graphical Abstract

88x44mm (300 x 300 DPI)