ChemComm

Accepted Manuscript



This is an *Accepted Manuscript*, which has been through the Royal Society of Chemistry peer review process and has been accepted for publication.

Accepted Manuscripts are published online shortly after acceptance, before technical editing, formatting and proof reading. Using this free service, authors can make their results available to the community, in citable form, before we publish the edited article. We will replace this Accepted Manuscript with the edited and formatted Advance Article as soon as it is available.

You can find more information about *Accepted Manuscripts* in the **Information for Authors**.

Please note that technical editing may introduce minor changes to the text and/or graphics, which may alter content. The journal's standard <u>Terms & Conditions</u> and the <u>Ethical guidelines</u> still apply. In no event shall the Royal Society of Chemistry be held responsible for any errors or omissions in this *Accepted Manuscript* or any consequences arising from the use of any information it contains.



www.rsc.org/chemcomm

ChemComm

ChemComm

COMMUNICATION

RSCPublishing

Tertiary α-diarylmethylamines derived from diarylketimines and organomagnesium reagents

Alaric Desmarchelier,^a Pablo Ortiz,^a and Syuzanna R. Harutyunyan^a*

Received ooth January 2012, Accepted ooth January 2012

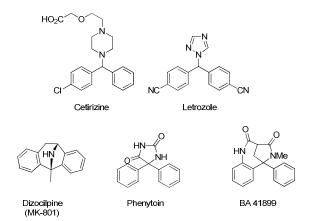
Cite this: DOI: 10.1039/x0xx00000x

DOI: 10.1039/x0xx00000x

www.rsc.org/

Organomagnesium reagents enable swift and versatile derivatisation of diarylimines to the corresponding α -substituted diarylmethylamines in excellent yields, through fast and clean reactions. Where it occurs, 1,2-reduction can be circumvented using readily accessible dialkylmagnesium reagents.

Benzhydrylamine (or diphenylmethylamine) derivatives are a class of hydrophobic polar molecules that are present in a number of marketed and research-stage drugs such as Cetirizine¹ and Letrozole² (Scheme 1). In stark contrast, their α -trisubstituted counterparts are relatively underrepresented despite interest in the biological activity they show, *e.g.*, Dizocilpine,³ a non-competitive NMDA receptor antagonist used in research laboratories, Phenytoin,⁴ a potent antiepileptic drug, and BA-41899,⁵ a calcium-sensitizing agent studied for treatment of heart failure.

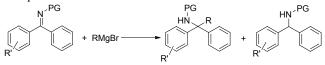


Scheme 1: Selected diarylamethylamine compounds of interest

While much effort has been directed to tackle the formation of α -trisubstituted amines from alkyl and aryl/alkyl imines – including access to diarylmethylamine derivatives ⁶ – benzophenone imines have received relatively little attention as substrates.⁷ The synthesis of diarylmethylamine scaffolds from benzophenone imines via direct 1,2-addition of organometallic nucleophiles is an attractive and efficient approach, as the parent ketones, and reagents, are either

commercially available, or quickly accessed from numerous synthetic routes. The remarkably low reactivity of such *bis*-aromatic ketimines, however, renders this task daunting and may in part be the reason for the dearth of synthetic methods available and, as a consequence, drug candidates incorporating this scaffold. A few examples of such transformations with organomagnesium or organolithium reagents have appeared in general studies on imines over the past century, mostly employing *N*-alkyl- and *N*-aryl imines.⁸ The single recent account of a specific study on 1,2-addition of organometallic nucleophiles to diarylimines, using 4 eq. of trialkylaluminum reagents, underlines the need for further developments in this area.⁹

In the course of our investigations on 1,2-additions of Grignard reagents to unsaturated compounds,¹⁰ we embarked on the development of a versatile method to access libraries of α -trisubstituted diarylmethylamines from readily accessible benzophenone imines.

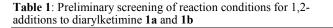


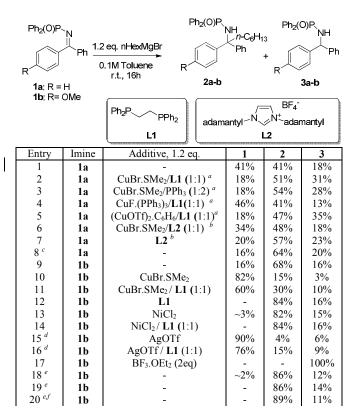
Here we show that readily accessible benzophenone imines can undergo smooth 1,2-addition with organomagnesium reagents. This synthetic route provides corresponding diarylmethylamines with excellent yields through fast and clean reactions and using low reagent loading.

Despite the demonstrated efficiency of trialkylaluminum reagents in 1,2-addition to imines, such a transformation would benefit from the use of less pyrophoric, easily accessible and versatile organomagnesium compounds – but these reagents also present the inherent risk of competitive 1,2-reduction *via* β -hydride elimination. We thus envisioned using diarylimines bearing a strongly electron-withdrawing diphenylphosphoryl (DPP) protecting group, and a range of additives. Conditions screened initially are summarized in Table 1.

Reaction of 1.2 eq. of *n*-hexylmagnesium bromide, in toluene (0.1M) at room temperature (Table 1, entry 1), with substrate **1a** gave a crude reaction mixture composed of **1a** (41%), desired addition product **2a** (41%) and 1,2-reduction product **3a** (18%). The role of Lewis acidic metal additives was investigated to optimise the results in the presence and absence

of a diphosphine ligand L1 (entries 2-5). Catalytic amounts of copper(I) salts showed improvement of desired product to starting material ratio, but without complete conversion or suppression of 1,2-reduction, despite exploring different copper sources. NHC-Ligand L2 did not show significant improvement (entries 6-7). When using 5 eq. of Grignard reagent, 64% conversion to the desired product could be achieved, albeit with 20% of reduction product 3a (entry 8). We then turned our attention to a more activated substrate (entries 9-20), imine 1b. Without any additive, this substrate delivered 68% of the addition product 2b, and 16% reduction product 3b (entry 9). Lewis acids were studied to increase conversion to the desired amine **2b**. Copper(I) bromide dimethylsuflide complex (entries 10-11) was detrimental to the reaction. Using nickel(II) chloride as an additive (entries 13-14), compound 3b was still present in the crude reaction mixture, while with silver(I) triflate (entries 15-16) inhibition of the reaction was observed. With boron trifluoride diethyl etherate (entry 17) complete reduction of the starting material was observed.

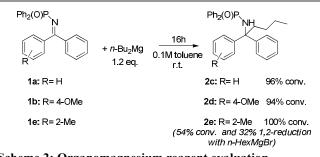




Conditions: 0.1 mmol imine 1, 1 mL dry toluene, N₂ atmosphere, r.t., overnight. *n*-HexMgBr (1.2 eq, 2.0M in Et₂O) was added in one portion. Relative ratios were determined from ¹H NMR spectra of the crude reaction mixture. *a:*.Reactions performed with 5 mol% of the additive. *b:* Reaction performed with 10 mol% additive and 1.4 eq Grignard reagent *c:* 5eq Grignard reagent was used. *d:* Reactions were shielded from light with aluminum foil. *e:* 2 eq. nHexMgBr was used. *f:* Reaction performed at 0.5M concentration.

Increasing the amount of reagent to 2 eq. (entry 18) yielded more of the desired amine **2b**, but still with 12% of **3b** present in the crude product mixture. Increasing the concentration of imine **1b** to 0.5 M (entry 19) led to 86% of amine **2b**.The combination of these latter two conditions gave as high as 89% of **2b**, but also delivered 11% of **3b** (entry 20).

With the goal of suppressing the competing reduction of the imine, we explored the possibility of using dialkylmagnesium reagents, as their increased reactivity might outcompete the 1,2-reduction process (Scheme 2).



Scheme 2: Organomagnesium reagent evaluation

Indeed, imine **1a** was fully converted to 96% of the corresponding tertiary amine **2c** and only 4% of reduction product. Similarly, imine **1b** gave amine **2d** with high efficacy. Surprisingly, *ortho*-substituted imine **1e** gave full conversion to the desired tertiary amine without neither starting material nor side-product detected. This latter imine yielded a high amount of 1,2-reduction side product when reacted with 2 eq. of *n*-HexMgBr, probably due to the steric hindrance of the *ortho* substituent that tilts the balance of reduction versus addition towards the former, undesired reaction. These examples clearly show the advantage of the much more reactive dialkylmagnesium reagents when β -hydride-induced reduction is of concern.

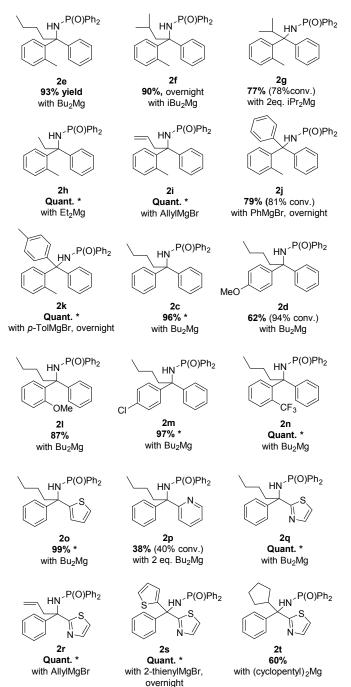
These optimized conditions were applied to a wider range of substrates, and organomagnesium reagents (Scheme 3). Dialkylmagnesium reagents were readily prepared from the parent organomagnesium bromide by precipitation of MgBr₂ with dioxane and centrifugation (see ESI for details). Importantly, Grignard reagents that could not undergo β hydride elimination (β -*C-sp*² reagents) were used directly as received.

Ortho-methyl substituted imine **1e** was chosen as the benchmark substrate for evaluation of organomagnesium reagents, as it undergoes extensive 1,2-reduction with conventional organomagnesium bromides, and is therefore sensitive to unsuitable conditions for the reaction (Scheme 2). Excellent results were obtained for *n*-Bu₂Mg (Scheme 3, **2e**), and remarkably *i*-Bu₂Mg gave full conversion to the desired product **2f** as well, despite the presence of a highly labile β -hydride. The more sterically hindered *i*-Pr₂Mg reagent required 2 eq. of reagent to yield amine **2g** with 78% conversion. Diethylmagnesium can also be used to provide the ethylated amine **2h** quantitatively, without the need for purification.

Unsaturated Grignard reagents that are not prone to β -hydride elimination provided the corresponding allylated product **2i** with full conversion, and even the relatively non-reactive PhMgBr lead to 81% conversion to **2j** after a prolonged reaction time of 16 h. Electron-rich *p*-tolyl magnesium bromide proved more reactive and lead to full conversion to amine **2k**.

A range of imines were also explored (Scheme 3). The imine derived from benzophenone gave the addition product **2c** in 96% yield. A methoxy group was tolerated both at the *para* and *ortho* positions (**2d** and **2l**, respectively), albeit compound **2d** proved unstable during purification. Substrates with

electron-withdrawing groups, such as *para*-chlorinated substrate 2m and CF₃ substituted 2n, also underwent alkylation smoothly.



Scheme 3: Scope of the reaction.

Conditions: imine 1 (0.1 mmol) in toluene (0.1 M) and R_2Mg (1.2 eq.) or RMgBr (2 eq.) were stirred at r.t. for 10-30 min, unless otherwise indicated (see ESI for further details).*products that did not require purification by column chromatography.

Heterocycle-functionalized imines were also amenable to the reactions conditions, *e.g.*, allowing access to thiophenebearing amine **20** with complete conversion and quantitative yield. A pyridine-derived substrate also underwent 1,2-addition, albeit in only 40% conversion and 38% isolated yield of 2p, using a higher reagent loading. Finally, a thiazole derivative was subjected to our reaction conditions, and the use of both Bu₂Mg and AllylMgBr provided the desired amines (2q and 2r, respectively) in quantitative yield. This substrate could also be functionalized with a thiophene moiety in quantitative yield (2s); and with a cyclopentyl substituent thanks to the corresponding dialkylmagnesium reagent, providing amine 2tin 60% yield.

Overall, reaction times were generally short (10-30 min), and it is notable that more than half of these amines, denoted with an asterisk in Scheme 3, did not need purification by chromatographic methods, underlining the selectivity and efficacy of the methodology.

Conclusions

We have demonstrated that stable and readily accessible diarylmethylimines can undergo smooth 1,2-addition with Grignard reagents, and that undesired β -hydride elimination from alkylmagnesium bromides can be circumvented by using dialkylmagnesium reagents. High yields, low reagent loading, fast reactions and facile purifications, where necessary, complement the wide substrate and reagent scope. This new synthetic route thus provides a versatile tool to synthesize α -trisubstituted diarylmethylamines. We are currently exploring applications of this methodology, and its asymmetric versions, in our group.

Financial support from the NWO (Netherlands Organisation for Scientific Research) through a VIDI grant and the Ministry of Education, Culture and Science (Gravity program 024.001.035) is acknowledged.

Notes and references

^aStratingh Institute for Chemistry, University of Groningen, Nijenborgh 4, 9747 AG Groningen, The Netherlands E-mail: s.harutyunyan@rug.nl.

* Representative experimental procedur

† Representative experimental procedure for the 1,2-addition of organomagnesium reagents to N-diphenylphosphoryldiarylketimines: To a solution of ketimine **10** (0.1 mmol) in dry toluene (1 mL, 0.1M) at room temperature, under nitrogen atmosphere, is added a 1.0M solution of Bu_2Mg in Et₂O (0.12 mmol) in one portion. The reaction mixture immediately turns dark orange-brown, and then clears to a pale yellow colour within minutes. After stirring for 10 min at room temperature, the reaction is quenched with 1 mL of saturated aqueous NH₄Cl and extracted with EtOAc three times, then washed with brine, dried on MgSO₄, and filtered. Thorough drying under reduced pressure affords the desired amine **20** as an off-white solid, as determined by ¹H, ³¹P and ¹³C NMR, in 100% conversion, and 99% yield (without chromatographic purification or recrystallization).

Electronic Supplementary Information (ESI) available: Experimental procedures, synthesis of substrates and reagents, and spectral data. See DOI: 10.1039/c000000x/

- 1 M. P. Curran, L. J. Scott and C. M. Perry, *Drugs*, 2004, 64, 523-561
- H. Mouridsen, M. Gershanovich, Y. Sun, R. Pérez-Carriòn, C. Boni, A. Monnier, J. Apffelstaedt, R. Smith, H. P. Sleeboom, F. Jaenicke, A. Pluzanska, M. Dank, D. Becquart, P.P. Bapsy, E. Salminen, R. Snyder, H. Chaudri-Ross, R. Lang, P. Wyld and A. Bhatnagar, *J. Clin. Oncol.*, 2003, **21**, 2101-2109
- a) E. H. F. Wong, J. A. Kemp, T. Priestly, A. R. Knight, J. N. Woodruff and L. L. Iversen, *Proc. Natl. Acad. Sci.USA*, 1986, 83, 7104-7108 b) W. J. Thompson, P. S. Anderson, S. F. Britcher, T. A. Lyle, J. E. Thies, C. A. Magill, S. L. Varga, J.

E. Schwering, P. A. Lyle, M. E. Christy, B. E. Evans, C. D. Colton, M. K. Holloway, J. P. Springer, J. M. Hirshfield, R. G. Ball, J. S. Amato, R. D. Larsen, E. H. F. Wong, J. A. Kemp, M. D. Tricklebank, L. Singh, R. Oles, T. Priestly, G. R. Marshall, A. R. Knight, D. N. Middlemiss, G. N. Woodruff and L. L. Iversen, *J. Med. Chem.*, 1990, **33**, 789-808; c) G. X. Ayala and R. Tapia, *Eur. J. Neurosci.*, 2005, **22**, 3067-3076

- 4 M. A. Rogawski and W. Löscher, *Nat. Rev. Neurosci.*, 2004, 5, 553-564
- a) P. Herold, J. W. Herzig, P. Wenk, T. Leutert, P. Zbinden,
 W. Fuhrer, S. Stutz, K. Schenker, M. Meier and G. Rihs, J. Med. Chem., 1995, 38, 2946-2954; b) S. Palmer, S. Di Bello,
 S. L. Davenport and J. W. Herzig, Cardiovasc. Res., 1996, 32, 411-421
- 6 For reviews on imine functionalization, see: a) D. Enders and U. Reinhold Tetrahedron Asym., 1997, 8, 1895-1946; b) S. Kobayashi and H. Ishitani, Chem. Rev., 1999, 99, 1069-1094; c) F. Schmidt, R.T. Stemmler, J. Rudolf and C. Bolm, Chem. Soc. Rev., 2006, 35, 454-470 d) G. F. Friestad and A. K. Mathies, Tetrahedron, 2007, 63, 2541-2569; e) O. Riant and J. Hannedouche Org. Biomol. Chem., 2007, 5, 873-888; f) K. Yamada and K. Tomioka, Chem. Rev., 2008, 108, 2874-2886; g) S. Kobayashi, Y. Mori, J. S. Fossey and M. M. Salter, Chem. Rev., 2011, 111, 2626-2704, h) M. Yus, J. C. Gonzalèz-Gomèz and F. Fueblo, Chem. Rev., 2011, 111, 7774-7854; i) C. S. Marques and A.J. Burke, Chem. Cat. Chem., 2011, 3, 635-645; j) R. Wada, T. Shibuguchi, S. Makino, K. Oisaki, M. Kanai and M. Shibasaki, J. Am. Chem. Soc., 2006, 128, 7687-7691; k) M. Tait, M. Donnard, A. Minassi, J. Lefranc, B. Bechi, G. Carbone, P. O'Brien and J. Clayden, Org. Lett. 2013, 15 34-37
- 7 a) T. Nishimura, A. Noishiki, G. Chit Tsui and T. Hayashi, J. Am. Chem. Soc., 2012, 134, 5056-5059; b) H. Wang, T. Jiang and M-H. Xu, J. Am. Chem. Soc., 2013, 135, 971-974; c) G. Yang and W. Zhang, Angew. Chem. Int. Ed., 2013, 52, 7540-7544; d) T. Nishimura, A. Noishiki, Y. Ebe and T. Hayashi, Angew. Chem. Int. Ed., 2013, 52, 1777-1780 e) Y. Cui, T. Sato, Y. Yamashita, and S. Kobayashi, Adv. Synth. Catal., 2013, 355, 1193-1205; f) Y. Cui, Y. Yamashita and S. Kobayashi, Chem. Commun., 2012, 48, 10319-10321.
- 8 For some examples of studies on ketimine alkylation that include diarylketimine entries, see: a) H. Gilman, J. E. Kirby and C. R. Kinney, J. Am. Chem. Soc., 1929, **51**, 2252-2261; b) H. Gilman and R. H. Kirby, J. Am. Chem. Soc., 1933, **55**, 1265-1270; c) H. Gilman and J. Eisch, J. Am. Chem. Soc., 1957, **79**, 2150-2153; d) J. J. Eisch and A. M. Jacobs, J. Org. Chem., 1963, **28**, 2145-2146; e) K-H. Shen and C-F. Yao, J. Org. Chem., 2006, **71**, 3980-3983; f) C. Cimarelli, G. Palmieri, and E. Volpini, J. Org. Chem. 2003, **68**, 1200-1206
- 9 R. Reingruber and S. Bräse, Chem. Commun., 2008, 105-107
- 10 a) A. V. R. Madduri, S. R. Harutyunyan and A. J. Minnaard, Angew. Chem. Int. Ed., 2012, 51, 3164 –3167; b) A. V. R. Madduri, A. J. Minnaard and S. R. Harutyunyan, Org. Biomol. Chem., 2012, 10, 2878-2884; c) A. V. R. Madduri, A. J. Minnaard and S. R. Harutyunyan, Chem. Commun., 2012, 48, 1478–1480; d) A. V. R. Madduri, S. R. Harutyunyan and A. J. Minnaard, Drug Discovery Today: Technologies, 2013, 10, 1, e21-e27; e) Z. Wu, A. V. R. Madduri, S. R. Harutyunyan and A. J. Minnaard, Eur. J. Org. Chem., 2014, 575-582

Page 4 of 4