# ChemComm

### Accepted Manuscript



This is an *Accepted Manuscript*, which has been through the Royal Society of Chemistry peer review process and has been accepted for publication.

Accepted Manuscripts are published online shortly after acceptance, before technical editing, formatting and proof reading. Using this free service, authors can make their results available to the community, in citable form, before we publish the edited article. We will replace this Accepted Manuscript with the edited and formatted Advance Article as soon as it is available.

You can find more information about *Accepted Manuscripts* in the **Information for Authors**.

Please note that technical editing may introduce minor changes to the text and/or graphics, which may alter content. The journal's standard <u>Terms & Conditions</u> and the <u>Ethical guidelines</u> still apply. In no event shall the Royal Society of Chemistry be held responsible for any errors or omissions in this *Accepted Manuscript* or any consequences arising from the use of any information it contains.



www.rsc.org/chemcomm

Cite this: DOI: 10.1039/c0xx00000x

www.rsc.org/xxxxx

### **ARTICLE TYPE**

# **ChemComm Accepted Manuscript**

# Monotelechelic Poly(*p*-phenylenevinylene)s by Ring Opening Metathesis Polymerisation

Benjamin J. Lidster,<sup>a</sup> Jonathan M. Behrendt<sup>a</sup> and Micheal L. Turner<sup>\*a</sup>

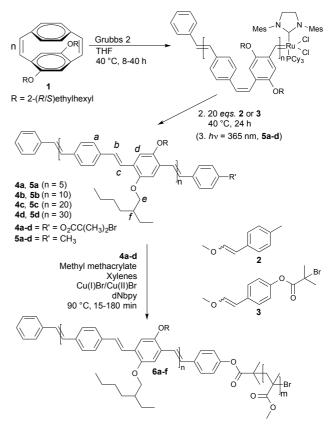
Received (in XXX, XXX) Xth XXXXXXXX 20XX, Accepted Xth XXXXXXXX 20XX DOI: 10.1039/b000000x

Poly(*p*-phenylenevinylene)s (PPVs) with single reactive end groups have been prepared with high molecular weights, narrow polydispersities ( $\mathcal{D}_{\rm M}$ ) and excellent end functionality (*f*). PPVs functionalised with  $\alpha$ -bromoester end groups are effective macroinitiators in the atom transfer radical polymerisation (ATRP) of methyl methacrylate (MMA).

The use of  $\pi$ -conjugated polymers as the active layer in electronic devices has been the subject of intense research over the past 20 years.<sup>1</sup> Precise control of both the backbone microstructure and end groups in this important class of polymers is a considerable challenge, principally due to a scarcity of well-controlled routes for their synthesis. Current notable examples include nickel catalysed Grignard metathesis polymerisation to give poly(thiophene)s and palladium-catalyst transfer Suzuki-Miyaura polycondensation to give poly(fluorene)s and poly(pphenylene)s.<sup>2</sup> End group control afforded by such routes can lead to improved stability and optimisation of the photophysical and electronic properties, e.g. elimination of reactive groups, minimisation of charge trapping and tuning of the band gap.<sup>3</sup> Reactive end groups also provide access to block copolymers via the 'grafting to' and 'grafting from' methodologies.<sup>4</sup> The structure-driven self-assembly of block copolymers (containing one or more  $\pi$ -conjugated segments) holds great promise in organic electronics, where the thin-film morphology of the active material has a dramatic influence on the overall device performance.5

PPVs remain a popular choice of  $\pi$ -conjugated polymer in organic electronic devices due to their favorable electronic and optical properties.<sup>6</sup> Synthetic routes to PPVs, while numerous, are usually uncontrolled; giving broad  $D_M$ , poorly defined end groups and non-conjugated defects.<sup>7</sup> Controlled polymerisations to PPVs are restricted to precursor routes or limited by the achievable molecular weight.8 The exception is the ROMP of substituted cyclophanedienes and cyclophanetrienes, which provides a direct route to defect-free, structurally defined PPVs of predetermined  $M_n$  and narrow  ${{\mathfrak D}_M}^9$  Conjugated diblock copolymers with two different phenylenevinylene segments have also been prepared via this route.<sup>10</sup> In an extension of this work, we report the preparation of monotelechelic PPVs bearing a-bromoester and tolyl end groups. The  $\alpha$ -bromoester end functionalised PPVs have further been used as macroinitiators in ATRP, giving a series of PPV-b-PMMA copolymers that retain the desirable optical properties.

This journal is © The Royal Society of Chemistry [year]

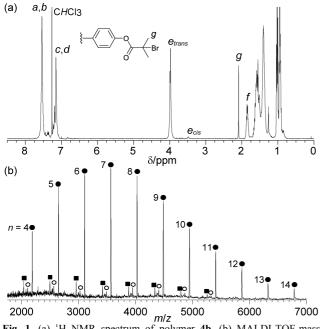


Scheme 1. Synthesis of  $\alpha$ -bromoester and tolyl functionalised monotelechelic PPVs 4a-d and 5a-d and the corresponding PPV-*b*-PMMA diblock copolymers 6a-f.

The monomer 4,7-diethylhexyloxy-[2.2]paracyclophane-1,9diene (1) was prepared by a modification of the previously reported procedure.<sup>11</sup> The ROMP of cyclophanediene 1 was initiated using the Grubbs 2 complex in THF at 40 °C. The number average degree of polymerisation  $(x_n)$  was effectively controlled by changing the [1]/[Grubbs 2] ratio, as expected for a living polymerisation. In previous reports, quenching of the active ruthenium carbene chain end with an excess of ethyl vinyl ether resulted in each PPV chain containing a vinyl and a phenyl end group.<sup>9a</sup> Monotelechelic PPVs with functional end group should therefore be prepared by quenching the polymerisation with vinyl ethers carrying the desired functionality. The ROMP cyclophanediene 1 is efficiently of quenched on

### Cite this: DOI: 10.1039/c0xx00000x

www.rsc.org/xxxxxx



**Fig. 1.** (a) 'H NMR spectrum of polymer **4b**, (b) MALDI-TOF-mass spectrum of polymer **4b** ( $x_n$  indicated).

addition of 20 eqs. of either  $\alpha$ -bromoester functionalised vinyl ether 2 or tolyl functionalised vinyl ether 3, at 40 °C for 24 hours.  $\alpha$ -Bromoester functionalised polymers **4a-d** and the corresponding tolyl terminated homopolymers 5a-d were isolated as orange films in excellent yields (83-90%), after purification by multiple precipitations onto a short methanol/Celite column and extraction with hot chloroform. <sup>1</sup>H NMR spectroscopy of polymer 4b confirmed the incorporation of the  $\alpha$ -bromoester group with a sharp singlet at 2.09 ppm corresponding to the two  $CH_3$  groups of the ester (Fig. 1. (a)). The OCH<sub>2</sub> of the main polymer chain are observed at 3.49 and 3.98 ppm, corresponding to adjacent vinylene bonds in the Z and E stereochemistry, respectively (other key signals are assigned in Fig. 1. (a)).<sup>12</sup> The end group functionalisation (f) was calculated by integration of the two CH<sub>3</sub> groups of the terminal α-bromoester group against H-f. For example in polymer 4b the expected integrals from the ratio of [1]/[Grubbs 2] are 6.0:20.0 and the observed integrals are 6.0:20.7, indicating a value for f of 97%. All values of f are above 90% for polymers 4a-d and above 85% for polymers 5a-d (Table 1). Typically in ROMP f is determined by integration of key signals associated with each end group, however in this instance signals for the phenyl end group (derived from the Grubbs 2 initiating species) are obscured due to overlap with signals of the polymer backbone.<sup>13</sup> Only one vinylene bond of cyclophanediene 1 is subject to metathesis, so the expected polymer backbone microstructure should consist of alternating E/Z-vinylene bonds.9a Surprisingly, and conveniently, polymers 4a-d were isolated with the all E-vinylene stereochemistry (97% as determined by <sup>1</sup>H NMR spectroscopy), probably due to isomerisation during work-

## **ARTICLE TYPE**

up. Polymers 5a-d were obtained in the all E-vinylene stereochemistry after photoisomerisation.<sup>10</sup> Matrix-assisted laser desorption/ionisation time-of-flight mass spectrometry (MALDI-TOF-MS) of the isolated polymer 4b exhibited one major series corresponding to polymer chains with both a-bromoester and phenyl end groups  $(\bullet)$ , with the major series of peaks separated by the mass of the polymer repeat unit (461 Da) (Fig. 1. (b)). Two additional minor series were observed; corresponding to polymers with a phenol end group, derived from the cleavage of the terminal ester bond  $(\blacksquare)$  and a vinyl end group by elimination of hydrogen bromide(**O**).<sup>14</sup> The relative intensity of these two series was observed to increase with increasing laser power, suggesting that they result from fragmentation during the MALDI experiment (supplementary information). For polymer 4b no species were observed with a carbonyl end group, resulting from the decomposition of the ruthenium carbene chain end or polymers with a methyl vinyl ether end group. Species resulting from secondary metathesis were observed to occur in low abundance, as has previously reported.<sup>10</sup>

Gel permeation chromatography (GPC) analysis of polymers **4a-d** and **5a-d** exhibited a linear correlation between the  $M_n$  and the [1]/[Grubbs 2] ratio, indicating no loss of control during the polymerisation or importantly during the termination reaction (supplementary information). Polymers **4a-d** where isolated with unimodal distributions and  $D_M$  in the range of 1.36-1.51. As polymers **4a-d** were isolated predominantly in the all *E*-vinylene stereochemistry, an increase in the hydrodynamic volume of the chains over that of a simple random coil is observed. The apparent  $M_n$  values are approximately two times greater than that of the predicted  $M_n$ , when measured against the polystyrene calibration standards.

The controlled radical polymerisation of activated vinyl monomers using ATRP gives well-defined polymers (e.g. PMMA), that are not easily accessible using ROMP.<sup>15</sup> Block copolymers can be prepared using this polymerisation technique by the use of a suitably functionalised macroinitiators. Polymers 4a-d were found to be effective macroinitiators for ATRP of MMA, resulting in PPV-b-PMMA block copolymers (6a-f) with excellent control of both segments. Although polymers 4a-d are readily soluble in dilute solutions of solvents such as THF, CHCl<sub>3</sub>, CH<sub>2</sub>Cl<sub>2</sub>, they are not fully soluble at the concentrations typically used in ATRP. Hence the synthesis of the diblock copolymers was performed with concentration of polymers 4a-d of between 1.7 - 11.1 mM, using a solution of [MMA]:[xylenes]:[Cu(I)Br]:[Cu(II)Br<sub>2</sub>]:[dNbpy] [800]:[800]:[1]:[0.05]:[2] at 40°C. The polymerisation was initiated by heating to 90 °C, with longer reaction times required to obtain polymers with higher molecular weight PMMA segments.

ATRP was terminated by exposure to air and the polymeric products purified by precipitation into methanol, followed by reprecipitation into diethyl ether from chloroform. The desired diblock copolymers **6a-f** were isolated as bright orange powders.

This journal is © The Royal Society of Chemistry [year]

Cite this: DOI: 10.1039/c0xx00000x

www.rsc.org/xxxxx

# **ARTICLE TYPE**

Polymer	$x_n (PPV)^a$	$M_n (kg mol^{-1})^a$	$x_{\rm m}$ (PMMA) <sup>b</sup>	$M_n (kg mol^{-1})^c$	$\mathbf{\tilde{H}}_{\mathbf{M}}^{c}$	$f(\%)^b$	$\lambda_{max} (nm)$	$\lambda_{em} (nm)^{\prime}$	PLQY
4a	5	2.6	-	4.7	1.36	92	-	-	-
4b	10	5.0	-	9.0	1.51	97	-	-	-
4c	20	9.6	-	22.8	1.44	100	-	-	-
4d	30	14.1	-	39.0	1.45	93	-	-	-
5a	5	2.5	-	3.7	1.50	95	470	525	0.58
5b	10	4.8	-	8.8	1.51	94	476	526	0.64
5c	20	9.4	-	18.8	1.47	85	482	527	0.65
5d	30	14.0	-	37.4	1.30	88	484	528	0.65
6a	5	-	800	82.7	1.19	-	466	525	0.59
6b	10	-	750	79.9	1.33	-	476	528	0.58
6c	20	-	450	54.5	1.32	-	481	529	0.63
6d	20	-	800	87.6	1.28	-	483	529	0.64
6e	20	-	1350	143.6	1.31	-	483	529	0.67
6f	30	-	800	90.1	1.31	-	486	529	0.66

Table 1. Summarised molecular weight data, values of f and optical properties of polymers; 4a-d, 5a-d and 6a-f.

<sup>*a*</sup> Calculated from the [1]/[Grubbs 2] ratio, inc. expected end groups, <sup>*b*</sup> determined by <sup>1</sup>H NMR spectroscopy, <sup>*c*</sup> determined by GPC with RI detection (calibrated against narrow  $\mathcal{D}_{M}$  polystyrene standards), <sup>*d*</sup>  $\lambda_{Ex} = 470$  nm, against fluorescein standards (0.1 M sodium hydroxide<sub>(aq)</sub>), in DCM.

.The <sup>1</sup>H NMR spectrum of diblock copolymer **6c** obtained from the corresponding macroinitiator **4c**, (Fig. 2.(a)) clearly displays peaks associated with both the PPV and PMMA segments. <sup>1</sup>H NMR spectroscopy was used to determine the  $x_n$  of the PMMA segment by integration of the OCH<sub>3</sub> of PMMA against the OCH<sub>2</sub> of the PPV segment. For the diblock copolymer **6c** a  $x_m = 450$  for the PMMA segment was calculated, resulting in an assigned structure of PPV<sub>20</sub>-*b*-PMMA<sub>450</sub>.

Representative GPC chromatograms for macroinitiator 4c and the corresponding diblock copolymer 6c are shown in Fig. 2b. The  $\mathcal{D}_{M}$  was observed to decrease from 1.44 for macroinitiator 4c to 1.32 for polymer **6c**, with an apparent  $M_n = 46.0 \text{ kg mol}^{-1}$  and is consistent with a controlled chain growth polymerisation. As PPV is strongly absorbing in the ultraviolet-visible region and PMMA is not, use of GPC equipped with both a UV-Vis detector (set at 450 nm) and a refractive index (RI) detector allowed for the detection of any residual macroinitiator 4c and for possible side reactions during the ATRP. The GPC trace for block copolymer 6c (Fig. 2.(b)) shows no residual macroinitiator 4c and concurrent unimodal distributions on both the RI and UV-Vis detectors. The absence of macroinitiator 4c indicates a high degree of initiation in addition to the selective precipitation of the diblock copolymer 6c. No evidence for termination by radicalradical coupling was observed, which would result in PPV-b-PMMA-b-PPV triblock copolymers. Slight tailing on the low molecular weight side, in particular to the UV-Vis chromatogram can be attributed to a small contribution from competing termination reactions, which are commonly observed in ATRP. The discrepancy between the apparent M<sub>n</sub> from GPC and the M<sub>n</sub> calculated from <sup>1</sup>H NMR spectroscopy is due to the hydrodynamic volume of the diblock copolymer 6c being dominated by the rigid PPV segment.

The influence of the relative block lengths of the PPV-*b*-PMMA copolymers on the solution-phase optical properties, was studied by preparation of a series of polymers, **6a-f**, with varying

PPV (n) and PMMA (m) block lengths. The UV-Vis and photoluminescence (PL) spectra and photoluminescence quantum yields (PLQY) were measured (molecular weight data in Table 1, n values were determined from [1]/[Grubbs 2] ratio, m values are rounded to the nearest 50 for ease of comparison). As expected, a red shift in the  $\lambda_{max}$  of the polymers was observed on increasing the conjugation length of the PPV block.

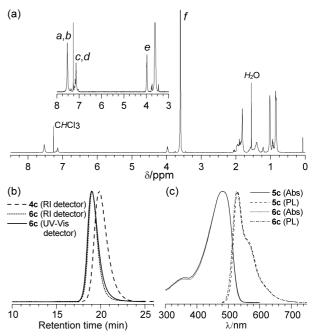


Fig. 2. (a) <sup>1</sup>H NMR spectrum of polymer 6c, (b) GPC chromatograms of polymer 4c and diblock copolymer 6c, (c) UV-Vis absorption and PL spectra of diblock copolymer 6c and the corresponding homopolymer 5c.

The length of the PMMA block has no discernible influence on the position of the maximum absorption (Table 1). Only a slight increase in the PLQY with increasing  $x_n$  of the PPV segment was

This journal is © The Royal Society of Chemistry [year]

observed and no significant variation with increasing  $x_n$  of the PMMA segment. For comparison, a series of polymers **5a-d** with similar PPV block lengths to each of the block-copolymers were also studied. Fig. 2.(c) shows the UV-Vis and PL spectra of block copolymer **6c** and homopolymer PPV<sub>20</sub>. It highlights the very close similarity of the absorption and emission profiles of the block copolymer and the corresponding homopolymer. Furthermore, there were no significant difference in PLQY between the diblock copolymers and homopolymers, providing further evidence that the PPV conjugated backbone is not degraded by the ATRP reaction conditions.

In summary high molecular weight poly(*p*-phenylenevinylene-2,5-diethylhexyloxy-*p*-phenylenevinylene)s with functional end groups can be prepared by the termination of a living ROMP of cyclophanedienes with suitably functionalised vinyl ethers. Excellent control of the molecular weight, narrow  $D_M$  and a high *f* are possible using this route. Functionalisation with  $\alpha$ bromoester groups results in PPVs which are effective macroinitiators for the ATRP of methyl methacrylate. PPV-*b*-PMMA diblock copolymers were obtained with unimodal distributions, narrow  $D_M$ , which are free from any residual PPV homopolymer. The solution-phase self-assembly and solid-state morphologies of these diblock copolymers are currently under investigation.

We thank the EPSRC and JSPS for financial support for BL, the TSB for support for OMIC and Gareth Smith for help with MALDI-TOF measurements.

### Notes and references

 <sup>a</sup> Organic Materials Innovation Centre, School of Chemistry, The University of Manchester, Oxford Road, Manchester, M13 9PL, U.K. Fax: (+44) 161-275-4273, E-mail: Michael. Turner@Manchester.ac.uk
 † Electronic Supplementary Information (ESI) available: [Synthesis of cyclophanediene 1, vinyl ether 3, polymers 4a-d, 5a-d and 6a-f. MALDI-TOF-MS of polymer 5b, molecular weight distribution of polymers 4a-d 5a-d, and GPC chromatograms of block copolymers 6a-f]. See DOI: 10.1039/b000000x/

- (a) J. B. You, L. T. Dou, K. Yoshimura, T. Kato, K. Ohya, T. Moriarty, K. Emery, C. C. Chen, J. Gao, G. Li and Y. Yang, *Nat. Commun.*, 2013, 4; (b) N. S. Sariciftci, L. Smilowitz, A. J. Heeger and F. Wudl, *Science*, 1992, 258, 1474; (c) R. H. Friend, R. W. Gymer, A. B. Holmes, J. H. Burroughes, R. N. Marks, C. Taliani, D. D. C. Bradley, D. A. D. Santos, J. L. Brédas, M. Lögdlund and W. R. Salaneck, *Nature*, 1999, 397, 121.
- 2 (a) E. Elmalem, F. Biedermann, K. Johnson, R. H. Friend and W. T. S. Huck, J. Am. Chem. Soc., 2012, 134, 17769; (b) D. Marsitzky, M. Klapper and K. Müllen, Macromolecules, 1999, 32, 8685; (c) M. C. Stefan, M. P. Bhatt, P. Sista and H. D. Magurudeniya, Polym. Chem., 2012, 3, 1693; (d) C. S. Fischer, M. C. Baier and S. Mecking, J. Am. Chem. Soc., 2012, 135, 1148; (e) M. Jeffries-El, G. Sauvé and R. D. McCullough, Macromolecules, 2005, 38, 10346.
- 3 (a) M. J. Robb, D. Montarnal, N. D. Eisenmenger, S.-Y. Ku, M. L. Chabinyc and C. J. Hawker, *Macromolecules*, 2013, 46, 6431; (b) Q. Wang, B. Zhang, L. Liu, Y. Chen, Y. Qu, X. Zhang, J. Yang, Z. Xie, Y. Geng, L. Wang and F. Wang, *J. Phys. Chem. C*, 2012, 116, 21727; (c) Z. Mao, K. Vakhshouri, C. Jaye, D. A. Fischer, R. Fernando, D. M. DeLongchamp, E. D. Gomez and G. Sauvé, *Macromolecules*, 2012, 46, 103; (d) Y. Kim, S. Cook, J. Kirkpatrick, J. Nelson, J. R. Durrant, D. D. C. Bradley, M. Giles, M. Heeney, R. Hamilton and I. McCulloch, *J. Phys. Chem. C*, 2007, 111, 8137.
- 4 M. Hillmyer, Curr. Opin. Solid St. M., 1999, 4, 559.
- 5 (a) A. Yassar, L. Miozzo, R. Gironda and G. Horowitz, Prog. Polym. Sci., 2013, 38, 791; (b) H. A. Klok and S. Lecommandoux, Adv.

*Mater.*, 2001, **13**, 1217; (c) U. Scherf and E. J. W. List, *Adv. Mater.*, 2002, **14**, 477; (d) X. Yang, J. Loos, S. C. Veenstra, W. J. H. Verhees, M. M. Wienk, J. M. Kroon, M. A. J. Michels and R. A. J. Janssen, *Nano Lett.*, 2005, **5**, 579; (e) H. Hoppe and N. S. Sariciftci, *J. Mater. Chem.*, 2006, **16**, 45; (f) R. A. Segalman, B. McCulloch, S. Kirmayer and J. J. Urban, *Macromolecules*, 2009, **42**, 9205; (g) T.-Q. Nguyen, I. B. Martini, J. Liu and B. J. Schwartz, *J. Phys. Chem. B*, 1999, **104**, 237.

- 6 (a) W. Wang, J. H. Alsmeier and R. Schlaf, *Langmuir*, 2013, 29, 6341; (b) J. H. Burroughes, D. D. C. Bradley, A. R. Brown, R. N. Marks, K. Mackay, R. H. Friend, P. L. Burns and A. B. Holmes, *Nature*, 1990, 347, 539; (c) A. Köhler, S. T. Hoffmann and H. Bässler, *J. Am. Chem. Soc.*, 2012, 134, 11594.
- 7 A. Kraft, A. C. Grimsdale and A. B. Holmes, *Angew. Chem. Int. Ed.*, 1998, **37**, 402.
- (a) H. Kretzschmann and H. Meier, *Tetrahedron Lett.*, 1991, **32**, 5059;
  (b) I. Cosemans, J. Vandenbergh, L. Lutsen, D. Vanderzande and T. Junkers, *Polym. Chem.*, 2013, **4**, 3471.
- 9 (a) C.-Y. Yu and M. L. Turner, Angew. Chem. Int. Ed., 2006, 45, 7797; (b) U. H. F. Bunz, D. Mäker and M. Porz, Macromol. Rapid Commun., 2012, 33, 886; (c) D. Mäker, C. Maier, K. Brödner and U. H. F. Bunz, ACS Macro Letters, 2014, 415.
- 10 C.-Y. Yu, M. Horie, A. M. Spring, K. Tremel and M. L. Turner, Macromolecules, 2010, 43, 222.
- 11 C.-Y. Yu, M. Helliwell, J. Raftery and M. L. Turner, *Chem. Eur. J.*, 2011, **17**, 6991.
- 12 H. Katayama, M. Nagao, T. Nishimura, Y. Matsui, Y. Fukuse, M. Wakioka and F. Ozawa, *Macromolecules*, 2006, **39**, 2039.
- 13 E. J. Gordon, J. E. Gestwicki, L. E. Strong and L. L. Kiessling, *Chem. Biol.*, 2000, 7, 9.
- 14 A. Can, E. Altuntas, R. Hoogenboom and U. S. Schubert, *Eur. Polym. J.*, 2010, 46, 1932.
- 15 K. Matyjaszewski and J. Xia, Chem. Rev., 2001, 101, 2921.



<sup>4 |</sup> Journal Name, [year], [vol], oo-oo