Accepted Manuscript



This is an *Accepted Manuscript*, which has been through the Royal Society of Chemistry peer review process and has been accepted for publication.

Accepted Manuscripts are published online shortly after acceptance, before technical editing, formatting and proof reading. Using this free service, authors can make their results available to the community, in citable form, before we publish the edited article. We will replace this Accepted Manuscript with the edited and formatted Advance Article as soon as it is available.

You can find more information about *Accepted Manuscripts* in the **Information for Authors**.

Please note that technical editing may introduce minor changes to the text and/or graphics, which may alter content. The journal's standard <u>Terms & Conditions</u> and the <u>Ethical guidelines</u> still apply. In no event shall the Royal Society of Chemistry be held responsible for any errors or omissions in this *Accepted Manuscript* or any consequences arising from the use of any information it contains.



www.rsc.org/dalton

For Table of Contents

Catalytic Hydroacetylenation of Carbodiimides With Homoleptic Alkaline Earth Hexamethyldisilazides

Merle Arrowsmith, Mark R. Crimmin, Myra Sae Heng, Sarah L. Lomas, Michael S. Hill,* Peter B. Hitchcock, Gabriele Kociok-Köhn.

 $cat = [M\{N(SiMe_3)_2\}_2(THF)_2]$ M = Mg, Ca, Sr $RN=C=NR + PhC \equiv CH$ $RT - 80^{\circ}C$ NR

The homoleptic alkaline earth hexamethyldislazides, $[M{N(SiMe_3)_2}_2(THF)_2]$ (M = Mg, Ca, Sr), are shown to be efficient precatalysts for the hydroacetylenation of organic carbodiimides with alkyl- and arylacetylenes.

Catalytic Hydroacetylenation of Carbodiimides With Homoleptic Alkaline Earth Hexamethyldisilazides

Merle Arrowsmith,^a Mark R. Crimmin,^b Michael S. Hill,^a* Peter B. Hitchcock,^c Sarah L. Lomas,^a Gabriele Kociok-Köhn^a

^aDepartment of Chemistry, University of Bath, Claverton Down, Bath, BA2 7AY, UK. ^bDepartment of Chemistry, Imperial College London, Exhibition Road, South Kensington, London, SW7 2AZ, UK. ^c The Chemistry Laboratory, University of Sussex, Falmer, Brighton, BN1 9QJ, UK.

Email: <u>msh27@bath.ac.uk</u>

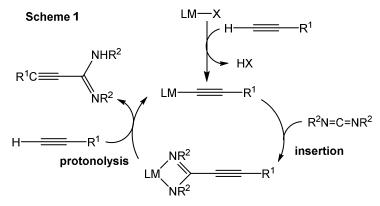
Abstract

The homoleptic alkaline earth hexamethyldislazides, $[M\{N(SiMe_3)_2\}_2(THF)_2]$ (M = Mg 1a; Ca 1b; Sr 1c), have been shown to act as efficient precatalysts for the hydroacetylenation of organic carbodiimides with alkyl- and arylacetylenes. Catalytic activity was observed to increase with the size of the group 2 metal centre employed and to be strongly influenced by the steric properties of the carbodiimide substrate. The intermediate dimeric calcium and strontium bis(amidinate) complexes, $[\{PhC \equiv CC(N^iPr)_2\}_2M]_2$ (M = Ca 2b, Sr 2c), have been isolated and crystallographically characterised. Kinetic studies using the strontium precursor, 1c, provided a reaction rate law independent of [acetylene] but proportional to [carbodiimide]² and inversely proportional to the concentration of the amidine product in solution.

Introduction

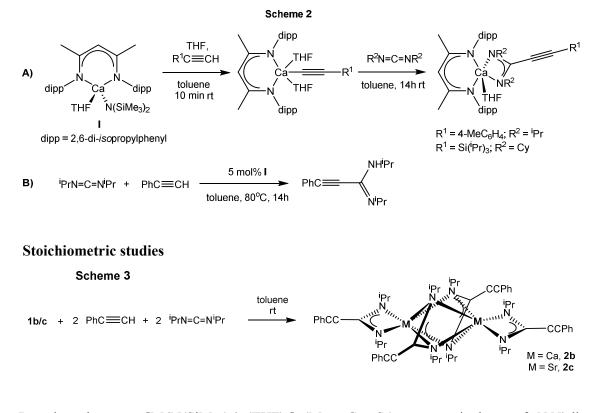
The atom-efficient catalytic formation of carbon-carbon bonds is one of the most actively researched areas of modern small molecule synthesis. While transition metal-based processes continue to dominate the field, recent advances have also seen the emergence of a number of non-redox active d^0 metal complexes whose catalytic activity is based on sequences of σ -bond metathesis and polarised insertion of C=X (X = e.g. CR₂, O, NR) bonds into a reactive M–C bond.¹ Among d^0 organometallic species, acetylide complexes occupy a privileged position owing to their ease of preparation by protonolysis of a metal amide or alkyl precursors with a terminal alkyne. The stoichiometric insertion of polarised multiple bonds

(e.g. CO₂, CS₂, R₂C=O, RN=C=O, RN=C=S, RC=N, RN=C, RN=C=NR) into the M-C bond of rare earth and actinide acetylides is particularly well-documented² and ethynylamidinate complexes, synthesised by insertion of carbodiimides into rare earth acetylides, have found numerous applications in catalysis.³ Several groups have also reported the catalytic hydroacetylenation of carbodiimides using amidocyclopentadienyl-, ethylenebis(indenyl)-, tethered diamido- and tris(pyrazolyl)-stabilized trivalent rare earth amide or alkyl precatalysts as well as homoleptic divalent lanthanide precursors.⁴ The resulting ethynylamidines, which may not be obtained through hydrolysis of metal amidinate precursors due to their sensitivity to hydrolysis.^{4e} have found use as valuable building blocks in the synthesis of more complex organic heterocycles, such as isoxazoles, pyrazoles, pyrrologuinolines and aminoguinolines.⁵ In 2006 Richeson and co-workers reported that the commercially available lithium precursor, $[Li \{N(SiMe_3)_2\}]$, was also an efficient catalyst for this transformation.⁶ In all cases catalysis was shown to proceed via the insertion of a carbodiimide molecule into the metal-acetylide bond of the catalyst to form an intermediate ethynylamidinate complex, followed by protonolysis with acetylene to release the ethynylamidine and regenerate the active metal acetylide species as shown in Scheme 1.



In recent years, we and others have developed a rich catalytic chemistry of the relatively inexpensive and earth-abundant heavier alkaline earth metals (Mg, Ca, Sr, Ba) encompassing an ever-increasing variety of heterofunctionalization, dehydrocoupling and polymerisation reactions.⁷ In 2008 we reported the facile stoichiometric insertion of carbodiimides into the calcium-carbon bonds of heteroleptic β -diketiminato calcium acetylide complexes (Scheme 2A).⁸ The addition of phenylacetylene to *N*,*N'*-di-*iso*propylcarbodiimide was shown to be catalysed by calcium complex I at 80°C in toluene to provide the corresponding *N*,*N'*-di*iso*propyl-2-phenylethynylamidine in quantitative yield (Scheme 2B). In this case, however, NMR spectroscopic analysis showed that the supporting β -diketiminate

ligand was protonated during the reaction as a result of the acidity of the acetylene substrate. In related work Coles has recently demonstrated that the heteroleptic magnesium amidinate complex, $[{MesC(NCy)_2}Mg{N(SiMe_3)_2}(THF)]$ (Mes = 2,4,6-trimethylphenyl, Cy = cyclohexyl), as well as a number of commercially available magnesium reagents, including MgBu₂, $[Mg{N(SiMe_3)_2}_2]_2$, MeMgBr and PhMgBr, may be used to effect the hydroacetylenation of di-*iso*propyl- and dicyclohexylcarbodiimides with a variety of aryl-, alkyl- and trialkylsilylacetylenes.⁹ Herein we report that the series of readily available homoleptic heavier group 2 amide complexes, $[M{N(SiMe_3)_2}_2(THF)_2]$ (M = Mg 1a; Ca 1b; Sr 1c) are efficient precatalysts for the hydroacetylenation of carbodiimides and provide a study of the reaction mechanism using kinetic analysis.



Reactions between $[M{N(SiMe_3)_2}_2(THF)_2]$ (M = Ca, Sr), two equivalents of *N*,*N*'-di*iso*propylcarbodiimide and two equivalents of phenylacetylene in toluene yielded the corresponding alkaline earth bis(*N*,*N*'-di-*iso*propyl-2-phenylethynylamidinate) complexes, **2b** and **2c**, in essentially quantitative yields (Scheme 3). Colourless single crystals of both compounds were obtained from saturated toluene solutions stored at -30° C for 24 hours. Details of the X-ray crystallographic analyses are listed in Table 1 while a selection of bond lengths and angles are provided in Table 2 for comparative purposes. In contrast to Coles' monomeric (THF)-solvated magnesium bis(amidinate) complex,

 $[{PhC=CC(N^{i}Pr)_{2}}_{2}Mg(THF)_{2}]$ (2a),⁹ both the calcium and strontium analogues, 2b and 2c, depicted in Figure 1, crystallise as homoleptic dimers, in which each group 2 centre is coordinated by one terminal bidentate ethynylamidinate ligand and two bridging amidinates. In the case of the larger strontium dication the dimer is centrosymmetric, with the bridging amidinates coordinating to both strontium centres in a (η^2, μ^2) fashion. In contrast, for the smaller calcium dication one of the amidinate ligands bridges in a symmetric (η^2, μ^2) fashion to both metal centres, while the other bridges asymmetrically, coordinating to the sixcoordinate Ca(1) centre through both N(5) and N(6), and to the five-coordinate Ca(2) centre via N(6) only. Several trends can be discerned over the series of homoleptic complexes 2a-**2c.** The metal-nitrogen bond lengths to the terminal ethynylamidinate ligands increase gradually with the size of the metal centre from magnesium in **2a** (ca. 2.17 Å) to strontium in **2c** (ca. 2.53 Å). The N–C–N angles of both the terminal and bridging ligands increase by ca. 2° from **2a** to **2c** in order to accommodate the larger metal centres while the N–M–N bite angles decrease by ca. 5.4° from 2a to 2b and ca. 3.5° from 2b to 2c, in line with the more significant cationic radius increase between magnesium and calcium. The Ca-N bond lengths to the terminal amidinate ligands in complex **2b** [2.367(3)-2.382(2) Å] are significantly shorter than those observed in our previously reported heteroleptic N_{N} '-di-isopropyl-2-ptolylethynylamidinate complex [2.3918(14), 2.4294(14) Å], which may be ascribed to the high steric demands of the β -diketiminate co-ligand in the latter species.⁸ Due to the coordination to both calcium centres the Ca-N bonds of the symmetrically bridging ligand in **2b** are significantly elongated [2.445(3)–2.650(3) Å] while the corresponding N–Ca–N bite angles [ca. 52.5°] are considerably smaller than those of the terminal ligands [ca. 57.3°]. For the asymmetrically bridging ethynylamidinate ligand, the Ca(1)–N(5) [2.361(3) Å] and Ca(2)-N(6) bond lengths [2.404(3) Å] are within the range of those observed for terminal calcium amidinate ligands, whereas the Ca(1)–N(6) bond is lengthened to 2.733(3) Å. A similar symmetric/asymmetric bridging motif has been observed for the related strontium bis(N,N'-di-isopropyl-N",N"-dimethylguanidinate) dimer reported by Cameron and coworkers.¹⁰ Conversely the strontium dimer, **2c**, exhibits two (η^2, μ^2) bridging ligands, in a similar fashion to the analogous strontium bis(N,N',N'',N'')-tetra-isopropylguanidinate) dimer reported by the same authors; in this latter case, however, the Sr-N distances are somewhat longer and the N–Sr–N angles slightly more acute than in 2c due to the higher steric demands of the di-isopropylamido ligand backbone substituents.

Dalton Transactions Accepted Manuscrip

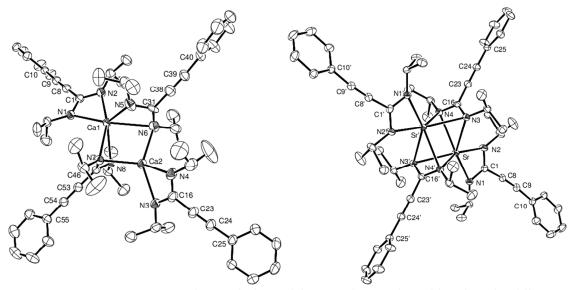


Figure 1. ORTEP representations of the calcium and strontium bis(ethynylamidinate), complexes 2b (left) and 2c (right). Thermal ellipsoids drawn at 30% probability. Hydrogen atoms removed for clarity.

NMR studies of complexes **2b** and **2c** showed that the compounds retain their solidstate nuclearity in solution at room temperature. ¹H and ¹³C NMR spectra for both compounds displayed two distinct sets of resonances for the terminal and bridging ethylnylamidinate ligands at room temperature. Whereas the *iso*propyl ¹H NMR resonances of **2b** were well-defined, those of **2c** remained broad until cooled to 238 K, indicating some fluxional behaviour presumably caused by the greater degree of conformational freedom around the larger strontium centres. The ¹³C resonances of the metallacyclic carbon [**2b** δ 160.4, 158.5 ppm; **2c** δ 158.8, 158.6 ppm] are very similar to that reported for the analogous monomeric magnesium complex.⁹

Attempts to isolate the analogous homoleptic barium *N*,*N'*-di-*iso*propyl-2phenylethynylamidinate by the same route invariably yielded the polymeric mixed bariumpotassium complex, [{PhC=CC(NⁱPr)₂}₃BaK]_n, compound **3**, which was identified by a single crystal X-ray diffraction analysis. The results of this experiment are shown in Figure 2, while details of the analysis and selected bond length and angle data are provided in Tables 1 and 2, respectively. Compound **3** crystallises as a 1-dimensional polymer propagated by η^2 - μ^2 -interactions between alternate barium and potassium centres and the amidinate ligands. While the bimetallic assembly of **3** is unprecedented for an amidinate-based system, the Ba-N bond distances [2.759(2) – 2.897(2) Å] observed within the structure for the Ba-N-K bridging amidinate linkages are significantly elongated in comparison to the terminal Ba-N bonds

-5-

observed in the only previously reported barium amidinate, a 6-coordinate monometallic species containing chelating N,N'-bis(2,6-di-isopropylphenyl)formamidinate ligands [Ba-N 2.685(3) - 2.769(3) Å].¹¹ The structure of compound **3** suggests that the barium bis(hexamethyldisilazide) starting material was heavily contaminated with the $[BaK{N(SiMe_3)_2}_3]$ 'ate' complex and closer analysis of the supposed barium bis(hexamethyldisilazide) starting material revealed a ca. 1:10 ratio of the desired $[Ba{N(SiMe_3)_2}_2(THF)_2]$ and $[BaK{N(SiMe_3)_2}_3],$ the mixture being virtually undistinguishable by NMR spectroscopy from the solvent-free complex, $[Ba{N(SiMe_3)_2}_2]_2$. Repeated attempts with different batches of the barium precursor, obtained by salt metathesis from barium iodide and potassium hexamethyldisilazide in THF, yielded the same result, demonstrating the unreliability of this route for the synthesis of pure $[Ba{N(SiMe_3)_2}_2(THF)_2].$

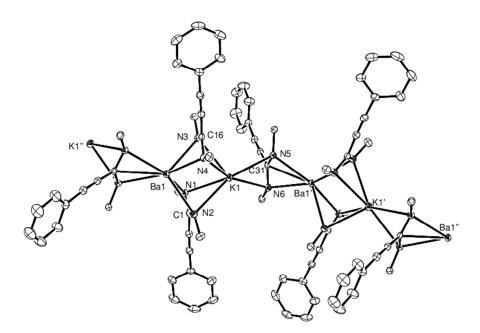


Figure 2. ORTEP representation of polymeric complex **3**. Thermal ellipsoids drawn at 30% probability. Hydrogen atoms and *iso*propyl methyl groups omitted for clarity. Symmetry transformations used to generate equivalent atoms: #1 - x + 1/2, y - 1/2, -z + 1/2, #2 - x + 1/2, y + 1/2, -z + 1/2.

	2b	2c	3	4
Formula	C ₆₀ H ₇₆ Ca ₂ N ₈	$C_{60}H_{76}N_8Sr_2$	C45H57BaKN6	$C_{33}H_{40}N_2 \bullet C_6H_6$
$M_{ m w}$	989.45	1084.53	858.41	542.78
T (K)	173(2)	173(2)	150(2)	150(2)
Crystal system	Triclinic	Monoclinic	Monoclinic	Monoclinic
Space group	$P\overline{1}$	$P2_{1}/c$	C2/c	C2/c
<i>a</i> (Å)	10.8208(3)	12.9424(2)	26.4080(3)	22.5370(2)
<i>b</i> (Å)	16.1524(4)	19.6115(4)	16.4240(2)	12.92390(10)
<i>c</i> (Å)	17.4648(3)	11.7596(3)	21.1240(3)	25.3579(3)
α (°)	96.295(2)	90	90.00	90
eta (°)	94.289(1)	98.832(1)	97.322(1)	115.4780(4)
γ (°)	93.976(1)	90	90.00	90
V (Å ³)	3016.36(12)	2949.43(11)	9087.3(2)	6667.62(11)
Ζ	2	2	8	8
ρ (mg.m ⁻³)	1.09	1.22	1.255	1.081
$\mu (\mathrm{mm}^{-1})$	0.23	1.851	1.001	0.062
θ range (°)	3.53 to 26.05	3.50 to 26.05	3.62 to 27.48	3.560 to 25.096
Reflections measured	42730	39387	92722	48040
Independent reflections	11828	5802	10399	48040
R_{int}	0.0417	0.0612	0.0984	_
Final R_I values $(I > 2\sigma(I))$	0.0716	0.0348	0.0384	0.0645
Final $wR(F^2)$ values $(I > 2\sigma(I))$	0.1857	0.0749	0.0675	0.1364
Final R_1 values (all data)	0.1012	0.0496	0.0799	0.0826
Final $wR(F^2)$ values (all data)	0.2077	0.0807	0.0788	0.1473

Table 1. Details of X-ray crystallographic analyses for compounds 2b, 2c, 3 and 4.

	2b ^a	2c ^b	3 ^c	4
$[M-N]_t$	2.382(2), 2.370(3), 2.371(3), 2.367(3)	2.527(2), 2.551(2)	-	_
[M–N] _{a.b.}	2.361(3), 2.733(3)	-	2.760(2), ^d 2.808(2), ^d 2.759(2), ^d 2.820(2) ^d	-
$[M-N]_{s.b.}$	2.650(3), 2.464(2)	2.751(2), 2.668(2)	2.789(2), ^e 2.897(2) ^e	-
[M'–N] _{<i>a.b.</i>}	3.448(3), 2.404(3)	_	3.178(2), ^d 2.914(2), ^d 2.891(2), ^d 2.955(2) ^d	_
[M'–N] _{s.b.}	2.445(3), 2.602(2)	2.723(2), 2.732(2)	2.936(2), ^e 3.036(2) ^e	_
$[N-C]_t$	1.333(4), 1.327(4) 1.332(4), 1.320(5)	1.335(3), 1.321(3)	_	1.325(3), 1.326(3)
[N-C] _{<i>a.b.</i>}	1.428(5), 1.242(4)	_	1.332(4), ^d 1.331(4) ^d 1.334(4), ^d 1.332(4)	_
[N-C] _{<i>s.b.</i>}	1.324(4), 1.331(4)	1.338(3), 1.334(3)	1.336(3), ^e 1.332(3) ^e	_
$[N-M-N]_t$	57.31(8), 57.27(10)	53.56(6)	-	_
[N–M–N] _{a.b.}	51.84(12)	_	$48.53(7),^{d} 48.46(7)^{d}$	_
$[N-M-N]_{s.b.}$	52.04(8)	49.75(6)	47.38(6) _e	-
$[N-M'-N]_{a.b.}$	40.54(9)	_	$43.86(6)$, ^d $46.11(7)^d$	-
$[N-M'-N]_{s.b.}$	52.83(8)	49.42(6)	44.99(6) ^e	-
$[N-C-N]_t$	117.9(3)	118.9(2)	_	119.3(2)
[N-C-N] _{<i>a.b.</i>}	114.9(3)	_	118.6(2), ^d 118.4(2) ^d	_
[N–C–N] _{s.b.}	115.9(3)	117.2(2)	117.9(2) ^e	_

Table 2. Selected bond lengths (Å) and angles (°) for compounds 2b, 2c, 3 and 4.

^a M/M' = Ca; ^b M/M' = Sr; ^c M = Ba, M' = K; ^d N(1) to N(4); ^e N(5)/N(6); t = terminal; a.b. = asymmetric bridging; s.b. = symmetric bridging.

Catalytic studies

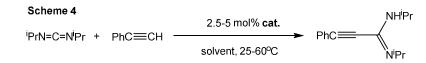


Table 3. Catalyst and solvent screening for the catalytic hydroacetylenation of carbodiimides.

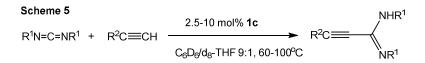
Enter	Entry R^1 R^2	Catalyst	Solvent	Time	Temp	NMR	
Entry \mathbf{R}^{T} \mathbf{R}^{2}	к	(mol%)	Solvent	(h)	(°C)	yield (%) ^a	
1	ⁱ Pr	Ph	1a (5.0)	C_6D_6	24	25	61
2	ⁱ Pr	Ph	1b (5.0)	C_6D_6	24	25	66
3	ⁱ Pr	Ph	1c (5.0)	C_6D_6	24	25	79
4	ⁱ Pr	Ph	$[BaK {N(SiMe_3)_2}_3] (5.0)$	C_6D_6	24	25	89
5	ⁱ Pr	Ph	1c (2.5)	C_6D_6	0.5	25	6
6	ⁱ Pr	Ph	1c (2.5)	C ₆ D ₆ /d ₈ -THF 9:1	0.5	25	28
7	ⁱ Pr	Ph	1c (2.5)	d ₈ -THF	0.5	25	25
8	ⁱ Pr	Ph	1c (2.5)	C ₆ D ₆ /d ₈ -THF 9:1	18	60	93

^a Measured by integration against bis(trimethylsilyl)amine released from catalyst activation.

Complexes 1a-1c (5 mol%) were screened for their efficacy in the catalytic hydroacetylenation of N,N'-di-*iso* propylcarbodiimide with phenylacetylene at room temperature (Scheme 4). The magnesium complex, 1a (Table 3, entry 1), displayed higher activity the than heteroleptic magnesium amidinate complex. [{MesC(NCy)₂}Mg{N(SiMe₃)₂}(THF)], which only provided 44% conversion after 24h at room temperature, with a catalyst loading of 10 mol%.9 NMR yields after 24 hours showed increased conversion with increasing size of the alkaline earth metal dication used (entries 1-3). The barium 'ate' complex, $[BaK{N(SiMe_3)_2}_3]$, displayed even higher activity than the strontium precursor, 1c (entry 4). In subsequent catalytic and mechanistic studies, however, the latter precatalyst was used to provide a more well-defined system. A similar trend of increasing activity with increasing cation size was observed by Zhou and co-workers when comparing the homoleptic rare earth(II) hexamethyldisilazide precatalysts, $[M{N(SiMe_3)_2}_2(THF)_3]$ (M = Sm, Eu, Yb), for the same reaction.^{4c}

In all cases a marked product inhibition effect was observed, as well as an increase in reactivity when performing the reaction in a 9:1 mixture of C_6D_6 and d_8 -THF using the calcium and strontium precatalysts, **1b** and **1c**. Performing the reaction in d_8 -THF alone did not provide any significant improvement in reactivity. Zhou and co-workers have reported similarly improved catalytic activity upon addition of donor THF over a range of rare earth

precatalysts.⁴ In contrast, and as already observed by Coles,⁹ the magnesium-catalysed reaction was significantly impeded by the addition of THF, It is therefore likely that the increased reactivity of **1b** and **1c** in the presence of small amount of THF is the result of the breakup of the bis(ethynylamidinate) dimers, **2b** and **2c**, to form catalytically-active monomeric THF-solvated calcium and strontium bis(amidinates) similar to **2a**.



Entry	\mathbb{R}^1	R^2	cat, mol%	Time (h)	Temp (°C)	NMR yield (%) ^{a, b}
1	ⁱ Pr	Ph	1c 2.5	18	60	93 (98)
2	Су	"	1c 2.5	18	60	94 (99)
3	^t Bu	"	1c 5.0	18	100	84 (94)
4	$2,6^{-i}Pr_2C_6H_3$	"	1c 10.0	48	100	71 (91)
5	¹ Pr	ⁿ Bu	1c 5.0	18	80	72 (82)
6	"	Су	1c 5.0	24	80	73 (83)
7	"	^t Bu	1c 5.0	48	100	79 (89)
8	"	4-MeC ₆ H ₄	1c 2.5	18	60	78 (83)
9	"	CH ₂ NMe ₂	1a 5.0	48	80	77 (87)
10	"	CH ₂ OMe	1a 5.0	48	80	74 (84)

Table 4. Scope of carbodiimide hydroacetylenation in C_6D_6/d_8 -THF 9:1.

^a Measured by integration against bis(trimethylsilyl)amine released from catalyst activation; ^b Yield of free amidine (in parentheses: NMR yield after hydrolysis with a few drops of D₂O).

The substrate scope of the reaction was examined using precatalyst **1c** in a 9:1 mixture of C_6D_6 and d_8 -THF (Scheme 5). As expected, the increase in steric demands of the carbodiimide *N*-substituents caused a drastic drop in reactivity in the order of ⁱPr \approx Cy > ^tBu >> 2,6-ⁱPr₂C₆H₃ (Table 4, entries 1–4) as previously observed by Schwamm and Coles.⁹ It is notable that this is the first report of catalytic hydroacetylenation for highly hindered carbodiimides such as the *tert*-butyl and the 2,6-di-*iso*propylphenyl derivatives. Colourless single crystals of *N*,*N'*-bis(2,6-di-*iso*propylphenyl)-2-phenylethynylamidine, compound **4**, were obtained from the NMR scale reaction in C₆D₆ at 4°C. In contrast to other isolated 2-ethynylamidine compounds, which have been shown to be prone to hydrolysis, the latter compound was air- and moisture-stable, presumably a consequence of the steric shielding provided by the large *N*-aryl groups. Compound **4**, as deduced by a single crystal X-ray

diffraction analysis (Figure 3; details of X-ray analysis and selected bond length and angle data are presented in Tables 1 and 2), crystallises as the *cis* isomer with respect to the C=N bond and forms hydrogen-bonded dimers [N(1')–H(1) 1.95(6), N(2)–H(2') 1.99(7) Å]. Both the C(1)–N(1) and C(1)–N(2) bond lengths [1.325(3) and 1.326(3) Å] are intermediate between formal C–N single and C=N double bonds due to the amino proton being equally disordered over both nitrogen atoms.

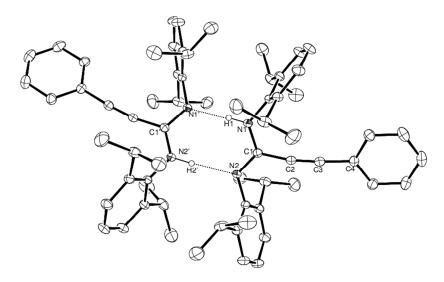


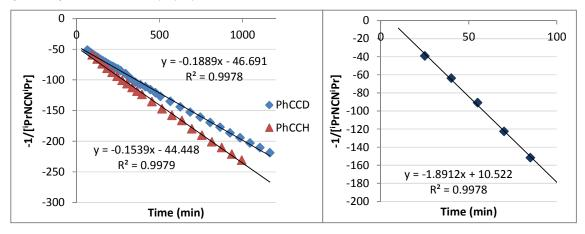
Figure 3. ORTEP representation of the hydroacetylenation product of N,N'-bis(2,6-di*iso*propylphenyl)carbodiimide with phenylacetylene, compound **4**. Thermal ellipsoids drawn at 30% probability. Hydrogen atoms removed for clarity except for the amino proton, H(1) and H(2)'. Hydrogen bonds drawn as dashed bonds.

The catalytic reactions were also found to be sensitive to the nature of the acetylene substituent, with aryl functionalities requiring lower reaction temperatures (entries 1 and 8) than alkyl functionalities (entries 5–7 and 9–10) to reach completion. A significant steric effect of the acetylene functional group was only observed for the largest substrate, *tert*-butylacetylene, which required forcing conditions and long reaction times to achieve good conversions (entry 7). In all catalytic reactions the intermediate strontium bis(ethynylamidinate) complex was observed by ¹H NMR spectroscopy throughout the course of the reaction and remained visible in solution after consumption of all substrates. At this point addition of a few drops of D₂O to the reaction mixture enabled the liberation of two further equivalents of the amidine product per strontium centre (see yields in parentheses in Table 4). The NMR resonances of the intermediate strontium bis(amidinate) complex also

suggested a monomeric species analogous to the magnesium complex, 2a, rather than the dimeric structure of 2c. This is likely the result of the large excess of THF solvent, which stabilizes the monomeric species during catalysis. With donor-functionalised propargyl substrates, such as methylpropargyl ether and 3-(N,N-dimethylamino)-1-propyne, which are known to undergo dimerization in the presence of group 2 bis(amido) precatalysts,¹² competitive acetylene dimerisation and carbodiimide hydroacetylenation were observed when using the calcium and strontium precatalysts, **1b** and **1c**. In contrast the magnesium precursor **1a** yielded the corresponding propargylamidines cleanly at reaction temperatures up to 80° C, above which negligible amounts of the butatriene product were observed (entries 9 and 10). The presence of the potentially coordinating methoxy and dimethylamino moieties also suppressed the reaction rate compared to the analogous reaction with 1-hexyne.

Mechanistic studies

Figure 4. *Left:* 2^{nd} -order kinetic analysis of the NMR scale reaction of phenylacetylene or 1deuterophenylacetylene (0.04 M) and di-*iso*propylcarbodiimide (0.04 M) in 0.5 mL of C₆D₆/d₈-THF 9:1 with 2.5 mol% of **1c** at 60°C. *Right:* 2^{nd} -order kinetic analysis of the reaction of 10 molar equivalents of phenylacetylene (0.4 M) and di-*iso*propylcarbodiimide (0.04 M) in 0.5 mL of C₆D₆/d₈-THF 9:1 with 2.5 mol% of **1c** at 60°C.



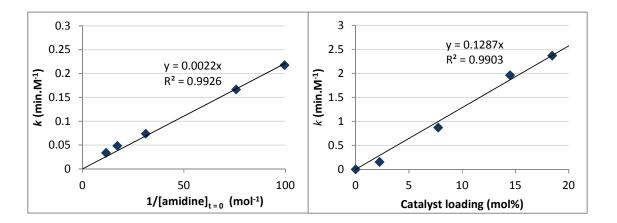
Kinetic analysis of a NMR scale reaction ([PhC=CH] = [ⁱPrN=C=NⁱPr] = 0.04 M, [**1b**] = 8 mM) performed at 60°C revealed *pseudo*-second-order kinetics over a period of three halflives, with an apparent rate constant of $k_H = 0.15 \text{ min.M}^{-1}$. An identical experiment but using 1-deuterophenylacetylene, PhC=CD, yielded an apparent rate constant of $k_D = 0.19 \text{ min.M}^{-1}$,

providing a negligible kinetic isotope effect of 1.23 (Figure 4, left). Protonolysis of the amidinate complex by the acetylene is therefore unlikely to be rate-determining in the catalytic cycle. A further kinetic experiment performed with 10 molar equivalents of phenylacetylene per carbodiimide yielded a *pseudo* second-order reaction in [ⁱPrN=C=NⁱPr] over three half-lives, confirming that phenylacetylene is not involved in the rate-determining step (Figure 4, right). The latter process was, therefore, deduced to be the insertion of the carbodiimide into the strontium acetylide bond. Irrespective of this apparent independence of reaction rate upon $[PhC=CH]_t$ the observed rate constant was observed to experience a 10fold increase under these conditions, from 0.15 to 1.90 min.M⁻¹, suggesting a dependence of reaction rate on the initial concentration of acetylene, [PhC=CH]₀. Conversely performing the reaction in the presence of the amidine product led to a drastic rate decrease. We suggest that this observation is most likely due to competitive protonolysis of the strontium amidinate intermediate by the amidine product itself rather than by the acetylene substrate. A plot of the rate constants versus five different inverse initial amidine concentrations provided a linear correlation (Figure 5, left, see Figure S2 in Supporting Information for corresponding kinetic analyses). Furthermore a series of experiments conducted at increasing catalyst loading while maintaining the substrate concentration at 0.04 M yielded a first-order plot in [1c] (Figure 5, right, see Figure S2 in Supporting Information for corresponding kinetic analyses), supporting the participation of a monomeric THF-supported strontium bis(amidinate) complex, which is present throughout the course of the catalytic reaction (vide supra).

The rate of reaction can thus be expressed as:

$$\frac{d[CDI]}{dt} = -k[RCCH]_0[1c]\frac{[CDI]^2}{[amidine]}$$
(CDI = carbodiimide)

Figure 5. *Left:* Linear correlation between the apparent rate constant k (min.M⁻¹) and $1/[\text{amidine}]_{t=0}$ (mol⁻¹) for kinetic runs performed in 0.5 mL of C₆D₆/d₈-THF 9:1 with 2.5 mol% of **1c** at 60°C. *Right:* Linear correlation between the apparent rate constant k (min.M⁻¹) and catalyst loading (%) using a 0.04 M mixture of phenylacetylene and di*iso*propylcarbodiimide in 0.5 mL of C₆D₆/d₈-THF 9:1 at 60°C.



Conclusion

Simple THF-solvated magnesium, calcium and strontium bis(bis(trimethylsilylamide)) complexes have been assessed as precatalysts for the hydroacetylenation of carbodiimides. The strontium precursor proved to be the most efficient precatalyst, providing good yields of the desired amidines even for the most hindered carbodiimide substrates. Kinetic analyses revealed that carbodiimide insertion provides the rate-limiting step and that the reactions are self-inhibiting. We are currently assessing the use of these amidines as synthons for further group 2 catalysed functionalisation reactions and will report our findings in due course.

Acknowledgement

We thank the EPSRC (UK) for funding.

Electronic Supplementary Information (ESI) available

Full synthetic details and descriptions of the kinetic analysis. CCDC 977402-977405 contain the supplementary crystallographic data for this paper.

References

- ¹ For a selection of recent publications in the field, see: (a) B. T. Guan, B. Wang, M. Nishiura and Z. Hou, *Angew. Chem. Int. Ed.*, 2013, **52**, 4418; (b) J. Oyamada and Z. Hou, *Angew. Chem. Int. Ed.*, 2012, **51**, 12828; (c) B. T. Guan and Z. Hou, *J. Am. Chem. Soc.*, 2011, **133**, 18086; (d) R. Kubiak, I. Prochnow and S. Doye, *Angew. Chem. Int. Ed.*, 2009, **48**, 1153; (e) A. D. Sadow and T. D. Tilley, *J. Am. Chem. Soc.*, 2003, **125**, 7971. For a selection of recent reviews on the subject, see: (f) S. Kobayashi and Y. Yamashita, *Acc. Chem. Res.*, 2011, **44**, 58; (g) K. C. Hultzsch and A. L. Reznichenko, *Catalytic σ-Bond Metathesis*, ed. P. W. Roesky, *Structure and Bonding*, Springer, 2010, **137**, 1; (h) U. Rosenthal, V. V. Burlakov, M. A. Bach and T. Beweries, *Chem. Soc. Rev.*, 2007, **36**, 719; (i) U. Rosenthal, P. Arndt, W. Baumann, V. V. Burlakov and A. Spannenberg, *J. Organometal. Chem.*, 2003, **670**, 84; (j) M. Shibasaki and N. Yoshikawa, *Chem. Rev.*, 2002, **102**, 2187; (k) J. Inanaga, H. Furuno and T. Hayano *Chem. Rev.*, 2002, **102**, 2211.
- ² (a) I. J. Casely, J. W. Ziller and W. J. Evans *Organometallics*, 2011, **30**, 4873; (b) E. M. Matson, P. E. Fanwick and S. C. Bart, *Organometallics*, 2011, **30**, 5753; (c) W. Yi, J. Zhang, M. Li, Z. Chen and X. Zhou, *Inorg. Chem.* 2011, **50**, 11813; (d) M. L. Cole, G. B. Deacon, C. M. Forsyth, P. C. Junk, D. Polo Ceron and J. Wang, *Dalton Trans.*, 2010, **39**, 6732; (e) W. J. Evans, J. R. Walensky and J. W. Ziller, *Organometallics*, 2010, **29**, 945; (f) W. J. Evans, J. R. Walensky, J. W. Ziller and A. L. Rheingold, *Organometallics*, 2009, **28**, 3350; (g) D. Baudry, A. Dormond and A. Hafid, *J. Organometal. Chem.*, 1995, **494**, C22.
- ³ (a) F. T. Edelmann, Chem. Soc. Rev., 2012, 41, 7657; (b) F. T. Edelmann, Homogeneous Catalysis Using Lanthanide Amidinates and Guanidinates, ed. P. W. Roesky, Structure and Bonding, Springer, 2010, 137, 109.
- ⁴ (a) W. Yi, J. Zhang, M. Li, Z. Chen and X. Zhou, *Inorg. Chem.*, 2011, **50**, 11813; (b) Y. Wu, S. Wang, L. Zhang, G. Yang, X. Zhu, Z. Zhou, H. Zhu and S. Wu, *Eur. J. Org. Chem.*, 2010, 326; (c) Z. Du, W. Li, X. Zhu, F. Xu and Q. Shen, *J. Org. Chem.*, 2008, **73**, 8966; (d) S. Zhou, S. Wang, G. Yang, Q. Li, L. Zhang, Z. Yao, Z. Zhou and H.-B. Song, *Organometallics*, 2007, **26**, 3755; (e) W.-X. Zhang, M. Nishiura and Z. Hou, *J. Am. Chem. Soc.*, 2005, **127**, 16788.
- ⁵ (a) G. Himbert, W. Schwickerath and G. Maas, *Lieb. Annal. Chem.*, 1985, 7, 1389; (b) G. Himbert and W. Schwickerath, *Lieb. Annal. Chem.*, 1984, 1, 85; (c) H. Fujita, R. Endo, A. Aoyama and T. Ichii, *Bull. Chem. Soc. Jap.*, 1972, 45, 1846.

- ⁶ T.-G. Ong, J. S. O'Brien, I. Korobkov and D. S. Richeson, *Organometallics*, 2006, 25, 4728.
- ⁷ (a) M. Arrowsmith and M. S. Hill, 'Alkaline Earth Chemistry: Applications in Catalysis', Comprehensive Inorganic Chemistry II. ed. T. Chivers, Elsevier, 2013, 1, 1189; (b) A. G. M. Barrett, M. R. Crimmin, M. S. Hill and P. A. Procopiou, Proc. R. Soc. A, 2010, 466, 927; (c) M. R. Crimmin and M. S. Hill, 'Homogeneous Catalysis with Organometallic Complexes of Group 2', Topics in Organometallic Chemistry, ed. S. Harder, 2013, 45, 191. (d) S. Harder, Chem. Rev., 2010, 110, 3852.
- ⁸ A. G. M. Barrett, M. R. Crimmin, M. S. Hill, P. B. Hitchcock, S. L. Lomas, M. F. Mahon,
 P. A. Procopiou and K. Suntharalingam, *Organometallics*, 2008, 27, 6300.
- ⁹ R. J. Schwamm and M. P. Coles, *Organometallics*, 2013, **32**, 5277.
- ¹⁰ T. M. Cameron, C.-Y. Xu, A. G. Dipasquale and A. L. Rheingold, *Organometallics*, 2008, 27, 1596.
- ¹¹ M. L. Cole and P. C. Junk, New J. Chem., 2005, 29, 135.
- ¹² M. Arrowsmith, M. R. Crimmin, M. S. Hill, S. L. Lomas, D. J. MacDougall and M. F. Mahon, *Organometallics*, 2013, **32**, 4961.