# ChemComm

# **Accepted Manuscript**





This is an *Accepted Manuscript*, which has been through the RSC Publishing peer review process and has been accepted for publication.

*Accepted Manuscripts* are published online shortly after acceptance, which is prior to technical editing, formatting and proof reading. This free service from RSC Publishing allows authors to make their results available to the community, in citable form, before publication of the edited article. This *Accepted Manuscript* will be replaced by the edited and formatted *Advance Article* as soon as this is available.

To cite this manuscript please use its permanent Digital Object Identifier (DOI®), which is identical for all formats of publication.

More information about *Accepted Manuscripts* can be found in the **Information for Authors**.

Please note that technical editing may introduce minor changes to the text and/or graphics contained in the manuscript submitted by the author(s) which may alter content, and that the standard **Terms & Conditions** and the **ethical guidelines** that apply to the journal are still applicable. In no event shall the RSC be held responsible for any errors or omissions in these *Accepted Manuscript* manuscripts or any consequences arising from the use of any information contained in them.

## **RSC**Publishing

www.rsc.org/chemcomm Registered Charity Number 207890 www.rsc.org/xxxxxx

### Communication

#### Hydrogen activation with perfluorinated organoboranes: 1,2,3tris(pentafluorophenyl)-4,5,6,7-tetrafluoro-1-boraindene

Adrian Y. Houghton,<sup>a</sup> Virve A. Karttunen,<sup>b</sup> Warren E. Piers,<sup>\*,a</sup> Heikki M. Tuononen<sup>\*,b</sup>

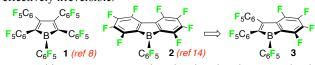
Received (in XXX, XXX) Xth XXXXXXXX 20XX, Accepted Xth XXXXXXXX 20XX 5 DOI: 10.1039/b000000x

The perfluorinatedboraindene 3 was synthesized and fully characterized. Both computational and crystallographic data show that 3 is antiaromatic. Compound 3 was shown to react reversibly with H<sub>2</sub> and to catalyse the hydrogenation of <sup>10</sup> cyclohexene. The mechanism of catalysis was probed experimentally and computationally.

Perfluoroarylboranes are an important class of strong organometallic Lewis acids.<sup>1</sup> Typified by the commercially available and widely employed *tris*-pentafluorophenyl borane, <sup>15</sup> B(C<sub>6</sub>F<sub>5</sub>)<sub>3</sub>,<sup>2, 3</sup> applications range from co-catalysts in olefin polymerization processes<sup>4</sup> to Lewis acid catalysis for organic transformations<sup>5</sup> to surface modification in electronic devices.<sup>6</sup> Lately, they have found utility in "metal-free" bond activation processes,<sup>7</sup> in which the borane acts in concert with a suitable <sup>20</sup> Lewis base to heterolytically cleave or activate a wide range of bonds in small molecules. New additions to the family of

perfluoroboranes are thus of considerable interest.

We recently reported the synthesis of the highly Lewis acidic perfluoroarylborane **1**,<sup>8</sup> which features an antiaromatic <sup>25</sup> borole core<sup>9</sup> in addition to highly electron-withdrawing fluorinated aryl groups. This compound reacts with a variety of small molecules,<sup>10, 11</sup> including dihydrogen (H<sub>2</sub>).<sup>12, 13</sup> In this reaction, dihydrogen is heterolytically cleaved very rapidly by the organoborane alone. Although of fundamental interest, this H<sub>2</sub> <sup>30</sup> activation reaction is of low practical value since the reaction is effectively irreversible.



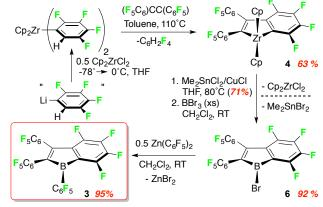
In this context, we sought other boroles that may also be capable of H<sub>2</sub> activation, but potentially allow for H<sub>2</sub> delivery to a <sup>35</sup> substrate. The strong antiaromaticity of **1** is one reason for the large thermodynamic driving force for its reaction with H<sub>2</sub>;<sup>13</sup> we reasoned that tempering this with flanking aromatic rings may be a successful strategy for rendering the reaction with H<sub>2</sub> reversible. Perfluoro-9-phenyl-9-borafluorene<sup>14</sup> **2**, previously prepared in our <sup>40</sup> labs, does not undergo reaction with H<sub>2</sub> under any conditions we have found. Accordingly, we have prepared a conceptual hybrid

of 1 and 2, the perfluoroaryl boraindene 3. Here we report its synthesis, properties and its reversible reaction with  $H_2$ .

The synthesis of **3** was accomplished using a series of <sup>45</sup> transmetalations almost identical to those employed in the synthesis of **1** (Scheme 2).<sup>8</sup> Using known methodology for preparing zirconaindenes,<sup>15</sup> the perfluorinated compound **4** was prepared in good yield by heating  $Cp_2Zr(o-H-C_6F_4)_2$  in the

presence of  $(C_6F_5)CC(C_6F_5)$ .<sup>16</sup> A subsequent CuCl-mediated <sup>50</sup> transmetalation with dimethyltin dichloride generated the stannaindene **5** (not shown) cleanly, which was isolated and converted to the bromo-boraindene **6** with a large excess of BBr<sub>3</sub>. The final step was the transfer of  $C_6F_5$  via  $Zn(C_6F_5)2^{17}$  to give **3** in very good yield. Note that direct reaction of **4** with BBr<sub>3</sub> did <sup>55</sup> generate **6**, but not very cleanly; the extra step allowed for gram

scale syntheses of pure **3**. All compounds were fully characterized, including via X-ray crystallography (see ESI for details).



60 Scheme 1

Compound **3** is a red crystalline solid that, unlike perfluoropentaphenylborole **1**,<sup>8</sup> is readily soluble in most organic solvents. The <sup>19</sup>F NMR spectrum exhibits signals for 13 inequivalent fluorines and a <sup>11</sup>B NMR signal at 62 ppm is

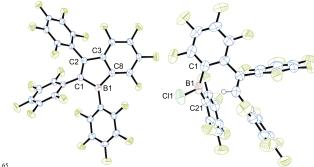


Figure 1: Left: thermal ellipsoid (50%) diagram of **3**. Selected bond lengths (Å) and angles (°): B1-C1 1.575(5), C1-C2 1.353(5), C2-C3 1.483(5), C3-C8 1.415(5), B1-C8 1.553(6); B1-C1-C2 108.3(3), C1-C2-C3 111.1(3), C2-C3-C8 109.9(3) C3-C8-B1 106.8(3), C8-B1-C1 103.5(3). Right: thermal ellipsoid (50%) diagram of **7**. Selected bond lengths (Å) and angles (°): C1-B1 1.559(6), C21-B1 1.552(6), Cl1-B1 1.747(4); C21-B1-C1 123.9(3), C21-B1-Cl1 119.0(3), C1-B1-Cl1-117.1(3).

This journal is © The Royal Society of Chemistry [year]

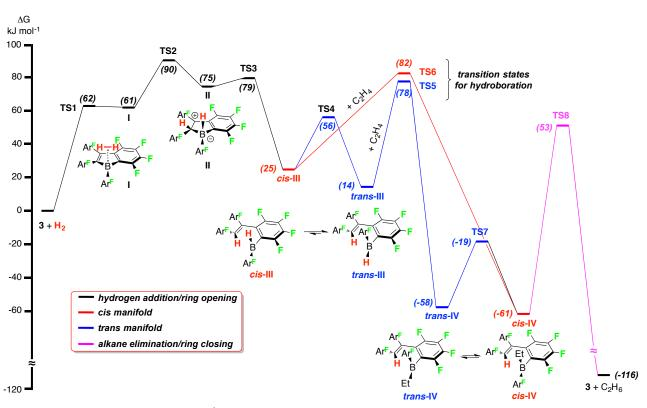
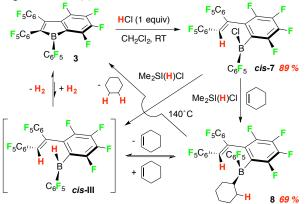


Figure 2: Calculated Gibbs free energies (kJ mol<sup>-1</sup>; PBE1PBE/TZVP level of theory) for the reaction of 1,2,3-*tris*(pentafluorophenyl)-4,5,6,7-tetrafluoro-1boraindene, **3**, with dihydrogen and the subsequent addition of ethylene and elimination of ethane. See ESI for full details.

s intermediate between that of  $1^8$  (66 ppm) and  $2^{14}$  (57 ppm). Crystals suitable for X-ray analysis were obtained from hot hexanes, and the structure is shown on the left in Figure 1. The five-membered boracycle is essentially planar, with a sum of internal angles equal to 539.6°. The bond lengths are indicative of

 $^{10}$  electronic localization, with alternating single-and-double bonds in the five-membered ring. The environment around boron is also planar, with a sum of angles equal to 359.9°C. As in perfluoropentaphenylborole,<sup>8</sup> the C<sub>6</sub>F<sub>5</sub> groups are arranged in a propeller-like array.

The localized bonding in the borole ring of  $\mathbf{3}$  is suggestive of antiaromaticity, a notion supported computationally. The nucleus independent chemical shift at the center of the five membered ring in  $\mathbf{3}$ , NICS(0), is 14.3 at the B3LYP level. The fused six-



#### 20 Scheme 2

membered ring proved to be aromatic with a NICS(0) value of -8.5. As with compound 1, the anti-aromaticity of 3 results in

high Lewis acidity. Using the Gutmann-Beckett parameter,<sup>18, 19</sup> we observed a  $\Delta\delta$  value of 30.1 ppm for **3** binding Et<sub>3</sub>PO in <sup>25</sup> CD<sub>2</sub>Cl<sub>2</sub>, compared to 26.6 for B(C<sub>6</sub>F<sub>5</sub>).<sup>20</sup>

The reaction of boraindene **3** with H<sub>2</sub> was studied experimentally (Scheme 2) and computationally (Figure 2). Based on the chemistry observed for **1**, we anticipated cleavage of a B-C bond to form borane **III**; however, no reaction between <sup>30</sup> **3** and H<sub>2</sub> (ca. 1 atm) was observed at room temperature in toluene-d<sub>8</sub>. Upon heating up to 125°C, a new set of <sup>19</sup>F signals began to slowly emerge, but this process was not clean and did not go to completion. While boraindene **3** is itself thermally stable under these conditions, the product of B-C cleavage by H<sub>2</sub> <sup>35</sup> is apparently prone to decomposition at high temperature.

We thus devised a route to generate borane III at lower temperatures by preparing the chloroborane 7 via the > 95% selective cleavage of the vinyl B-C bond with one equivalent of HCl. Compound 7 was fully characterized, including by X-ray <sup>40</sup> crystallography (Figure 1, right); we refer to it as the *cis* rotomer because of the cisoid relationship between the Cl and H atoms in this structure. Significantly, treatment of 7 with Me<sub>2</sub>Si(H)Cl leads to clean formation of boraindene **3** and H<sub>2</sub> over the course of several hours. Although not detected, borane III is strongly <sup>45</sup> implicated as an intermediate by these observed products.

These observations are consistent with the energetic parameters computed for this reaction and summarized on the left part of Figure 2. Unlike the reaction of H<sub>2</sub> with 1, the addition of H<sub>2</sub> to 3 is moderately endothermic with the calculated  $\Delta G_r^{\circ}$  to 50 *cis*-III being 25 kJ mol<sup>-1</sup>. It is also evident that the initial barrier for H<sub>2</sub> addition (TS2, 90 kJ mol<sup>-1</sup>) is significantly higher than that found previously for the analogous reaction involving 1 (61 kJ mol<sup>-1</sup>). <sup>13</sup> Hence, the thermodynamics favour 3 and H<sub>2</sub> over III. As in the reaction manifold for borole 1, the equilibrium between

100

130

rotomers of **III** is characterized by a reasonably high barrier, and cyclization/ $H_2$  elimination to reform **3** can only occur from *cis*-**III**. Finally, we also note that the addition of  $H_2$  can involve either one of the two intraring B-C bonds of **3**, the transition state for the alternative method.

<sup>5</sup> for the alternative pathway (**TS2b**) being only 7 kJ mol<sup>-1</sup> higher in energy than **TS2** (see ESI). The product from this reaction, *cis*-**IIIb**, is energetically on par with *cis*-**III** (24 vs. 25 kJ mol<sup>-1</sup>).

Having established the viability of borane intermediate III, we reasoned that it might be trapped by an olefin substrate via

- <sup>10</sup> hydroboration;<sup>21, 22</sup> elimination of alkane instead of H<sub>2</sub> from such an alkylborane product would close a catalytic cycle. Computations on the model olefin ethylene showed this to be strongly exothermic (Figure 2, right side), albeit with a rather high barrier for alkane elimination of 114 kJ mol<sup>-1</sup>. Still, the
- <sup>15</sup> transition state for elimination (**TS8**) is well below the highest energy point on the surface (**TS2**) and the transition states for retrohydroboration (**TS5** and **TS6**). For experimental studies, cyclohexene was chosen as a substrate. As shown in Scheme 2, treatment of 7 with silane in the presence of cyclohexene leads
- <sup>20</sup> smoothly to the expected hydroboration product **8**, which was isolated in 69% yield and characterized by NMR spectroscopy and elemental analysis. Significantly, heating solutions of **8** to 140°C leads to elimination of both cyclohexene and cyclohexane, (formed in an  $\approx 6:1$  ratio) and formation of **3** along with other
- <sup>25</sup> species (Figures S17 and S18). This indicates that elimination of alkane from **8** is operative, but that retrohydroboration<sup>22</sup> is strongly competitive (indeed favored) for this substrate, an observation consistent with the detectable amount of  $H_2$  also produced (Figure S17).
- Although the above discussion illustrates the potential for **3** to serve as a metal-free hydrogenation catalyst<sup>23</sup> for olefins, attempts to catalytically hydrogenate cyclohexene using **3** met with only modest success. Using 10 or 20% loadings of **3**, approximately 4-5 turnovers for cyclohexene hydrogenation was
- <sup>35</sup> observed at 140°C in C<sub>6</sub>D<sub>6</sub> under ≈ 5 atm of H<sub>2</sub>. At the lower catalyst loading, the NMR spectral yield of cyclohexane was 54% with about 30% of the cyclohexene unreacted. Complete consumption of cyclohexene was observed at the 20% loading but the yield of cyclohexane was only 70%. A separate
- <sup>40</sup> experiment in which **3** is heated to 140°C with cyclohexene in the absence of  $H_2$  shows that a reaction to an uncharacterized product occurs within 90 minutes; this accounts for most of the missing cyclohexene/cyclohexane. The resonances for this product can also be found in the <sup>19</sup>F NMR spectrum resulting from the heating
- <sup>45</sup> of **8** at this temperature (see Figure S18). Presumably, retrohydroboration leads to **3** and cyclohexene, which react to form this as yet uncharacterized species.

While the catalytic cycle involving ring <sup>115</sup> opening/hydroboration/ring closing is demonstrably viable, it is

- so also possible that the alkyl borane **8** reacts directly with H<sub>2</sub> to liberate alkane in a  $\sigma$  bond metathesis reaction<sup>24</sup> reminiscent of what was proposed for the hydrogenation of various olefins using *bis*-pentafluorophenylborane (HB(C<sub>6</sub>F<sub>5</sub>)<sub>2</sub>,<sup>21</sup> Piers' borane).<sup>25</sup> We cannot eliminate this possibility at this stage, but note that the
- ss computed energies for the transition states for the reaction of H<sub>2</sub> with *cis*-IV and *trans*-IV (to eliminate ethane and generate III) lie at 65 and 71 kJ mol<sup>-1</sup>, respectively, on the energy scale of Figure 2 (**TS9** and **TS10**, see ESI). Thus, the bimolecular  $\sigma$  bond metathesis reaction faces a higher barrier than unimoleculer direct energy for
- 60 elimination of alkane, but is likely a competitive pathway for alkane liberation.

In summary, we report here the synthesis of a new perfluorinated organoborane, the triphenylboraindene **3** and show both experimentally and computationally that its reaction with  $H_2$  is represented and are experimentally and computationally that its reaction with  $H_2$ 

65 is reversible and endergonic. Consequently, and in contrast to the

related borole 1,  $H_2$  addition is reversible and a pathway for delivery of  $H_2$  to the olefinic substrate cyclohexene has been identified. We have experimental and computational evidence that a novel ring-opening/ring-closing sequence for the 70 hydrogenation of cyclohexene is viable, but side reactions of substrate with catalyst limit the turnovers of the reaction; alternate paths<sup>25</sup> are also plausible. Substrate scope using **3** is somewhat limited by its reactivity towards olefinic functions in the absence of  $H_2$ , and so modifications to the structure of **3** to 75 improve catalyst performance are underway. Nevertheless, the current work demonstrates a novel catalytic path for metal-free olefin hydrogenation.

#### Notes and references

<sup>a</sup> Department of Chemistry, University of Calgary, 2500 University Drive

- <sup>80</sup> NW, Calgary, Alberta, Canada T2N 1N4. E-mail: wpiers@ucalgary.ca <sup>b</sup> Department of Chemistry, University of Jyväskylä, P.O. Box 35, FI-
- 40014, Jyväskylä, Finland. E-mail: heikki.m.tuononen@jyu.fi † Electronic Supplementary Information (ESI) available: text and Figures giving further experimental and spectrocopic details and full details on
- ss the computational work. CCDC 956378 956383 (*bis*(2,3,4,5-tetrafluorophenyl)zirconocene and **3-7**. See DOI: 10.1039/b000000x/
- 1. W. E. Piers, in *Adv. Organomet. Chem.*, Academic Press, 2004, vol. Volume 52, pp. 1-76.
- 90 2. W. E. Piers and T. Chivers, Chem. Soc. Rev., 1997, 26, 345-354.
  - 3. G. Erker, *Dalton Trans.*, 2005, 1883-1890. 4 E. Y.-X. Chen and T. J. Marks. *Chem. Re*.
    - E. Y.-X. Chen and T. J. Marks, *Chem. Rev.*, 2000, **100**, 1391-1434.
- 95 5. K. Ishihara and H. Yamamoto, Eur. J. Org. Chem., 1999, 1999, 527-538.
  - W. Huang, K. Besar, R. LeCover, A. M. Rule, P. N. Breysse and H. E. Katz, J. Am. Chem. Soc., 2012, 134, 14650-14653.
  - 7. D. W. Stephan and G. Erker, *Angew. Chem. Int. Ed.*, 2010, **49**, 46-76.
  - C. Fan, W. E. Piers and M. Parvez, Angew. Chem. Int. Ed., 2009, 48, 2955-2958.
  - 9. H. Braunschweig and T. Kupfer, *Chem. Commun.*, 2011, **47**, 10903-10914.
- 105 10. C. Fan, W. E. Piers, M. Parvez and R. McDonald, Organometallics, 2010, 29, 5132-5139.
  - A. Fukazawa, J. L. Dutton, C. Fan, L. G. Mercier, A. Y. Houghton, Q. Wu, W. E. Piers and M. Parvez, *Chemical Science*, 2012, 3, 1814-1818.
- 110 12. C. Fan, L. G. Mercier, W. E. Piers, H. M. Tuononen and M. Parvez, J. Am. Chem. Soc., 2010, **132**, 9604-9606.
  - A. Y. Houghton, V. A. Karttunen, C. Fan, W. E. Piers and H. M. Tuononen, J. Am. Chem. Soc., 2012, 135, 941-947.
  - P. A. Chase, W. E. Piers and B. O. Patrick, J. Am. Chem. Soc., 2000, 122, 12911-12912.
  - S.-B. Choi, P. Boudjouk and K. Qin, *Organometallics*, 2000, 19, 1806-1809.
  - 16. J. M. Birchall, F. L. Bowden, R. N. Haszeldine and A. B. P. Lever, J. Chem. Soc. A, 1967, 747-753.
- Y. Sun, W. E. Piers and M. Parvez, Can. J. Chem., 1998, 76, 513-517.
  - M. A. Beckett, D. S. Brassington, S. J. Coles and M. B. Hursthouse, *Inorg. Chem. Commun.*, 2000, **3**, 530-533.
  - 19. V. Gutmann, *Coord. Chem. Rev.*, 1976, **18**, 225-255.
- 125 20. M. Ullrich, A. J. Lough and D. W. Stephan, J. Am. Chem. Soc., 2008, **131**, 52-53.
  - D. J. Parks, R. E. von H. Spence and W. E. Piers, *Angew. Chem. Int. Ed.*, 1995, 34, 809-811.
  - D. J. Parks, W. E. Piers and G. P. A. Yap, Organometallics, 1998, 17, 5492-5503.
  - K. Chernichenko, Á. Madarász, I. Pápai, M. Nieger, M. Leskelä and T. Repo, *Nature Chem.*, 2013, 5, 718-723.
  - G. I. Nikonov, S. F. Vyboishchikov and O. G. Shirobokov, J. Am. Chem. Soc., 2012, 134, 5488-5491.

25. Y. Wang, W. Chen, Z. Lu, Z. H. Li and H. Wang, *Angew. Chem. Int. Ed.*, 2013, **52**, 7496-7499.

4 | Journal Name, [year], [vol], 00-00