Chemical Science



EDGE ARTICLE

View Article Online
View Journal | View Issue



Cite this: Chem. Sci., 2022, 13, 8791

d All publication charges for this article have been paid for by the Royal Society of Chemistry

Received 11th April 2022 Accepted 6th June 2022

DOI: 10.1039/d2sc02072f

rsc.li/chemical-science

Supramolecular encapsulation of redox-active monomers to enable free-radical polymerisation†

Extended polymeric structures based on redox-active species are of great interest in emerging technologies related to energy conversion and storage. However, redox-active monomers tend to inhibit radical polymerisation processes and hence, increase polydispersity and reduce the average molecular weight of the resultant polymers. Here, we demonstrate that styrenic viologens, which do not undergo radical polymerisation effectively on their own, can be readily copolymerised in the presence of cucurbit[n]uril (CB[n]) macrocycles. The presented strategy relies on pre-encapsulation of the viologen monomers within the molecular cavities of the CB[n] macrocycle. Upon polymerisation, the molecular weight of the resultant polymer was found to be an order of magnitude higher and the polydispersity reduced 5-fold. The mechanism responsible for this enhancement was unveiled through comprehensive spectroscopic and electrochemical studies. A combination of solubilisation/stabilisation of reduced viologen species as well as protection of the parent viologens against reduction gives rise to the higher molar masses and reduced polydispersities. The presented study highlights the potential of CB[n]-based host-guest chemistry to control both the redox behavior of monomers as well as the kinetics of their radical polymerisation, which will open up new opportunities across myriad fields.

Polyviologens are redox-active polymers based on N-substituted bipyridinium derivatives which have emerged as promising materials for energy conversion and storage. 1-5 Their physicochemical properties can be adjusted through copolymerisation of the redox-active viologen monomers. 6-8 The resultant materials are stable, water soluble and exhibit fast electron transfer kinetics. Polyviologens have been commonly fabricated through step-growth polymerisation in linear and dendritic architectures, 9-13 as supramolecular polymers, 14-16 networks, 6,17,18 and covalent organic frameworks. 19,20 Alternatively, anionic/cationic or metathesis-based polymerisations are used to avoid interference of radical-stabilising monomers with the radical initiators, however, these techniques are highly water- and/or oxygensensitive.21,22 When free-radical polymerisation (FRP) is conducted in the presence of viologen species, its reduction can cause a depletion of active radicals and thus disruption of the polymerisation process. Despite varying solvents, comonomers and initiator loadings, the direct FRP of viologen-containing monomers remains therefore limited to molar masses of 30 kDa. 23-25 Accessing higher molar masses has been possible via post-polymerisation modification,26-28 which has impacted the

electrochemical properties of the resultant materials.^{29,30} Alternative strategies to access higher molar masses of redox-active polymers and control their polymerisation are highly desirable.

Incorporation of quarrhitcheril (CREAL) magracules have

Incorporation of cucurbit[n]uril (CB[n]) macrocycles have lead to a variety of functional materials through host-guest chemistry.³¹⁻³⁴ Moreover, the redox chemistry of viologens can be modulated through complexation with CB[n].³⁵⁻³⁸ Specifically, CB[n] (n=7, 8) can tune the redox potential of pristine viologens and efficiently sequester monoreduced viologen radical cations, avoiding precipitation in aqueous environments. Further to this, we recently demonstrated that the viologen radical cation is stabilised by -20 kcal mol⁻¹ when encapsulated in CB[7].³⁹

Consequently, we envisioned that incorporating CB[n]s as additives prior to polymerisation could (i) overcome current limits in accessible molar masses, (ii) increase control over FRP of viologen-based monomers through encapsulation and (iii) enable separation of radical species avoiding aggregation.

Here, we demonstrate a new approach to control FRP of redox-active monomers leading to high molar masses and decreased dispersity of the resultant polymers. In absence of CB[n], co-polymerisation of the N-styryl-N-phenyl viologen monomer $\mathbf{1}^{2+}$ and N,N-dimethylacrylamide (DMAAm) only occurs at high initiator loadings (>0.5 mol%, Fig. 1a), leading to low molecular weights and high polydispersity. Using our synthetic approach, $\mathbf{1}^{2+}$ is efficiently copolymerised with DMAAm in the presence of CB[n] (n = 7, 8) macrocycles

Melville Laboratory for Polymer Synthesis, Yusuf Hamied Department of Chemistry, University of Cambridge, Lensfield Road, Cambridge CB2 1EW, UK. E-mail: oas23@cam.ac.uk

† Electronic supplementary information (ESI) available. See https://doi.org/10.1039/d2sc02072f

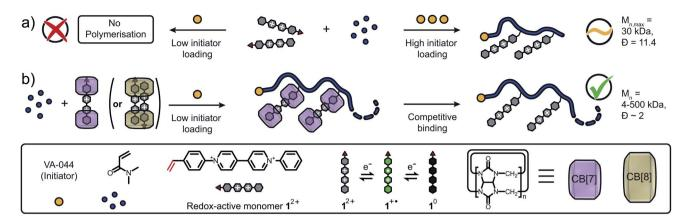


Fig. 1 Schematic representation of the investigated polymerisation. (a) Conventional free radical polymerisation either completely fails to copolymerise redox-active monomers (low initiator loading) or delivers copolymers with limited molar masses and high dispersities (high initiator loading). (b) CB[n]-mediated protection suppresses interference of viologen monomers with radicals formed through the initiation process facilitating copolymerisation. The molar mass of the resulting copolymers is readily tunable via the amount of present CB[n] macrocycles and the CB[n] is post-synthetically removed via competitive binding to yield the final copolymer with desired molar mass. Cl⁻ counter-ions are omitted for clarity.

resulting in control of the polymer molar mass across a broad range, 4–500 kDa (Fig. 1b). Finally, CB[n] are successfully removed from the polymer *via* competitive host–guest binding and dialysis. Spectroscopic and electrochemical studies revealed that solubilisation/stabilisation of the reduced species and/or shielding of the redox-active monomers from electron transfer processes was responsible for this enhancement.

Recent studies on symmetric aryl viologens demonstrated 2:2 binding modes with CB[8] and high binding constants (up to $K_{\rm a} \sim 10^{11}~{\rm M}^{-2}$). Moreover, incorporation of polymerisable vinyl moieties, in combination with the relatively static structure of their CB[n] host-guest complexes, was postulated to allow polymerisation without unfavorable side reactions. The asymmetric N-styryl-N'-phenyl viologen monomer 1²⁺ prepared for this study (Fig. S1a and S2-S13†) displays a linear geometry and was predicted to bind CB[n] (n = 7, 8) in a 2:1 and 2:2 binding fashion (Fig. S1b†). 40,42 Binding modes between CB[n] (n = 7, 8) and 1²⁺ were investigated through titration experiments (¹H NMR and ITC) which confirmed the formation of $1 \cdot (CB[7])_2$ and (1)₂·(CB[8])₂ (see Fig. S25 and S26†). ¹H NMR titration of CB[7] with 12+ demonstrates encapsulation of both aryl moieties (including the vinyl group) through upfield chemical shifts of the respective signals (Fig. 2a). Similar upfield shifts were observed for CB[8] (Fig. 2c). Different para-aryl substituents (vinyl vs. hydrogen) resulted in either head-to-tail or head-to-head (1)₂·(CB[8])₂ dimers (Fig. S1b and S26†), a previously reported phenomenon. 43 Nonetheless, the reversible nature of the complex renders the vinyl group temporarily available for copolymerisation. In the presence of CB[8], 1²⁺ yields polymer molar masses of up to 500 kDa as its complexation is more robust. ITC data confirmed binding stoichiometry, with binding constants of $K_a = 2.64 \times 10^6 \text{ M}^{-1} \text{ for } 1 \cdot (\text{CB[7]})_2 \text{ and } K_a = 9.02 \times 10^{10} \text{ M}^{-2} \text{ for }$ $(1)_2 \cdot (CB[8])_2$ (Table S2, Fig. S29a and b†).

The free radical copolymerisation of $\mathbf{1}^{2^+}$ and DMAAm ([M] = 2 M), in the absence of CB[n], was based on optimised DMAAm homopolymerisations (Fig. S14 and S15†) and full

conversion was confirmed by 1 H NMR spectroscopy (Table S1 and Fig. S16†). $\mathbf{1}^{2^+}$ was maintained at 1 mol% relative to DMAAm and by varying the radical initiator concentration molar masses of up to 30 kDa with broad dispersities (D=11.4) were obtained (Fig. S17†). Lower initiator concentrations (<0.25 mol%) limited polymerisation ($M_{\rm n}=3.7$ kDa) and size exclusion chromatography elution peaks exhibited extensive tailing, suggesting that $\mathbf{1}^{2^+}$ engages in radical transfer processes.

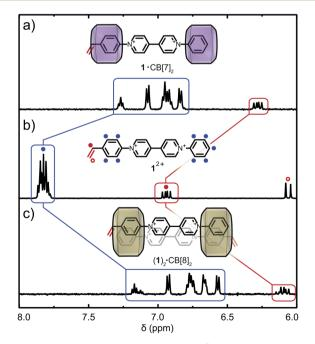


Fig. 2 Supramolecular complexation of 1^{2+} and CB[n]. 1 H NMR spectra of 1^{2+} at (a) $\chi_{\text{CB[7]}}=2$, (b) $\chi_{\text{CB[}n]}=0$ and (c) $\chi_{\text{CB[8]}}=1$ in D₂O. Cl $^-$ counter-ions are omitted for clarity.

Edge Article Chemical Science

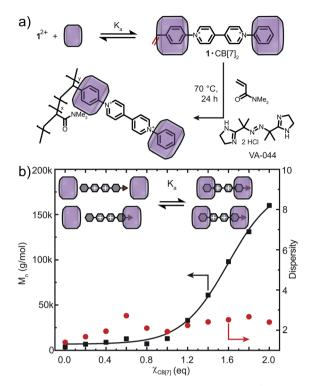


Fig. 3 (a) In situ copolymerisation of DMAAm with 1^{2^+} and CB[7]. (b) Molar mass and dispersity vs. amount of CB[7] in the system. Fitted curve is drawn to guide the eye. Cl $^-$ counter-ions are omitted for clarity.

To verify our hypothesis that CB[n] macrocycles can modulate the redox behavior of $\mathbf{1}^{2+}$, FRP of $\mathbf{1}^{2+}$ and DMAAm was conducted with varying amounts of CB[n] (n=7,8) (Fig. 3, S18 and S20†). Full conversion of all monomers including their successful incorporation into the polymer was verified via ¹H NMR spectroscopy and SEC (Fig. S18 and S21–S23†). Using CB[7], the molar mass of the copolymers was tunable between $M_n=3.7$ –160 kDa (Fig. 3b and S21a†). Importantly, in the presence of CB[8], a broad range of molar masses $M_n=3.7$ –500 kDa were accessible for $0 < \chi_{CB[8]} < 1.2$ (Fig. S20 and S21b†). Increasing the CB[n] (n=7,8) concentration caused dispersity values to converge to D=2.2 ($\chi_{CB[8]}=1.2$, χ is the ratio of CB[n] to the redox-active monomer, Fig. S20†). The copolymers were purified by addition of adamantylamine (competitive binder) prior to dialysis to deliver CB[n]-free redox-active copolymers (Fig. S23†).

The range of molar masses obtainable through addition of CB[n] (n=7,8) correlated with the measured K_a (Fig. 3b and S20†). Binding of $\mathbf{1}^{2+}$ to CB[8] was stronger and therefore lower concentrations of CB[8] were required to shift the binding equilibrium and mitigate disruption of the polymerisation. Dispersity values reached a maximum at $\chi_{CB[7]}=0.6$ or $\chi_{CB[8]}=0.3$, suggesting $\mathbf{1}^{++}$ is only partially encapsulated. Consequently, higher CB[n] concentrations can enable FRP with lower initiator concentrations (0.10 mol%, Fig. S19†), which demonstrates the major role of complexation to modulate electron accepting properties of $\mathbf{1}^{2+}$.

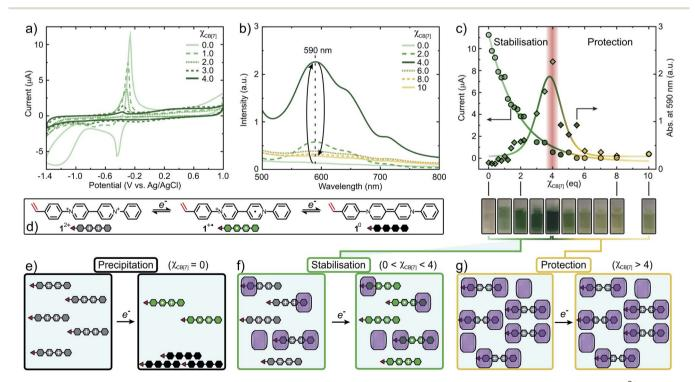


Fig. 4 Mechanism of the CB[n]-mediated (n=7, 8) strategy for the controlled copolymerisation of redox-active monomer $\mathbf{1}^{2+}$. (a) Cyclic voltammogram with varying amounts of CB[7]. (b) UV-Vis titration of $\mathbf{1}^{2+}$ with varying amounts of CB[7]. (c) Intensity decay of the oxidation peak at -0.27 V and change in absorption maximum of $\mathbf{1}^{+}$ at 590 nm vs. $\chi_{CB[7]}$. (d) Electron transfer processes of $\mathbf{1}^{2+}$ to generate $\mathbf{1}^{+}$ and $\mathbf{1}^{0}$. (e) Reduction of $\mathbf{1}^{2+}$ resulting in precipitation of $\mathbf{1}^{0}$. (f) Stabilisation of $\mathbf{1}^{+}$ through encapsulation with CB[7]. (g) Protection of $\mathbf{1}^{2+}$ from redox processes through CB[7]-mediated encapsulation.

The redox-active monomer $\mathbf{1}^{2^+}$ can engage with propagating primary radicals (P_m ·) to either be incorporated into the growing polymer chain (P_m - $\mathbf{1}^{2^{++}}$) or to abstract an electron deactivating it (P_m). This deactivation likely occurs through oxidative termination producing $\mathbf{1}^{++}$ (energetic sink), inactive oligoand/or polymer chains (P_m) and a proton H^+ , causing retardation of the overall polymerisation. Oxidative terminations have been previously observed in aqueous polymerisations of methyl methacrylate, styrenes and acrylonitriles that make use of redox initiator systems. Another example by Das *et al.* investigated the use of methylene blue as a retarder, with the primary radical being transferred to a methylene blue electron acceptor *via* oxidative termination, altogether supporting the outlined mechanism of our system (extended discussion see ESI, Section 1.4^{+}).

The process of retardation can, however, be successfully suppressed, when monomer $\mathbf{1}^{2^+}$ is encapsulated within CB[n] macrocycles. Herein the formation of $\mathbf{1} \cdot (CB[7])_2$ or $(\mathbf{1})_2 \cdot (CB[8])_2$ results in shielding of the redox-active component of $\mathbf{1}^{2^+}$ from other radicals within the system, hampering other electron transfer reactions. This inhibits termination and results in extended polymerisation processes leading to higher molar mass polymers through mitigation of radical transfer reactions. Moreover, suppressing the formation of $\mathbf{1}^{+\cdot}$ through supramolecular encapsulation minimises both π and σ dimerisation of the emerging viologen radical species, 39 preventing any further reactions that could impact the molar mass or polydispersity of the resulting polymers.

Cyclic voltammetry (CV) and UV-Vis titration experiments were conducted to provide insight into the impact of CB[n] on the redox behavior and control over FRP of $\mathbf{1}^{2+}$. Excess of CB[n] (n = 7, 8) towards $\mathbf{1}^{2+}$ resulted in a complete suppression of electron transfer processes (Fig. S31 and S32†). Initially, 1²⁺ shows a quasi-reversible reduction wave at -0.44 V forming 1⁺ (Fig. 4a). Increasing $\chi_{CB[7]}$, this reduction peak decreases and shifts towards more negative potentials (-0.51 V, $\chi_{CB[7]} = 1$) accompanied by the formation of $1^{2+} \cdot (CB[7])_1$. A second cathodic peak emerges at -0.75 V due to the increased formation of $\mathbf{1}^{2+}\cdot(CB[7])_2$. At $\chi_{CB[7]}=2$, this peak shifts to -0.80 V, where it reaches maximum intensity, once $\mathbf{1}^{2+} \cdot (CB[7])_2$ is the dominating species in solution. When $2 < \chi_{CB[7]} < 4$, the intensity of the reduction peak decreases and the complexation equilibrium is shifted towards the bound state, complete suppression of the reduction peak occurs at $\chi_{CB[7]} = 4$. Similarly, the oxidation wave intensity is reduced by 95% at $\chi_{CB[7]} = 4$ causing suppression of potential oxidative radical transfer processes (Fig. 4c).

The concentration of $\mathbf{1}^{+}$ can be monitored using UV-Vis (Fig. 4b and S34†).⁴⁹ Absorbance at 590 nm (λ_{max}) vs. $\chi_{CB[7]}$ was plotted and the concentration of $\mathbf{1}^{+}$ increases, reaching a maximum at $\chi_{CB[7]} = 4$ (Fig. 4c). When $\chi_{CB[7]} > 4$, a decrease in concentration of $\mathbf{1}^{+}$ was observed. We postulate the following mechanism: at $\chi_{CB[7]} = 0$, $\mathbf{1}^{2+}$ is reduced to produce high concentrations of $\mathbf{1}^{+}$ that partially disproportionates to form $\mathbf{1}^{0}$, which precipitates (Fig. 4e and S34†). When $0 < \chi_{CB[7]} < 4$, increasing amounts of green $\mathbf{1}^{+}$ are stabilised through encapsulation within CB[7] suppressing disproportionation (Fig. 4c

(cuvette pictures), Fig. 4f). For $\chi_{CB[7]} > 4$, $\mathbf{1}^{2^+}$ is protected from reduction through encapsulation (Fig. 4g).

To further demonstrate applicability of this strategy, we chose another viologen-based monomer 22+ for copolymerisation (Fig. 5a). As opposed to 1^{2+} , CB binds predominantly to the styryl moiety of 2²⁺ (Fig. S27 and S28†).⁵⁰ ITC data showed that 2²⁺ binds CB[7] in a 1:1 fashion with a binding affinity of $K_a = 2.32 \times 10^6 \,\mathrm{M}^{-1}$ (Fig. S30 and Table S2†). Monomer 2^{2+} was also analysed via CV and showed three reversible reduction waves at -0.91 V, -0.61 V (viologen) and 0.40 V (styrene). Similar to $\mathbf{1}^{2+}$, excess CB[7] selectively protects the molecule from redox processes, while the vinyl moiety remains accessible (Fig. 5a, S33c and d†). For CB[8], only partial suppression of electron transfer processes was observed (Fig. S33e and f†). We therefore chose CB [7] as an additive to increase control over FRP of 2^{2+} (Fig. 5b). Copolymerisation of 2^{2+} (1 mol%) and DMAAm ([M] = 2 M) at $\chi_{CB[7]} = 0$ resulted in $M_n = 28$ kDa. When $\chi_{CB[7]} = 0.1$, 0.2 or 0.3, $M_{\rm p}$ increased gradually from 124 to 230 and 313 kDa, respectively, demonstrating the potential of this strategy for FRP of redoxactive monomers. Higher percentages of CB[7] led to copolymers with presumably higher molar masses causing a drastic decrease in solubility that prevented further analysis.

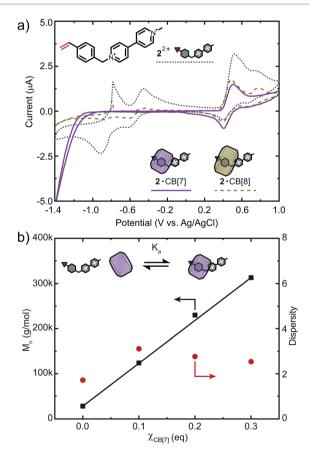


Fig. 5 (a) Cyclic voltammogram of viologen-containing monomer 2^{2+} and its complexation with CB[n] (n=7, 8) at a concentration of 1 mM using a scan rate of 10 mV s⁻¹ in 0.1 mM NaCl solution. (b) Molar mass and dispersity of 2^{2+} -containing copolymers vs. equivalents of CB[7]. Cl⁻ counter-ions are omitted for clarity.

Edge Article Chemical Science

Investigations on a broader spectrum of such copolymers, including those with higher contents of 2²⁺ are currently ongoing.

In conclusion, we report a supramolecular strategy to induce control over the free radical polymerisation of redox-active building blocks, unlocking high molar masses and reducing polydispersity of the resulting polymers. Through the use of CB[n] macrocycles (n = 7, 8) for the copolymerisation of styrenic viologen 1²⁺, a broad range of molar masses between 3.7-500 kDa becomes accessible. Our mechanistic investigations elucidated that the redox behavior of monomer $\mathbf{1}^{2+}$ is dominated by either CB[n]-mediated stabilisation of monoradical cationic species or protection of the encapsulated pyridinium species from reduction. In the stabilisation regime ($\chi_{CB[7]} < 4$), $\mathbf{1}^{2+}$ is reduced to form the radical cation 1⁺⁺, which is subsequently stabilised through CB[7] encapsulation. Upon reaching a critical concentration of CB[7] ($\chi_{CB[7]} > 4$), the system enters a protectiondominated regime, where reduction of 12+ is suppressed and the concentration of 1⁺ diminishes. The resulting copolymers can be purified by use of a competitive binder to remove CB[n]macrocycles from the product. This strategy was successfully translated to a structurally different redox-active monomer that suffered similar limitations. We believe that the reported strategy of copolymerisation of redox-active monomers will open new avenues in the synthesis of functional materials for energy conversion and storage as well as for applications in electrochromic devices and (nano)electronics.

Data availability

Data for this paper, including NMR, UV-Vis, CV and ITC are available at https://doi.org/10.17863/CAM.85780.

Author contributions

Conceptualization: SM, KS, MO, OAS data curation: SM, KS, ZH, OAS formal analysis: SM, KS, ZH, OAS funding acquisition: OAS supervision: OAS writing - original draft: SM, KS, ZH writing review & editing: SM, KS, OAS.

Conflicts of interest

There are no conflicts to declare.

Acknowledgements

S. M. thanks the Newton International Fellowship. K. S., Z. H. & O. A. S. thank EPSRC Programme Grant NOtCH (EP/L027151/1) for financial support. Z. H. and O. A. S. acknowledge ERC CoG grant CAM RIG (726470).

References

- 1 K. Koshika, N. Chikushi, N. Sano, K. Oyaizu and H. Nishide, Green Chem., 2010, 12, 1573-1575.
- 2 M. Burgess, J. S. Moore and J. Rodríguez-López, Acc. Chem. Res., 2016, 49, 2649-2657.
- 3 J. Kim, J. H. Kim and K. Ariga, Joule, 2017, 1, 739-768.

- Madasamy, D. Velayutham, V. Suryanarayanan, M. Kathiresan and K.-C. Ho, J. Mater. Chem. C, 2019, 7, 4622-4637.
- 5 Y. Y. Lai, X. Li and Y. Zhu, ACS Appl. Polym. Mater., 2020, 2,
- 6 N. Sano, W. Tomita, S. Hara, C.-M. Min, J.-S. Lee, K. Oyaizu and H. Nishide, ACS Appl. Mater. Interfaces, 2013, 5, 1355-
- 7 S. Sen, J. Saraidaridis, S. Y. Kim and G. T. R. Palmore, ACS Appl. Mater. Interfaces, 2013, 5, 7825-7830.
- 8 S. Muench, A. Wild, C. Friebe, B. Häupler, T. Janoschka and U. S. Schubert, Chem. Rev., 2016, 116, 9438-9484.
- 9 L. A. Godínez, R. Castro and A. E. Kaifer, Langmuir, 1996, 12, 5087-5092.
- 10 J. B. Stepp and J. Schlenoff, J. Electrochem. Soc., 1997, 144, L155-L158.
- 11 C. Ronconi, J. F. Stoddart, V. Balzani, M. Baroncini, P. Ceroni, C. Giansante and M. Venturi, Chem.-Eur. J., 2008, 14, 8365-8373.
- 12 Y. Takahashi, N. Hayashi, K. Oyaizu, K. Honda and H. Nishide, Polym. J., 2008, 40, 763-767.
- 13 Y. Wang, M. Frasconi, W.-G. Liu, Z. Liu, A. A. Sarjeant, M. S. Nassar, Y. Y. Botros, W. A. Goddard and J. F. Stoddart, J. Am. Chem. Soc., 2015, 137, 876-885.
- 14 T. Ogoshi, Y. Nishida, T.-a. Yamagishi and Y. Nakamoto, Macromolecules, 2010, 43, 7068-7072.
- 15 X. Ji, S. Dong, P. Wei, D. Xia and F. Huang, Adv. Mater., 2013, 25, 5725-5729.
- 16 S. Dong, B. Zheng, F. Wang and F. Huang, Acc. Chem. Res., 2014, 47, 1982-1994.
- 17 F. Amir, K. P. Liles, A. O. Delawder, N. D. Colley, M. S. Palmquist, H. R. Linder, S. A. Sell and J. C. Barnes, ACS Appl. Mater. Interfaces, 2019, 11, 24627-24638.
- 18 F. Amir, X. Li, M. C. Gruschka, N. D. Colley, L. Li, R. Li, H. R. Linder, S. A. Sell and J. C. Barnes, Chem. Sci., 2020, 11, 10910-10920.
- 19 O. Buyukcakir, S. H. Je, S. N. Talapaneni, D. Kim and A. Coskun, ACS Appl. Mater. Interfaces, 2017, 9, 7209-7216.
- 20 J. Ding, C. Zheng, L. Wang, C. Lu, B. Zhang, Y. Chen, M. Li, G. Zhai and X. Zhuang, J. Mater. Chem. A, 2019, 7, 23337-
- 21 H. Nishide, S. Iwasa, Y.-J. Pu, T. Suga, K. Nakahara and M. Satoh, Electrochim. Acta, 2004, 50, 827-831.
- 22 K. Zhang, M. J. Monteiro and Z. Jia, Polym. Chem., 2016, 7, 5589-5614.
- 23 E. A. Appel, F. Biedermann, U. Rauwald, S. T. Jones, J. M. Zayed and O. A. Scherman, J. Am. Chem. Soc., 2010, 132, 14251-14260.
- 24 T. Janoschka, S. Morgenstern, H. Hiller, C. Friebe, K. Wolkersdörfer, B. Häupler, M. D. Hager and U. S. Schubert, Polym. Chem., 2015, 6, 7801-7811.
- 25 Z. Wang and N. V. Tsarevsky, J. Polym. Sci., Part A: Polym. Chem., 2017, 55, 1173-1182.
- 26 N. Oyama, T. Ohsaka, H. Yamamoto and M. Kaneko, J. Phys. Chem., 1986, 90, 3850-3856.

27 M. Burgess, E. Chénard, K. Hernández-Burgos, G. Nagarjuna, R. S. Assary, J. Hui, J. S. Moore and J. Rodríguez-López, *Chem. Mater.*, 2016, 28, 7362–7374.

Chemical Science

- 28 T. Škorjanc, D. Shetty, M. A. Olson and A. Trabolsi, *ACS Appl. Mater. Interfaces*, 2019, **11**, 6705–6716.
- 29 G. Nagarjuna, J. Hui, K. J. Cheng, T. Lichtenstein, M. Shen, J. S. Moore and J. Rodríguez-López, *J. Am. Chem. Soc.*, 2014, **136**, 16309–16316.
- 30 W. Xue, H. Mutlu and P. Theato, Eur. Polym. J., 2020, 130, 109660.
- 31 H. Zou, J. Liu, Y. Li, X. Li and X. Wang, *Small*, 2018, **14**, 1802234.
- 32 Q. Li, J. Sun, J. Zhou, B. Hua, L. Shao and F. Huang, *Org. Chem. Front.*, 2018, 5, 1940–1944.
- 33 *Cucurbituril-based Functional Materials*, ed. D. Tuncel, The Royal Society of Chemistry, 2020, pp. P001–P289.
- 34 Q. Li, K. Jie and F. Huang, *Angew. Chem., Int. Ed.*, 2020, **59**, 5355–5358.
- 35 H.-J. Kim, W. S. Jeon, Y. H. Ko and K. Kim, *Proc. Natl. Acad. Sci. U. S. A.*, 2002, **99**, 5007–5011.
- 36 A. Trabolsi, M. Hmadeh, N. M. Khashab, D. C. Friedman, M. E. Belowich, N. Humbert, M. Elhabiri, H. A. Khatib, A.-M. Albrecht-Gary and J. F. Stoddart, *New J. Chem.*, 2009, 33, 254–263.
- 37 M. C. Lipke, T. Cheng, Y. Wu, H. Arslan, H. Xiao, M. R. Wasielewski, W. A. Goddard and J. F. Stoddart, *J. Am. Chem. Soc.*, 2017, **139**, 3986–3998.

- 38 M. M. MacInnes, B. R. Cousineau, S. M. Youngs, K. Sinniah, J. J. Reczek and S. Maldonado, *J. Electrochem. Soc.*, 2019, 166, H825–H834.
- 39 K. Sokołowski, J. Huang, T. Földes, J. A. McCune, D. Xu, B. de Nijs, R. Chikkaraddy, S. Collins, E. Rosta, J. J. Baumberg and O. A. Scherman, *Nat. Nanotechnol.*, 2021, **16**, 1121–1129.
- 40 G. Wu, M. Olesińska, Y. Wu, D. Matak-Vinkovic and O. A. Scherman, *J. Am. Chem. Soc.*, 2017, **139**, 3202–3208.
- 41 G. Wu, I. Szabó, E. Rosta and O. A. Scherman, *Chem. Commun.*, 2019, 55, 13227–13230.
- 42 Y. Song, X. Huang, H. Hua and Q. Wang, *Dyes Pigm.*, 2017, 137, 229–235.
- 43 G. Wu, Y. J. Bae, M. Olesińska, D. Antón-García, I. Szabó, E. Rosta, M. R. Wasielewski and O. A. Scherman, *Chem. Sci.*, 2020, 11, 812–825.
- 44 M. D. Fernandez and G. M. Guzmán, Eur. Polym. J., 1990, 26, 301–307.
- 45 C. Billaud, M. Sarakha and M. Bolte, *J. Polym. Sci., Part A: Polym. Chem.*, 2000, **38**, 3997–4005.
- 46 M. D. Fernández and G. M. Guzmán, *J. Polym. Sci., Part A: Polym. Chem.*, 1989, 27, 3703-3720.
- 47 G. V. Reddy, M. V. Umamaheswari, V. Vidya and V. Krishnaswamy, *Polym. Int.*, 1994, **34**, 279–287.
- 48 N. K. Das and B. M. Mandal, Polymer, 1982, 23, 1653-1658.
- 49 M. R. Geraskina, A. S. Dutton, M. J. Juetten, S. A. Wood and A. H. Winter, *Angew. Chem., Int. Ed.*, 2017, 56, 9435–9439.
- 50 H. Ji, F. Liu and S. Sun, Sci. World J., 2013, 452056.