Chemical Science



EDGE ARTICLE

View Article Online



Cite this: Chem. Sci., 2019, 10, 3223

d All publication charges for this article have been paid for by the Royal Society of Chemistry

Received 13th December 2018 Accepted 3rd February 2019

DOI: 10.1039/c8sc05573d

rsc.li/chemical-science

Stereoselective synthesis of alkyl-, aryl-, vinyl- and alkynyl-substituted Z-enamides and enol ethers†

Paola Caramenti, 🕒 🕆 Nina Declas, 🛊 Romain Tessier, 🕩 Matthew D. Wodrich 🕩

Enamides and enol ethers are valuable building blocks in synthetic chemistry, yet their stereoselective synthesis can be challenging. Herein, we report a new stereoselective synthesis of vinyl, aryl, alkynyl, alkyl and thio-substituted Z-enamides and enol ethers based on the use of vinylbenziodoxolone (VBX) reagents. The stable VBX reagents were synthesized by stereoselective addition of N- or O-nucleophiles on the corresponding alkynyl reagents in the presence of a catalytic amount of cesium carbonate. The VBX reagents were used in palladium-catalyzed cross-couplings at room temperature to access Zenamides and enol ethers.

Introduction 1.

The chemistry of carbonyl compounds, which can serve both as nucleophilic or electrophilic synthons, has been described as the backbone of organic synthesis.1 In particular, enolates, enamines and their derivatives have found broad applications as nucleophilic synthons.2 Enamides and enol ethers are especially attractive as nucleophiles due to their enhanced stability (Scheme 1(A)).3 In addition, they are valuable starting materials for the stereoselective synthesis of oxygen- and nitrogencontaining building blocks, especially via hydrogenation,4 as well as important pharmacophores in bioactive compounds, such as the natural product salicylihalamide B (1). Due to these numerous applications, the stereoselective synthesis of enamides and enol ethers is an important topic of research (Scheme 1(B)). Methods have been developed for the vinylation of amides, carbamates, alcohols and phenols,6 and the oxidative amidation of conjugated olefins (B1).7 However, these methods present issues of stereoselectivity or are based on the use of stereodefined starting materials, such as halogenated alkenes, which are often difficult to access. The selective synthesis of Zenamides is particularly challenging.8 Alternatives to Cheteroatom bond formation have been developed,9 but lack convergence, as no new carbon-carbon or carbon-heteroatom bond is formed. Functionalization of enamides and enol ethers via C-C bond formation has recently been achieved when they are used as nucleophiles in C-H functionalization or Heck

reactions (B2).10 In contrast, their use as electrophiles in C-C bond forming reactions has been much less exploited due to their low reactivity, limiting the range of available transformations (B3). Only the use of enol carboxylic and phosphonic esters and trans-iodo phthalimides has been reported.11 For these special substrates, the electron-density on oxygen/ nitrogen is diminished by either one or two electronwithdrawing groups, making cross-coupling easier.

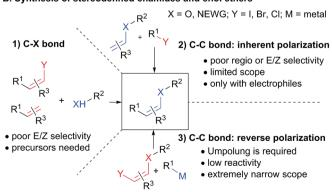
To succeed in the general use of enamides and enol ethers as electrophiles in C-C bond forming reactions, a more efficient

Ft δ⁻ | R₁ 0 ···OH Enol ethers (X = O)**Enamides** (X = NEWG)

Salicylihalamide B (1)

A. Enamides/Enol Ethers: Building blocks and pharmacophores³⁻⁵

B. Synthesis of stereodefined enamides and enol ethers⁶⁻¹¹



Scheme 1 Enamides and enol ethers: importance and stereoselective synthesis.

Laboratory of Catalysis and Organic Synthesis, Institut des Sciences et Ingénierie Chimique, Ecole Polytechnique Fédérale de Lausanne, Lausanne, Ch-1015, Switzerland. E-mail: jerome.waser@epfl.ch

† Electronic supplementary information (ESI) available: Experimental and computational data. CCDC 1876011. For ESI and crystallographic data in CIF or other electronic format see DOI: 10.1039/c8sc05573d

‡ These authors contributed equally.

Chemical Science Edge Article

umpolung of their inherent reactivity is therefore required. In this context, hypervalent iodine is well established for its capability to reverse the polarization of nucleophiles.12 Recently, Szpilman and coworkers used iodonium salts for the umpolung of enolates (Scheme 2(A)).13 The enolonium is generated in situ and cannot be isolated. Heteroatom substituted alkenyliodonium salts were reported only in the case of derivatives bearing less electron-rich fluorides and sulphonates substituents.14 Cyclic hypervalent iodine reagents, especially benziodoxoles, display enhanced stability.15 In 2016, Yoshikai and coworkers reported the palladium-catalyzed addition of carboxylates onto EthynylBenziodoXole (EBX) reagents to give the corresponding oxygen-substituted VinylBenziodoXoles (VBX), and used the latter in cross-coupling reactions.16 This was an important breakthrough in the development of stable reagents for the umpolung of enol esters. Nevertheless, the method required the use of a palladium catalyst and more expensive and difficult to access hypervalent iodine reagents bearing two trifluoromethyl groups. Furthermore, no umpolung of enamides was reported. In 2018, Miyake and co-workers demonstrated that phenols can be efficiently added onto aryl-EBX reagents derived from cheaper benzoic acid with high Z selectivity without the need of a transition metal catalyst.17 However, the formed VBX reagents displayed limited stability and only a single example was

A. Umpolung of enol (ethers/esters) with hypervalent iodine 13,16,17

OSiMe₃ PhIOTSOH
$$R^3$$
 PhOTSOH R^3 Ph CoEt₂ R^3 RCO_2 RCO_2

B. With amides: ynamides are obtained! 19,20

C.THIS WORK: Synthesis of Z-enamides and enol ethers

Scheme 2 Umpolung with hypervalent iodine reagents: current limitation to enol esters and esters (A). Formation of ynamides with nitrogen nucleophiles (B) and our work on the synthesis of enamides and enol ethers (C).

isolated in low yield. Therefore, they were immediately converted to iodides under light irradiation, preventing the exploitation of the highly reactive hypervalent bond in other transformations. In contrast to these first successes in the umpolung of enol esters and ethers, there is to the best of our knowledge no report for the umpolung of enamides. Only azidesubstituted vinyl hypervalent iodine reagents have been reported by Kitamura and co-workers in 1997.18 In fact, it is wellknown that the reaction of alkynyliodonium salts19 or EBX reagents20 with amides give directly ynamides as products (Scheme 2(B)). For this reason, hypervalent iodine reagents could not be used for the umpolung of enamides so far.

Herein, we report the first general synthesis of Z-enamides and enol ethers based on an umpolung-cross coupling approach (Scheme 2(C)). Enamide/enol ether-substituted benziodoxolone reagents were obtained by addition of tosyl amides or phenols onto alkyl substituted EBXs using a catalytic amount of base. The mild reaction conditions tolerated numerous functional groups, allowing the modification of drugs and natural products. The reaction proceeded with high Z selectivity. The new reagents are stable and could be engaged in a broad range of cross-coupling reactions, enabling the stereoselective synthesis of alkyl, aryl, vinyl and alkynyl enamides and enol ethers.

Results and discussions

Synthesis of new VBX reagents

With the aim of accessing nitrogen-substituted VBX reagents, we first investigated the new synthesis recently reported by Olofsson and co-workers involving the reaction of alkenyl boronic acids with in situ generated iodine(III) precursors.21 However, we could never isolate the desired reagents using these reaction conditions. Therefore, we decided to reinvestigate the addition of amide nucleophiles onto EBX reagents, despite the negative precedence. 19,20 In our previous work on alkynylation of thiols, we observed the formation of sulfur-substituted VBX reagents in trace amounts.22 Interestingly, the amount of this side product could be increased from <5% to 20% using a catalytic amount of base. We therefore decided to use similar conditions (10 mol% tetramethylguanidine (TMG) in THF) in the screening of nitrogen nucleophiles for the addition on EBX reagent 2a (Table 1). Gratifyingly, the desired product 4a could be obtained in 22% yield using paramethoxyphenyl (PMP)-substituted tosyl amide 3a, whereas carbamate 3b, amide 3c, bistosylimide 3d and phthalimide (3e) were not successful (entry 1). In this case, the main issue was decomposition. Besides the desired product, only 2-iodo benzoic acid could be isolated, indicating a reduction at the iodine atom. A slight increase in yield was observed with CH2Cl2 (entry 2) and alcohols, such as MeOH and EtOH (entries 3 and 4) as solvents. Weaker organic bases led to a further increase in yield (entries 5 and 6). Switching to inorganic bases afforded cleaner reactions and higher yields (entries 7-11). The best result was obtained with cesium carbonate (93% NMR yield, entry 11). Compound 4a was stable and could be purified with only minor loss by column chromatography (68% isolated yield). Finally,

Table 1 Optimization of the synthesis of amido-VBX 4a

Entry	Solvent	Base	$Yield^a$
1	THF	10 mol% TMG	22
2	CH_2Cl_2	10 mol% TMG	28
3	MeOH	10 mol% TMG	23
4	EtOH	10 mol% TMG	30
5	EtOH	10 mol% NEt ₃	43
6	EtOH	10 mol% pyridine	38
7	EtOH	10 mol% NaHCO ₃	81
8	EtOH	10 mol% KHCO ₃	79
9	EtOH	10 mol% CsHCO ₃	83
10	EtOH	10 mol% CsOH⋅H ₂ O	54
11	EtOH	10 mol% Cs ₂ CO ₃	$93(68)^b$
12	EtOH	25 mol% Cs ₂ CO ₃	46
13	EtOH	5 mol% Cs ₂ CO ₃	39

 $[^]a$ Reactions conditions: 0.10 mmol 3a, 0.10 mmol 2a, 10 μmol base, 0.08 M in indicated solvent, RT, air, 14 h. NMR yield using 0.39 mol% of 1,3,5-trimethoxybenzene as internal standard. b Isolated yield after column chromatography on silica gel.

10 mol% of cesium carbonate was confirmed as the best base loading (entries 12 and 13). In fact, the use of base in catalytic amount is essential to avoid decomposition or formation of the alkyne product as was observed previously. 19,20 The developed optimized conditions are highly convenient, as the reaction can be done in ethanol in an open flask using a 1:1 ratio of amide 3a and EBX 2a to give 4a with complete Z-stereoselectivity. 23

The scope of the reaction was then investigated (Scheme 3) we focused first on the alkyne substituent on EBX 2 (Scheme 3(A)). In addition to methyl-substituted 4a, the unsubstituted Zenamide 4b was obtained in 57% yield starting from a silylated EBX reagent. Reagents 4c-e bearing primary alkyl chains and functional groups such as a chlorine and an alkyne were also obtained in good yield. Cyclopropyl, cyclopentyl and cyclohexyl derivatives **4f-h** could be isolated in excellent yields (74–94%). A sterically encumbered tertiary substituent was also well tolerated (product 4i). In contrast, an aryl substituent was not tolerated, leading to decomposition. Both a smaller mesyl and a nosyl sulfonamides could be used to give reagents 4k-n in good yields. Nosyl groups are in principle easier to cleave than tosyl groups. The same protocol could be also applied to phenols as nucleophiles (products 5a-f, Scheme 3(B)). The obtained enol ethers bear alkyl substituents in contrast to those reported by Miyake and co-workers and displayed enhanced stability.

Scheme 3 Scope of VBX reagents. Reactions performed on 1.0 mmol scale. BI = benziodoxolone. ^aReaction performed on 0.10 mmol scale.

In all the previous work involving the synthesis and use of VBX reagents, focus had been restricted to only small organic molecules. He are the considering the very mild conditions developed in our work, we wondered if the approach could be used for the functionalization of more complex natural products and drugs (Scheme 4). These compounds present multiple heteroatoms and nucleophilic positions, leading to challenges

Open Access Article. Published on 04 February 2019. Downloaded on 9/28/2024 12:37:48 PM.

Chemical Science

in selectivity. Gratifyingly, our mild protocol allowed the functionalization of the sulfa drug sulfaphenazole in 43% yield to give VBX 6 without reaction of the free aromatic amine. Hypervalent iodine reagents derived from bioactive complex phenols such as tyrosine, α -tocopherol, capsaicin and estradiol derivatives 7-10 were also obtained in 40-79% yield. In this case, both amides and aliphatic alcohols were tolerated. The high selectivity observed is striking and is probably originates from the deprotonation of the most acidic O-H or N-H bond to generate the active nucleophile. The transformation was also successful for other acidic nitrogen functionalities: the tetrazole heterocycle of valsartan reacted as a nucleophile to give benziodoxolone 11. No reaction with the carboxylic acid was observed, in contrast to the work of Yoshikai and co-workers.16 The inertness of the carboxylate is not well-understood at this stage, but it is important to note that Yoshikai's functionalization required a palladium catalyst.

Scheme 4 Scope of natural products and drugs. Reactions performed on 1.0 mmol scale. ^aReaction performed on 0.10 mmol scale.

Speculative reaction mechanism

To better understand the switch in reactivity when using a catalytic amount of base, we turned to computational chemistry. DFT analysis (at the PBE0-dDsC/TZ2P//M06/def2-SVP level) for the addition of amide 3f on Me-EBX (2a) was first performed with TMG as a base and THF as a solvent, the conditions under which the reaction had been discovered. We were able to locate an α and a β -addition transition state a_{TS1} and b_{TS1} (Fig. 1), as shown in our previous work on thiol nucleophiles.^{22,24} In the case of a nitrogen nucleophile, β addition was favored by 10.3 kcal mol^{-1} leading to intermediate $\mathbf{b_1}$. The protonation of b1 is very easy with a barrier of only 3.2 kcal mol⁻¹ to give vinylbenziodoxolone **4k**, whereas breaking of the C-I bond requires 17.7 kcal mol⁻¹, leading to formation of carbene intermediate **b2**. The alkyne product **12** can then be obtained after 1,2-amine shift with a barrier of 18.6 kcal mol⁻¹ in a highly exergonic reaction. Interestingly, the barrier for the deprotonation of 4k back to b1 is only 13.7 kcal mol⁻¹. We then repeated the calculations in ethanol using carbonate as a base (Fig. 2). The energies of both α - and β additions were slightly higher under these conditions, with βaddition being even more favored (11.2 kcal mol⁻¹). From intermediate b1, protonation was barrierless and the energy for carbon-iodine bond breaking was significantly lower (from 17.7 to 11.9 kcal mol^{-1}). However, the difference between both transition states did not change significantly. Finally, the barrier for 1,2-amine shift was only slightly lower.

Based on these results, a speculative mechanism for the selective formation of VBX 4k can be proposed (Scheme 5). In the presence of a base, a small amount of amide 3f is deprotonated and reacts fast and reversibly with EBX 2a to form anion **b1**. **b1** is itself in equilibrium with VBX **4k** by re-protonation. The equilibrium of 2a, b1 and 4k lies strongly in favor of 4k, allowing its isolation once the reaction mixture is neutralized. On the other hand, **b1** reacts slowly and irreversibly via carbene b2 to form alkyne 12. Higher base concentration leads to increased amount of b1, resulting finally in full conversion to ynamide 12. According to the computation results, the formation of VBX 4k is favored over ynamides 12 with about the same energy difference under preliminary and optimized conditions. The better yields obtained are probably due to suppression of decomposition pathways.

Functionalization of the VBX products

With a broad scope of functionalized VBX reagents in hand, we investigated their conversion into the desired enamides (Scheme 6). Palladium-catalyzed Stille cross-coupling was investigated first (Scheme 6(A)). The coupling of vinyl, aryl and alkyl stannyl reagents to give products 13-16 was possible at room temperature. Diene enamides are especially sensitive compounds and only a few synthetic methods have been reported to access them.25 Stille cross-coupling with an enol ether also proceeded smoothly at room temperature (product 17), whereas similar reaction with simple iodides required heating at 80-120 °C.17,26 In all Stille couplings, complete stereospecificity was observed and only the Z products were obtained.

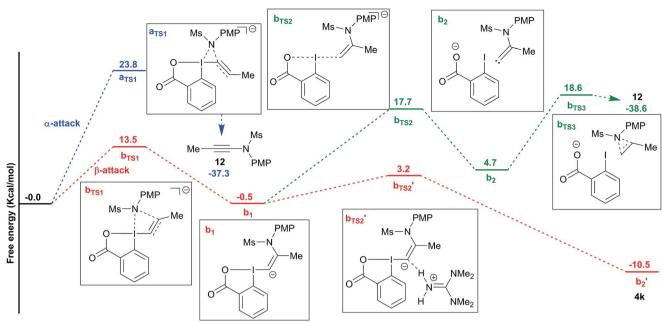


Fig. 1 Reaction free energy profile for the addition of amide 3f to EBX 2a with TMG in THF.

Enyne **18** was then obtained in a 6:1 Z:E ratio through a Sonogashira coupling (Scheme 6(B)).²⁷ Finally, the addition of a strong thiol nucleophile was possible without a transition metal catalyst to give thioenamide **19** (Scheme 6(C)).^{8a-c}

In general, sulfonyl enamides have been broadly used in synthetic chemistry, for example as partners in cycloaddition reactions, ²⁸ in addition to iminiums²⁹ or in oxidative heterofunctionalization reactions. ³⁰ Interestingly, most of these studies focused on the use of *E*-enamides, due to the difficulties

in accessing the *Z* isomers. Easier access to *Z*-enamides will enhance the utility of these methodologies by enabling the synthesis of other stereoisomers.

Nevertheless, we were missing a direct comparison with the reactivity of simple iodides in the case of enamide substrates. We were unable to design an efficient synthesis of the corresponding iodo enamides using other methods. Although this already demonstrates an important synthetic advantage of our approach, we were still interested in directly comparing the

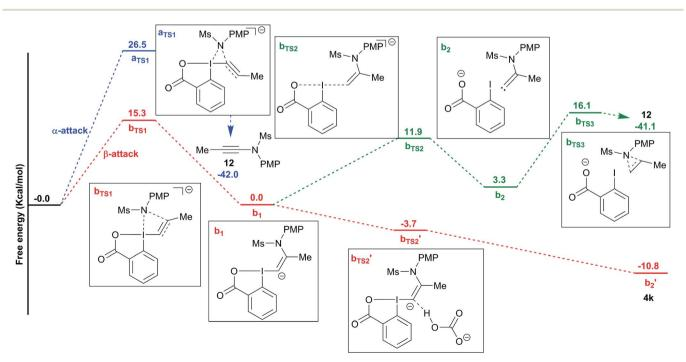


Fig. 2 Reaction free energy profile for the addition of amide 3f to EBX 2a with cesium carbonate in ethanol.

Chemical Science Edge Article

Scheme 5 Speculative mechanism for the selective formation of VBX 4k.

Scheme 6 Functionalization of the VBX products. Reaction conditions: (A) 0.10 mmol VBX reagent, 0.20 mmol stannane, 5 mol% $Pd(PhCN)_2Cl_2$, 0.1 M in DMF, 10 h, RT. (B) 0.10 mmol VBX reagent 4a, 0.30 mmol trimethylsilylacetylene, 5 mol% $Pd(PPh_3)_2Cl_2$, 20 mol% CuI, 0.10 mmol NEt₃, 0.1 M in DMF, 10 h, RT. (C) 0.10 mmol VBX reagent 4h, 0.10 mmol phenylthiol, 0.12 mmol potassium tert-butoxide, 0.1 M in DME, 16 h, RT.

19, 52%, Z:E = 7:1

reactivity of standard and hypervalent iodine bonds in the cross-coupling reaction. Fortunately, when the photoredox conditions reported by Miyake and co-workers were applied to VBX 4g, iodide 20 was obtained in 51% yield (Scheme 7(A)). This demonstrated that Miyake's procedure can also be applied to certain alkyl-substituted VBX reagents. Stille cross-coupling was then attempted with iodide 20, but no conversion was observed at room temperature and $50\,^{\circ}\text{C}$. At $75\,^{\circ}\text{C}$, less then 10% of the

A. Light-mediated fragmentation of the hypervalent bond

B. Attempts of Stille coupling with iodide 20

Scheme 7 Comparison of the reactivity of enamide iodides and enamide benziodoxolones. Reaction conditions: (A) 0.10 mmol VBX reagent 4g, 10 mol% [Ir{dF(CF_3)ppy}2(dtbpy)]PF_6, 0.1 M in DCE, blue LEDS irradiation, 12 h, RT. (B) 0.10 mmol VBX reagent, 0.20 mmol stannane, 5 mol% Pd(PhCN) $_2$ Cl $_2$, 0.1 M in DMF, 10 h, at the indicated temperature.

desired product was observed by ¹H NMR, together with significant decomposition. This result definitively demonstrated the higher reactivity and synthetic utility of the VBX enamide reagents.

Conclusions

In summary, we have developed a highly stereoselective synthesis of *Z*-enamides based on the use of vinylbenziodoxolone reagents. The key for success was the use of a catalytic amount of base, which avoided the formation of the thermodynamically favored ynamides. The obtained nitrogensubstituted VBX reagents were stable even to column chromatography and could be obtained in high yield under very mild reaction conditions, tolerating many functional groups. The reaction could be also extended to phenols as substrates. The high reactivity of the hypervalent iodine bond allowed the formation of aryl, vinyl, alkynyl, alkyl and thio-substituted *Z*-enamides as well as enol ethers with high stereospecificity at room temperature. This general access to *Z*-enamides and enol ethers will facilitate their broader use in synthetic chemistry.

Conflicts of interest

There are no conflicts to declare.

Acknowledgements

This work is supported by the Swiss National Science Foundation (No. 200021_159920 and 200020_182798) and EPFL. We thank Dr Durga Hari from our group for the synthesis of alkynyl reagents 2g and 2h, and Dr R. Scopelliti and Dr F. F. Tirani from ISIC at EPFL for X-ray analysis. M. D. W. thanks Prof. C. Corminboeuf for financial support and the Laboratory for Computational Molecular Design for providing computational resources.

Edge Article

Notes and references

- 1 (a) R. E. Ireland, *Organic Synthesis*, Prentice-Hall, Englewood Cliffs, 1969; (b) E. J. Corey and X.-M. Cheng, *The Logic of Chemical Synthesis*, John Wiley, New York, 1989.
- 2 G. Stork, J. Szmuszkovicz, R. Terrell, A. Brizzolara and H. Landesman, *J. Am. Chem. Soc.*, 1963, **85**, 207.
- 3 (a) T. Mukaiyama, K. Banno and K. Narasaka, J. Am. Chem. Soc., 1974, 96, 7503; (b) K. Gopalaiah and H. B. Kagan, Chem. Rev., 2011, 111, 4599; (c) R. Matsubara and S. Kobayashi, Acc. Chem. Res., 2008, 41, 292; (d) D. R. Carbery, Org. Biomol. Chem., 2008, 6, 3455; (e) T. Courant, G. Dagousset and G. Masson, Synthesis, 2015, 47, 1799.
- 4 (a) M. J. Burk, Y. M. Wang and J. R. Lee, J. Am. Chem. Soc., 1996, 118, 5142; (b) M. J. Burk, C. S. Kalberg and A. Pizzano, J. Am. Chem. Soc., 1998, 120, 4345; (c) A. G. Hu, Y. Fu, J. H. Xie, H. Zhou, L. X. Wang and Q. L. Zhou, Angew. Chem., Int. Ed., 2002, 41, 2348; (d) Q. L. Zhou and J. H. Xie, in Stereoselective Formation of Amines, ed. W. Li and X. Zhang, 2014, vol. 343, pp. 75–101.
- 5 (a) L. Yet, Chem. Rev., 2003, 103, 4283; (b) R. B. Andrade, Org. Prep. Proced. Int., 2009, 41, 359; (c) M. J. Martín, L. Coello, R. Fernández, F. Reyes, A. Rodríguez, C. Murcia, M. Garranzo, C. Mateo, F. Sánchez-Sancho, S. Bueno, C. de Eguilior, A. Francesch, S. Munt and C. Cuevas, J. Am. Chem. Soc., 2013, 135, 10164.
- 6 (a) M. C. Willis, D. Taylor and A. T. Gillmore, Chem. Commun., 2003, 2222; (b) L. Jiang, G. E. Job, A. Klapars and S. L. Buchwald, Org. Lett., 2003, 5, 3667; (c) X. H. Pan, Q. Cai and D. W. Ma, Org. Lett., 2004, 6, 1809; (d) J. R. Dehli, J. Legros and C. Bolm, Chem. Commun., 2005, 973; (e) Y. Bolshan and R. A. Batey, Angew. Chem., Int. Ed., 2008, 47, 2109; (f) T. Kuranaga, Y. Sesoko and M. Inoue, Nat. Prod. Rep., 2014, 31, 514.
- 7 J. M. Lee, D.-S. Ahn, D. Y. Jung, J. Lee, Y. Do, S. K. Kim and S. Chang, J. Am. Chem. Soc., 2006, 128, 12954.
- 8 Most reports have been so far limited to specific classes of Zenamides. For Z-thioenamides, see:(a) B. Banerjee, D. N. Litvinov, J. Kang, J. D. Bettale and S. L. Castle, Org. Lett., 2010, 12, 2650; (b) P. García-Reynaga, A. K. Carrillo and M. S. VanNieuwenhze, Org. Lett., 2012, 14, 1030; (c) J. A. Lutz, V. Subasinghege Don, R. Kumar and C. M. Taylor, Org. Lett., 2017, 19, 5146; For Ziodoenamides, see: ; (d) H. Li, X. Li, Z. Zhao, T. Ma, C. Sun and B. Yang, Chem. Commun., 2016, 52, 10167; For Zmethylenamides, see: ; (e) F. Weber, P. S. Steinlandt, M. Ballmann and G. Hilt, Synthesis, 2017, 49, 440; and ref. 9a; For Z-silylenamides, see: ; (f) Y. Kim, R. B. Dateer and S. Chang, Org. Lett., 2017, 19, 190; For Z-esterenamides, see ref. 7. For an approach via hydrogenation of ynamides, see: ; (g) X. Zhang, Y. Zhang, J. Huang, R. P. Hsung, K. C. M. Kurtz, J. Oppenheimer, M. E. Petersen, I. K. Sagamanova, L. Shen and M. R. Tracey, J. Org. Chem., 2006, 71, 4170.

- (a) S. Lin, Z.-Q. Yang, B. H. B. Kwok, M. Koldobskiy,
 C. M. Crews and S. J. Danishefsky, J. Am. Chem. Soc., 2004,
 126, 6347; (b) K. C. Nicolaou and C. J. N. Mathison, Angew. Chem., Int. Ed., 2005, 44, 5992; (c) B. M. Trost, J. J. Cregg and N. Quach, J. Am. Chem. Soc., 2017, 139, 5133.
- 10 Review:(a) N. Gigant, L. Chausset-Boissarie and I. Gillaizeau, Chem.-Eur. J., 2014, 20, 7548; Selected examples: ; (b)
 A. L. Hansen and T. Skrydstrup, Org. Lett., 2005, 7, 5585; (c)
 (c) K. D. Hesp, R. G. Bergman and J. A. Ellman, J. Am. Chem. Soc., 2011, 133, 11430; (d)
 Y. Liu, D. Li and C.-M. Park, Angew. Chem., Int. Ed., 2011, 50, 7333; (e)
 S. Pankajakshan, Y.-H. Xu, J. K. Cheng, M. T. Low and T.-P. Loh, Angew. Chem., Int. Ed., 2012, 51, 5701; (f)
 C. Feng, D. M. Feng and T. P. Loh, Chem. Commun., 2014, 50, 9865; (g)
 N. Gigant and I. Gillaizeau, Org. Lett., 2012, 14, 3304; (h)
 N. Gigant, L. Chausset-Boissarie and I. Gillaizeau, Org. Lett., 2013, 15, 816; (i)
 H. Jiang, C. M. Huang, J. J. Guo, C. Q. Zeng, Y. Zhang and S. Y. Yu, Chem.-Eur. J., 2012, 18, 15158.
- 11 (a) B. C. Chary, S. Kim, D. Shin and P. H. Lee, Chem. Commun., 2011, 47, 7851; (b) P. Pawluć, A. Franczyk, J. Walkowiak, G. Hreczycho, M. Kubicki and B. Marciniec, Tetrahedron, 2012, 68, 3545; (c) P. J. González-Liste, F. León, I. Arribas, M. Rubio, S. E. García-Garrido, V. Cadierno and A. Pizzano, ACS Catal., 2016, 6, 3056; (d) F. León, P. J. González-Liste, S. E. García-Garrido, I. Arribas, M. Rubio, V. Cadierno and A. Pizzano, J. Org. Chem., 2017, 82, 5852.
- (a) V. V. Zhdankin, Hypervalent Iodine Chemistry: Preparation, Structure and Synthetic Applications of Polyvalent Iodine Compounds, John Wiley & Sons, Inc., 2014; (b)
 A. Yoshimura and V. V. Zhdankin, Chem. Rev., 2016, 116, 3328.
- (a) S. Arava, J. N. Kumar, S. Maksymenko, M. A. Iron, K. N. Parida, P. Fristrup and A. M. Szpilman, Angew. Chem., Int. Ed., 2017, 56, 2599; (b) S. Maksymenko, K. N. Parida, G. K. Pathe, A. A. More, Y. B. Lipisa and A. M. Szpilman, Org. Lett., 2017, 19, 6312; (c) A. A. More, G. K. Pathe, K. N. Parida, S. Maksymenko, Y. B. Lipisa and A. M. Szpilman, J. Org. Chem., 2018, 83, 2442; (d) K. N. Parida, G. K. Pathe, S. Maksymenko and A. M. Szpilman, Beilstein J. Org. Chem., 2018, 14, 992.
- Selected examples: (a) M. Ochiai, M. Kunishima, S. Tani and Y. Nagao, *J. Am. Chem. Soc.*, 1991, 113, 3135; (b) M. Yoshida and S. Hara, *Org. Lett.*, 2003, 5, 573; (c) E. Zawia, D. J. Hamnett and W. J. Moran, *J. Org. Chem.*, 2017, 82, 3960; For a review, see: ; (d) D. P. Hari, S. Nicolai and J. Waser, *Patai's Chem. Funct. Groups*, 2018, DOI: 10.1002/9780470682531.pat0951.
- (a) V. V. Zhdankin, Curr. Org. Synth., 2005, 2, 121; (b)
 J. Kaschel and D. B. Werz, Angew. Chem., Int. Ed., 2015, 54, 8876; (c)
 Y. Li, D. P. Hari, M. V. Vita and J. Waser, Angew. Chem., Int. Ed., 2016, 55, 4436; (d)
 D. P. Hari, P. Caramenti and J. Waser, Acc. Chem. Res., 2018, 51, 3212.
- 16 (a) J. Wu, X. Deng, H. Hirao and N. Yoshikai, J. Am. Chem. Soc., 2016, 138, 9105; (b) J. Wu, K. Xu, H. Hirao and N. Yoshikai, Chem.-Eur. J., 2017, 23, 1521.

17 B. Liu, C.-H. Lim and G. M. Miyake, *J. Am. Chem. Soc.*, 2018, 140, 12829.

Chemical Science

- 18 Y. Fujiwara, T. Fukuoka and T. Kitamura, *Synlett*, 1997, 7, 659.
- 19 (a) P. Murch, B. L. Williamson and P. J. Stang, Synthesis, 1994, 1255; (b) B. Witulski and T. Stengel, Angew. Chem., Int. Ed., 1998, 37, 489; For a review on ynamides synthesis and use, see: ; (c) G. Evano, A. Coste and K. Jouvin, Angew. Chem., Int. Ed., 2010, 49, 2840.
- 20 T. Aubineau and J. Cossy, Chem. Commun., 2013, 49, 3303.
- 21 E. Stridfeldt, A. Seemann, M. J. Bouma, C. Dey, A. Ertan and B. Olofsson, *Chem.–Eur. J.*, 2016, 22, 16066.
- 22 R. Frei, M. D. Wodrich, D. P. Hari, P. A. Borin, C. Chauvier and J. Waser, *J. Am. Chem. Soc.*, 2014, **136**, 16563.
- 23 The structure of **4a** was confirmed by X-ray analysis. The data is available at the Cambridge Crystallographic Data Center (CCDC number 1876011†).
- 24 See figures of Section SI6† for a full energy profile with both N and O nucleophiles.
- 25 (a) L. E. Overman, G. F. Taylor, C. B. Petty and P. J. Jessup, J. Org. Chem., 1978, 43, 2164; (b) L. E. Overman, L. A. Clizbe, R. L. Freerks and C. K. Marlowe, J. Am. Chem. Soc., 1981, 103, 2807; (c) D. A. Alonso, E. Alonso, C. Nájera, D. J. Ramón and M. Yus, Tetrahedron, 1997, 53, 4835; (d) K.-Y. Lee, Y.-H. Kim, M.-S. Park, C.-Y. Oh and W.-H. Ham, J. Org. Chem., 1999, 64, 9450; (e) T. J. Greshock and R. L. Funk, J. Am. Chem. Soc., 2006, 128, 4946; (f) R. Hayashi, R. P. Hsung, J. B. Feltenberger and

- A. G. Lohse, *Org. Lett.*, 2009, **11**, 2125; (g) M.-G. Zhou, R.-H. Dai and S.-K. Tian, *Chem. Commun.*, 2018, **54**, 6036.
- 26 For selected examples of dienol ether synthesis, see: (a)
 A. Deagostino, P. Balma Tivola, C. Prandi and P. Venturello, *Synlett*, 1999, 1999, 1841; (b) M. Pawliczek, T. F. Schneider, C. Maaß, D. Stalke and D. B. Werz, *Angew. Chem., Int. Ed.*, 2015, 54, 4119. See also ref. 11a.
- 27 For selected examples of enyne amides synthesis, see: (a) R. Martín, M. Rodríguez Rivero and S. L. Buchwald, *Angew. Chem., Int. Ed.*, 2006, 45, 7079; (b) H. Xu, S. Gu, W. Chen, D. Li and J. Dou, *J. Org. Chem.*, 2011, 76, 2448. See also ref. 10f.
- 28 (a) N. Sarkar, A. Banerjee and S. G. Nelson, J. Am. Chem. Soc.,
 2008, 130, 9222; (b) J. Zhu, Y.-J. Cheng, X.-K. Kuang, L. Wang,
 Z.-B. Zheng and Y. Tang, Angew. Chem., Int. Ed., 2016, 55,
 9224; (c) T. R. Pradhan, H. W. Kim and J. K. Park, Org.
 Lett., 2018, 20, 5286.
- 29 L. Andna and L. Miesch, Org. Lett., 2018, 20, 3430.
- 30 (a) M. Nakanishi, C. Minard, P. Retailleau, K. Cariou and R. H. Dodd, Org. Lett., 2011, 13, 5792; (b) S. Nocquet-Thibault, P. Retailleau, K. Cariou and R. H. Dodd, Org. Lett., 2013, 15, 1842; (c) S. Nocquet-Thibault, C. Minard, P. Retailleau, K. Cariou and R. H. Dodd, Tetrahedron, 2014, 70, 6769; (d) S. Nocquet-Thibault, A. Rayar, P. Retailleau, K. Cariou and R. H. Dodd, Chem.-Eur. J., 2015, 21, 14205; (e) R. Beltran, S. Nocquet-Thibault, F. Blanchard, R. H. Dodd and K. Cariou, Org. Biomol. Chem., 2016, 14, 8448.